Instabilities in models of supergiants MWC 137 and MWC 314

Sugyan PARIDA^{1,*}, Abhay Pratap YADAV¹ and Santosh JOSHI²

Abstract

In several B-type supergiants photometric and spectroscopic variabilities together with episodes of enhanced mass-loss have been observed. Here we present the preliminary results of linear stability analysis followed by nonlinear numerical simulations in two B-type supergiants MWC 137 and MWC 314. All the considered models of MWC 137 having mass in the range of 30 M_{\odot} to 70 M_{\odot} are unstable while for the case of MWC 314 models with mass below 31 M_{\odot} are unstable. The instabilities have been followed into nonlinear regime for selected models of these two supergiants. During the nonlinear numerical simulations, instabilities lead to finite amplitude pulsation with a well defined saturation level in the considered models of MWC 137 with mass greater than 42 M_{\odot} . The model of MWC 314 with mass of 40 M_{\odot} - the suggested mass for the primary star - does not show any instabilities both in linear stability analysis and nonlinear numerical simulations. Velocity amplitude reaches to 10^7 cm/s in the nonlinear regime for the model of MWC 314 with mass of 30 M_{\odot} . Further extensive numerical simulations and observations are required to understand the origin of the observed variabilities in these stars.

Keywords: Massive stars, Supergiants, B-type stars, MWC 137, MWC 314, Instabilities in stars

1. Introduction

Massive stars (initial mass $\geq 8~M_{\odot}$) play a crucial role in chemical enrichment, star formation, and dynamics of galaxies. These stars have a variety of brief transitional phases during which they show significant changes in their properties such as the luminosity, surface temperature and radius. Massive stars are subject to significant mass loss generally through stellar winds or surface eruptions (Puls et al., 2008; Smith, 2014). MWC 137 is a galactic B[e] type star with a reported variability of 1.9 d using the data of the Transiting Exoplanet Survey Satellite (TESS) (Ricker et al., 2015). The cause of this variability is unknown, however it is suspected to be caused by pulsation (Kraus et al., 2021). MWC 314 has a galactic supergiant whose evolutionary phase is still a matter of debate (e.g. Richardson et al., 2016; Frasca et al., 2016). Frasca et al. (2016) has concluded that MWC 314 is a binary system with a B[e] type supergiant and

¹ Department of Physics and Astronomy, National Institute of Technology, Rourkela - 769008, India

² Aryabhatta Research Institute of Observational Sciences, Manora Peak, Nainital - 263002, India

^{*} Corresponding author: 522ph6001@nitrkl.ac.in

an undetected companion. As reported by Richardson et al. (2016), this binary system exhibits pulsational behaviour as seen by the Microvariability and Oscillations of Stars (MOST) satellite (Walker et al., 2003) in two modes with periods of 0.77 and 1.42 d, respectively.

In the present paper, we intend to study instabilities in models of MWC 137 and the primary star of MWC 314. In earlier studies, it has been found that instabilities may be caused by pulsations, surface eruptions and re-arrangement of stellar structure (Grott et al., 2005; Yadav and Glatzel, 2016, 2017b). A comparison with observed variabilities in these two stars requires an extensive linear stability analysis followed by non-linear numerical simulations which will be presented elsewhere. Section 2 contains the parameters and a description of the models. Section 3 briefly describes the acquired results, followed by a discussion and conclusion in Section 4.

Table 1: Luminosity, surface temperature, mass range, and chemical composition of the considered supergiants. In the chemical composition coloumn, X, Y and Z represent the hydrogen mass fraction, helium mass fraction, and mass fraction of heavier elements, respectively.

Star Name	Luminosity [log (L/L _{\infty})]	Surface temperature [K]	Mass Range $[M_{\odot}]$	Chemical Composition
MWC 137	5.84	28200	30 - 70 M _☉	X = 0.70, Y = 0.28, Z = 0.02
MWC 314	5.7	18000	25 - 45 M _☉	X = 0.70, Y = 0.28, Z = 0.02

2. Considered Models of MWC 137 and MWC 314

To understand the origin of the variability in MWC 137 and MWC 314, we have constructed models of MWC 137 and MWC 314 using known parameters such as luminosity, surface temperature and chemical composition mentioned in Table 1. For MWC 137, the values of luminosity and surface temperature are adopted from Kraus et al. (2021). In the case of MWC 314, the value of these parameters are taken from Richardson et al. (2016) and Lobel et al. (2013). The masses of these two stars are not precisely known. We have taken a range of mass 30 to 70 M_{\odot} for MWC 137 and 25 to 45 M_{\odot} for MWC 314. The choice of mass range has been taken in such a way that the earlier suggested or determined values of the mass of these stars are in the considered range (Kraus et al., 2021; Lobel et al., 2013).

To construct the models of these two massive stars, we have integrated the standard stellar structure equations (Kippenhahn et al., 2013) from surface up to a temperature of the order of 10⁷ K. We have taken Stefan Boltzmann's law and photospheric pressure as boundary conditions. To avoid the complications of nuclear reactions, we have limited our present study to the envelope of these stars. In many massive O and B type stars, earlier studies hare unstableave shown that the instabilities are dominantly present in the envelope (e.g., Epstein, 1950; Yadav and Glatzel, 2016, 2017a). Magnetic field and rotation have been disregarded. Schwarzschild's

criteria is adopted for the onset of convection and OPAL tables are used for opacity (Rogers and Iglesias, 1992; Rogers et al., 1996; Iglesias and Rogers, 1996).

3. Results

3.1. Linear stability analysis

Linearized pulsation equations for radial perturbations form a fourth order eigenvalue problem (Baker and Kippenhahn, 1962, 1965). This system of equations are solved using the Riccati method as described by Gautschy et al. (1990a). The obtained eigenfrequencies are normalised with the global free fall timescale ($\sqrt{R^3/3GM}$; where G, M, and R are the gravitational constant, mass, and radius, respectively). The outcomes of the linear stability analysis are presented in Figs. 1 and 2 where the real and imaginary parts of eigenfrequencies are plotted as a function of stellar mass. Diagrams consisting of eigenfrequencies as a function of a stellar parameter (such as stellar mass or surface temperature) are known as modal diagrams (Saio et al., 1998; Gautschy et al., 1990a). In the adopted numerical scheme, negative imaginary parts correspond to unstable modes while positive imaginary parts denote damped modes. Further details on the interaction of modes and eigenfrequencies can be found in Gautschy et al. (1990b).

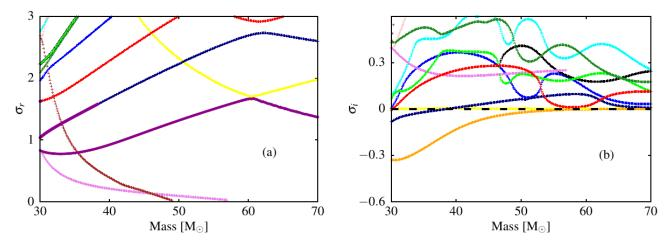


Figure 1: Real (a) and imaginary (b) parts of eigenfrequencies are plotted as the function of mass in solar unit for the models of MWC 137. Negative imaginary parts and dark magenta lines in the real parts of eigen frequencies are representing unstable modes.

For the case of MWC 137, the real and imaginary parts of the eigenfrequencies are given as a function of mass in Fig. 1. As the eigenfrequencies are normalised by the global free fall timescale, smaller values of the real part of the eigenfrequencies (σ_r) correspond to low order modes. Three low order modes ($\sigma_r < 2$) are unstable in this modal diagram. One mode is unstable in all models with a mass in the range of 30 to 70 M $_{\odot}$. We note the presence of avoided crossings in model having mass of 60.4 M $_{\odot}$ with two modes having σ_r nearly equal to 1.5 and 2.8 respectively. The pulsation periods associated with the unstable radial modes are in the range of 1.1 to 3.9 d. The observed period of 1.9 d for the star MWC 137 is in this range

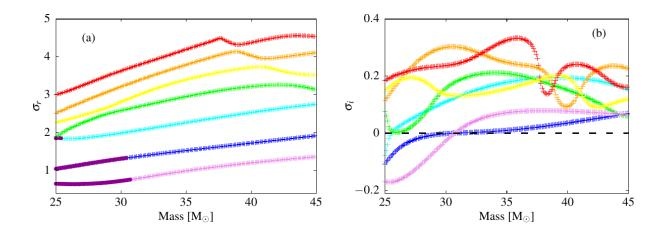


Figure 2: Same as Fig. 1 but for models of MWC 314. The models under consideration have three unstable modes.

(Kraus et al., 2021). The modal diagram given in Fig. 2 for MWC 314 shows that the models below 31 M_{\odot} all have unstable modes. Two modes are excited in the models having mass in the range of 25 to 31 M_{\odot} . The strength of the instabilities increases for models with a higher luminosity-to-mass ratio (see Fig 2) as for a fixed luminosity, this ratio is higher for lower mass models. Apart from these two unstable modes, another mode is excited in models having a mass close to 25 M_{\odot} . For the case of MWC 314, the excited radial modes have pulsation periods in the range of 4.5 to 12.8 d. The periods of observed variabilities (0.77 and 1.42 d) substantially differ from these values.

3.2. Non-linear numerical simulations

Linear stability analyses have shown that all the considered models of MWC 137 are unstable while models below $31~M_{\odot}$ are unstable for MWC 314. A linear stability analysis can not predict the final amplitude of the pulsation. To find out the final fate of the unstable models, we have performed non-linear numerical simulations for selected models of MWC 137 and MWC 314. The reader is referred to Grott et al. (2005) for the equations and numerical procedures used here to follow the instability in non-linear regime.

For MWC 137, we have considered three models including the mass of $37~M_{\odot}$. This mass $(37^{+9}_{-5}~M_{\odot})$ was derived by Kraus et al. (2021). The variation in velocity associated with the outmost grid point as a function of time for a model having mass of $37~M_{\odot}$ and $50~M_{\odot}$ is given in Fig. 3. The code picks up physical instabilities from the numerical noise without any external perturbation and saturates in the non-linear regime with a velocity amplitude of the order of 1.5 \times 10^7 cm/s for $37~M_{\odot}$ and $1.25~\times$ 10^7 cm/s for $50~M_{\odot}$. In this preliminary analysis, we note that models having a mass greater than $42~M_{\odot}$ have a well defined saturation in the velocity amplitude as in the case of $50~M_{\odot}$ (see Fig. 3).

For MWC 314, models below 31 M_{\odot} are found to be radially unstable in the linear stability analysis. We have considered two models having a mass of 30 and 40 M_{\odot} for non-linear

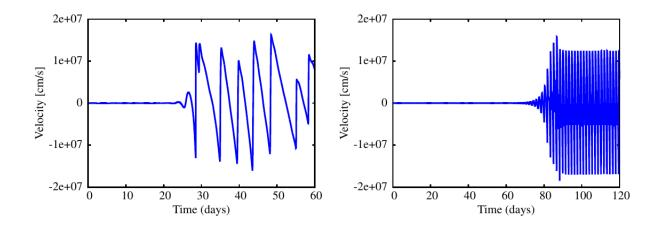


Figure 3: Variation of the velocity associated with the outermost grid point during the nonlinear simulation for the models of MWC 137 having mass of 37 M_{\odot} (left) and 50 M_{\odot} (right)

.

numerical simulation. Lobel et al. (2013) have suggested $\sim 40~M_{\odot}$ as the mass of the primary star. The model of $30~M_{\odot}$ is considered to examine the final fate instabilities present in unstable models of MWC 314. The velocity profile associated with the outermost grid point for two models having mass of 30 and $40~M_{\odot}$ for the primary star of MWC 314 is given in Fig. 4. In the case of $40~M_{\odot}$, we note that velocity amplitude remains of the order of numerical noise. We do not find any physical instability for the model of $40~M_{\odot}$ during non-linear numerical simulation which is in agreement with the outcome of the linear stability analysis as the models of mass greater than $31~M_{\odot}$ are stable. The model with mass $30~M_{\odot}$ is unstable and velocity amplitude saturates with a value of approximately $10^7~cm/s$ (see Fig. 4).

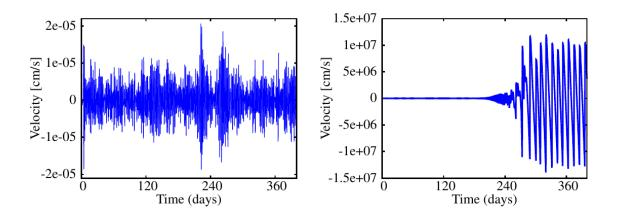


Figure 4: Variation of the velocity associated with the outermost grid point during the nonlinear simulation for a model of MWC 314 having mass of 40 M_{\odot} (left) and 30 M_{\odot} (right).

4. Discussion and Conclusion

We have performed linear stability analyses followed by non-linear numerical simulations in models of MWC 137 and MWC 314. Low order radial modes are unstable in models of the considered supergiants. For MWC 137, excited modes have periods in the range of 1.1 to 3.9 d. Therefore the observed variability of 1.9 d in MWC 137 can be explained by low order radial modes. On the other hand, excited modes in models of MWC 314 have periods in the range between 4.5 to 12.8 d. Hence the observed variability of MWC 314 (0.77 and 1.42 d) can not be explained by the considered radial modes. A systematic linear stability analysis followed by extensive non-linear numerical simulations are required to find out the origin of these variabilities. Follow-up observations using observational facilities within the Belgo-Indian Network for Astronomy and Astrophysics (BINA) observational facilities can enhance our present understanding about these two massive stars.

Acknowledgments

Financial support from Science and Engineering Research Board (SERB), India through Core Research Grant (CRG/2021/007772) is gratefully acknowledged. We sincerely acknowledge the constructive comments and suggestions of the referee.

Further Information

ORCID identifiers of the authors

0009-0000-3108-8744 (Sugyan PARIDA) 0000-0001-8262-2513 (Abhay Pratap YADAV) 0009-0007-1545-854X (Santosh JOSHI)

Author contributions

All authors have contributed significantly.

Conflicts of interest

The authors declare no conflict of interest.

References

Baker, N. and Kippenhahn, R. (1962) The Pulsations of Models of δ Cephei Stars. With 17 Figures in the Text. ZA, 54, 114.

Baker, N. and Kippenhahn, R. (1965) The Pulsations of Models of Delta Cephei Stars. II. ApJ, 142, 868. https://doi.org/10.1086/148359.

- Epstein, I. (1950) Pulsation Properties of Giant-Star Models. ApJ, 112, 6. https://doi.org/10. 1086/145316.
- Frasca, A., Miroshnichenko, A. S., Rossi, C., Friedjung, M., Marilli, E., Muratorio, G. and Busà, I. (2016) Interpreting the spectral behavior of MWC 314. A&A, 585, A60. https://doi.org/10.1051/0004-6361/201527022.
- Gautschy, A., Glatzel, W., Gautschy, A. and Glatzel, W. (1990a) On Highly Non-Adiabatic Stellar Pulsations and the Origin of Strange Modes. MNRAS, 245, 597. https://doi.org/10.1093/mnras/245.4.597.
- Gautschy, A., Glatzel, W., Gautschy, A. and Glatzel, W. (1990b) On Highly Non-Adiabatic Stellar Pulsations and the Origin of Strange Modes. MNRAS, 245, 597. https://doi.org/10. 1093/mnras/245.4.597.
- Grott, M., Chernigovski, S. and Glatzel, W. (2005) The simulation of non-linear stellar pulsations. MNRAS, 360, 1532–1544. https://doi.org/10.1111/j.1365-2966.2005.09162.x.
- Iglesias, C. A. and Rogers, F. J. (1996) Updated Opal Opacities. ApJ, 464, 943. https://doi.org/10.1086/177381.
- Kippenhahn, R., Weigert, A. and Weiss, A. (2013) Stellar Structure and Evolution. https://doi.org/10.1007/978-3-642-30304-3.
- Kraus, M., Liimets, T., Moiseev, A., Sánchez Arias, J. P., Nickeler, D. H., Cidale, L. S. and Jones, D. (2021) Resolving the Circumstellar Environment of the Galactic B[e] Supergiant Star MWC 137.II. Nebular Kinematics and Stellar Variability. AJ, 162(4), 150. https://doi.org/10.3847/1538-3881/ac1355.
- Lobel, A., Groh, J. H., Martayan, C., Frémat, Y., Torres Dozinel, K., Raskin, G., Van Winckel, H., Prins, S., Pessemier, W., Waelkens, C., Hensberge, H., Dumortier, L., Jorissen, A., Van Eck, S. and Lehmann, H. (2013) Modelling the asymmetric wind of the luminous blue variable binary MWC 314. A&A, 559, A16. https://doi.org/10.1051/0004-6361/201220421.
- Puls, J., Vink, J. S. and Najarro, F. (2008) Mass loss from hot massive stars. A&ARv, 16(3-4), 209–325. https://doi.org/10.1007/s00159-008-0015-8.
- Richardson, N. D., Moffat, A. F. J., Maltais-Tariant, R., Pablo, H., Gies, D. R., Saio, H., St-Louis, N., Schaefer, G., Miroshnichenko, A. S., Farrington, C., Aldoretta, E. J., Artigau, É., Boyajian, T. S., Gordon, K., Jones, J., Matson, R., McAlister, H. A., O'Brien, D., Raghavan, D., Ramiaramanantsoa, T., Ridgway, S. T., Scott, N., Sturmann, J., Sturmann, L., Brummelaar, T. t., Thomas, J. D., Turner, N., Vargas, N., Zharikov, S., Matthews, J., Cameron, C., Guenther, D., Kuschnig, R., Rowe, J., Rucinski, S., Sasselov, D. and Weiss, W. (2016) Spectroscopy, MOST photometry, and interferometry of MWC 314: is it an LBV or an interacting binary? MNRAS, 455(1), 244–257. https://doi.org/10.1093/mnras/stv2291.

- Ricker, G. R., Winn, J. N., Vanderspek, R., Latham, D. W., Bakos, G. Á., Bean, J. L., Berta-Thompson, Z. K., Brown, T. M., Buchhave, L., Butler, N. R., Butler, R. P., Chaplin, W. J., Charbonneau, D., Christensen-Dalsgaard, J., Clampin, M., Deming, D., Doty, J., De Lee, N., Dressing, C., Dunham, E. W., Endl, M., Fressin, F., Ge, J., Henning, T., Holman, M. J., Howard, A. W., Ida, S., Jenkins, J. M., Jernigan, G., Johnson, J. A., Kaltenegger, L., Kawai, N., Kjeldsen, H., Laughlin, G., Levine, A. M., Lin, D., Lissauer, J. J., MacQueen, P., Marcy, G., McCullough, P. R., Morton, T. D., Narita, N., Paegert, M., Palle, E., Pepe, F., Pepper, J., Quirrenbach, A., Rinehart, S. A., Sasselov, D., Sato, B., Seager, S., Sozzetti, A., Stassun, K. G., Sullivan, P., Szentgyorgyi, A., Torres, G., Udry, S. and Villasenor, J. (2015) Transiting Exoplanet Survey Satellite (TESS). JATIS, 1, 014003. https://doi.org/10.1117/1.JATIS.1.1. 014003.
- Rogers, F. J. and Iglesias, C. A. (1992) Radiative atomic Rosseland mean opacity tables. ApJS, 79, 507–568. https://doi.org/10.1086/191659.
- Rogers, F. J., Swenson, F. J. and Iglesias, C. A. (1996) OPAL Equation-of-State Tables for Astrophysical Applications. ApJ, 456, 902. https://doi.org/10.1086/176705.
- Saio, H., Baker, N. H. and Gautschy, A. (1998) On the properties of strange modes. MNRAS, 294, 622. https://doi.org/10.1046/j.1365-8711.1998.01195.x.
- Smith, N. (2014) Mass loss: Its effect on the evolution and fate of high-mass stars. ARA&A, 52(1), 487–528. https://doi.org/10.1146/annurev-astro-081913-040025.
- Walker, G., Matthews, J., Kuschnig, R., Johnson, R., Rucinski, S., Pazder, J., Burley, G., Walker, A., Skaret, K., Zee, R., Grocott, S., Carroll, K., Sinclair, P., Sturgeon, D. and Harron, J. (2003) The MOST Asteroseismology Mission: Ultraprecise Photometry from Space. PASP, 115(811), 1023–1035. https://doi.org/10.1086/377358.
- Yadav, A. P. and Glatzel, W. (2016) Stability analysis, non-linear pulsations and mass loss of models for 55 Cygni (HD 198478). MNRAS, 457, 4330–4339. https://doi.org/10.1093/mnras/stw236.
- Yadav, A. P. and Glatzel, W. (2017a) Instability, finite amplitude pulsation and mass-loss in models of massive OB-type stars. MNRAS, 471, 3245–3260. https://doi.org/10.1093/mnras/stx1808.
- Yadav, A. P. and Glatzel, W. (2017b) Strange mode instability driven finite amplitude pulsations and mass-loss in models of massive zero-age main-sequence stars. MNRAS, 465, 234–241. https://doi.org/10.1093/mnras/stw2734.