SECap: Speech Emotion Captioning with Large Language Model

Yaoxun Xu¹, Hangting Chen², Jianwei Yu^{2,*}, Qiaochu Huang¹, Zhiyong Wu^{1,3,*}, Shixiong Zhang², Guangzhi Li², Yi Luo², Rongzhi Gu²

¹Shenzhen International Graduate School, Tsinghua University, Shenzhen, China ²Tencent AI Lab ³The Chinese University of Hong Kong, Hong Kong SAR, China xuyx22@mails.tsinghua.edu.cn, {erichtchen,tomasyu}@tencent.com, zywu@sz.tsinghua.edu.cn

Abstract

Speech emotions are crucial in human communication and are extensively used in fields like speech synthesis and natural language understanding. Most prior studies, such as speech emotion recognition, have categorized speech emotions into a fixed set of classes. Yet, emotions expressed in human speech are often complex, and categorizing them into predefined groups can be insufficient to adequately represent speech emotions. On the contrary, describing speech emotions directly by means of natural language may be a more effective approach. Regrettably, there are not many studies available that have focused on this direction. Therefore, this paper proposes a speech emotion captioning framework named SECap, aimed at effectively describing speech emotions using natural language. Owing to the impressive capabilities of large language models in language comprehension and text generation, SECap employs LLAMA as the text decoder to allow the production of coherent speech emotion captions. In addition, SECap leverages HuBERT as the audio encoder to extract general speech features and O-Former as the Bridge-Net to provide LLAMA with emotion-related speech features. To accomplish this, Q-Former utilizes mutual information learning to disentangle emotion-related speech features and speech contents, while implementing contrastive learning to extract more emotion-related speech features. The results of objective and subjective evaluations demonstrate that: 1) the SE-Cap framework outperforms the HTSAT-BART baseline in all objective evaluations; 2) SECap can generate high-quality speech emotion captions that attain performance on par with human annotators in subjective mean opinion score tests.

Introduction

Speech communication plays a pivotal role in people's daily life in terms of transmitting information and establishing connections. As one of the core carriers of interpersonal communication, speech not only undertakes the function of verbal communication but also deeply involves the transmission of emotions and intentions. Recognizing and interpreting speech emotions precisely is crucial for enhancing communication effects. Therefore, how to extract the speaker's emotional information accurately from speech has gradually become an important topic in the field of speech processing. Previous research has typically approached speech emotion acquisition as a categorization task, known as speech emotion recognition (SER) (El Ayadi, Kamel et al. 2011; Nwe, Foo, and De Silva 2003; Jiang et al. 2019), where emotions like fear and happiness are assigned to discrete categories. In recent years, the performance of such SER tasks has made great progress thanks to the emergence of innovative model architectures.

However, traditional SER exhibits limitations, as singleword labels often lack nuance, failing to convey detailed emotional information like intensity and fluctuations. Speech emotions are typically multifaceted, encompassing diverse affective states (e.g., simultaneous happiness and nervousness) within one utterance. Classifying speech into a single emotion category may inadequately capture authentic emotion. Additionally, the inherently subjective perception of emotions leads to potential variability in emotion classification among individuals interpreting complicated speech. Considering the limitations of speech emotion classification, employing natural language sentences rather than labels could be a promising strategy to describe speech emotions more precisely. Motivated by the recent progress of the automated audio captioning (AAC) task (Han et al. 2021; Chen et al. 2020; Ye et al. 2021) which employs natural language to describe acoustic events in audio, we present the Speech Emotion Captioning (SEC) task and propose an innovative SECap framework, comprising an audio encoder, a Bridge-Net, and a text decoder, to characterize human speech emotions using natural language. To our knowledge, this is among the pioneering works in this direction.

In the SEC task, there are two primary challenges to address: firstly, how to extract the emotion-related speech features from the original speech inputs; and secondly, how to generate high-quality, human-like speech emotion descriptions. For the first challenge, limited speech data with emotion captions makes training the audio encoder from scratch challenging. Inspired by the success of pre-trained model in SER (Mohamed and Aly 2021) tasks, we utilize HuBERT (Hsu et al. 2021) as SECap's audio encoder for robust speech feature extraction. However, directly using the frame-level HuBERT features can be computationally heavy. To address this, inspired by BLIP-2 (Li et al. 2023), we employ Q-Former as Bridge-Net to compress HuBERT features. While both acoustic and content information within HuBERT fea

^{*}Corresponding authors.

Copyright © 2024, Association for the Advancement of Artificial Intelligence (www.aaai.org). All rights reserved.



Figure 1: Comparison of Speech Emotion Recognition (SER) model and the proposed SECap, the SER model generates emotion labels, while SECap generates natural language emotion descriptions derived from the same speech.

tures are related to speech emotion, acoustic information is typically more directly related to speech emotion, and content information can be easily obtained through transcription. Therefore, in the Bridge-Net, we aim to separately extract emotion-related acoustic information from HuBERT features while eliminating content information. Thus, we employ Speech-Caption Contrastive Learning and Speech-Transcription Mutual Information Learning to train Bridge-Net to better extract emotion-related acoustic information.

For the second challenge, due to the advances in large language models (LLMs) and their impressive natural language understanding capabilities, such as GPT-4 (OpenAI 2023), we employ LLAMA (Touvron et al. 2023) as text decoder for generating fluent and coherent speech emotion captions based on Q-Former-extracted speech features. Concurrently, we use LLAMA to guide Q-Former training, enabling better projection of speech emotion features into LLAMA, ultimately yielding higher-quality speech emotion captions.

As for evaluation, we design both subjective and objective evaluation metrics based on the AAC task to better assess the quality of speech emotion captions generated by SE-Cap. To facilitate a more effective comparison, we choose the HTSAT-BART model (Mei et al. 2023), which performs exceptionally well in the AAC task, as our baseline. Experimental results demonstrate that SECap outperforms the HTSAT-BART model across all objective metrics. In the subjective mean opinion score (MOS) test, the quality of speech emotion captions generated by SECap surpasses that of human labels (i.e., 3.77 vs. 3.39 MOS score) and are on par with human annotations (i.e., 3.77 vs. 3.85 MOS score). Our main contributions are as follows:

- We propose the task of Speech Emotion Captioning (SEC), which, to our knowledge, stands among the pioneering efforts to characterize speech emotions using natural language.
- We introduce SECap¹ to tackle the SEC task, which comprises a HuBERT-based audio encoder, a Q-Former-based Bridge-Net, and a LLAMA-based text decoder.
- Experimental results show that SECap is capable of generating suitable and fluent speech emotion captions that are on par with human-labeled speech emotion captions.

Related Work

Speech Emotion Recognition

Speech Emotion Recognition (SER) entails detecting and classifying emotions in spoken language, ultimately categorizing them into specific labels. From the perspective of pattern recognition, SER (Khalil et al. 2019) can be divided into three components: feature extraction, feature selection, and feature classification. Extracted features include Mel-Frequency Cepstral Coefficients (MFCC) (Dahake, Shaw et al. 2016), and Linear Predictive Coding (LPC) (Chattopadhyay et al. 2020), among others. Owing to the advancement of deep learning, feature classifiers have evolved from methods like Linear Discriminant Analysis (LDA) (Liu et al. 2018) to neural network architectures such as CNN and Transformer (Vaswani et al. 2017). Our approach describes speech emotions with natural sentences rather than confining them to specific categories.

Large Language Model

Large Language Models (LLMs) (Singhal et al. 2023: Kojima et al. 2022; Black et al. 2022) have revolutionized natural language understanding, impacting areas like machine translation. By analyzing vast textual data, LLMs learn linguistic patterns and generate natural prose. Open-source models like BLOOM (Scao et al. 2022) and ChatGLM (Du et al. 2022) have fostered growth in the LLM community. Also, researchers explore LLMs' performance in multimodal interactions, aspiring for models capable of managing audio, vision, and text modalities, reflecting human daily interactions. The first approach uses LLMs as task orchestrators, connecting downstream models like AudioGPT (Huang et al. 2023) and HuggingGPT (Shen et al. 2023) for specialized tasks. The second approach positions LLMs as multitask processors, mapping modal tasks to a unified space. For example, BLIP-2 maps images to text space using Q-Former, while Video-LLAMA (Zhang, Li, and Bing 2023) maps audio and vision modalities via Q-Former.

Automated Audio Captioning

Automated audio captioning (AAC) (Xu, Wu, and Yu 2022; Koh, Fuzhao, and Siong 2022) is a crucial task in the audio domain, describing ambient sounds using natural language. Unlike audio tagging (Xu et al. 2017) or sound event detection (Bilen et al. 2020), AAC requires identifying specific events and describing them naturally. After the emergence of this task, the encoder-decoder (Sutskever, Vinyals, and Le 2014) framework has been the dominant solution to this problem. Methods like AudioClip (Guzhov et al. 2022) and CLAP (Wu et al. 2023) employ contrastive learning to map audio and text, boosting the encoder-decoder connection.

Method

Inspired by the AAC task, SECap employs an encoderdecoder architecture, as illustrated in Figure 1. The audio encoder extracts speech features, and Bridge-Net extracts emotion-related speech features and transforms them into the text decoder's feature space. The text decoder then generates speech emotion captions based on these features.

¹Codes, models and results: https://github.com/thuhcsi/SECap

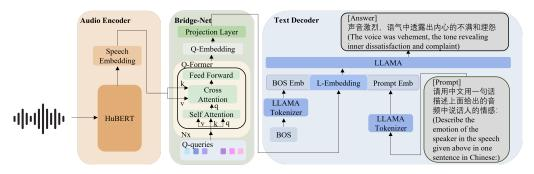


Figure 2: Framework of the proposed SECap

In this section, we will begin by providing an overview of the SECap structure. Following that, we will elaborate on the two key aspects of the Bridge-Net design for obtaining emotion-related representations. Lastly, we will describe the overall training process of SECap.

Model Architecture

As illustrated in Figure 2, SECap utilizes a HuBERTbased audio encoder, a Q-Former-based Bridge-Net, and a LLAMA-based text decoder.

The HuBERT is to derive speech embedding for its powerful speech feature extraction capability. However, framelevel HuBERT features can lead to heavy computation cost. We employ Q-Former-based Bridge-Net to compress features. Meanwhile, acoustic information is more directly associated with speech emotion, while content information is obtainable from transcriptions. Thus, the Bridge-Net is used to extract emotion-related acoustic information and eliminate content information. We employ LLAMA as the text decoder for generating speech emotion captions, leveraging its exceptional language comprehension capabilities. Aligning with LLAMA's input format, we position L-Embedding between the ."BOS" and a prompt. This method constrains LLAMA's output space via the prompt, yielding more accurate speech emotion captions.

Q-Former Owing to the redundancy of HuBERT speech features, the Q-Former is designed to compress and extract emotion-related speech features and consists of self-attention, cross-attention, and linear layers. Q-queries are learnable parameters for extracting speech embedding.

Let $q \in \mathbb{R}^{n_q \times d_q}$ represent the Q-queries, where n_q is the number of Q-queries, d_q is the dimension of Q-queries and $S \in \mathbb{R}^{n_s \times T_s \times d_s}$ represent the speech embedding, where n_s is the batch size, T_s is the number of time steps, and d_s is the dimension of speech embedding. We first input the Q-queries $q \in \mathbb{R}^{n_q \times d_q}$ into the self-attention mechanism:

$$A_{\text{self}} = \text{softmax} \left(\frac{q W_{q_{\text{self}}} (q W_{k_{\text{self}}})^T}{\sqrt{d_k}} \right) q W_{v_{\text{self}}}$$
(1)

where $W_{q_{\text{self}}} \in \mathbb{R}^{d_q \times d_k}$, $W_{k_{\text{self}}} \in \mathbb{R}^{d_q \times d_k}$, and $W_{v_{\text{self}}} \in \mathbb{R}^{d_q \times d_v}$ are the learnable weight matrices for queries, keys, and values in the self-attention mechanism, and d_k and d_v are the dimensions of keys and values. The output of the

self-attention mechanism A_{self} is then used as queries for the cross-attention mechanism, while the speech embedding $S \in \mathbb{R}^{n_s \times T_s \times d_s}$ serve as keys and values:

$$A_{\rm cross} = \operatorname{softmax}\left(\frac{A_{\rm self}W_q(SW_k)^T}{\sqrt{d_k}}\right)SW_v \qquad (2)$$

where $A_{\text{cross}} \in \mathbb{R}^{n_s \times n_q \times d_q}$, $W_q \in \mathbb{R}^{d_q \times d_k}$, $W_k \in \mathbb{R}^{d_s \times d_k}$, and $W_v \in \mathbb{R}^{d_s \times d_v}$ are the learnable weight matrices for queries, keys, and values in the cross-attention mechanism.

This approach enables the attention mechanism to retrieve features related to Q-queries within the speech embedding. The Q-Embedding $Q_e \in \mathbb{R}^{n_s \times d_q}$, which is the output of the Q-Former, exhibits a fixed length that remains unchanged regardless of the input speech length, resulting in enhanced generalization performance for different speech lengths.

Obtain Emotion-Related Representations

To provide LLAMA with more content-unrelated and emotion-related speech features, we simultaneously incorporate both the human-labeled speech emotion captions and the transcriptions. As depicted in Figure 3, these are passed through a Q-Former that is largely consistent with the original, except for the absence of the cross-attention module. This process yields T-Embedding $Q_t \in \mathbb{R}^{n_s \times T_t \times d_q}$ and C-Embedding $Q_c \in \mathbb{R}^{n_s \times T_c \times d_q}$, where T_c and T_t denote the length of the caption and the transcription, respectively. we employ Speech-Transcription Mutual Information Learning to disentangle speech features from speech content. Additionally, Speech-Caption Contrastive Learning is utilized to extract more emotion-related speech features.

Speech-Transcription Mutual Information Learning (**STMIL**) Considering potential speech content factors that could interfere with emotion assessment, such as expressing joyous statements calmly, this content may affect emotion assessment. To reduce the correlation between speech features and content, mitigating the speech content's impact on LLAMA's speech emotion caption generation, we propose Speech-Transcription Mutual Information Learning. As illustrated in Figure 3, we introduce both Speech Embedding and Trans Embedding into the Q-Former simultaneously, yielding Q_e and T-Embedding Q_t . This method enables the comparison of speech and its content within a unified representation space. In order to evaluate the correlation between Q_e and Q_t , we adopt mutual information as

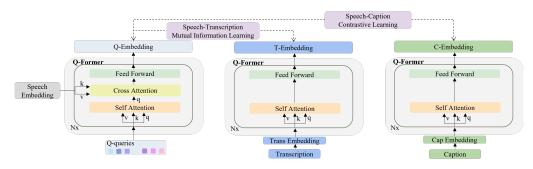


Figure 3: The figure presents Q-Former decoupling audio representation and content information using Speech-Transcription Mutual Information Learning with speech features (Q-Embedding) and speech transcription features (T-Embedding). Additionally, it obtains more emotion-related audio representation through Speech-Caption Contrastive Learning with speech features (Q-Embedding) and speech emotion caption features (C-Embedding).

the metric. The mutual information $I(Q_t; Q_e)$ is defined as:

$$I(Q_t; Q_e) = \sum_{q_t \in Q_t} \sum_{q_e \in Q_e} p(q_t, q_e) \log \frac{p(q_t, q_e)}{p(q_t)p(q_e)}$$
(3)

where $p(q_t, q_e)$ represents the joint probability distribution of Q_t and Q_e , and $p(q_t)$ and $p(q_e)$ denote the marginal probability distributions of Q_t and Q_e , respectively.

However, due to the undetermined specific distribution and high-dimensional nature of Q_e and Q_t , we cannot directly calculate their mutual information. While prior methods such as MINE (Belghazi et al. 2018) and infoNCE (Van Den Oord, Vinyals et al. 2017) can estimate the lower bound of mutual information, our primary objective is to reduce the mutual information between Q_e and Q_t . Consequently, we utilize the vCLUB (Cheng et al. 2020) method to approximate the upper bound of the mutual information. Specifically, we denote the mutual information obtained by the vCLUB method as $\mathcal{U}(Q_t; Q_e)$, which is defined as:

$$\mathcal{U}(Q_t; Q_e) = \frac{1}{n^2} \sum_{i=1}^n \sum_{j=1}^n \left[\log \frac{q(y_i|x_i)}{q(y_j|x_i)} \right]$$
(4)

where n is the number of samples, and x_i and y_i represent the *i*-th samples of Q_t and Q_e , respectively.

Our primary objective is to reduce the mutual information between Q_e and Q_t . Consequently, we use the mutual information upper bound $\mathcal{U}(Q_t; Q_e)$ as the loss function.

Speech-Caption Contrastive Learning (SCCL) Due to the high dimensionality and redundancy in speech representations, speech features contain abundant information such as content and background noise, with only a fraction being emotion-related. To alleviate the complexity of processing speech features by LLAMA, we aim for Q-Former to extract features highly correlated with speech emotion caption features, consequently bridging the gap between speech features and text modality. As illustrated in Figure 3, our objective is to minimize the distance between Q_e and Q_c , prompting Q-Former to extract more emotion-related features and progressively approach the text modality. Drawing inspiration from CLAP (Wu et al. 2023), we employ a contrastive learning approach to accurately represent distances between Q_e of distinct speech samples, ensuring that speech with similar emotions yield closer Q_e distances, while those with dissimilar emotions result in farther Q_e distances.

To mitigate the influence of similar emotions in negative samples during contrastive learning, we partition EMO-Speech into N distinct categories based on human-labeled speech emotion labels. This approach guarantees substantial differences in speech emotion captions across categories, enhancing the model's discriminative capacity throughout the learning process. During each training step, we select K speech-caption pairs from each N set, ensuring that for each Q_e , there is 1 corresponding Q_c (denoted as d_i), $(K-1) Q_c$ with similar emotions (denoted as p_i), and $(NK - K) Q_c$ with dissimilar emotions (denoted as u_i).

We opt to use cosine similarity S to measure the distance between Q_e and Q_t . For enhanced comparative learning, we design the training method as follows:

$$\mathcal{L}(Q_c; Q_e) = \sum_{i=1}^{NK} \left[w_1 \mathcal{S}(e_i, d_i) + w_2 \sum_{j=1}^{K-1} \mathcal{S}(e_i, p_{ij}) + w_3 \sum_{j=1}^{NK-K} \text{ReLU}(\mathcal{S}(e_i, u_{ij}) - m) \right]$$
(5)

where the weighting coefficients w_1 , w_2 , and w_3 control the contribution of each term in the loss function. The threshold value m is the margin to control the distance between speech feature Q_e and irrelevant speech emotion caption feature Q_c .

Training Process

To enhance speech emotion caption generation with LLAMA, we devise a two-stage training process. The first stage compresses HuBERT-extracted speech features to obtain emotion-relevant attributes, while the subsequent stage aligns these features with LLAMA's representation space. Inspired by Blip-2, we initialize the Q-Former using pre-trained parameters from BERT_{base} (Devlin et al. 2019).

In the first training stage, we combine STMIL and SCCL for collaborative training. Specifically, our training loss for the first phase is as follows:

$$\mathcal{L}_{T1} = w_{T1} \times \mathcal{U}(Q_t; Q_e) + w_{T2} \times \mathcal{L}(Q_c; Q_e)$$
(6)

where the weighting coefficients w_{T1} and w_{T2} control the contribution of STMIL and SCCL in the first training stage.

To optimally integrate Q-Former-extracted speech features into LLAMA, we fine-tune the Q-Former and the projection layer during the second training stage, maintaining LLAMA's frozen parameters. We also insert a "BOS" token before the L-Embedding to align with the inference format. To improve SECap's generalization ability, we devise 30 semantically akin sentences, each instructing to "portray the speaker's emotion in a single Chinese sentence." During training, we randomly choose a sentence to concatenate after L-Embedding. Subsequently, We append the human-labeled speech caption C_1 after the prompt and employ the teacherforcing approach to enable LLAMA to generate the caption C_2 . Cross-entropy loss (CELoss) guides Q-Former and the projection layer learning, as illustrated below:

$$\mathcal{L}_{T2} = \text{CELoss}(C_1, C_2) \tag{7}$$

Dataset

Due to the lack of publicly available SEC datasets, we utilized an internal dataset called EMOSpeech. EMOSpeech dataset consists of 5 female and 2 male speakers, totaling 41.6 hours of speech covering 30526 sentences, sampled at a rate of 24kHz. Each speech in EMOSpeech has three to five human-labeled speech emotion captions and humanlabeled speech emotion labels provided by different annotators, along with its corresponding transcription.

Owing to the subjectivity of speech emotion captions, we developed a three-step process to minimize variations among annotators² and enhance caption quality. First, annotators identify the overall emotion in a single word, serving as the speech emotion label in EMOSpeech, without considering speech content. Next, they indicate the emotion's specific intensity (e.g., "strongly" or "slightly"). Finally, based on prior steps, annotators provide a comprehensive natural language caption for the speech emotion.

Upon constructing the EMOSpeech dataset, we randomly select 600 sentences for testing³, 600 sentences for validation, and the remaining 29,326 sentences for training.

Evaluation Metric

Since there was no existing method to evaluate speech emotion captions, we devised both objective and subjective evaluation methods based on the nature of the SEC task.

Objective Evaluation

In this study, we initially adopt objective evaluation metrics for the AAC task, containing $BLEU_1$ (Papineni et al. 2002), $BLEU_4$, METEOR (Banerjee and Lavie 2005), $ROUGE_l$ (Lin 2004), CIDEr (Wang and Chan 2019), and SPICE (Anderson et al. 2016). However, these metrics primarily focus on word-level matching. To more effectively assess the similarity between two Chinese emotion captions at the sentence level, rather than merely at the word level, we employ sentence similarity evaluation metrics in conjunction with the aforementioned criteria. The first model (Ming 2022) is based on MACBERT (Cui et al. 2021) and trained on Chinese STS-B (Cer et al. 2017), while the second model (Reimers and Gurevych 2019) is finetuned on Tencent Cloud. Their evaluation indicators are denoted as SIM₁ and SIM₂, respectively.

Subjective Evaluation

In the subjective scoring method, we develop a three-stage scoring criterion to reduce variability due to evaluators' inconsistent understanding of emotions. The first step involves determining whether the generated sentence describes an emotion. The second step assesses if the generated sentence, when summarized into an emotion, matches the speech. The third step evaluates whether the generated sentence aligns with the speech in terms of the emotion's intensity.

To be specific, we have devised a scoring method similar to the Mean Opinion Score (MOS) used in Text-to-Speech systems, with ratings ranging from 1 to 5, where 1 represents the worst and 5 represents the best.

Results and Analysis

Experiment Setup

Our experiments are conducted exclusively on the EMO-Speech dataset. We choose the HuBERT-large model, pretrained on the 10k-hour WenetSpeech (Zhang et al. 2022) L subset, as the audio encoder. Due to the original LLAMA's limited proficiency in understanding Chinese, we choose an enhanced version of LLAMA (Cui, Yang, and Yao 2023) finetuned with Chinese datasets as the text decoder.

Table 1: The number of trainable parameters and the total parameters during the two stages of the training process

	Trainable Params	Total Params		
Training stage 1	100M	517M		
Training stage 2	103M	7.4B		

Table 1 illustrates the number of trainable and total parameters during the two stages of the training process.

Performance Analysis

This experiment aims to demonstrate the effectiveness of SECap. Given speech content's impact on emotion, we incorporate transcriptions as additional input and design multiple comparison groups for thorough analysis. Specifically, when incorporating transcriptions, we either use the raw transcriptions processed through the LLAMA tokenizer or apply the T-Embedding processed through a projection layer as an extra input, which is then concatenated between BOS Emb and L-Embedding. Subsequently, we append the Prompt Emb and feed it into LLAMA. In some of the comparison groups, speech features are not used, the former processed transcriptions are directly concatenated between BOS Emb and Prompt Emb. To thoroughly assess the experiment, we employ a blend of objective and subjective evaluation metrics, as outlined in the Evaluation Metric chapter.

²EMOSpeech is currently a Mandarin Speech Emotion Caption dataset since most of the annotators are native Chinese speakers.

³The test set is publicly available at project's GitHub repository.

Table 2: Objective experiment results on the performance analysis of SECap. Specifically, "Raw Trans" denotes the raw transcription of the speech. "Q-Emb" denotes the Q-Embedding. "T-Emb" denotes the T-Embedding. "—" refers to not included. Higher scores mean better performance.

Model	ID	Input Mo Text	dality Audio	SIM ₁	SIM ₂	$BLEU_1$	BLUE ₄	METEOR	ROUGEl	CIDEr	SPICE
HTSAT-BART	#1		Q-Emb	59.62	53.19	32.74	3.05	14.61	23.64	2.21	2.17
	#2	Raw Trans	_	56.49	22.38	0.014	0.00	2.67	4.38	0.00	0.00
	#3	T-Emb	_	65.90	62.24	25.97	4.28	15.98	23.37	18.37	2.58
SECap	#4	Raw Trans	Q-Emb	69.24	67.50	29.59	5.36	16.99	25.16	28.51	5.77
-	#5	T-Emb	Q-Emb	69.66	70.02	33.62	7.25	18.44	27.18	33.82	5.96
	#6	—	Q-Emb	71.95	70.51	36.08	8.12	19.30	28.49	34.81	6.49

Objective Evaluation Table 2 demonstrates that most metrics show consistent trends across diverse experiments; thus, our analysis will chiefly concentrate on insights derived from the two Chinese sentence similarity models.

As depicted in Table 2, when incorporating only speech features, the proposed SECap (#6) surpasses the HTSAT-BART (#1) baseline across all objective metrics, signifying its ability to generate more natural, human-like speech emotion captions compared to the HTSAT-BART model.

Compared to raw transcription (#2), employing T-Embedding (#3) improves SIM values by 16.66% and 178.11%. Since LLAMA has not been previously trained on the EMOSpeech dataset, it lacks prior knowledge of the dataset's captions, resulting in unconstrained output space. However, T-Embedding imposes greater constraints, extracting more emotion-related features, and resulting in relatively accurate speech emotion captions.

Using only Q-Embedding (#6), we observe a 9.18% and 13.29% SIM value increase compared to relying solely on T-Embedding (#3). As identical sentences can convey different emotions, relying only on speech content (i.e. transcription) may not sufficiently reflect speech emotions, while speech signals better represent speech emotions. Upon incorporating Q-Embedding and the raw transcription (#4), the SIM values relatively decrease by 3.77% and 4.27% compared to only using Q-Embedding (#6). However, replacing the raw transcription (#4) with T-Embedding (#5) shows a relative improvement of 0.61% and 3.73% in SIM values. Despite this increase, the SIM values remain lower than those obtained when using only Q-Embedding (#6).

Consistent with text-only modality, T-Embedding outperforms raw transcription in extracting emotion features from transcription, providing greater constraints for LLAMA while reducing conflicts with Q-Embedding. However, integrating both audio and text modalities into the model may increase the difficulty for LLAMA in processing the information, as text and audio could contain similar, unrelated, or even contradictory information. Consequently, LLAMA must balance these features, potentially impeding its ability to optimally leverage information from both modalities and affecting the model's assessment of speech emotion.

Subjective Evaluation In the subjective experiment, we randomly select a test set of 50 sentences. We apply all the experimental methods listed in Table 2 to generate

corresponding speech emotion captions. To enable a more comprehensive comparison, we also include human-labeled speech emotion labels (Human Label) and emotion categories (SER Model Label) identified by a competitive pretrained Chinese SER model from HuggingFace⁴. We request evaluators to score the nine types of texts according to the evaluation details provided by the supervisor in the Evaluation Metrics. In total, 15 evaluators participate in the subjective tests, with the results presented in Figure 4.

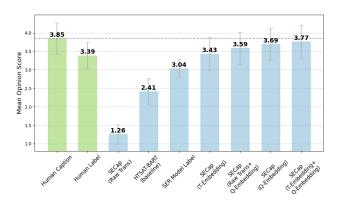


Figure 4: Subjective experiment results on the performance analysis of SECap.

As seen in Figure 4, human-labeled speech emotion captions surpass both human-labeled speech emotion labels and SER Model Labels. This outcome aligns with the SEC task's aim to represent emotions more comprehensively and accurately within a single sentence. Notably, the best SECap model outperforms human-labeled speech emotion labels and is on par with human-labeled speech emotion captions.

Furthermore, Figure 4 reveals that SECap's performance is suboptimal with solely raw transcription. However, other SECap input methods outperform human-labeled emotion labels and the baseline in subjective evaluation metrics, demonstrating SECap's ability to generate suitable speech emotion captions deemed more representative of emotions. However, employing both Q-Embedding and T-Embedding as input generates superior subjective evaluation outcomes compared to using solely Q-Embedding.

⁴https://huggingface.co/xmj2002/hubert-base-ch-speechemotion-recognition

We suppose that objective metrics, relying on predefined rules, may differ from subjective evaluations based on human perception and understanding. Discrepancies can arise as evaluators focus on intricate details, such as emotional expression's naturalness and contextual information, which are challenging for objective metrics to capture. Additionally, we observed that evaluators initially concentrated on speech content. In cases of content-emotion conflicts, evaluators tended to assign higher scores to content-relevant captions. For example, uttering "I'm feeling terrible today" in a flat tone with only speech embedding might yield a caption describing the flat tone, while incorporating text embedding could result in a caption combining sadness and flatness.

Ablation Study on Different Model Components

This experiment aims to explore the effect of different model components on generating speech emotion captions. Considering that HTSAT-BART differs from SECap in both the audio encoder, the Bridge-Net, and the text decoder, to better analyze each component, we construct the model using different audio encoders, text decoders, and Bridge-Nets, respectively. In the previous experiment, we find that the two text similarity models exhibit the same trend despite different experiments. Therefore, in this experiment as well as subsequent experiments, we only use the first text similarity model introduced in the Evaluation Metric section for the evaluation of objective indicators.

Table 3: Experimental results on the ablation study of different model components

	SIM ₁		
Audio Encoder	Bridge-Net	Text Decoder	51111
HTSAT	Linear	BART	59.62±0.22
HuBERT	Linear	BART	63.95 ± 0.27
HTSAT	Linear	LLAMA	$64.94{\pm}0.06$
HuBERT	Linear	LLAMA	68.62 ± 0.32
HuBERT	Q-Former	LLAMA	$71.95{\pm}0.04$

Table 3 reveals that by replacing the text decoder with LLAMA and retaining the audio encoder, the HTSAT-BART's SIM value increases by 8.92%, indicating LLAMA's superior text generation capabilities compared to BART. Similarly, substituting the audio encoder with Hu-BERT while maintaining the text decoder results in a 7.26% SIM value increase, suggesting HuBERT's robust speech feature extraction abilities compared to HTSAT. Replacing both components yields a 15.10% SIM value increase. Furthermore, exchanging the linear layer with Q-Former significantly enhances high-quality speech emotion caption generation, accompanied by a 4.85% SIM value increase.

Evidently, HuBERT is more suitable for speech feature extraction compared to HTSAT, and LLAMA demonstrates superior text comprehension and generation capabilities compared to BART. By further extracting speech features using the Q-Former, speech features that better align with emotional aspects can be conveyed to LLAMA, ultimately resulting in more accurate speech emotion captions.

Comparison of Training Methods

This experiment seeks to investigate the impact of various training methods for the Q-Former on generating speech emotion captions. While maintaining the audio encoder as HuBERT and the text decoder as LLAMA, we conducted a series of comparisons, including whether to use STMIL or SCCL in the first training stage, and whether to freeze the Q-Former in the second training stage.

Table 4: Experimental results on the effect of different methods of training the Q-Former

	Method			SIM ₁	
	STMIL SCCL Freez		Freeze	- 51141	
HTSAT-BART	X	X	X	$63.95 {\pm} 0.27$	
SECap	X	X	X	$67.29 {\pm} 0.22$	
	\checkmark	×	X	$68.75 {\pm} 0.12$	
	×	\checkmark	×	$69.40 {\pm} 0.11$	
	\checkmark	\checkmark	×	71.95±0.04	
	\checkmark	\checkmark	\checkmark	$57.92{\pm}0.19$	

Table 4 indicates that incorporating STMIL or SCCL individually during the first training stage results in a 2.17% and 3.14% SIM value increase, respectively, compared to omitting this stage, suggesting that disentangling content information or extracting extra emotion-related speech features enhances caption quality. Moreover, using both methods simultaneously yields a 6.92% SIM value increase. Without both STMIL and SCCL, Q-Former lacks speech feature insight, and limited EMOSpeech risks overfitting. Compared to employing either method alone, employing both STMIL and SCCL leads to the rise of SIM values by 4.65% and 3.67%, respectively, highlighting that concurrent utilization of both methods bolsters speech feature extraction, generating more precise speech emotion captions.

Upon finalizing the initial training phase, a 19.50% SIM value reduction is observed by freezing Q-Former and solely training the projection layer, compared to the unfrozen Q-Former. As LLAMA lacks involvement in guiding Q-Former's training, the extracted features might inadequately align with LLAMA's input, and the projection layer's adaptability fails to offset this misalignment.

Conclusion

To better represent speech emotions, we introduce an innovative task called speech emotion captioning, which uses natural language descriptions rather than singular labels to characterize speech emotions. Our proposed model, SECap, integrates a HuBERT-based audio encoder, a LLAMA-based text decoder, and a Q-Formerbased Bridge-Net. The Q-Former effectively disentangles speech features and speech content information through Speech-Transcription Mutual Information Learning, while extracting more emotion-related speech features via Speech-Caption Contrastive Learning. Impressively, SECap generates high-quality speech emotion captions, with its performance on par with human annotators. This pioneering task and method provide a fresh perspective on speech emotion understanding, fostering a more comprehensive approach to analyzing and interpreting speech emotional expressions.

Acknowledgement

This work is supported by National Natural Science Foundation of China (62076144), Shenzhen Science and Technology Program (WDZC20220816140515001, JCYJ20220818101014030) and Tencent AI Lab Rhino-Bird Focused Research Program (RBFR2023015).

References

Anderson, P.; Fernando, B.; Johnson, M.; and Gould, S. 2016. Spice: Semantic propositional image caption evaluation. In *Computer Vision–ECCV 2016: 14th European Conference, Amsterdam, The Netherlands, October 11-14, 2016, Proceedings, Part V 14*, 382–398. Springer.

Banerjee, S.; and Lavie, A. 2005. METEOR: An automatic metric for MT evaluation with improved correlation with human judgments. In *Proceedings of the acl workshop on intrinsic and extrinsic evaluation measures for machine translation and/or summarization*, 65–72.

Belghazi, M. I.; Baratin, A.; Rajeshwar, S.; Ozair, S.; Bengio, Y.; Courville, A.; and Hjelm, D. 2018. Mutual information neural estimation. In *International conference on machine learning*, 531–540. PMLR.

Bilen, Ç.; Ferroni, G.; Tuveri, F.; Azcarreta, J.; and Krstulović, S. 2020. A framework for the robust evaluation of sound event detection. In *ICASSP 2020-2020 IEEE International Conference on Acoustics, Speech and Signal Processing (ICASSP)*, 61–65. IEEE.

Black, S.; Biderman, S.; Hallahan, E.; Anthony, Q.; Gao, L.; Golding, L.; He, H.; Leahy, C.; McDonell, K.; Phang, J.; et al. 2022. Gpt-neox-20b: An open-source autoregressive language model. *arXiv preprint arXiv:2204.06745*.

Cer, D.; Diab, M.; Agirre, E.; Lopez-Gazpio, I.; and Specia, L. 2017. SemEval-2017 Task 1: Semantic Textual Similarity Multilingual and Crosslingual Focused Evaluation. In *Proceedings of the 11th International Workshop on Semantic Evaluation (SemEval-2017)*, 1–14. Vancouver, Canada: Association for Computational Linguistics.

Chattopadhyay, S.; Dey, A.; Basak, H.; et al. 2020. Optimizing speech emotion recognition using manta-ray based feature selection. *arXiv preprint arXiv:2009.08909*.

Chen, K.; Wu, Y.; Wang, Z.; Zhang, X.; Nian, F.; Li, S.; and Shao, X. 2020. Audio Captioning Based on Transformer and Pre-Trained CNN. In *DCASE*, 21–25.

Cheng, P.; Hao, W.; Dai, S.; Liu, J.; Gan, Z.; and Carin, L. 2020. Club: A contrastive log-ratio upper bound of mutual information. In *International conference on machine learn-ing*, 1779–1788. PMLR.

Cui, Y.; Che, W.; Liu, T.; Qin, B.; and Yang, Z. 2021. Pre-training with whole word masking for chinese bert. *IEEE/ACM Transactions on Audio, Speech, and Language Processing*, 29: 3504–3514. Cui, Y.; Yang, Z.; and Yao, X. 2023. Efficient and effective text encoding for chinese llama and alpaca. *arXiv preprint arXiv:2304.08177*.

Dahake, P. P.; Shaw, K.; et al. 2016. Speaker dependent speech emotion recognition using MFCC and Support Vector Machine. In 2016 International Conference on Automatic Control and Dynamic Optimization Techniques (ICACDOT), 1080–1084.

Devlin, J.; Chang, M.-W.; Lee, K.; and Toutanova, K. 2019. BERT: Pre-training of Deep Bidirectional Transformers for Language Understanding. In *Proceedings of the 2019 Conference of the North American Chapter of the Association for Computational Linguistics: Human Language Technologies, Volume 1 (Long and Short Papers)*, 4171–4186.

Du, Z.; Qian, Y.; Liu, X.; Ding, M.; Qiu, J.; Yang, Z.; and Tang, J. 2022. GLM: General Language Model Pretraining with Autoregressive Blank Infilling. In *Proceedings of the* 60th Annual Meeting of the Association for Computational Linguistics (Volume 1: Long Papers), 320–335.

El Ayadi, M.; Kamel, M. S.; et al. 2011. Survey on speech emotion recognition: Features, classification schemes, and databases. *Pattern recognition*, 44(3): 572–587.

Guzhov, A.; Raue, F.; Hees, J.; and Dengel, A. 2022. Audioclip: Extending clip to image, text and audio. In *ICASSP* 2022-2022 *IEEE International Conference on Acoustics, Speech and Signal Processing (ICASSP)*, 976–980. IEEE.

Han, Q.; Yuan, W.; Liu, D.; Li, X.; and Yang, Z. 2021. Automated Audio Captioning with Weakly Supervised Pre-Training and Word Selection Methods. In *DCASE*, 6–10.

Hsu, W.-N.; Bolte, B.; Tsai, Y.-H. H.; Lakhotia, K.; Salakhutdinov, R.; and Mohamed, A. 2021. Hubert: Self-supervised speech representation learning by masked prediction of hidden units. *IEEE/ACM Transactions on Audio, Speech, and Language Processing*, 29: 3451–3460.

Huang, R.; Li, M.; Yang, D.; Shi, J.; Chang, X.; Ye, Z.; Wu, Y.; Hong, Z.; Huang, J.; Liu, J.; et al. 2023. Audiogpt: Understanding and generating speech, music, sound, and talking head. *arXiv preprint arXiv:2304.12995*.

Jiang, P.; Fu, H.; Tao, H.; Lei, P.; and Zhao, L. 2019. Parallelized convolutional recurrent neural network with spectral features for speech emotion recognition. *IEEE Access*, 7: 90368–90377.

Khalil, R. A.; Jones, E.; Babar, M. I.; Jan, T.; Zafar, M. H.; and Alhussain, T. 2019. Speech emotion recognition using deep learning techniques: A review. *IEEE Access*, 7: 117327–117345.

Koh, A.; Fuzhao, X.; and Siong, C. E. 2022. Automated audio captioning using transfer learning and reconstruction latent space similarity regularization. In *ICASSP 2022-2022 IEEE International Conference on Acoustics, Speech and Signal Processing (ICASSP)*, 7722–7726. IEEE.

Kojima, T.; Gu, S. S.; Reid, M.; Matsuo, Y.; and Iwasawa, Y. 2022. Large language models are zero-shot reasoners. *Advances in neural information processing systems*, 35: 22199–22213.

Li, J.; Li, D.; Savarese, S.; and Hoi, S. 2023. Blip-2: Bootstrapping language-image pre-training with frozen image encoders and large language models. *arXiv preprint arXiv:2301.12597*.

Lin, C.-Y. 2004. Rouge: A package for automatic evaluation of summaries. In *Text summarization branches out*, 74–81.

Liu, Z.-T.; Xie, Q.; Wu, M.; Cao, W.-H.; Mei, Y.; and Mao, J.-W. 2018. Speech emotion recognition based on an improved brain emotion learning model. *Neurocomputing*, 309: 145–156.

Mei, X.; Meng, C.; Liu, H.; Kong, Q.; Ko, T.; Zhao, C.; Plumbley, M. D.; Zou, Y.; and Wang, W. 2023. Wavcaps: A chatgpt-assisted weakly-labelled audio captioning dataset for audio-language multimodal research. *arXiv preprint arXiv:2303.17395.*

Ming, X. 2022. text2vec: A Tool for Text to Vector.

Mohamed, O.; and Aly, S. A. 2021. Arabic speech emotion recognition employing wav2vec2. 0 and hubert based on baved dataset. *arXiv preprint arXiv:2110.04425*.

Nwe, T. L.; Foo, S. W.; and De Silva, L. C. 2003. Speech emotion recognition using hidden Markov models. *Speech communication*, 41(4): 603–623.

OpenAI. 2023. GPT-4 Technical Report. arXiv:2303.08774.

Papineni, K.; Roukos, S.; Ward, T.; and Zhu, W.-J. 2002. Bleu: a method for automatic evaluation of machine translation. In *Proceedings of the 40th annual meeting of the Association for Computational Linguistics*, 311–318.

Reimers, N.; and Gurevych, I. 2019. Sentence-BERT: Sentence Embeddings using Siamese BERT-Networks. In Inui, K.; Jiang, J.; Ng, V.; and Wan, X., eds., *Proceedings of the 2019 Conference on Empirical Methods in Natural Language Processing and the 9th International Joint Conference on Natural Language Processing, EMNLP-IJCNLP 2019, Hong Kong, China, November 3-7, 2019*, 3980–3990. Association for Computational Linguistics.

Scao, T. L.; Fan, A.; Akiki, C.; Pavlick, E.; Ilić, S.; Hesslow, D.; Castagné, R.; Luccioni, A. S.; Yvon, F.; Gallé, M.; et al. 2022. Bloom: A 176b-parameter open-access multilingual language model. *arXiv preprint arXiv:2211.05100*.

Shen, Y.; Song, K.; Tan, X.; Li, D.; Lu, W.; and Zhuang, Y. 2023. Hugginggpt: Solving ai tasks with chatgpt and its friends in huggingface. *arXiv preprint arXiv:2303.17580*.

Singhal, K.; Azizi, S.; Tu, T.; Mahdavi, S. S.; Wei, J.; Chung, H. W.; Scales, N.; Tanwani, A.; Cole-Lewis, H.; Pfohl, S.; et al. 2023. Large language models encode clinical knowledge. *Nature*, 1–9.

Sutskever, I.; Vinyals, O.; and Le, Q. V. 2014. Sequence to Sequence Learning with Neural Networks. In Ghahramani, Z.; Welling, M.; Cortes, C.; Lawrence, N. D.; and Weinberger, K. Q., eds., Advances in Neural Information Processing Systems 27: Annual Conference on Neural Information Processing Systems 2014, December 8-13 2014, Montreal, Quebec, Canada, 3104–3112.

Touvron, H.; Lavril, T.; Izacard, G.; Martinet, X.; Lachaux, M.-A.; Lacroix, T.; Rozière, B.; Goyal, N.; Hambro, E.; Azhar, F.; et al. 2023. Llama: Open and efficient foundation language models. *arXiv preprint arXiv:2302.13971*.

Van Den Oord, A.; Vinyals, O.; et al. 2017. Neural discrete representation learning. *Advances in neural information processing systems*, 30.

Vaswani, A.; Shazeer, N.; Parmar, N.; Uszkoreit, J.; Jones, L.; Gomez, A. N.; Kaiser, Ł.; and Polosukhin, I. 2017. Attention is all you need. *Advances in neural information processing systems*, 30.

Wang, Q.; and Chan, A. B. 2019. Describing like humans: on diversity in image captioning. In *Proceedings of the IEEE/CVF Conference on Computer Vision and Pattern Recognition*, 4195–4203.

Wu, Y.; Chen, K.; Zhang, T.; Hui, Y.; Berg-Kirkpatrick, T.; and Dubnov, S. 2023. Large-scale contrastive languageaudio pretraining with feature fusion and keyword-tocaption augmentation. In *ICASSP 2023-2023 IEEE International Conference on Acoustics, Speech and Signal Processing (ICASSP)*, 1–5. IEEE.

Xu, X.; Wu, M.; and Yu, K. 2022. A comprehensive survey of automated audio captioning. *arXiv preprint arXiv:2205.05357*.

Xu, Y.; Huang, Q.; Wang, W.; Foster, P.; Sigtia, S.; Jackson, P. J.; and Plumbley, M. D. 2017. Unsupervised feature learning based on deep models for environmental audio tagging. *IEEE/ACM Transactions on Audio, Speech, and Language Processing*, 25(6): 1230–1241.

Ye, Z.; Wang, H.; Yang, D.; and Zou, Y. 2021. Improving the Performance of Automated Audio Captioning via Integrating the Acoustic and Semantic Information. In Font, F.; Mesaros, A.; Ellis, D. P. W.; Fonseca, E.; Fuentes, M.; and Elizalde, B., eds., *Proceedings of the 6th Workshop on Detection and Classification of Acoustic Scenes and Events* 2021 (DCASE 2021), Online, November 15-19, 2021, 40– 44.

Zhang, B.; Lv, H.; Guo, P.; Shao, Q.; Yang, C.; Xie, L.; Xu, X.; Bu, H.; Chen, X.; Zeng, C.; et al. 2022. Wenet-speech: A 10000+ hours multi-domain mandarin corpus for speech recognition. In *ICASSP 2022-2022 IEEE International Conference on Acoustics, Speech and Signal Processing (ICASSP)*, 6182–6186. IEEE.

Zhang, H.; Li, X.; and Bing, L. 2023. Video-Ilama: An instruction-tuned audio-visual language model for video understanding. *arXiv preprint arXiv:2306.02858*.