Gluon condensation: from nucleon to Galactic center

Wei Zhu^a*, Zi-Qing Xia^b, Yu-Chen Tang^b and Lei Feng^b

^aDepartment of Physics, East China Normal University,
 Shanghai 200241, P.R. China
 ^bKey Laboratory of Dark Matter and Space Astronomy, Purple Mountain Observatory,
 Chinese Academy of Sciences, Nanjing 210008, P.R. China

Abstract

The Galactic Center Excess (GCE), one of the most remarkable discoveries by Fermi-LAT, has prompted extensive exploration over the past decade, often attributed to dark matter or millisecond pulsars. This work proposes a novel interpretation on the origin of the GCE, focusing on the observed spectral shape. Protons are accelerated at the Galactic center and collide with the neutron cluster on the surface of the non-rotating neutron stars. Due to the gluon condensation in nucleons, these collisions produce a large number of mesons, which have reached to the saturation state and subsequently generate the broken power law in the gamma ray spectra. We explained the spectral shape of GCE using the gluon condensation and an assumption of existing the non-rotating neutron stars at the Galactic center. This example of the gluon condensation mechanism not only expands the applications of the hadronic scenario in the cosmic gamma ray spectra but also provides a new evidence of the gluon condensation.

keywords Galactic center excess; Gluon condensation; Broken power law; Non-rotating neutron star

^{*}Corresponding author, E-mail: wzhu@phy.ecnu.edu.cn

1 Introduction

The Galactic center is a hub of high-density matter, comprised of neutron stars, black holes and enigmatic dark matter. This environment presents an exceptional opportunity for astronomers and physicists to study astrophysical objects in a highly compacted region. The Fermi Large Area Telescope (Fermi-LAT) has detected an excess of gamma rays originating from the Galactic center [1-3], known as the Galactic Center Excess (GCE). The GCE is a highly intriguing mystery in astrophysics, and deciphering the physical processes behind this phenomenon presents a challenge [4,5].

Early investigations have indicated that one of the possible GCE sources origins from the annihilation of weakly interacting massive particles (WIMPs), which is one of the leading dark matter candidates. Meanwhile, the GCE spectra bear resemble to the GeV gamma-ray spectra observed in pulsars, despite the identity of their progenitor pulsars remaining unclear.

A difficult problem is that the GCE spectra are significantly influenced by the Galactic diffuse emission [6-13]. It is critical to eliminate these contributions from the GCE spectra. Recently, Dinsmore and Slatyer utilized a generalized Navarro-Frenk-White squared spatial template to model pulsar distributions in the Galactic center region and extracted the corresponding GCE flux from nine previous GCE energy spectra [14]. The Region of Interest (ROI) used by them was a square region selected by Galactic latitudes $|b| < 20^{\circ}$ and Galactic longitudes $|l| < 20^{\circ}$, with a mask of the Galactic plane with $|b| < 2^{\circ}$. The nine inferred GCE spectra in [14] show some differences from each other due to different fitting approaches, ROI choices, signal models and background templates. However, unexpectedly, all nine GCE spectra exhibit strong evidence of the typical broken power law (BPL) shape. This consistent presence of the BPL shape across the diverse GCE spectra, despite the complexities introduced by different analyses and modeling approaches, introduces a tantalizing puzzle that beckons for a deeper comprehension of the underlying physical processes driving the GCE.

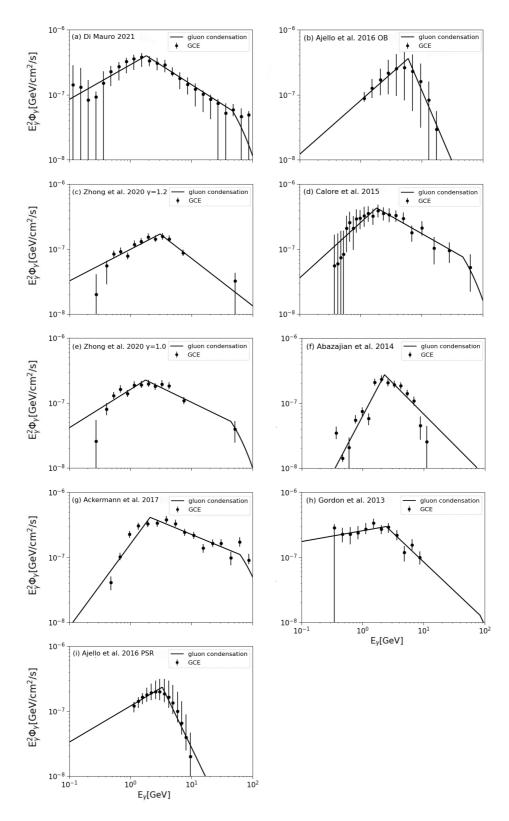


Figure 1: The GCE-spectra predicted by the gluon condensation mechanism. The data are taken from [6-14]. The results show the broken power law.

This article attempts to attribute the observed GCE spectra in Fig.1 to the gluon condensation effect in nucleon (proton and neutron). As we know, high energy nucleon collisions are general processes in the Galactic center. The hadronic scenario of gamma-ray emission is such $pp \to \pi^0 \to 2\gamma$, where a bump of energy spectrum near ~ 1 GeV (i.e. the " π -bump") origins from a peak in π^0 decay [15], while the gluon distributions in nucleon dominate the π -yield N_{π} at high energy [16]. The evolution equations in quantum chromodynamics (QCD) predict that the gluon distributions may smoothly tend towards an equilibrium state between the splitting and fusion of gluons, known as the Color Glass Condensation (CGC) [17]. Following them, one of us (W.Z.) first proposed that the CGC distributions will continually evolve and result in a chaotic solution [18-21]. This leads to dramatic chaotic oscillations that cause strong shadowing and antishadowing effects, forcing a large number of soft gluons to condense into a state at a critical momentum (x_c, k_c) , where x_c is a fraction of the proton's longitudinal momentum carried by the condensed gluon and k_c is their transverse momentum. This is the gluon condensation (Fig.2). We will illustrate in Sec.2 that the sharp peak in the gluon distributions can significantly enhance the cross section of the nucleon collisions and results a new bump in the gamma ray spectra, which is stronger than the " π -bump" and has a typical BPL form with an exponential suppression factor.

Using the gluon condensation mechanism, we will explain the GCE spectra in Sec.3. We find that not only in the spectral shape but also in the range of model parameters, the GCE and the millisecond pulsar spectra are similar. It implies that all of them originate from the same emission mechanism, i.e., the collision of high energy proton with the big neutron cluster $A^* \gg 300$ (A^* is the number of neutrons) on the surface of a neutron star.

However, there are not enough observed pulsar spectra to fully cover the GCE curve. Moreover, even if enough millisecond pulsars are discovered in the Galactic center, it is difficult to synthesize a single BPL spectrum from a set of BPL distributions with diverse spectral pa-

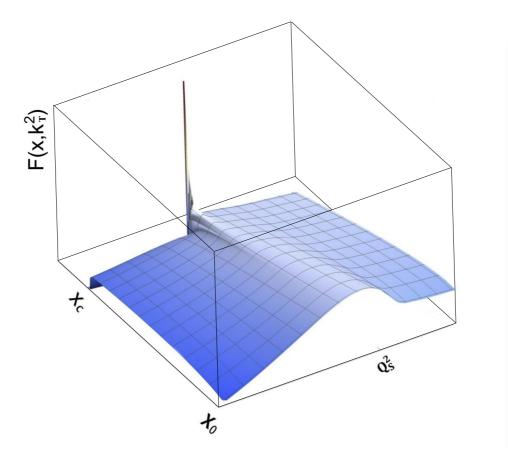


Figure 2: A schematic solution of a QCD evolution equation [21], which shows the evolution of transverse momentum dependent distribution $F(x, k_T^2)$ of gluons in nucleon from the CGC at x_0 to the gluon condensation at x_c . Note that all gluons with $x < x_c$ are stacked at (x_c, k_c)

rameters. One solution to this problem is to assume the existence of a large population of non-rotating (including slower rotating) neutron stars at the Galactic center. Although the non-rotating neutron stars are one of the theoretical topics in nuclear physics and astronomy, their observational data are extremely rare since the lack of their characteristic radiation spectra. The gluon condensation mechanism of the GCE may arouse interest in the non-rotating neutron stars.

The information about the GCE consists of spectral shape and its spatial morphology, the latter being related to the spatial distribution of the non-rotating stars in the Galactic center. The explanation of GCE requires confirmation not only in terms of its spectrum but also in its spatial distribution. Unfortunately, there is no observation on the non-rotating neutron stars due to lack of detectable effects except the gluon condensation. We simply assume that the spatial distribution of the non-rotating neutron stars are similar to the millisecond pulsars, as given in Sec.4. Finally, in the last section, we give discussions and a brief summary.

2 The gluon condensation mechanism

In the hadronic scenario, cosmic gamma rays can be generated through the process $pp \to \pi^0 \to 2\gamma$ and they are calculated by [22]

$$\Phi_{\gamma}(E_{\gamma}) = C_{\gamma} \left(\frac{E_{\gamma}}{\text{GeV}}\right)^{-\beta_{\gamma}} \int_{E_{\pi}^{min}}^{E_{\pi}^{cut}} dE_{\pi} \left(\frac{E_{p}}{\text{GeV}}\right)^{-\beta_{p}} \times N_{\pi}(E_{p}, E_{\pi}) \frac{d\omega_{\pi-\gamma}(E_{\pi}, E_{\gamma})}{dE_{\gamma}}, \tag{1}$$

where the spectral index β_{γ} includes the photon loss due to the medium absorption of pions. The accelerated protons obey a power law $N_p \sim E_p^{-\beta_p}$ in the source. C_{γ} incorporates the kinematic factor and the flux dimension.

On the other hand, according to the hadronic collisions model, about the half energies of parent protons are taken away by the valence quarks, which form the leading particles, and the remaining energies are transformed into the secondary hadrons (mainly pions) in the central region through gluon interactions. The cross section of an inclusive particle production in high-energy proton-proton collision is dominated by the production of gluon mini-jet using the unintegrated gluon distribution via [23,24]

$$\frac{dN_g}{dk_T^2 dy} = \frac{64N_c}{(N_c^2 - 1)k_T^2} \int_{q_{T,min}}^{q_{T,max}} q_T dq_T \int_0^{2\pi} d\phi \alpha_s(\Omega)
\frac{F(x_1, \frac{1}{4}(k_T + q_T)^2)F(x_2, \frac{1}{4}(k_T - q_T)^2)}{(k_T + q_T)^2(k_T - q_T)^2},$$
(2)

where k_T and q_T are the transverse momenta, $\Omega = Max\{k_T^2, (k_T + q_0^2/4, (k_T - q_T)^2/4\}$ and the longitudinal momentum fractions of interacting gluons are fixed by kinematics $x_{1,2} = k_T e^{\pm y}/\sqrt{s}$.

A key step is how to calculate $N_g \to N_\pi$ at $pp \to \pi$, which involves unknown non-perturbative QCD effects. Fortunately, a steep and high peak in the gluon distributions can determine $N_\pi(E_\pi, E_p)$ and lead to a typical BPL spectrum as shown in Fig.1. Let us to repeat this simple derivation in [25-27].

Experiments show that N_{π} increases as the collision energy increases, because more gluons participate in the process of making new particles. So when a significant amount of condensed gluons at the threshold x_c suddenly participate in the pp-collisions, it inevitably results in a large number of secondary meson production dramatically. However, since meson has mass, their yield N_{π} is limited. As a limiting case, we imagine that N_{π} reaches its maximum value due to the gluon condensation effect, i.e., almost all available kinetic energies of collisions at the center-of-mass (C.M.) frame are used to create pions. Of course, the validity of this approximation will be tested by the following observed data. By taking this limit, we can avoid the complicated hadronization mechanism and write energy conservation

$$E_p + m_p = \tilde{m}_p \gamma_1 + \tilde{m}_p \gamma_2 + N_\pi m_\pi \gamma, \tag{3}$$

where \tilde{m}_p marks the leading particle and γ_i is the Lorentz factor. The square of relativistic invariant total energy $s = (p_1 + p_2)^2$ in the laboratory (Lab) frame and the C.M. frame are

$$2m_p^2 + 2E_p m_p = (2\tilde{E}_p^* + N_\pi m_p)^2.$$
(4)

Using

$$2\tilde{E}_p^* \equiv \left(\frac{1}{k} - 1\right) N_\pi m_\pi,\tag{5}$$

 $k \simeq 1/2$ is an inelastic factor and it is irrelevant to the system, we have

$$\tilde{m}_p \gamma_1 + \tilde{m}_p \gamma_2 = \left(\frac{1}{k} - 1\right) N_\pi m_\pi \gamma. \tag{6}$$

From Eqs.(3) and (4) we have the power law for $N_{|pi}$

$$\ln N_{\pi} = 0.5 \ln(E_{p}/\text{GeV}) + a, \quad \ln N_{\pi} = \ln(E_{\pi}/\text{GeV}) + b,$$
 (7)

with
$$E_{\pi} \in [E_{\pi}^{GC}, E_{\pi}^{cut}],$$

where $a \equiv 0.5 \ln(2m_p/\text{GeV}) - \ln(m_\pi/\text{GeV}) + \ln k$ and $b \equiv \ln(2m_p/\text{GeV}) - 2\ln(m_\pi/\text{GeV}) + \ln k$.

Submitting Eq. (7) into Eq. (1), one can analytically obtain (here we neglect the simple integral calculations)

$$E_{\gamma}^{2}\Phi_{\gamma}^{GC}(E_{\gamma}) \simeq \begin{cases} \frac{2e^{b}C_{\gamma}}{2\beta_{p}-1} (E_{\pi}^{GC})^{3} \left(\frac{E_{\gamma}}{E_{\pi}^{GC}}\right)^{-\beta_{\gamma}+2} \\ \text{if } E_{\gamma} \leq E_{\pi}^{GC}, \end{cases}$$

$$E_{\gamma}^{2}\Phi_{\gamma}^{GC}(E_{\gamma}) \simeq \begin{cases} \frac{2e^{b}C_{\gamma}}{2\beta_{p}-1} (E_{\pi}^{GC})^{3} \left(\frac{E_{\gamma}}{E_{\pi}^{GC}}\right)^{-\beta_{\gamma}-2\beta_{p}+3} \\ \text{if } E_{\pi}^{GC} < E_{\gamma} < E_{\pi}^{cut}, \end{cases} . \tag{8}$$

$$\frac{2e^{b}C_{\gamma}}{2\beta_{p}-1} (E_{\pi}^{GC})^{3} \left(\frac{E_{\gamma}}{E_{\pi}^{GC}}\right)^{-\beta_{\gamma}-2\beta_{p}+3} \exp\left(-\frac{E_{\gamma}}{E_{\pi}^{cut}} + 1\right).$$

$$\text{if } E_{\gamma} \geq E_{\pi}^{cut}, \end{cases}$$

This is the gluon condensation spectrum. A phenomenological exponential cut factor in Eq. (8) describes the fast suppression of the energy spectrum at $E_{\gamma} > E_{\pi}^{cut}$. The reason is that the gluons at $x < x_c$ have been condensed at x_c and where no gluons to participate the pA interaction. Thus, E_{γ} has a upper limit E_{π}^{cut} in Eq.(1).

Additionally, the two energy scales, E_{π}^{GC} and E_{π}^{cut} have the following relation.

$$E_{\pi}^{cut} = \beta e^{b-a} \sqrt{\frac{2m_p}{k_c^2}} \left(E_{\pi}^{GC} \right)^2, \tag{9}$$

where $\beta = 1$ if $E_{\pi}^{GC} \ll 100$ GeV. Note that all energies take the GeV-unit and

$$E_p = \frac{2m_p}{m_\pi^2} E_\pi^2 \tag{10}$$

gives the energy of incident proton corresponding to E_{π} in the Lab frame.

We emphasize that the BPL in Eq.(8) is the analytic solution of the gluon condensation mechanism, rather than the mathematical parameterized formula in the literature. The former has its QCD foundation and a clear physical picture, while the latter is generally used in the data descriptions. Equation (8) has been used to study the sub-TeV gamma-ray spectra of the active Galactic nuclei (AGNs) and the very high energy (VHE) gamma ray spectra of pulsars, especially, the latter shows a similar structure with the GCE.

3 The GCE spectra in the gluon condensation mechanism

We use the gluon condensation spectrum Eq. (8) to fit all nine examples in Fig.1, where the data are extracted by work [6-14]. Note that E_{π}^{cut} in Figs.1(b,c,f,h,i) are beyond the coordinate range according to Eq.(9). The parameters are listed in Tab.1. It is interesting to note that these parameters are broadly consistent with the fitting results of the same gluon condensation mechanism in the GeV gamma ray spectra of pulsars in [29]. It seems that the GCE and the GeV gamma-ray spectra of pulsars may have the same origin.

The gluon condensation threshold E_{π}^{GC} is the target-dependent. According to the uncertainty relation, when a nucleus participates in collisions, the gluons with small x from different nucleons can fusion and enhancing the nonlinear effect. Due to kinematic constraints, when protons collide, not all gluons are excited to participate in the interaction. The higher the proton collision energy, the smaller x of the excited gluons. Therefore, a very high collision energy is required for the process of producing mesons by a large number of gluons condensing at a small critical x_c . The study of QCD evolution equations shows that the larger A, the stronger the nonlinear effect and the larger the critical x_c for generating the lower condensation threshold E_{π}^{GC} . Specifically, the numerical computations show that the values of E_{π}^{GC} are taken from 0.1 TeV \sim 20 TeV in the pA collisions if target A taking from heavy nucleus to proton (see Fig.11 in [30]). Neutron star provides a completely new energy range for observing the gluon condensation effect since $A^* \gg A$.

Table 1 shows that $E_{\pi}^{GC} \sim 1$ GeV, which are consistent with that in the millisecond pulsars [29]. It is conceivable that the surface of a neutron star has a lattice structure formed by heavy atoms, while the density of neutrons is significantly higher than that of atoms. The superfluid of neutrons inside the interior can penetrate the lattice space since there is sufficient empty space among the atoms, resulting in the formation of neutron cluster A^* on the star surface. We assume that these neutron clusters A^* are stable. Due to these lattices having a similar size, the gluon condensation threshold E_{π}^{GC} are restricted to a similar low energy scale. Therefore, we consider that the GCE originates from the collisions of VHE protons in the Galactic center with the neutron cluster A^* on the surface of neutron stars.

An important characteristic of the gluon condensation mechanism is that its spectrum presents a straight line in a double logarithmic coordinator within an interval $[E_{\pi}^{GC}, E_{\pi}^{cut}]$. Besides, the length of the linear interval increases with $(E_{\pi}^{GC})^2$. We compare it with a dark matter annihilation model [31]. The shape of the dark matter annihilation spectrum is usually parameterized

Table 1: The parameters of the GCE spectra in the gluon condensation mechanism.

Spectrum of the GCE emission	E_{π}^{GC} (GeV)	C_{γ} (GeV ⁻² cm ⁻² s ⁻¹)	β_p	eta_{γ}	$\chi^2/d.o.f.$
emission	(GeV)	(Gev - cm - s ·)			
Di Mauro 2021	1.86 <u>±</u> 0.0008	6.53E-10±1.45E-10	1.06 <u>±</u> 0.08	1.49±0.12	5.36/20=0.27
Ajello et al. 2016 OB	6.07±1.55	4.77E-11±3.82E-11	2.03±0.11	1.17 <u>±</u> 0.34	0.42/6=0.07
Zhong et al. 2020 γ =1.2	3.06±0.35	7.00E-11±2.36E-11	1.11 <u>±</u> 0.10	1.51 <u>±</u> 0.08	10.75/9=1.19
Calore et al. 2015	1.83±0.12	1.00E-9±5.08E-10	1.23 <u>±</u> 0.10	1.07 <u>±</u> 0.14	5.87/18=0.33
Zhong et al. 2020 γ =1.0	1.78±0.21	4.01E-10±1.63E-10	1.02 <u>±</u> 0.07	1.41±0.11	12.84/9=1.43
Abazajian et al. 2014	2.23 <u>±</u> 0.12	6.59E-10±1.20E-10	1.89 <u>+</u> 0.08	0.16 <u>±</u> 0.11	42.71/11=3.88
Ackermann et al. 2017	2.12±0.15	6.95E-10±1.65E-10	1.34 <u>±</u> 0.06	0.71±0.11	34.25/12=2.85
Gordon et al. 2013	2.42±0.51	2.10E-10±1.52E-10	1.02 <u>±</u> 0.14	1.84 <u>±</u> 0.16	4.60/8=0.58
Ajello et al. 2016 PSR	3.38±0.56	1.57E-10±9.57E-11	1.81±0.35	1.41±0.29	0.82/10=0.08

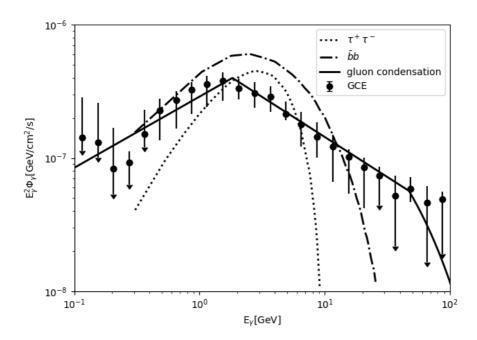


Figure 3: A comparison of the GCE spectra between the gluon condensation mechanism with the dark matter model, the latter is taken from [31] and the curve heights have been adjusted.

by a power law with an exponential cutoff $\Phi = K(E_{\gamma}/E_0)^{-\Gamma} \exp(-E_{\gamma}/E_{cut})$, which is different from the gluon condensation mechanism. The difference between the two can be clearly seen in Fig.3.

4 Non-rotating neutron stars

The measured spectra shown in Fig.1 have some differences between each other since they are derived by different analysis processes. However, each of these spectra is a synthesis of the sub-spectra of many sources. Curiously each of them exhibits the typical BPL form. We know that it is mathematically almost impossible to synthesize several different BPL curves into one simple BPL. This requires us to make new considerations about the sources of the spectra in Fig. 1.

Using the bright low-mass X-ray binaries population to estimate the number of millisecond pulsars, Cholis, Hooper and Linden has found millisecond pulsars is not enough to explain the

whole excess [32]. However it is also highly depended on the luminosity function of millisecond pulsars. Dinsmore and Slatyer have examined the luminosity function of millisecond pulsars to explain GCE and found the needed number of millisecond pulsars should be in the range of $O(10^{4-5})$ [14]. Another possible suggestion that the GCE originates from currently undetected neutron stars with the similar spatial distribution of millisecond pulsars. The non-rotating (or slower rotating) neutron star is hard to be detected which makes it a possible candidate. In this work, we attempt to use the gluon condensation effect of the non-rotating (or slower rotating) neutron stars to explain the GCE.

The Galactic center is a fascinating and mysterious place, filled with high-density materials such as neutron stars and black holes. When a giant star burns up its nuclear fuel, its core collapses into a very compact sphere, causing its rotation speed to increase rapidly due to the angular momentum conservation. These rotating stars emit pulsed electromagnetic waves that have been identified as pulsars. Theoretically, not all neutron stars are the pulsars. At the beginning of the formation of a neutron star, its rotation energy may be seriously lost due to other reasons, for say, abandonment of a large number of neutron materials, forming an non-rotating neutron star.

Non-rotating neutron stars do not have characteristic pulse electromagnetic radiation, making them difficult to distinguish from other dark stars. Nevertheless, the theoretical study of non-rotating neutron stars is still an interesting topic. Let us give a few examples. As early 1941, Cowling provided the first classification of modes according to the physics dominating their behaviour [33]. Gittins and Andersson discussed the *r*-modes of slowly rotating, stratified neutron stars [34]. The mass and radius of non-rotating neutron star with maximum-mass play a crucial role in constraining the elusive equation of state of cold dense matter and in predicting the fate of remnants from binary neutron star mergers [35].

We only focus on the contribution of the non-rotating neutron stars to the GCE and hope it

can provide indirect evidence of existing non-rotating neutron stars in the Galactic center. The spatial morphology of the GCE requires the existence of a population of almost spherically symmetric distribution of non-rotating neutron stars at the Galactic center. We image that neutron stars are formed by the collapse of massive stars, in which high and low rotational (the latter including non-rotating) neutron stars are produced randomly, mainly determined by whether the stars have large primordial angular momentum. If these non-rotating neutron stars are old neutron stars, produced in early stars and not engulfed by black holes, they are pulled by the gravity of a central black hole and form a three-dimensional symmetric spatial distribution. If these non-rotating neutron stars are old neutron stars and originate from early stars, they would have the similar spatial distribution of millisecond pulsars which is approximately symmetric spatial distribution. We emphasize that since there is no direct detection of the non-rotating neutron stars, the above mentioned origin and spatial morphology is an assumption.

When the VHE protons in the Galactic center collide with these non-rotating neutron stars, they generate gamma rays with a BPL shape, as predicted by the gluon condensation mechanism. The pA^* collisions generate spectra peaked around ~ 1 GeV. However, non-rotating neutron star loses its rotational acceleration, and the high-energy protons are not accelerated by the star's rotating electromagnetic fields. Most of these protons are cosmic-ray protons that have been further accelerated by known or unknown mechanisms in the Galactic center. Since these accelerators are shared by non-rotating neutron stars within the observation area of each set in Fig. 1, the colliding protons have the same global power index β_p in Eq.(8). Similarly, where the parameter β_p describes photon loss during flight in a considerable measurement area of the Galactic center, and it is also a constant for the same reason. The gluon condensation spectra in Eq.(8) has only four parameters, and the remaining parameter C_p is determined by the strength of the gamma rays. Consequently, we can observe a total spectrum with a broken power law as shown in Fig.1.

5 Discussions and summary

Why we have not considered the contributions of the " π -bump" in the traditional hadronic mechanism at $E_{\gamma} \sim 1$ GeV? In normal hadronic collisions, a significant portion of the proton's kinetic energy is used to heat secondary particles without the gluon condensation effect. However, with the gluon condensation effect, almost all of the available energy at the C.M. frame is utilized to create prions and follow gamma rays. Therefore, the traditional " π -bump" near $E_{\gamma} \sim 1$ GeV without the gluon condensation effect is covered by the GC spectra in Fig. 1.

We estimate the contributions of the gluon condensation mechanism to the Milky Way's diffuse emission along the Galactic plane if considering the VHE cosmic protons colliding with molecular hydrogen of the interstellar medium. the gluon condensation threshold $E_{\pi}^{GC} \sim 10 \text{ TeV}$ for the pp or p-light nuclei collisions, which is determined by the value of x_c [30]. Using Eqs, (9) and (10), one can find that it requests $E_p^{GC} > 10^4 \text{ PeV}$, which exceeds the limit of the proton acceleration mechanism in our Milky Way.

In summary, the intrinsic GCE spectra present the BPL shape. We propose a novel interpretation on the origin of the GCE, focusing on the observed spectral shape. Protons are accelerated at the Galactic center and collide with the neutron cluster on the surface of the non-rotating neutron stars. Due to the gluon condensation in nucleons, these collisions produce a large number of mesons, which have reached the saturation state and subsequently generate the BPL in the gamma ray spectra.

ACKNOWLEDGMENTS

This work is supported by the National Natural Science Foundation of China (NNSFC) No.11851303 and No.12003069, the National Key Research and Development Program of China No. 2022YFF0503304.

References

- [1] L. Goodenough and D. Hooper, Possible evidence for dark matter annihilation in the inner milky way from the Fermi gamma ray space telescope, (2009), arXiv:0910.2998.
- [2] D. Hooper and L. Goodenough, Dark matter annihilation in the Galactic center as seen by the fermi gamma ray space telescope, Phys. Lett. **B697**, 412 (2011).
- [3] C. Gordon and O. Macias, Dark matter and pulsar model constraints from Galactic center Fermi-LAT gamma ray observations, Phys. Rev. **D88**, 083521 (2013). [Erratum:Phys.Rev. **D89**, 049901 (2014)].
- [4] S. Murgia, The Fermi-LAT galactic center excess: evidence of annihilating dark matter?

 Ann.Rev.Nucl.Part.Sci. **70**, 455 (2020).
- [5] D. Hooper, The status of the galactic center gamma-ray excess, SciPost Phys.Proc. 12, 006 (2023).
- [6] S. Walsh, S. McBreen, A. Martin-Carrillo, T. Dauser, N. Wijers, J. Wilms, J. Schaye and D. Barret, Detection capabilities of the Athena X-IFU for the warm-hot interGalactic medium using gamma-ray burst X-ray afterglows, A&A. **642**, A24 (2020).
- [7] C. Gordon and O. Macias, Dark matter and pulsar model constraints from galactic center fermi-lat gamma-ray observations. Phys. Rev. **D88**, 083521 (2013).
- [8] K.N. Abazajian, N. Canac, S. Horiuchi and M. Kaplinghat, Astrophysical and dark matter interpretations of extended gamma-ray emission from the glactic enter, Phys. Rev. D90, 023526 (2014).
- [9] F. Calore, I. Cholis and C. Weniger, Background model systematics for the Fermi GeV excess, J. Cosmol. Astropart. Phys. **03**, 038 (2015).

- [10] M. Ajello et al. Fermi-LAT observations of high-energy γ -ray emission toward the galactic center. Astrophys. J. **819**, 44 (2016).
- [11] M. Ackermann et al. The Fermi galactic center GeV excess and implications for dark matter. Astrophys. J. **840**, 43 (2017).
- [12] Y.M. Zhong, S.D. McDermott, I. Cholis and P. J. Fox, Testing the sensitivity of the galactic center excess to the point source mask, Phys. Rev. Lett. **124**, 231103 (2020).
- [13] M.D. Mauro, Characteristics of the galactic center excess measured with 11 years of Fermi-LAT data. Phys. Rev. **D103**, 063029 (2021).
- [14] J.T. Dinsmore and T.R. Slatyer, Luminosity functions consistent with pulsar-dominated Galactic center excess, J. Cosmol. Astropart. Phys. **06**, 025 (2022).
- [15] M. Ackermann, et al. Detection of the characteristic pion-decay signature in supernova remnants, Science **339**, 807 (2013).
- [16] A. Szczurek, From unintegrated gluon distributions to particle production in hadronic collisions at high energies, a talk at the XI international workshop on Deep Inelastic Scattering, St. Petersburg, 23-27 April 2003, arXiv:0309146.
- [17] L. McLerran, The CGC and the glasma: Two lectures at the Yukawa Institute, Prog. Theor. Phys. Suppl. **187**, 17 (2011).
- [18] W. Zhu, A new approach to parton recombination in the QCD evolution equations, Nucl. Phys. **B55**1, 245 (1999).
- [19] W. Zhu, Z.Q. Shen and J.H. Ruan, Can a chaotic solution in the QCD evolution equation restra in high-energy collider physics? Chin. Phys. Lett. **25**, 3605 (2008).

- [20] W. Zhu, Z. Shen, and J. Ruan, The chaotic effects in a nonlinear QCD evolution equation, Nucl. Phys. **B911**, 1 (2016).
- [21] W Zhu and J. Lan, The gluon condensation at high energy hadron collisions, Nucl. Phys. B916, 647 (2017).
- [22] F.A.Aharonian, Very High Energy Cosmic Gamma Radiation: A Crucial Window on the Extreme Universe. World Scientific Publishing, Singapore, (2004).
- [23] L. V. Gribov, E. M. Levin, and M. G. Ryskin, Phys. Rep. 100, 1 (1983).
- [24] A. Szczurek, Acta Phys. Pol. **B34**, 3191 (2003).
- [25] W. Zhu, J. Lan, and J. Ruan, The gluon condensation in high energy cosmic rays, Int. J. Mod. Phys. E27, 1850073 (2018).
- [26] L. Feng, J.H. Ruan, F. Wang and W. Zhu, Looking for the gluon condensation signature in protons using the Earth-limb gamma-ray spectra, Astrophys. J. **868**, 2 (2018).
- [27] J. Ruan, Z. Zheng, and W. Zhu, Exploring the possible gluon condensation signature in gamma-ray emission from pulsars, J. Cosmol. Astropart. Phys. **08**, 065 (2021).
- [28] W. Zhu, Z.C. Zheng, P. Liu, L.H. Wan, J.H. Ruan amd F. Wang, Looking for the possible gluon condensation signature in sub-TeV gamma-ray spectra: from active Galactic nuclei to gamma ray bursts, J. Cosmol. Astropart. Phys. **01**, 038 (2021).
- [29] Z.C. Zou, T.F. Huang, C.M. Li, H.R. Zheng and W. Zhu, Gluon condensation signature in the GeV gamma-ray spectra of puldars, Phys. Rev. **D107**, 063032 (2023).
- [30] W. Zhu, Q. Chen, Z. Cui and J. Ruan, The gluon condensation in hadron collisions, Nucl. Phys. **B984**, 115961 (2022).

- [31] M.D. Mauro, The characteristics of the Galactic center excess measured with 11 years of Fermi-LAT data, Phys. Rev. **103**, 063029 (2021).
- [32] I. Cholis, D. Hooper and T. Linden, Challenges in explaining the galactic center gammaray excess with millisecond pulsars, J. Cosmol. Astropart. Phys. **06**, 043 (2015).
- [33] T.G. Cowling, The non-radial ossilations of polytropic stats, MNRAS 101, 367 (1941).
- [34] F. Gittins and N. Andersson, *r*-modes of slowly rotating, stratified neutron stars, Mon. Not. R. Astron. Soc. **521**, 3043 (2023).
- [35] S.P. Tang, B. Gao, Y.J. Li, Y.Z. Fan and D.M. Wei, Measuring mass and radius of the maximum-mass nonrotating neutron star, arXiv:2309.15441.