Multi-task Image Restoration Guided by Robust DINO Features

Jingtong Yue^{1,2} **Kelvin C.K. Chan**³ **Xin** $Lin^{1,2}$ Lu Qi² Chao Ren¹ Jinshan Pan⁴ Ming-Hsuan Yang^{2,3}

¹Sichuan University ²UC Merced ³Google Research ⁴Nanjing University of Science and Technology

Abstract

Multi-task image restoration has gained significant interest due to its inherent versatility and efficiency compared to its single-task counterpart. However, performance decline is observed with an increase in the number of tasks, primarily attributed to the restoration model's challenge in handling different tasks with distinct natures at the same time. Thus, a perspective emerged aiming to explore the degradationinsensitive semantic commonalities among different degradation tasks. In this paper, we observe that the features of DINOv2 can effectively model semantic information and are independent of degradation factors. Motivated by this observation, we propose **DINO-IR**, a multi-task image restoration approach leveraging robust features extracted from DINOv2 to solve multi-task image restoration simultaneously. We first propose a pixel-semantic fusion (PSF) module to dynamically fuse DINOV2's shallow features containing pixel-level information and deep features containing degradation-independent semantic information. To guide the restoration model with the features of DINOv2, we develop a DINO-Restore adaption and fusion module to adjust the channel of fused features from PSF and then integrate them with the features from the restoration model. By formulating these modules into a unified deep model, we propose a DINO perception contrastive loss to constrain the model training. Extensive experimental results demonstrate that our DINO-IR performs favorably against existing multi-task image restoration approaches in various tasks by a large margin. The source codes and trained models will be made available.

Introduction

Image restoration aims to recover a clean image from its degraded counterpart. Significant progress has been made in each restoration task (denoising (C, X, and C 2021; C, Y, and J 2022; Lin, Ren, and Liu 2023; Pan, Liu, and Liu 2023; Y, C, and X 2022), deblurring (Z, F, and W 2023; L, J, and J 2023; L, C, and J 2023; J, B, and J 2023), and deraining (Lin et al. 2023; Zhang and Patel 2018; H and Patel 2018; W et al. 2019; H et al. 2019), among others (Liu et al. 2023; K, S, and X 2022c; K, X, and X 2021a; K, S, and X 2022b,a; K, X, and X 2021b; K, X, and K 2021) with the development of deep learning. However, when solving a different degradation images, they have to redesign or retrain existing

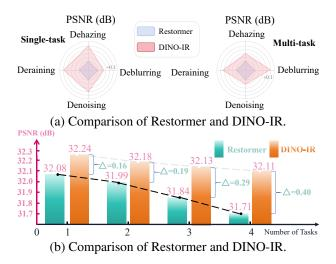


Figure 1: (a) Results from both single-task and multi-task image restoration for Restormer (W, A, and S 2022) and our DINO-IR, with ours demonstrating superior performance in these tasks. (b) Comparison of the performance of our method and Restormer in the deblurring task as the number of restoration tasks increased. Both DINO-IR and Restormer experience a decline in performance. However, due to the stable features provided by DINOv2, our method exhibits enhanced stability, mitigating the extent of the performance decline and ultimately surpassing the baseline.

deep models to achieve satisfactory results. This inevitably increases computational overhead and storage requirements when handling multiple degradations.

Multi-task image restoration (T, K, and C 2022; Li et al. 2022; Zhang et al. 2023b; C, Y, and Q 2023; Zhu et al. 2023; Luo et al. 2024; Vaishnav et al. 2023) has emerged as a promising approach to solve the aforementioned challenges. These methods train one model from scratch to handle multiple degradations, requiring the model to discriminate different types of degradation and provide corresponding restoration. Although this strategy improves cost-effectiveness and versatility, the model must adapt to various restoration tasks, each with unique characteristics. For example, deblurring aims at enhancing high-frequency details, whereas denoising targets to remove high-frequency noise. Thus, it is chal-

Copyright © 2025, Association for the Advancement of Artificial Intelligence (www.aaai.org). All rights reserved.

lenging to learn representations of different conflicting tasks at the same time. As shown in Fig. 1(b), the performance of existing methods deteriorates significantly when the number of tasks increases. Therefore, it is important to explore degradation-agnostic representations for robust multi-task image restoration.

DINOv2 (M, T, and T 2023), a large-scale pre-trained model that can provide universal representations, giving powerful priori for the downstream tasks (Zhang et al. 2023a; Amir et al. 2022; A, R, and M 2024). We find that the deep layers of DINOv2 provide robust semantic representations insensitive to degradations while retaining highfrequency contour details. Based on this observation, we exploit DINOv2 to learn the degradation-independent features of different degraded images in multi-task image restoration. Specifically, we analyze the robust, degradation-agnostic semantic features from DINOv2 in multi-task restoration and the effect of different models and feature layers of DI-NOv2 on a range of degraded images. In conjunction with its shallow features, which capture low-level image details, DINOv2 emerges as a promising candidate for multi-task image restoration.

To better explore features from DINOv2, we develop an effective **DINO-IR** including 1) Pixel-semantic fusion (PSF) module, 2) DINO-Restore (D-R) adaption and fusion module, and 3) DINO perception contrastive (DPC) loss for multi-task image restoration. We show that the proposed **DINO-IR** enhances model performance while reducing its sensitivity to degradations across multiple tasks. The main contributions of our work are:

- We develop an effective PSF module to dynamically fuse DINOV2's shallow features containing pixel-level information and deep features containing semantic, degradation-independent information.
- We develop a D-R adaption and fusion module that integrates the DINO features by the PSF module into the image restoration model for better image restoration with different degradations.
- Leveraging the ability of shallow features from DINOv2 to characterize low-level image details, we present DINO perceptual contrast learning to constrain the training process and show that the proposed method achieves favorable performance against state-of-the-art ones.

Related Work

Multi-Task Restoration. Multi-task restoration is focused on empowering a simple model to address images affected by multiple types of degradation. All in One (Li, Tan, and Cheong 2020) tackles various bad weather degradations with a multi-encoder and single-decoder framework. On the other hand, IPT (H, Y, and T 2021) employs a multi-head and multi-tail architecture based on the transformer to handle a variety of degradation scenarios. After that, TransWeather (Valanarasu, Yasarla, and Patel 2022) utilizes weather-type queries to address diverse degradation issues within a single encoder-decoder transformer framework. Recently, AirNet (Li et al. 2022) introduces a priorfree network with contrastive learning that does not distinguish between corruption types and ratios, and IDRNet (Zhang et al. 2023b) presents a novel perspective that explores degradation through an ingredient-oriented approach, ultimately improving the model's scalability. A learning network based on degradation classification is introduced in AMIRNet (C, Y, and Q 2023) by utilizing its robust classification capabilities to guide the restoration process effectively. WGWS (Zhu et al. 2023) dynamically incorporates parameters tailored to distinct weather types during the latter phase, thereby addressing a spectrum of weather conditions. Most recently, PromptIR (Vaishnav et al. 2023) presents a prompt-based learning approach that effectively restores images affected by various types and levels of degradation. DA-CLIP (Luo et al. 2024) integrates a large-scale pretrained visual-language model CLIP (A, W, and C 2021) in image restoration tasks. It concentrates on the identification of degradation categories through text information. However, the above methods lack the exploration of robust feature guidance for various restoration tasks.

Pre-training of Vision Models. With the advances of deep learning, numerous visual models such as Beit (H, L, and S 2021), CLIP (A, W, and C 2021), BLIP (J, D, and C 2022), MAE (He et al. 2022), SimMIM (Xie et al. 2022), DINO (M, H, and I 2021), DINOv2 (M, T, and T 2023) emerge. These models are typically pre-trained on ImageNet and fine-tune for downstream tasks, consistently delivering outstanding performance in diverse domains. CLIP (A, W, and C 2021) is a language-supervised pre-training approach that effectively integrates images and text, achieving remarkable zero-shot transfer capabilities. MAE (He et al. 2022) and SimMIM (Xie et al. 2022) employ image pixel reconstruction to imbue pre-trained networks that adapt to a broad spectrum of downstream tasks. DINO-ViT (M, H, and I 2021), a selfsupervised ViT model training method, demonstrates its effectiveness in multiple tasks, including image retrieval and object segmentation. Recently, DINOv2 (M, T, and T 2023) enhances the model scale of DINO and augments it with a larger volume of data. Amir et al. and Zhang et al. (Zhang et al. 2023a; Amir et al. 2022) verify that using the features of DINO and DINOv2 provides robustness and strong generalization to guide downstream tasks, such as sparse correspondence, dense correspondence, and instance swapping. These related works inspired us to explore DINOv2 in lowlevel image restoration tasks.

Propsed Method

In this section, we first analyze the property of the features from DINOv2 on different image degradations and then present the proposed **DINO-IR** to utilize the features from DINOv2 for multi-task image restoration.

Motivation

We analyze the robustness of DINOv2 features against various degraded images through qualitative and quantitative comparison. We corrupt a clean image by different types of degradation (rain, noise, and blur) and pass it to the DINOv2 backbone. We then apply principal components analysis as referenced in (Amir et al. 2022; Zhang et al. 2023a) to the

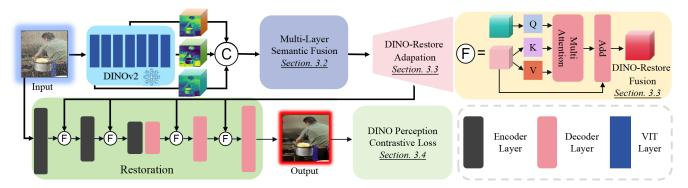


Figure 2: DINO-IR framework comprising the following components: 1. Pixel-semantic fusion (**PSF**) module and DINO-Restore (**D-R**) adaption and fusion module: They facilitate better fusion of shallow, medium, and deep DINOv2 features to guide restoration. 2. **Restoration**: This component takes low-quality images as input and utilizes a restoration network to return them to a clean version. 3. DINO perception contrastive (**DPC Loss**): This loss function enhances performance through DINOv2 feature contrastive learning.

features. As depicted in Fig. 3(a), the clean image's DINOv2 feature effectively preserves the structure contours information. Meanwhile, the DINOv2 features obtained from the degraded images are highly similar to those from the clean image. This indicates that DINOv2 features are stable across different types of degradation while retaining essential semantic information.

For illustration, we compute DINOv2 features f_{DINO} and degraded image features (generated by patch embedding) $f_{\rm IMAGE}$ under varying noise conditions, and compute their PSNR to the clean counterpart. We assess the stability of DINO features using the difference between the PSNR at a specific noise level and the mean PSNR across all noise levels. Additionally, we compute the variance of PSNR across different noise levels. From Fig. 3(b), f_{DINO} (blue bar) possesses a significantly smaller deviation compared to the degraded image (green bar) and $f_{\rm IMAGE}$ (orange bar) across most evaluated noise distributions. Furthermore, the variance for f_{DINO} is 0.61, markedly lower than the 10.47 of $f_{\rm IMAGE}$ and 36.85 of the degraded image, showing that DINO features are more robust against degradations. This observation suggests these features have semantic and robust qualities and their rich contour features are advantageous in restoring prominent edge information. Additional analyses can be found in the supplementary material.

Pixel-Semantic Fusion (PSF) Module

DINOv2 is hierarchical, with each layer presenting unique characteristics essential for restoration. As is widely recognized, shallow layers possess pixel-level information, while deep layers hold high-level semantic attributes. This understanding informs our approach to use both to guide restoration. It is imperative to selectively combine and refine these hierarchical features, giving more weight to those layers that greatly influence restoration. For this purpose, we design a Pixel-semantic fusion (PSF) module to exploit shallow, medium, and deep features. As shown in Fig. 4(a), the PSF module operates on dynamic and conditional inputs, employs specialized experts, and executes collaborative processing, fitting perfectly for the diverse and distinct layers of DINOv2. It consists of a gating network alongside multiple expert networks. The adaptive and learnable gating network uses feedback from DINOv2's various layer features to steer the feature learning process and determine the weights for output features of the expert networks. Features advantageous for the restoration model are assigned higher weights, while those less beneficial receive lower weights. Specifically, we set three CNN-based experts: E_S , E_M , and E_D , which correspond to the shallow, medium, and deep features from DINOv2. An efficient MLP-based gating network to compute the importance of three types of DINOv2 features and output the scores. Due to the limited space, the specific structure of modules is provided in the supplementary material.

The process is as follows:

$$\mathbf{F} = \text{Concat} \left[\text{DINO}_{S}(\mathbf{I}) \text{ DINO}_{M}(\mathbf{I}) \text{ DINO}_{D}(\mathbf{I}) \right], \quad (1)$$

$$\mathbf{S}_{\mathbf{S},\mathbf{M},\mathbf{D}} = \text{Gating} \left(\mathbf{F} \right), \quad (2)$$

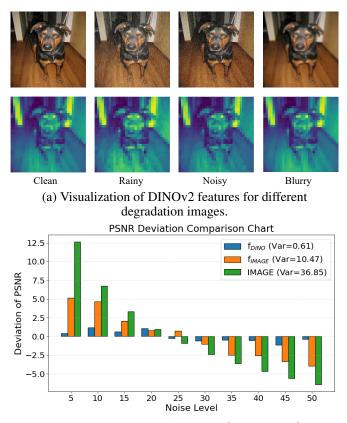
$$\mathbf{F}_{\mathbf{S},\mathbf{M},\mathbf{D}} = \mathbf{E}_{\mathbf{S},\mathbf{M},\mathbf{D}}(\text{DINO}_{S}(\mathbf{I}),\text{DINO}_{M}(\mathbf{I}),\text{DINO}_{D}(\mathbf{I})),$$
(3)

$$\mathbf{F}_{\mathbf{Fused}} = \mathbf{F}_{\mathbf{S}} \times \mathbf{S}_{\mathbf{S}} + \mathbf{F}_{\mathbf{M}} \times \mathbf{S}_{\mathbf{M}} + \mathbf{F}_{\mathbf{D}} \times \mathbf{S}_{\mathbf{D}}, \tag{4}$$

where I is the input image; $DINO_{S,M,D}(I)$ represents DINO's shallow, medium, and deep features, respectively; $S_{S,M,D}$ and $F_{S,M,D}$ are the output scores of the gating and expert networks for the shallow, medium, and deep features. F_{Fused} is the fused feature from the $S_{S,M,D}$ and $F_{S,M,D}$.

D-R Adaption and Fusion Module

As illustrated in Fig. 4(b), we implement a simple yet effective adaption and fusion module. Initially, the fused features from the PSF module are fed into the adaption part, where we adjust the channel number and scale to match the restoration model's configuration. We then employ a self-attentionbased fusion approach, inputting DINO features and restoration features of the same scale together where the adapted DINO feature (F_{D-A}) acts as the query (Q). The restoration feature (F_I) serves as both key (K) and value (V). After the self-attention operation, the residuals are aggregated. This



(b) The deviation of PSNR for image, f_{IMAGE} and f_{DINO} .

Figure 3: (a) We obtain rainy, noisy, and blurry images by degrading a clean version in three ways. Following this, we extract features from these images by the deep layer of DI-NOv2 and visualize them by feature projection as used in (Amir et al. 2022). (b) We compare the variations in the deviation of PSNR for Image, $f_{\rm IMAGE}$, $f_{\rm DINO}$ as the noise level increases.

operation is performed through channel-wise multiplication $(O(C^2))$. As demonstrated in (W, A, and S 2022), this technique enhances feature learning and performance while minimizing the demand for computational resources. The procedure is as follows:

$$F_{\rm O} = \text{Softmax} \left(W_{\rm k}(F_{\rm D-A}) \times W_{\rm q}(F_{\rm I}) / \sqrt{C} \right) \times F_{\rm I} + F_{\rm I},$$
(5)

where $W_k(\cdot)$ and $W_q(\cdot)$ are 1×1 convolution layer, '×' represents matrix multiplication and C denotes the channel of features. The attention map reflects the inter-relationship between the restoration feature F_I and the adapted DINO feature F_D . Then, we use the attention map to fabricate restoration features F_I . The F_O serves as the output of the b_{th} block and the input for the $(b + 1)_{th}$ block within the restoration model.

DINO Perception Contrastive Loss

It is known that the features extracted from shallow layers of DINOv2 (M, T, and T 2023) can discern low- and high-

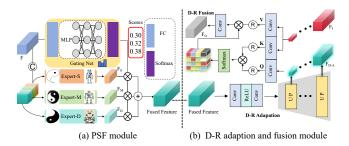


Figure 4: (a) The architecture of the Pixel-semantic fusion (PSF) module. PSF is employed to fuse the shallow pixellevel and deep semantic features of DINOv2. (b) The architecture of DINO-Restore (D-R) adaption and fusion module. Its task is to adjust the size of DINOv2 features to fit the restoration network and then fuse with the feature from the restoration network by a self-attention-based method.




Figure 5: Visualization of the features from the shallow layers of DINOv2 for high rain, light rain, and no rain images.

quality images. As shown in Fig. 5, features extracted from the shallow layer can effectively distinguish between highquality clean and low-quality rainy images. When applied to images subjected to initial rain removal processing ("Little Rain"), the features in the DINOv2 representation exhibit a closer alignment with those of clear images.

In addition, the different layers of DINOv2 exhibit hierarchical variations, which allow the model to focus on different aspects due to the diverse characteristics of these variations. As used in (Wu et al. 2021; Y, J, and S 2023) methods, the latent feature space of different layers enables better extraction of information from the image, resulting in better image quality discrimination.

These results suggest that these features can be harnessed to assess model quality and serve as a loss function to improve visual performance and overall capabilities. We propose a contrastive learning approach:

$$L_{DINO} = L(v, v_+, v_-) = \sum_{i=1}^n w_i \frac{D(\Psi_i(v), \Psi_i(v_+))}{D(\Psi_i(v), \Psi_i(v_-))},$$
(6)

where Ψ_i (i = 1, 2, ..., n) extracts the i_{th} hidden features from the fixed pre-trained DINOv2; D(x, y) is the L_1 distance between x and y and v denotes the restored output image. The positive samples v_+ are clean target images, while the negative samples v_- are low-quality input images. The objective is for the features extracted from the restored image 'output' by DINOv2 to be close to those from the clean target image and far from those extracted from the low-

Table 1: Multi-task restoration results comparisons. The red color indicates the best results, and the blue color indicates the second-best results. On average, across various tasks, DINO-IR demonstrates improvement of 1 and 0.13 dB over the previously multi-task methods AirNet (Li et al. 2022) and PromptIR (Vaishnav et al. 2023).

Method	Deraining		Denoising			Deblurring	Dehazing	Average
	High	Medium	$\sigma = 15$	$\sigma=25$	$\sigma = 50$	Declaiming	Denazing	Therage
DnCNN (Zhang et al. 2017)	24.57/0.780	28.66/0.859	30.89/0.910	29.20/0.859	26.08/0.752	27.50/0.817	21.44/0.871	26.90/0.835
MPRNet (W, A, and S 2021)	29.77/0.879	31.86/0.915	33.65/0.936	31.07/0.892	27.77/0.796	31.56/0.895	29.01/0.974	30.67/0.898
NAFNet (L, X, and X 2022)	30.15/0.887	32.11/0.920	33.66/0.936	31.09/0.894	27.86/0.803	31.63/0.900	28.80/0.970	30.75/0.901
Restormer (W, A, and S 2022)	30.10/0.887	32.15/0.920	33.78/0.936	31.18/0.892	27.96/0.800	31.71/0.899	<u>29.67/0.975</u>	30.94/0.901
AirNet (Li et al. 2022)	29.30/0.875	31.62/0.915	33.68/0.937	31.07/0.894	27.67/0.791	31.16/0.887	26.45/0.957	30.13/0.893
WGWS (Zhu et al. 2023)	29.38/0.879	31.88/0.917	33.47/0.935	30.94/0.887	27.71/0.792	31.56/0.896	27.97/0.964	30.42/0.896
DA-CLIP (Luo et al. 2024)	30.17/0.887	31.92/0.917	31.27/0.913	30.27/0.876	26.82/0.778	31.77/0.900	28.98/0.974	30.17/0.892
PromptIR (Vaishnav et al. 2023)	<u>30.31/0.889</u>	<u>32.23/0.921</u>	33.82/0.937	<u>31.21/0.895</u>	<u>27.97</u> /0.801	<u>31.94/0.901</u>	29.52/0.974	<u>31.00/0.902</u>
DINO-IR (Ours)	30.44/0.892	32.37/0.923	33.85/0.938	31.26/0.895	28.04/0.807	32.11/0.903	29.86/0.976	31.13/0.904

quality input image. Thus, the overall loss can be expressed as follows:

$$L = L_1 + \lambda L_{DINO},\tag{7}$$

where λ denotes a weight parameter.

Experimental Results

We first describe the utilized datasets and present the implementation details. Subsequently, we offer qualitative and quantitative comparison results with state-of-the-art methods. Finally, we validate the potential and effectiveness of DINOv2 through several ablation experiments.

Settings

Datasets and Metrics. We train our method on a combined dataset comprising four types of degradation: noisy, blurry, rainy, and hazy. Following the previous work (Park, Lee, and Chun 2023), we use the DID and OTS training datasets (Zhang and Patel 2018; Li et al. 2018) to ensure a balanced number of datasets for different tasks. For deraining, we incorporate various levels of rain from the DID (Zhang and Patel 2018) dataset for training and testing. In the case of denoising, we generate Gaussian noisy images from the DID (Zhang and Patel 2018) with standard deviations ranging from 15 to 50, testing on the BSD68 dataset (Martin et al. 2001) with the same noise type. For debluring, we produce blurry images from the DID (Zhang and Patel 2018) with the Gaussian kernel of size k = 15 and random $\sigma \in [2.0, 3.1]$. For dehazing, we select 4,000 images from the OTS dataset (Li et al. 2018) for training and testing on SOTS (Li et al. 2018).

To comprehensively validate DINO-IR, we evaluate some single tasks. As the limited space, we only show the denoising task, and tasks are presented in the supplementary material. For single-task image denoising, we use a combination of the BSD400 (Arbelaez et al. 2011) and WED (K et al. 2016) datasets for training. The BSD400 (Arbelaez et al. 2011) dataset includes 400 training images, while the WED (K et al. 2016) dataset contains 4,744 images. We introduce Gaussian noise at levels denoted by σ (from the set 15, 25,

50) to these clean images for generating training data. Performance evaluations are carried out on the BSD68 (Martin et al. 2001) and Urban100 (B, Singh, and Ahuja 2015) datasets.

Implementation Details. DINO-IR is based on Restormer (W, A, and S 2022), it comprises a 4-level encoder-decoder, each level: [4, 6, 6, 8] from level-1 to level-4. The framework is implemented with the Pytorch and trained on two GeForce RTX 3090 GPUs. The batch size is 12, and the patch size is 128. We employ the Adam optimizer with $\beta_1 = 0.9$, $\beta_2 = 0.999$ optimize the model. The initial learning rate is set at 2×10^{-4} and reduced to 1×10^{-4} , adjusting the batch size to 8 and the patch size to 160 for multi-task image restoration. The batch size is 4, and the patch size is 128 with a single GeForce RTX 3090 for single-task image restoration. The weight parameter λ in (7) is empirically set to be 1. The detailed structures of the proposed modules are provided in the supplementary material.

Evaluated Methods. We evaluate methods that provide codes and pre-trained models to ensure fair and comprehensive comparisons. For multi-task image restoration, we evaluate both classic and latest approaches, including DnCNN (Zhang et al. 2017), MPRNet (W, A, and S 2021), Restormer (W, A, and S 2022), NAFNet (L, X, and X 2022), AirNet (Li et al. 2022), WGWS (Zhu et al. 2023), PromptIR (Vaishnav et al. 2023) and DA-CLIP (Luo et al. 2024). It is worth mentioning that the DA-CLIP (Luo et al. 2024) also uses pretrained models for image restoration. However, it focuses on learning degradation categories by textual information from CLIP (A, W, and C 2021) while we are exploring the impact of robust features of the DINOv2 (M, T, and T 2023) on image restoration. In the single-task setting, we integrate specific models designed for particular tasks, such as denoising (K et al. 2007; Zhang et al. 2017; K et al. 2017; K, Zuo, and Zhang 2018; C, Xu, and Zuo 2020; T, K, and C 2022) methods, in addition to the aforementioned approaches.

Table 2: Denoising comparisons in the single-task setting on BSD68 (Martin et al. 2001) and Urban100 (B, Singh, and Ahuja 2015) datasets.

Method	BSD68			Urban100		
	$\sigma = 15$	$\sigma = 25$	$\sigma = 50$	$\sigma = 15$	$\sigma = 25$	$\sigma = 50$
CBM3D (K et al. 2007)	33.50/0.922	30.69/0.868	27.36/0.763	33.93/0.941	31.36/0.909	27.93/0.840
DnCNN (Zhang et al. 2017)	33.89/0.930	31.23/0.883	27.92/0.789	32.98/0.931	30.81/0.902	27.59/0.833
IRCNN (K et al. 2017)	33.87/0.929	31.18/0.882	27.88/0.790	27.59/0.833	31.20/0.909	27.70/0.840
FFDNet (K, Zuo, and Zhang 2018)	33.87/0.929	31.21/0.882	27.96/0.789	33.83/0.942	31.40/0.912	28.05/0.848
BRDNet (C, Xu, and Zuo 2020)	34.10/0.929	31.43/0.885	28.16/0.794	34.42/0.946	31.99/0.919	28.56/0.858
Restormer (W, A, and S 2022)	34.29/0.937	31.64/0.895	28.41/0.810	34.67/ 0.969	32.41/0.927	29.31/0.878
TKMANet (T, K, and C 2022)	-	-	-	33.84/0.941	30.34/0.860	26.86/0.780
AirNet (Li et al. 2022)	34.14/0.936	31.48/0.893	28.23/0.806	34.40/0.949	32.10/0.924	28.88/0.871
DA-CLIP (Luo et al. 2024)	26.34/0.682	25.77/0.653	24.31/0.571	-	-	-
PromptIR (Vaishnav et al. 2023)	34.34 / <u>0.938</u>	<u>31.71/0.897</u>	28.49 / <u>0.813</u>	<u>34.77</u> /0.952	32.49/0.929	<u>29.39/0.881</u>
DINO-IR (Ours)	34.34/0.943	31.72/0.903	<u>28.46</u> / 0.821	34.91 / <u>0.961</u>	32.68/0.941	29.60/0.896
Input Input						

Figure 6: Dehazing results on SOTS (Li et al. 2018). The result images of our method are closer to the target images, achieving a more thorough defogging effect.

Multi-task Image Restoration Results

Table 1 shows that DINO-IR achieves the best results across multiple test sets. Specifically, DINO-IR yields improved performance by 0.13 dB, 0.96 dB, 0.71 dB, and 1 dB on average of PSNR in four tasks compared to the PromptIR (Vaishnav et al. 2023), DA-CLIP (Luo et al. 2024), WGWS (Zhu et al. 2023) and AirNet (Li et al. 2022), respectively. Furthermore, DINO-IR gains 0.34, 0.88, and 3.41 dB compared to PromptIR (Vaishnav et al. 2023), DA-CLIP (Luo et al. 2024), and AirNet (Li et al. 2022) on the dehazing task. For deraining, our DINO-IR provides 1.14 and 0.75 dB boost over the PromptIR (Vaishnav et al. 2023) and AirNet (Li et al. 2022). From the visual results shown in Figs. 7 and 6, DINO-IR is visually favorable against previous state-of-the-art AirNet (Li et al. 2022) and PromptIR (Vaishnav et al. 2023).

Single-task Image Restoration Results

We evaluate the performance of our DINO-IR under the single-task setting; a separate model is trained for different restoration tasks. Some experimental results are from PromptIR (Vaishnav et al. 2023). Table 2 shows that DINO-IR is comparable with PromptIR (Vaishnav et al. 2023) on BSD68 (Martin et al. 2001). However, on Urban100 (B,

Singh, and Ahuja 2015), our method provides respective PSNR gains of 0.14 dB, 0.19 dB, and 0.21 dB over PromptIR (Vaishnav et al. 2023). This also highlights the generalizability of DINO-IR on other test datasets. Other results are provided in the supplementary material.

Ablation Studies

Effectiveness of the proposed PSF Module and DPC-Loss. In Table 3, we present the effects of the PSF module and DPC-Loss on multi-task image restoration. After adding the PSF module, the PSNR is improved by 0.23/0.14, 0.27, and 0.12 dB for deraining, deblurring, and dehazing tasks, respectively, verifying the effectiveness of the PSF module. Table 3 shows that the DPC-Loss in our framework provides a favorable gain of 0.11/0.07 dB, 0.15 dB, and 0.07 dB for deraining, deblurring, and dehazing tasks.

Analysis on Generalizability. To evaluate the generalizability of our DINO-IR, we train the model on combined datasets with four types of degradation: 1. testing on unseen dataset Rain100L (Q et al. 2019) for deraining; 2. testing on unseen degradation level $\sigma = 100$ for denoising. Table 4 shows that our DINO-IR gets better results on unseen datasets, compared to AirNet (Li et al. 2022) and PromptIR (Vaishnav et al. 2023), yielding 1.02/0.35 and 0.59/0.12 dB




Figure 7: Visual under multi-task setting for deraining (Zhang and Patel 2018) task. Our method has significant advantages in restoring background rain patterns.

Table 3: Effectiveness of PSF module and DPC-Loss.

Method	Deraining		Denoising			Deblurring	Dehazing
Wiethou	High	Medium	$\sigma = 15$	$\sigma = 25$	$\sigma = 50$	Deblaining	Denazing
Baseline	30.10/0.887	32.15/0.920	33.78/0.936	31.18/0.892	27.96/0.800	31.71/0.899	29.67/0.975
with PSF	30.33/0.891	32.29/0.921	33.82/0.937	31.23/0.893	28.01/0.803	31.98/0.902	29.79/0.975
with DPC	30.21/0.888	32.22/0.920	33.81/0.936	31.21/0.893	28.00/0.803	31.86/0.900	29.75/0.975
DINO-IR (Ours)	30.44/0.892	32.37/0.923	33.85/0.938	31.26/0.895	28.04/0.807	32.11/0.903	29.86/0.976

Table 4: Deraining comparisons on unseen dataset Rain100 (Q et al. 2019) and denoising comparisons on unseen noise level of $\sigma = 100$ on BSD68 (Martin et al. 2001).

Methods	Rain100	$\sigma = 100$
AIRNet (Li et al. 2022)	23.22/0.702	23.71/0.683
PromptIR (Vaishnav et al. 2023)	23.65/0.753	23.94/0.701
DINO-IR (Ours)	24.24/0.810	24.06/0.712

Table 5: Effectiveness of different layers from DINOv2. Results are reported on Rain100L.

Methods	Shallow	Medium	Deep	PSNR(dB)
V0				36.74
V1	\checkmark			36.93
V2		\checkmark		36.98
V3			\checkmark	37.09

PSNR gains on both two settings.

Analysis on Different Layers of DINOv2. In Table 5, we present the effects of various DINOv2 layers on the deraining task. The baseline (Restormer (W, A, and S 2022)) for restoration is established as V0. Versions V1, V2, and V3 represent restoration models guided by shallow, medium, and deep layers of DINOv2, respectively. The comparison of V0 with V1, V2, and V3 shows that DINOv2 features

Table 6: Effectiveness of PSF module and DPC-Loss.

Methods	Baseline	DINO-IR
1 (B)	32.08/0.902	32.24/0.904
2(B + N)	31.99/0.901	32.18/0.904
3(B + N + R)	31.84/0.901	32.13/0.903
4(B + N + R + H)	31.71/0.899	32.11/0.903

enhance restoration with increasing effectiveness in deeper layers. In our framework, we output the scores from the Gating Net in PSF: 0.30, 0.32, and 0.38, which verifies that all three features have important roles and PSF can adaptively learn the corresponding weights to enhance the performance of image restoration.

Training model with different tasks. In this section, we validate the robustness of DINO-IR (using deblurring as an example). As shown in Table 6, B represents deblurring, N denotes denoising, R for deraining, and H signifies dehazing. As the number of tasks increases, DINO-IR exhibits less performance degradation than the baseline, emphasizing its overall robust characteristics.

Conclusion

Based on the observation that the features of DINOv2 are independent of degradation factors, we have presented an effective multi-task image restoration approach. The proposed approach, i.e., **DINO-IR** explores DINOv2 features by the Pixel-semantic fusion, DINO-Restore adaption and fusion module, and DPC loss. Extensive experiments show that our method achieves favorable performance on multi-task image restoration. Moreover, we show that the proposed method performs better results on unseen datasets.

References

A, N.; R, R.; and M, J. 2024. Neural foundations of mental simulation: Future prediction of latent representations on dynamic scenes. In *NeurIPS*.

A, R.; W, K. J.; and C, H. 2021. Learning transferable visual models from natural language supervision. In *ICML*, 8748–8763.

Amir, S.; Gandelsman, Y.; Bagon, S.; and Dekel, T. 2022. Deep ViT Features as Dense Visual Descriptors. In *ECCVw*.

Arbelaez; P; Maire, M.; Fowlkes, C.; and Malik, J. 2011. Contour detection and hierarchical image segmentation. *IEEE TPAMI*.

B, H. J.; Singh, A.; and Ahuja, N. 2015. Single image super-resolution from transformed self-exemplars. In *CVPR*, 5197–5206.

C, R.; X, H.; and C, W. 2021. Adaptive consistency prior based deep network for image denoising. In *CVPR*, 8596–8606.

C, R.; Y, P.; and J, H. 2022. Enhanced Latent Space Blind Model for Real Image Denoising via Alternative Optimization. In *NeurIPS*, 38386–38399.

C, T.; Xu, Y.; and Zuo, W. 2020. Image denoising using deep cnn with batch renormalization. *Neural Networks*.

C, Z.; Y, Z.; and Q, Y. 2023. All-in-one Multi-degradation Image Restoration Network via Hierarchical Degradation Representation. In *ACM MM*, 2285–2293.

H, B.; L, D.; and S, P. 2021. Beit: Bert pre-training of image transformers. *arXiv*.

H, C.; Y, W.; and T, G. 2021. Pre-trained image processing transformer. In *CVPR*, 12299–12310.

H, G.; Tao, X.; Shen, X.; and Jia, J. 2019. Dynamic scene deblurring with parameter selective sharing and nested skip connections. In *CVPR*, 3848–3856.

H, Z.; and Patel, V. M. 2018. Density-aware single image de-raining using a multi-stream dense network. In *CVPR*.

He, K.; Chen, X.; Xie, S.; Li, Y.; and Doll, P. 2022. Masked autoencoders are scalable vision learners. In *CVPR*, 16000–16009.

J, L.; D, L.; and C, X. 2022. Blip: Bootstrapping languageimage pre-training for unified vision-language understanding and generation. In *ICML*, 12888–12900.

J, P.; B, X.; and J, D. 2023. Deep Discriminative Spatial and Temporal Network for Efficient Video Deblurring. In *CVPR*, 22191–22200.

K, C. K. C.; S, Z.; and X, X. 2022a. Basicvsr++: Improving video super-resolution with enhanced propagation and alignment. In *CVPR*, 5972–5981.

K, C. K. C.; S, Z.; and X, X. 2022b. Investigating tradeoffs in real-world video super-resolution. In *CVPR*, 5962–5971.

K, C. K. C.; S, Z.; and X, X. 2022c. On the generalization of basicvsr++ to video deblurring and denoising. *arXiv*.

K, C. K. C.; X, W.; and K, X. 2021. Understanding deformable alignment in video super-resolution. In *AAAI*, 973–981.

K, C. K. C.; X, W.; and X, X. 2021a. Glean: Generative latent bank for large-factor image super-resolution. *IEEE TPAMI*, 14245–14254.

K, C. K. C.; X, W.; and X, X. 2021b. Glean: Generative latent bank for large-factor image super-resolution. In *CVPR*, 14245–14254.

K, D.; Foi, A.; Katkovnik, V.; and Egiazarian, K. 2007. Color image denoising via sparse 3d collaborative filtering with grouping constraint in luminance-chrominance space. In *ICIP*, 313–316.

K, M.; Duanmu, Z.; Wu, Q.; Wang, Z.; Yong, H.; Li, H.; and Zhang, L. 2016. Waterloo exploration database: New challenges for image quality assessment models. *IEEE TIP*.

K, Z.; Zuo, W.; Gu, S.; and Zhang, L. 2017. Learning deep CNN denoiser prior for image restoration. In *CVPR*, 3929–3938.

K, Z.; Zuo, W.; and Zhang, L. 2018. Ffdnet: Toward a fast and flexible solution for cnn-based image denoising. *IEEE TIP*, 4608–4622.

L, C.; X, C.; and X, Z. 2022. Simple baselines for image restoration. In *ECCV*, 17–33.

L, K.; J, D.; and J, G. 2023. Efficient Frequency Domainbased Transformers for High-Quality Image Deblurring. In *CVPR*, 5886–5895.

L, S.; C, S.; and J, L. 2023. Event-Based Frame Interpolation with Ad-hoc Deblurring. In *CVPR*, 18043–18052.

Li, B.; Liu, X.; Hu, P.; Wu, Z.; Lv, J.; and Peng, X. 2022. Allin-one image restoration for unknown corruption. In *CVPR*, 17452–17462.

Li, B.; Ren, W.; Fu, D.; Tao, D.; Feng, D.; Zeng, W.; and Wang, Z. 2018. Benchmarking single-image dehazing and beyond. *IEEE TIP*.

Li, R.; Tan, R. T.; and Cheong, L. F. 2020. All in one bad weather removal using architectural search. In *CVPR*, 3175–3185.

Lin, X.; Ren, C.; and Liu, X. 2023. Unsupervised Image Denoising in Real-World Scenarios via Self-Collaboration Parallel Generative Adversarial Branches. In *ICCV*, 12642–12652.

Lin, X.; Yue, J.; Ren, C.; Guo, C.-L.; and Li, C. 2023. Unlocking Low-Light-Rainy Image Restoration by Pairwise Degradation Feature Vector Guidance. *arXiv*:2305.03997.

Liu, X.; Liao, X.; Shi, X.; Qing, L.; and Ren, C. 2023. Efficient information modulation network for image super-resolution. In *ECAI*.

Luo, Z.; Gustafsson, F. K.; Zhao, Z.; Sjölund, J.; and Schön, T. B. 2024. Controlling Vision-Language Models for Universal Image Restoration. In *ICLR*.

M, C.; H, T.; and I, M. 2021. Emerging properties in self-supervised vision transformers. In *ICCV*, 9650–9660.

M, O.; T, D.; and T, M. 2023. Dinov2: Learning robust visual features without supervision. *arXiv*.

Martin; Fowlkes, D. C.; Tal, D.; and Malik, J. 2001. A database of human segmented natural images and its application to evaluating segmentation algorithms and measuring ecological statistics. In *ICCV*, 416–423.

Pan, Y.; Liu, X.; and Liu, X. 2023. Random Sub-Samples Generation for Self-Supervised Real Image Denoising. In *ICCV*, 12150–12159.

Park, D.; Lee, B. H.; and Chun, S. Y. 2023. All-in-one Image Restoration for Unknown Degradations Using Adaptive Discriminative Filters for Specific Degradations. In *CVPR*, 5815–5824.

Q, F.; Chen, D.; Yuan, L.; Hua, G.; Yu, N.; and Chen, B. 2019. A general decoupled learning framework for parameterized image operators. *IEEE TPAMI*, 33–47.

T, C. W.; K, H. Z.; and C, T. C. 2022. Learning multiple adverse weather removal via two-stage knowledge learning and multi-contrastive regularization: Toward a unified model. In *CVPR*, 17653–17662.

Vaishnav, P.; Waqas, Z. S.; Salman, K.; and Shahbaz, K. F. 2023. PromptIR: Prompting for All-in-One Blind Image Restoration. In *NeurIPS*.

Valanarasu, J. M. J.; Yasarla, R.; and Patel, V. M. 2022. Transweather: Transformer-based restoration of images degraded by adverse weather conditions. In *CVPR*, 2353–2363.

W, W.; Meng, D.; Zhao, Q.; Xu, Z.; and Wu, Y. 2019. Semisupervised transfer learning for image rain removal. In *CVPR*, 3877–3886.

W, Z. S.; A, A.; and S, K. 2021. Multi-stage progressive image restoration. In *CVPR*, 14821–14831.

W, Z. S.; A, A.; and S, K. 2022. Restormer: Efficient transformer for high-resolution image restoration. In *CVPR*, 5728–5739.

Wu, H.; Qu, Y.; Lin, S.; Zhou, J.; Qiao, R.; Zhang, Z.; Xie, Y.; and Ma, L. 2021. Contrastive Learning for Compact Single Image Dehazing. In *CVPR*, 10551–10560.

Xie, Z.; Zhang, Z.; Cao, Y.; Lin, Y.; Bao, J.; Yao, Z.; Dai, Q.; and Hu, H. 2022. Simmim: A simple framework for masked image modeling. In *CVPR*, 9653–9663.

Y, P.; C, R.; and X, W. 2022. Real image denoising via guided residual estimation and noise correction. *IEEE TCSVT*, 1994–2000.

Y, Z.; J, Z.; and S, H. 2023. Curricular contrastive regularization for physics-aware single image dehazing. In *CVPR*, 5785–5794.

Z, F.; F, W.; and W, D. 2023. Self-supervised Non-uniform Kernel Estimation with Flow-based Motion Prior for Blind Image Deblurring. In *CVPR*, 18105–18114.

Zhang, H.; and Patel, V. M. 2018. Density-aware single image deraining using a multi-stream dense network. In *CVPR*, 695–704. Zhang, J.; Herrmann, C.; Jampani, V.; Sun, D.; Hur, J.; Polanía, L. F.; and Yang, M.-H. 2023a. A Tale of Two Features: Stable Diffusion Complements DINO for Zero-Shot Semantic Correspondence. In *NeurIPS*.

Zhang, J.; Huang, J.; Yao, M.; Yang, Z.; Yu, H.; Zhou, M.; and Zhao, F. 2023b. Ingredient-oriented multi-degradation learning for image restoration. In *CVPR*, 5825–5835.

Zhang, K.; Zuo, W.; Chen, Y.; Meng, D.; and Zhang, L. 2017. Beyond a gaussian denoiser: Residual learning of deep cnn for image denoising. *IEEE TIP*, 3142–3155.

Zhu, Y.; Wang, T.; Fu, X.; Yang, X.; Guo, X.; Dai, J.; Qiao, Y.; and Hu, X. 2023. Learning Weather-General and Weather-Specific Features for Image Restoration Under Multiple Adverse Weather Conditions. In *CVPR*.