### A PAIR OF GARSIDE SHADOWS

## PIOTR PRZYTYCKI† AND YEEKA YAU†

ABSTRACT. We prove that the smallest elements of Shi parts and cone type parts exist and form Garside shadows. The latter resolves a conjecture of Parkinson and the second author as well as a conjecture of Hohlweg, Nadeau and Williams.

## 1. Introduction

A Coxeter group W is a group generated by a finite set S subject only to relations  $s^2 = 1$  for  $s \in S$  and  $(st)^{m_{st}} = 1$  for  $s \neq t \in S$ , where  $m_{st} = m_{ts} \in \{2, 3, ..., \infty\}$ . Here the convention is that  $m_{st} = \infty$  means that we do not impose a relation between s and t. By  $X^1$  we denote the Cayley graph of W, that is, the graph with vertex set  $X^0 = W$  and with edges (of length 1) joining each  $g \in W$  with gs, for  $s \in S$ . For  $g \in W$ , let  $\ell(g)$  denote the word length of g, that is, the distance in  $X^1$  from g to id. We consider the action of W on  $X^0 = W$  by left multiplication. This induces an action of W on  $X^1$ .

For  $r \in W$  a conjugate of an element of S, the wall  $W_r$  of r is the fixed point set of r in  $X^1$ . We call r the reflection in  $W_r$  (for fixed  $W_r$  such r is unique). Each wall W separates  $X^1$  into two components, called half-spaces, and a geodesic edgepath in  $X^1$  intersects W at most once [Ron09, Lem 2.5]. Consequently, the distance in  $X^1$  between  $g, h \in W$  is the number of walls separating g and h.

We consider the partial order  $\leq$  on W (called the 'weak order' in algebraic combinatorics), where  $p \leq g$  if p lies on a geodesic in  $X^1$  from id to g. Equivalently, there is no wall separating p from both id and g.

**Shi parts.** Let  $\mathcal{E}$  be the set of walls  $\mathcal{W}$  such that there is no wall separating  $\mathcal{W}$  from id (these walls correspond to so-called 'elementary roots'). The components of  $X^1 \setminus \bigcup \mathcal{E}$  are *Shi components*. For a Shi component Y, we call  $P = Y \cap X^0$  the corresponding *Shi part*.

Our first result is the following.

**Theorem 1.1.** Let P be a Shi part. Then P has a smallest element with respect to  $\leq$ .

Theorem 1.1 was proved independently in a more general form by Dyer, Fishel, Hohlweg and Mark in [DFHM23, Theorem 1.1(1)]). Here we give a short proof following the lines of the proof of a related result of the first author and Osajda [OP22, Thm 2.1].

In [Shi87], Shi proved Theorem 1.1 for affine W. The family  $\mathcal{E}$ , which is finite by [BH93], has been extensively studied ever since and has become an important object in algebraic combinatorics, geometric group theory and representation theory. See for example see the survey article [Fis20].

 $<sup>\</sup>dagger$  Partially supported by NSERC and (Polish) Narodowe Centrum Nauki, UMO-2018/30/M/ST1/00668.

<sup>†</sup> Partially supported by the National Science Foundation under Award No. 2316995.

By [BH93], Shi parts are in correspondence with the states of an automaton recognising the language of reduced words of the Coxeter group. This partition of a Coxeter group is thus one of the primary examples of 'regular' partitions, see [PY22].

For  $g \in W$ , let m(g) be the smallest element in the Shi part containing g, guaranteed by Theorem 1.1. Let  $M \subset W$  be the set of elements of the form m(g) for  $g \in W$ .

The join of  $g, g' \in W$  is the smallest element h (if it exists) satisfying  $g \leq h$  and  $g' \leq h$ . A subset  $B \subseteq W$  is a Garside shadow if it contains S, contains  $g^{-1}h$  for every  $h \in B$  and  $g \leq h$ , and contains the join, if it exists, of every  $g, g' \in B$ .

# **Theorem 1.2.** *M* is a Garside shadow.

Theorem 1.2 was also obtained in [DFHM23, Thm 1.1(2)], where the authors showed that M is the set of so-called 'low elements' introduced in [DH16]. We give an alternative proof using 'bipodality', a notion introduced in [DH16] and rediscovered in [OP22].

Cone type parts. For each  $g \in W$ , let  $T(g) = \{h \in W \mid \ell(gh) = \ell(g) + \ell(h)\}$ . For  $T \subset W$ , the cone type part  $Q(T) \subset W$  is the set of all  $g^{-1}$  with T(g) = T. In other words, Q(T) consists of g such that T is the set of vertices on geodesic edge-paths starting at g and passing through id that appear after id, including id.

We obtain a new proof of the following.

**Theorem 1.3.** [PY22, Thm 1] Let Q be a cone type part. Then Q has a smallest element with respect to  $\leq$ .

For  $g \in W$ , let  $\mu(g)$  be the smallest element in the cone type part containing g. Let  $\Gamma \subset W$  be the set of elements of form  $\mu(g)$  for  $g \in W$  These elements are called the *gates* of the cone type partition in [PY22].

We also obtain the following new result, confirming in part [PY22, Conj 1].

**Theorem 1.4.** For any  $q, q' \in \Gamma$ , if the join of q and q' exists, then it belongs to  $\Gamma$ .

By [PY22, Prop 4.27(i)], this implies that  $\Gamma$  is a Garside shadow. Furthermore,  $\Gamma$  is the set of states of a the minimal automaton (in terms of the number of states) recognising the language of reduced words of a Coxeter group. This verifies [HNW16, Conj 1].

The paper is organised as follows. In Section 2 we discuss 'bipodality' and use it to prove Theorem 1.1 and Theorem 1.2. In Section 3 we focus on the cone type parts and give the proofs of Theorem 1.3 and Theorem 1.4.

**Acknowledgements.** We thank Christophe Hohlweg and Damian Osajda for discussions and feedback.

#### 2. Shi parts

The following property was called *bipodality* in [DH16]. It was rediscovered in [OP22].

**Definition 2.1.** Let  $r, q \in W$  be reflections. Distinct walls  $\mathcal{W}_r, \mathcal{W}_q$  intersect, if  $\mathcal{W}_r$  is not contained in a half-space for  $\mathcal{W}_q$  (this relation is symmetric). Equivalently,  $\langle r, q \rangle$  is a finite group. We say that such r, q are sharp-angled, if r and q do not commute and  $\{r, q\}$  is conjugate into S. In particular, there is a component of

 $X^1 \setminus (\mathcal{W}_r \cup \mathcal{W}_q)$  whose intersection F with  $X^0$  is a fundamental domain for the action of  $\langle r, q \rangle$  on  $X^0$ . We call such F a geometric fundamental domain for  $\langle r, q \rangle$ .

**Lemma 2.2** ( [OP22, Lem 3.2], special case of [DH16, Thm 4.18]). Suppose that reflections  $r, q \in W$  are sharp-angled, and that  $g \in W$  lies in a geometric fundamental domain for  $\langle r, q \rangle$ . Assume that there is a wall  $\mathcal{U}$  separating g from  $\mathcal{W}_r$  or from  $\mathcal{W}_q$ . Let  $\mathcal{W}'$  be a wall distinct from  $\mathcal{W}_r$ ,  $\mathcal{W}_q$  that is the translate of  $\mathcal{W}_r$  or  $\mathcal{W}_q$  under an element of  $\langle r, q \rangle$ . Then there is a wall  $\mathcal{U}'$  separating g from  $\mathcal{W}'$ .

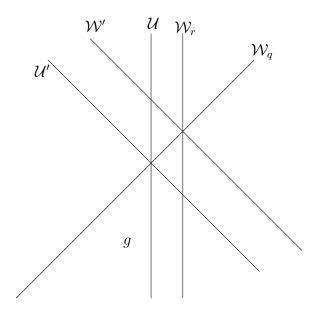


FIGURE 1. Lemma 2.2 for the case  $m_{rq} = 4$ 

The following proof is surprisingly the same as that for a different result [OP22, Thm 2.1].

Proof of Theorem 1.1. Let  $P = Y \cap X^0$ , where Y is a Shi component. It suffices to show that for each  $p_0, p_n \in P$  there is  $p \in P$  satisfying  $p_0 \succeq p \preceq p_n$ . Let  $(p_0, p_1, \ldots, p_n)$  be the vertices of a geodesic edge-path  $\pi$  in  $X^1$  from  $p_0$  to  $p_n$ , which lies in Y. Let  $L = \max_{i=0}^n \ell(p_i)$ .

We will now modify  $\pi$  and replace it by another embedded edge-path from  $p_0$  to  $p_n$  with vertices in P, so that there is no  $p_i$  with  $p_{i-1} \prec p_i \succ p_{i+1}$ . Then we will be able to choose p to be the smallest  $p_i$  with respect to  $\preceq$ .

If  $p_{i-1} \prec p_i \succ p_{i+1}$ , then let  $\mathcal{W}_r, \mathcal{W}_q$  be the (intersecting) walls separating  $p_i$  from  $p_{i-1}, p_{i+1}$ , respectively. Moreover, if r and q do not commute, then r, q are sharp-angled, with id in a geometric fundamental domain for  $\langle r, q \rangle$ . We claim that all the elements of the residue  $R = \langle r, q \rangle(p_i)$  lie in P.

Indeed, since  $p_{i-1}, p_{i+1}$  are both in P, we have that  $W_r, W_q \notin \mathcal{E}$ . It remains to justify that each wall  $W' \neq W_r, W_q$  that is the translate of  $W_r$  or  $W_q$  under an element of  $\langle r, q \rangle$  does not belong to  $\mathcal{E}$ . We can thus assume that r and q do not commute, since otherwise there is no such W'. Since  $W_r \notin \mathcal{E}$ , there is a wall  $\mathcal{U}$  separating id from  $W_r$ . By Lemma 2.2, there is a wall  $\mathcal{U}'$  separating id from W', justifying the claim.

We now replace the subpath  $(p_{i-1}, p_i, p_{i+1})$  of  $\pi$  by the second embedded edgepath with vertices in the residue R from  $p_{i-1}$  to  $p_{i+1}$ . Since all the elements of R are  $\forall p_i$  [Ron09, Thm 2.9], this decreases the complexity of  $\pi$  defined as the tuple  $(n_L, \ldots, n_2, n_1)$ , where  $n_j$  is the number of  $p_i$  in  $\pi$  with  $\ell(p_i) = j$ , with lexicographic order. After possibly removing a subpath, we can assume that the new edge-path is embedded. After finitely many such modifications, we obtain the desired path.  $\square$ 

**Lemma 2.3.** For  $g \leq h$ , we have  $m(g) \leq m(h)$ .

Proof. Let k be the minimal number of distinct Shi components traversed by a geodesic edge-path  $\gamma$  from h to g. We proceed by induction on k, where for k = 1 we have m(g) = m(h). Suppose now k > 1. If a neighbour f of h on  $\gamma$  lies in the same Shi component as h, then we can replace h by f. Thus we can assume that f lies in a different Shi component than h. Consequently, the wall  $\mathcal{W}_r$  separating h from f belongs to  $\mathcal{E}$ . Since  $g \leq f$ , by the inductive assumption we have  $m(g) \leq m(f)$ . Thus it suffices to prove  $m(f) \leq m(h)$ .

In the first case, where for every neighbour h' of h on a geodesic edge-path from h to id, the wall separating h from h' belongs to  $\mathcal{E}$ , we have h=m(h) and we are done. Otherwise, let  $\mathcal{W}_q$  be such a wall separating h from h' outside  $\mathcal{E}$ . If r and q do not commute, then r,q are sharp-angled, with id in a geometric fundamental domain for  $\langle r,q\rangle$ . By Lemma 2.2, among the walls in  $\langle r,q\rangle\{\mathcal{W}_r,\mathcal{W}_q\}$  only  $\mathcal{W}_r$  belongs to  $\mathcal{E}$ . Let  $\bar{h},\bar{f}$  be the vertices opposite to f,h in the residue  $\langle r,q\rangle h$ . We have  $m(\bar{h})=m(h),m(\bar{f})=m(f)$ . Replacing h,f by  $\bar{h},\bar{f}$ , and possibly repeating this procedure finitely many times, we arrive at the first case.

Lemma 2.3 has the following immediate consequence.

**Corollary 2.4.** For any  $g, g' \in M$ , if the join of g and g' exists, then it belongs to M.

For completeness, we include the proof of the following.

**Lemma 2.5** ([DH16, Prop 4.16]). For any  $h \in M$  and  $g \leq h$ , we have  $g^{-1}h \in M$ .

*Proof.* For any neighbour h' of h on a geodesic edge-path from h to g, the wall  $\mathcal{W}$  separating h from h' belongs to  $\mathcal{E}$ . Consequently, we also have  $g^{-1}\mathcal{W} \in \mathcal{E}$ , and so  $g^{-1}h \in M$ .

Also note that for each  $s \in S$ , we have  $W_s \in \mathcal{E}$  and so m(s) = s implying  $S \subset M$ . Thus Corollary 2.4 and Lemma 2.5 imply Theorem 1.2.

### 3. Cone type parts

Let T = T(g) for some  $g \in W$ . We denote by  $\partial T$  the set of walls separating adjacent vertices  $h \in T$  and  $h' \notin T$ . In particular, the walls in  $\partial T$  separate id from  $g^{-1}$ .

We note that one of the primary differences between the cone type parts and the Shi parts is that the cone type parts do not correspond to a 'hyperplane arrangement'. See for example Figure 2.

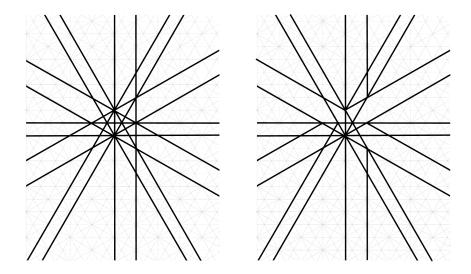


FIGURE 2. Shi parts and cone type parts for the Coxeter group of type  $\widetilde{G}_2$ 

Remark 3.1. Note that for  $g, g' \in Q(T)$  any geodesic edge-path from g to g' has all vertices f in Q(T). Indeed, for  $h \in T$ , any wall separating id from f separates id from g or g' and so it does not separate id from h. Thus  $h \in T(f^{-1})$  and so  $T \subseteq T(f^{-1})$ . Conversely, if we had  $T \subseteq T(f^{-1})$  then there would be a vertex  $h \in T$  with a neighbour  $h' \in T(f^{-1}) \setminus T$  separated from h by a wall  $\mathcal{W}$  (in  $\partial T$ ) that does not separate h from f. The wall  $\mathcal{W}$  would not separate h' from g or g', contradicting  $h' \notin T(g^{-1})$  or  $h' \notin T(g'^{-1})$ . See also [PY22, Thm 2.14] for a more general statement.

Proof of Theorem 1.3. The proof is identical to that of Theorem 1.1, with P replaced by Q. The vertices of a geodesic edge-path  $\pi$  in  $X^1$  from  $p_0$  to  $p_n$  belong to Q by Remark 3.1. We also make the following change in the proof of the claim that all the elements of  $R = \langle r, q \rangle(p_i)$  lie in Q. Namely, since  $T = T(p_i^{-1})$  equals  $T(p_{i-1}^{-1})$ , we have  $\mathcal{W}_r \notin \partial T$ . Analogously we obtain  $\mathcal{W}_q \notin \partial T$ . If r and q do not commute, we have that T is contained in a geometric fundamental domain for  $\langle r, q \rangle$ , and so we also have  $\mathcal{W}' \notin \partial T$  for any  $\mathcal{W}'$  that is a translate of  $\mathcal{W}_r$  or  $\mathcal{W}_q$  under an element of  $\langle r, q \rangle$ . This justifies the claim.

Proof of Theorem 1.4. The proof structure is similar to that of Lemma 2.3. We need to justify that for  $g \leq h$ , we have  $\mu(g) \leq \mu(h)$ , where we induct on the minimal number k of distinct cone type components traversed by a geodesic edge-path  $\gamma$  from h to g. Suppose k > 1, and let Q = Q(T) be the cone type component containing h. If a neighbour f of h on  $\gamma$  lies in Q, then we can replace h by f. Thus we can assume  $f \notin Q$ . Consequently, the wall  $\mathcal{W}_r$  separating h from f belongs to  $\partial T$ . Since  $g \leq f$ , by the inductive assumption we have  $\mu(g) \leq \mu(f)$ . Thus it suffices to prove  $\mu(f) \leq \mu(h)$ .

If for every neighbour h' of h on a geodesic edge-path from h to id, the wall separating h from h' belongs to  $\partial T$ , we have  $h = \mu(h)$  and we are done. Otherwise, let  $\mathcal{W}_q$  be such a wall separating h from h' outside  $\partial T$ . Let  $\bar{h}, \bar{f}$  be the vertices opposite to f, h in the residue  $\langle r, q \rangle h$ , and let f' = rqh. It suffices to prove  $\mu(\bar{h}) = \mu(h), \mu(\bar{f}) = \mu(f)$ . To justify  $\mu(\bar{h}) = \mu(h)$ , or, equivalently,  $\bar{h} \in Q$ , it suffices to

observe that among the walls in  $\langle r, q \rangle \{ \mathcal{W}_r, \mathcal{W}_q \}$  only  $\mathcal{W}_r$  belongs to  $\partial T$ : Indeed, if r and q do not commute, then r, q are sharp-angled, with T in the geometric fundamental domain F for  $\langle r, q \rangle$  containing id.

It remains to justify  $\mu(\bar{f}) = \mu(f)$ , or, equivalently,  $T(\bar{f}^{-1}) = \widetilde{T}$  for  $\widetilde{T} = T(f^{-1})$ . Since  $\widetilde{T} \cap F = T$ , to show, for example,  $T(f'^{-1}) = \widetilde{T}$ , it suffices to show that the wall  $W = rW_q$  does not belong to  $\partial \widetilde{T}$ .

Otherwise, let  $b \in \widetilde{T}$  be adjacent to  $\mathcal{W}$ . Then  $rb \in F$  is adjacent to  $\mathcal{W}_q$ , which is outside  $\partial T$ . Consequently,  $rb \notin T$ . Thus there is a wall  $\mathcal{W}'$  separating id from h and rb. Note that  $\mathcal{W}' \neq \mathcal{W}_r$  and so  $\mathcal{W}'$  separates id from f. Since id lies on a geodesic edge-path from f to b, we have that  $\mathcal{W}'$  does not separate id from b. Thus  $r\mathcal{W}'$  separates r and rb from f, h, b, and id, since, again, id lies on a geodesic edge-path from f to b.

Consider the distinct connected components  $\Lambda_1, \Lambda_2, \Lambda_3, \Lambda_4$  of  $X^1 \setminus (\mathcal{W}_r \cup r\mathcal{W}')$  with  $id \in \Lambda_1, b \in \Lambda_2, r \in \Lambda_3, rb \in \Lambda_4$ . Since id and r are interchanged by the reflection r and they lie in the opposite connected components, we have  $r\Lambda_2 \subsetneq \Lambda_1$ . On the other hand, since b and rb lie in the opposite connected components, we have  $r\Lambda_1 \subsetneq \Lambda_2$ , which is a contradiction.

This proves that the wall W does not belong to  $\partial \widetilde{T}$ , and hence neither does any other wall in  $\langle r, q \rangle \{W_r, W_q\}$ . Consequently  $T(\overline{f}^{-1}) = \widetilde{T}$ , as desired.

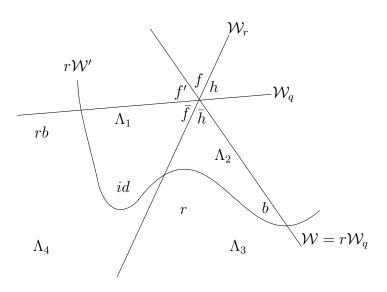


FIGURE 3. Proof of Theorem 1.4, the case of  $m_{rq} = 3$ 

## References

- [BH93] Brigitte Brink and Robert B. Howlett, A finiteness property and an automatic structure for Coxeter groups., Mathematische Annalen **296** (1993), no. 1, 179–190.
- [DDH15] Patrick Dehornoy, Matthew Dyer, and Christophe Hohlweg, Garside families in Artin–Tits monoids and low elements in Coxeter groups, Comptes Rendus Mathematique **353** (2015), no. 5, 403–408.
  - [Dye19] Matthew Dyer, On the Weak Order of Coxeter Groups, Canadian Journal of Mathematics 71 (2019), no. 2, 299–336.
  - [DH16] Matthew Dyer and Christophe Hohlweg, Small roots, low elements, and the weak order in Coxeter groups, Adv. Math. **301** (2016), 739–784.

- [DFHM23] Matthew Dyer, Susanna Fishel, Christophe Hohlweg, and Alice Mark, Shi arrangements and low elements on Coxeter groups (2023), available at arXiv:2303.16569.
  - [Fis20] Susanna Fishel, A survey of the Shi arrangement (2020), available at arXiv:1909. 01257.
- [HNW16] Christophe Hohlweg, Philippe Nadeau, and Nathan Williams, Automata, reduced words, and Garside shadows in Coxeter groups, Journal of Algebra 457 (2016), 431–456.
  - [OP22] Damian Osajda and Piotr Przytycki, Coxeter groups are biautomatic (2022), available at arXiv:2206.07804.
  - [PY22] James Parkinson and Yeeka Yau, Cone types, automata, and regular partitions in Coxeter groups, Adv. Math. 398 (2022), Paper No. 108146, 66pp.
  - [Ron09] Mark Ronan, Lectures on buildings, University of Chicago Press, Chicago, IL, 2009. Updated and revised.
  - [Shi87] Jian Yi Shi, Alcoves corresponding to an affine Weyl group, J. London Math. Soc. (2) **35** (1987), no. 1, 42–55.

DEPARTMENT OF MATHEMATICS AND STATISTICS, McGILL UNIVERSITY, BURNSIDE HALL, 805 SHERBROOKE STREET WEST, MONTREAL, QC, H3A 0B9, CANADA *Email address*: piotr.przytycki@mcgill.ca

DEPARTMENT OF MATHEMATICS AND STATISTICS, 1 UNIVERSITY HEIGHTS, UNIVERSITY OF NORTH CAROLINA ASHEVILLE, ASHEVILLE, NC 28804, USA *Email address*: yyau@unca.edu