Gas phase Elemental abundances in Molecular cloudS (GEMS)

VIII. Unlocking the CS chemistry: the CH + S \rightarrow CS + H and C₂ + S \rightarrow CS + C reactions

Carlos M. R. Rocha¹, Octavio Roncero², Niyazi Bulut³, Piotr Zuchowski⁴, David Navarro-Almaida⁵, Asunción Fuente⁶, Valentine Wakelam⁷, Jean-Christophe Loison⁸, Evelyne Roueff⁹, Javier R. Goicoechea², Gisela Esplugues⁶, Leire Beitia-Antero⁶, Paola Caselli¹⁰, Valerio Lattanzi¹⁰, Jaime Pineda¹⁰, Romane Le Gal^{11, 12}, Marina Rodríguez-Baras⁶, and Pablo Riviere-Marichalar⁶

- ¹ Laboratory for Astrophysics, Leiden Observatory, Leiden University, PO Box 9513, 2300-RA, Leiden, The Netherlands
- ² Instituto de Física Fundamental (IFF-CSIC), C.S.I.C., Serrano 123, 28006 Madrid, Spain
- ³ University of Firat, Department of Physics, 23169 Elazig, Turkey
- ⁴ Institute of Physics, Faculty of Physics, Astronomy and Informatics, Nicolaus Copernicus University in Torun, Grudziadzka 5, 87-100 Torun, Poland
- Université Paris-Saclay, CEA, AIM, Dèpartement d'Astrophysique (DAp), F-91191 Gif-sur-Yvette, France
- ⁶ Observatorio Astronómico Nacional (IGN), c/ Alfonso XII 3, 28014 Madrid, Spain.
- ⁷ Laboratoire d'astrophysique de Bordeaux, Univ. Bordeaux, CNRS, B18N, allée Geoffroy Saint-Hilaire, 33615 Pessac, France
- 8 Institut des Sciences Moléculaires (ISM), CNRS, Univ. Bordeaux, 351 cours de la Libération, F-33400, Talence, France
- 9 Sorbonne Université, Observatoire de Paris, Univerité PSL, CNRS, LERMA, 92190 Meudon, France
- Centre for Astrochemical Studies, Max-Planck-Institute for Extraterrestrial Physics, Giessenbachstrasse 1, 85748, Garching, Germany
- Institut de Planétologie et d'Astrophysique de Grenoble (IPAG), Université Grenoble Alpes, CNRS, F-38000 Grenoble, France
- ¹² Institut de Radioastronomie Millimétrique (IRAM), 300 Rue de la Piscine, F-38406 Saint-Martin d'Hères, France

July 4, 2023

ABSTRACT

Context. Carbon monosulphide (CS) is among a few sulphur-bearing species that has been widely observed in all environments, including the most extreme ones such as diffuse clouds. Moreover, it has been widely used as a tracer of the gas density in the interstellar medium in our Galaxy and external galaxies. Therefore, the full understanding of its chemistry in all environments is of paramount importance for the study of the interstellar matter.

Aims. Our group is revising the rates of the main formation and destruction mechanisms of CS. In particular, we focus on those which involve open-shell species for which the classical capture model might not be accurate enough. In this paper, we revise the rates of reactions $CH + S \rightarrow CS + H$ and $C_2 + S \rightarrow CS + C$. These reactions are important CS formation routes in some environments such as dark and diffuse warm gas.

Methods. We performed ab initio calculations to characterize the main features of all the electronic states correlating to the open shell reactants. For CH+S we have calculated the full potential energy surfaces (PES) for the lowest doublet states and the reaction rate constant with a quasi-classical method. For C_2+S , the reaction can only take place through the three lower triplet states, which all present deep insertion wells. A detailed study of the long-range interactions for these triplet states allowed to apply a statistic adiabatic method to determine the rate constants.

Results. Our detailed theoretical study of the $CH + S \rightarrow CS + H$ reaction shows that its rate is nearly independent on the temperature in a range of 10-500 K with an almost constant value of 5.5×10^{-11} cm³ s⁻¹ at temperatures above 100 K. This is a factor $\sim 2-3$ lower than the value obtained with the capture model. The rate of the reaction $C_2 + S \rightarrow CS + C$ does depend on the temperature taking values close to 2.0×10^{-10} cm³ s⁻¹ at low temperatures and increasing to $\sim 5.0 \times 10^{-10}$ cm³ s⁻¹ for temperatures higher than 200 K. In this case, our detailed modeling taking into account the electronic and spin states provides a rate higher than the one currently used by factor of ~ 2 .

Conclusions. These reactions were selected for involving open-shell species with many degenerate electronic states, and, unexpectedly, the results obtained in the present detailed calculations provide values which differ a factor of $\sim 2-3$ from the simpler classical capture method. We have updated the sulphur network with these new rates and compare our results in the prototypical case of TMC1 (CP). We find a reasonable agreement between model predictions and observations with a sulphur depletion factor of 20 relative to the sulphur cosmic abundance. However, it is not possible to fit all sulphur-bearing molecules better than a factor of 10 at the same chemical time.

Key words. Astrochemistry – ISM: abundances – ISM: molecules

1. Introduction

Astrochemistry has become a necessary tool for understanding the interstellar medium of our Galaxy and external galax-Article number, page 1 of 13 ies. Nowadays, we are aware of the existence of nearly 300 molecules in the interstellar and circumstellar medium, as well as of around 70 molecules in external galaxies (for a complete list, see the Cologne Database for Molecular Spectroscopy¹). Although the sulphur cosmic elemental abundance is only ten times lower than that of carbon (S/H \approx 1.5 \times 10⁻⁵), only 33 out of the currently detected interstellar molecules contain sulphur atoms. This apparent lack of chemical diversity in astrophysical sulphur-bearing molecules is the consequence of a greater problem in astrochemistry: there is an unexpected paucity of sulphurbearing species in dense molecular clouds and star-forming regions. In such dense regions, the sum of the observed gas-phase abundances of sulphur-bearing species (the most abundant are SO, SO₂, H₂S, CS, HCS⁺, H₂CS, C₂S, C₃S, and NS) constitutes only <1% of the expected amount (Agúndez & Wakelam 2013; Vastel et al. 2018; Rivière-Marichalar et al. 2019; Hily-Blant et al. 2022). One could think that most of the sulphur is locked on the icy grain mantles, but a similar trend is encountered within the solid phase, where s-OCS ("s-" indicates that the molecule is in the solid phase) and s-SO₂ are the only sulphurbearing species detected thus far (Palumbo et al. 1995, 1997; Boogert et al. 1997; Ferrante et al. 2008), and only upper limits to the s-H₂S abundance have been derived (Jiménez-Escobar & Muñoz Caro 2011). Recent observations with James Webb Space Telescope (JWST) did not detect s-H₂S either (McClure et al. 2023). According to these data, the abundances of the observed icy species account for < 5% of the total expected sulphur abundance. This means that 94% of the sulphur is missing in our counting. It has been suggested that this missing sulphur may be locked in hitherto undetected reservoirs in gas and icy grain mantles, or as refractory material Shingledecker et al. (2020). In particular, laboratory experiments and theoretical work shows that sulphur allotropes, such as S₈, could be an important refractory reservoir (Jiménez-Escobar et al. 2014; Shingledecker et al. 2020; Cazaux et al. 2022).

Gas phase Elemental abundances in Molecular CloudS (GEMS) is an IRAM 30m Large Program designed to estimate the S, C, N, and O depletions and the gas ionization fraction as a function of visual extinction in a selected set of prototypical star-forming filaments in low-mass (Taurus), intermediate-mass (Perseus), and high-mass (Orion) star forming regions (Fuente et al. 2019; Navarro-Almaida et al. 2020; Bulut et al. 2021; Rodríguez-Baras et al. 2021; Esplugues et al. 2022; Spezzano et al. 2022; Fuente et al. 2023). Determining sulphur depletion is probably the most challenging goal of this project. The direct observation of the potential main sulphur reservoirs (s-H₂S, s-OCS, gas-phase atomic S) remains difficult even in the JWST era. Therefore, sulphur elemental abundance needs to be estimated by comparing the observed abundances of rarer species such as CS, SO, HCS+, H2S, SO2, and H2CS, with the predictions of complex gas-grain chemical models. All this causes that the sulphur chemistry in cold dark clouds remains as a puzzling problem. The development of accurate and complete sulphur chemical networks is therefore a requisite to disentangle the sulphur elemental abundance. Within the context of GEMS project, we have carried out a large theoretical effort to improve the accuracy of key reaction rates of the sulphur chemical network, with a special interest in those associated with the formation and destruction paths of SO and CS which are the gas-phase sulphur bearing species observed in more different environments. We estimated the rates of the reactions $S + O_2 \rightarrow SO + O$ (Fuente et al. 2016) and SO + OH \rightarrow SO₂ + H (Fuente et al. 2019) at the low temperatures prevailing in dark clouds. These reactions drives the SO chemistry in these cold environments. Bulut et al. (2021) estimated the rate constant of the CS + O \rightarrow SO + O reaction, that had been proposed as efficient CS destruction mechanisms in molecular clouds. In this work we shall study two formation reactions of CS, which are thought to be important in regions with low ionization fraction: $CH(^2\Pi)+S(^3P)$ and $C_2(^1\Sigma_a^+)+$ $S(^{3}P)$. In the two cases, the two reactants are radicals presenting several degenerate or quasi-degenerate electronic states: for CH + S there are 36 degenerate states and for C₂+S the first excited $C_2(^3\Pi_u)$ states are only 0.089 eV above the $C_2(^1\Sigma_g^+)$ ground state . This makes the experimental determination of their rates difficult, because of the low densities in which two radical species are obtained, and because of the possibility of self-reactions. Thus, the most accurate theoretical determination of the reaction rate constants is desirable to proper bound the abundance of CS in chemical models.

The reactions rates currently available for these two reactions were obtained with a classical capture method (Vidal et al. 2017). Dealing with open-shell systems, there are several degenerate electronic states for the reactants, not all of them leading to the desired product, and the crossing among them originate barriers. All these effects are ignored in the classical capture method. Precise calculations like the ones in this article are needed to improve the accuracy of our chemical networks and to estimate the uncertainties associated with the less demanding classical capture methods.

2. CH+S reaction

The reaction

$$CH(^{2}\Pi) + S(^{3}P) \rightarrow CS(X^{1}\Sigma^{+}, a^{3}\Pi) + H$$
 (a)

$$\rightarrow SH(X^{2}\Pi) + C(^{3}P)$$
 (b)

presents several rearrangement channels (CS and SH products) with several electronic states in each case. There are 36 degenerate states (neglecting spin-orbit couplings) in the $CH(^2\Pi)+S(^3P)$ entrance channel. The same number of degenerate states are in the $SH(X^2\Pi) + C(^3P)$ rearrangement channel, which is only ≈ 0.08 eV below $CH(^2\Pi)+S(^3P)$. The reaction $SH(X^2\Pi) + C(^3P) \rightarrow CS(X^1\Sigma^+, a^3\Pi) + H$ has already been studied theoretically for the ground $^2A'$ state (Stoecklin et al. 1988, 1990a,b; Song et al. 2016; Voronin 2004) and for the excited $^2A''$ state (Zhang et al. 2018).

The 36 degenerate electronic states (neglecting spin-orbit couplings) involved in Eq. (1.a) consist of 6 spin states times 6 orbital states. The spin states are quartet and doublets, while the orbital states are splitted in A' and A' states, *i.e.*, symmetric or antisymmetric with respect to the inversion through the plane of the molecule. Of all these 36 states, only a doublet (i.e. 2 states) correlates to the $CS(X^1\Sigma^+)$ states, which correspond to the ground adiabatic $^2A'$ states. Reaction (1.a) towards the $X^1\Sigma^+$ is exothermic by ≈ 3.5 eV. However, the excited $CS(a^3\Pi)$ is about 3.42 eV above $CS(X^1\Sigma^+)$, and the reaction is nearly thermoneutral.

2.1. Ab initio calculations

To describe the electronic correlation along the reaction, we use here the internally contracted multi-reference configuration interaction (ic-MRCI) method (Werner & Knowles 1988a,b) including the Davidson correction (hereafter called MRCI+Q)

¹ https://cdms.astro.uni-koeln.de/

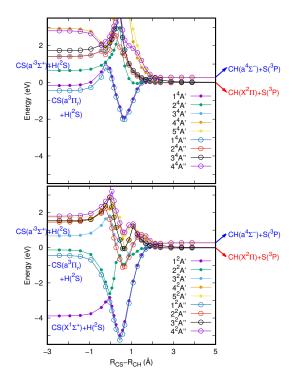


Fig. 1: CASSCF energies along the reaction coordinate defined as R_{CS} - R_{CH} distance difference, obtained for an angle γ_{SCH} = 179.9° for the doublet (bottom panel) and quartet (top panel) states, for the CH + S \rightarrow CS + H reaction. Five A' and 4 A'' electronic states are considered

(Davidson 1975) and the calculations are performed with the MOLPRO suite of programs (Werner et al. 2012). Three electronic states are calculated for each symmetry, $3^2A'$ and $3^2A''$, and the same for the quartet states.

In these calculations, the molecular orbitals are optimized using a state-averaged complete active space self-consistent field (SA-CASSCF) method, with an active space of 10 orbitals (7 and 3 of a' and a'' symmetry, respectively). Five $^{2,4}A'$ and four $^{2,4}A''$ electronic states are calculated and simultaneously optimized at CASSCF level, using a dynamical weighting factor of 10. In all these calculations the aug-cc-pVTZ (aVTZ) basis set is used (Dunning & Jr. 1989). For the ic-MRCI calculations, 6 orbitals are kept doubly occupied, giving rise to $\approx 5 \times 10^6$ (382 \times 106) contracted (uncontracted) configurations. Checks made with the aug-cc-pVQZ basis gave nearly parallel results along some of the minimum energy paths (MEPs) shown below. For this reason, we kept the aVTZ basis set to build the PES. Nevertheless, to better describe the long range part, we shall use a AV5Z basis, as discussed below.

In Fig. 1 the first 5 A' and 4 A'' states for doublet (bottom) and quartet (top) multiplicities are shown, calculated at CASSCF level. With no spin-orbit couplings, the six electronic states for each multiplicity are degenerate for long distances between $S(^3P)$ and $CH(X^2\Pi)$, and this asymptote is taken as the origin of energy. When they approach, they cross with the excited states correlating to $S(^3P)+CH(a^4\Sigma^-)$. After the crossing, there are three (two) curves for the doublet (quartet) states that become negative. For the doublets, one of these states correlates to $CS(X^1\Sigma^+)$ and two, nearly degenerate, to $CS(a^3\Pi_r)$ states.

This degeneracy is recovered in the MRCI+Q calculations shown in Fig. 2. The two degenerate states, $1^2A'$ and $1^2A''$ (and

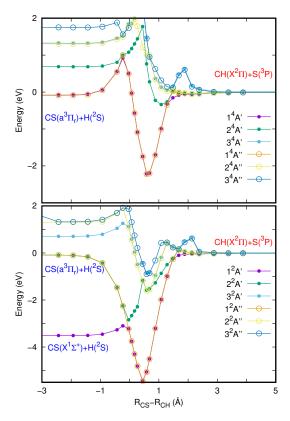


Fig. 2: MRCI+Q energies along the reaction coordinate defined as R_{CS} - R_{CH} distance difference, obtained for an angle γ_{SCH} = 179.9° for the doublet (bottom panel) and quartet (top panel) states, for the CH + S \rightarrow CS + H reaction. Three A' and three A' electronic states are considered in each case.

 $1^4A'$ and $1^4A''$ for quartets), correspond to the HCS($^2\Pi$) radical (and the excited HCS($^4\Pi$)) state, which experience Renner-Teller effects, as studied by Senekowitsch et al. (1990). In the case of doublets, the X^2A' state (of $^2\Pi$ character at collinear geometry) crosses with $2^2A'$ (of $^2\Sigma$ character at collinear geometry), which correlate with the CS($X^1\Sigma^+$) state of the products.

The crossing at collinear geometry is a conical intersection, between Σ and Π states. As long as the system bents, there are couplings and the crossing is avoided. As a consequence, the ground X^2A' state correlates to the $CS(X^1\Sigma^+)$ products, *i.e.* only these 2 doublets among the 36 states correlating to the $CH(^2\Pi)+S(^3P)$ reactants. Therefore, only the ground electronic state is needed to describe the reaction 1. The energy difference between the $CH(^2\Pi)+S(^3P)$ and $CS(X^1\Sigma^+)+H$, at their corresponding equilibrium geometries is $D_e=3.52$ eV, and $D_0=3.62$ eV when including zero-point energy (using the fit described below). Since there is no direct measurements for this reaction, the experimental exothermicity is estimated from the dissociation energies $D_0=D_0^{CH}-D_0^{CS}=3.89$ eV, about a 10% higher than the present results using the values reported by Huber & Herzberg (1979).

2.2. Long range interaction

MRCI calculations are not size consistent and the Davidson correction (+Q) is not adequate to describe close lying electronic states. Therefore MRCI+Q method introduces inaccuracies in the long range region, which need to be described accurately to

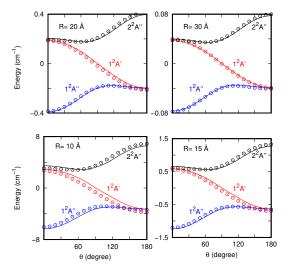


Fig. 3: Points are the CASSCF(aV5Z) energies (in cm⁻¹) as a function of the Jacobi angle θ (defined in the text) for r_{CH} = 1.1199Å and R= 10, 15, 20 and 30Å, as indicated in each panel, for the 1²A'', 1²A' and 2²A'' states. Lines correspond to the long range analytical fit of Eq. (2), taken from (Zeimen et al. 2003).

obtain good rate constants at low temperatures. Coupled Cluster methods are size consistent and are typically considered as a holy grail to describe long range interactions, but in the presence of two open shell reactants, is not expected to yield good accuracy either.

As an alternative, here we use the CASSCF method with a larger aV5Z basis set (Dunning & Jr. 1989). Several points have been calculated in Jacobi coordinates, for $CH(r_{CH}) = 1.1199$ Å and R = 10-50 Å where R is the distance of CH centerof-mass and the S atom, as a function of the angle θ , with $\cos \theta = \mathbf{R} \cdot \mathbf{r}_{CH}/Rr_{CH}$. At long distances, the system behaves as dipole-quadrupole interaction, with the dipole of CH interacting with the quadrupole of a P sulphur atom, whose analytical form is (Zeimen et al. 2003)

$$V_{LR}(R,\theta) = M_{QD}(\theta) \frac{Q_A d_B}{R^4} + M_{QQ}(\theta) \frac{Q_A Q_B}{R^5}, \tag{2}$$

with $M_{QD}(\theta)$ and $M_{QQ}(\theta)$ being 3×3 matrices, depending on Legendre polynomials (Zeimen et al. 2003). The eigenvalues of this matrix properly describe the angular dependence of the adiabatic states. Thus, only 2 effective parameters are needed to fit the *ab initio* points, $Q_A d_B = 0.293$ hartree Å⁻⁴ and $Q_A Q_B = 0.092$ hartree Å⁻⁵. Two families of three states are considered, separately, $1^2A''$, $1^2A'$, $2^2A''$ and $2^2A'$, $3^2A'$, corresponding to the two Π states of CH interacting with the 3 P states of sulphur. The excellent agreement between calculated and fitted analytical expressions, as shown in Fig. 3, demonstrates the adequacy of the analytical fit in the asymptotic region.

2.3. Analytical fit of the ground state

The analytical representation of the potential energy surface of the ground $1^2A'$ electronic state is described by two terms

$$V(r_{CH}, r_{CS}, r_{SH}) = E_g^{FF}(r_{CH}, r_{CS}, r_{SH}) + V^{3B}(r_{CH}, r_{CS}, r_{SH}), \quad (3)$$

where V^{3B} is the three-body term added to the zero order description provided by the lowest root, $E_g^{FF}(r_{CH},r_{CS},r_{SH})$, of the

3×3 reactive force-field matrix defined as (Zanchet et al. 2018; Roncero et al. 2018; Goicoechea et al. 2021)

$$H^{FF} = \begin{pmatrix} V_{CH} + W_{CS}^1 + W_{SH}^1 + V_{LR} & V_{12} & V_{13} \\ V_{12} & V_{CS} + W_{CH}^2 + W_{SH}^2 & V_{23} \\ V_{13} & V_{23} & V_{SH} + W_{CH}^3 + W_{CS}^3 \end{pmatrix}. \quad (4)$$

The diagonal terms describe each of the rearrangement channels, in which $V_{CH}(r_{CH})$, $V_{CS}(r_{CS})$ and $V_{SH}(r_{SH})$, are fitted using the diatomic terms of Aguado & Paniagua (1992). In the reactants channel 1, the long-range term given by Eq. 2 is included. W_{AB} are Morse potentials whose parameters are determined to describe each channel independently. Finally, the non-diagonal terms V_{ij} essentially are build as Gaussian functions $exp(-\alpha(H_{ii}^{FF}-H_{jj}^{FF})^2)$ depending on the energy difference between the diagonal terms of the corresponding force-field matrix. The parameter α is determined to fit the transition between rearrangements.

The three-body term, V^{3B} in Eq. (3), is described with the method of Aguado & Paniagua (1992) using a modification of the program GFIT3C (Aguado et al. 1998). In the fit, about 7500 *ab initio* points, calculated at MRCI+Q level, have been included. These points are mainly composed by a grid of 22 points for $0.6 \le r_{CH} \le 8$ Å, 27 points for $1 \le r_{CS} \le 8$ Å, and 19 points in the θ_{HCS} angle, in interval of 10° . The points have been weighted, with a weight of 1, for those with energy up to 1 eV, from the entrance CH+S channel at 50 Å, and with a Gaussian function for higher energies, and considering a minimum weight of 10^{-4} . The final fit uses polynomials up to order 10, with an overall root-mean-square error of 0.07 eV.

The main features of the potential fit is shown in Fig. 4, where the contour plots for the reactants (bottom panel, for R_{CH} =1.1199 Å) and products (top panel, for R_{CS} =1.568 Å, and shifted by 3.526 eV, the exoergicity of the reaction) are shown. The CH+S reactant channel (bottom panel) is attractive for R_{CS} < 7 Å, leading to the products channel at R_{CS} ≈ 1.5 Å, with an energy of -5.5 eV. These energies correspond to the CS-H well in products channel, which is about 2 eV below the CS+H products, shown in the top panel of Fig. 4, shifted 3.526 eV to show the details. At R_{CH} ≈ 2Å, there is a barrier which arises from the curve crossing discussed above.

2.4. Quasi-Classical versus Quantum wave packet dynamics in the 1^2A^\prime state

To check the validity of the quasi-classical method, we first compare quantum and quasi-classical trajectory (QCT) calculations for total angular momentum J=0. The quantum wave packet (WP) calculations are performed with the MADWAVE3 code (Zanchet et al. 2009) and the parameters used are listed in Table 1. The WP method is considered numerically exact, but it is very demanding computationally. The QCT calculations are performed with the MDwQT code (Sanz-Sanz et al. 2015; Zanchet et al. 2016; Ocaña et al. 2017). Initial conditions are sampled with the usual Monte Carlo method (Karplus et al. 1965). In this first set of calculations CH is in its ground vibrational (v) and rotational state, (v,j)=(0,0), and the initial internuclear distance and velocity distributions are obtained with the adiabatic switching method (Grozdanov & Solov'ev 1982; Qu & Bowman 2016; Nagy & Lendvay 2017). An impact parameter b = 0 is considered, that corresponds to J=0. The initial distance between sulfur and the CH center of mass is set to 50 Bohr, and the trajectories are stopped when any internuclear distance is longer than 60 Bohr. For each energy $N_{tot} = 10^4$ trajectories are run to

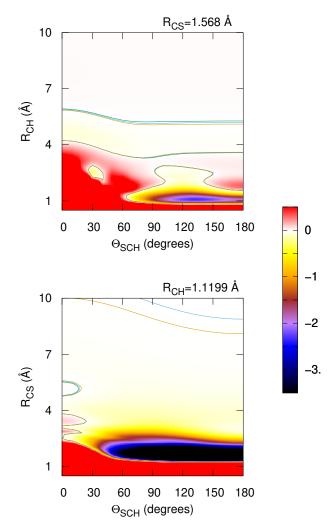


Fig. 4: Contour plots of the analytical potential energy surfaces fitted to *ab initio* points, corresponding to the reactant channel for R_{CH} =1.1199 Å(bottom panel) and to the products channel for R_{CS} =1.568 Å, . Energies are in eV, and for the products the energies are shifted 3.526 eV, so that its zero of energy corresponds to the $CS(r_{eq})$ at an infinite distance from H. The contours correspond to 0 and \pm 1 meV, to show the dependence of the potential at long distances. The units of the color box is in eV.

calculate the reaction probability as $P_R(E) = N_r/N_{tot}$, where N_r are the number of reactive trajectories.

The WP and QCT reactions probabilities are compared in Fig. 5, and the two show methods show a very similar behavior: a reaction probability slightly larger than 0.9 at energies below 0.01 eV, decreasing as a function of collision energy, down to a probability lower than 0.2 at 1 eV. In the two cases there are oscillations, which do not match perfectly but that show similar envelopes. Since these oscillations are expected to wash out when considering the partial wave summation over total angular momentum, *J*, we consider this agreement as satisfactory. This leads us to conclude, that QCT method is sufficiently accurate to determine the reaction rate constant, as described below.

The reaction rate constant for CH(ν =0 and 1) in the $1^2A'$ electronic state is evaluated according to

$$K_{\nu}^{1^2A'}(T) = \sqrt{\frac{8k_BT}{\pi\mu}}\pi b_{max}^2(T)P_r(T),$$
 (5)

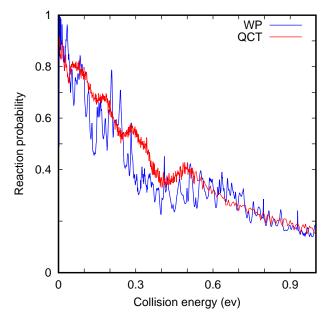


Fig. 5: CH+S \rightarrow CS + H reaction probabilities versus collision energy for J=0 in the 1 $^2A'$ electronic state using quantum wave packet (WP) and quasi-classical trajectory (QCT) methods.

Table 1: Parameters used in the wave packet calculations in reactant Jacobi coordinates: $r_{min} \leq r \leq r_{max}$ is the CH internuclear distance, $R_{min} \leq R \leq R_{max}$ is the distance between CH center-of-mass and the sulphur atom, $0 \leq \gamma \leq \pi$ is the angle between ${\bf r}$ and ${\bf R}$ vectors. The initial wave packet is described in R by a Gaussian centered at $R=R_0$, and at a translational energy of $E=E_0$, and width ΔE . The total reaction probability is obtained by analyzing the total flux at $r=r_{\infty}$.

$r_{min}, r_{max} = 0.1, 17 \text{ Å}$	$N_r = 420$
$r_{abs} = 5 \text{ Å}$	
$R_{min}, R_{max} = 0.001, 17.5\text{Å}$	$N_R = 840$
$R_{abs} = 10.5 \text{ Å}$	·
$N_{\gamma} = 168$	$ in [0, \pi] $
$R_0 = 10 \text{ Å}$	$E_0, \Delta E = 0.35, 0.2 \text{ eV}$
$r_{\infty} = 4 \text{ Å}$	

where $b_{max}(T)$ and $P_r(T)$ are the maximum impact parameter and reaction probability at constant temperature, respectively. In this case, about 10^5 trajectories are run for each temperature, the same for translation and rotation degrees of freedom, fixing the vibrational state of CH to v=0 or 1.

2.5. Thermal rate

Considering that only the double degenerate $1^2A'$ electronic state reacts to form $CS(X^1\Sigma^+)$, the electronic partition function has to be considered. Neglecting the spin-orbit splitting, the electronic partition function would be 2/36, *i.e.*, the thermal rate constant is about 1/18 the reaction rate, $K^{1^2A'}$, associated to the $1^2A'$ state. Including the spin-orbit splitting of $S(^3P_{J_S})$ sulphur atom, and assuming that only the lowest two spin-orbit react (having an individual rate constant equal to $K^{1^2A'}$), the vibrational selected

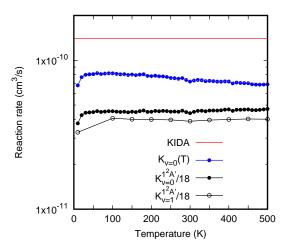


Fig. 6: Vibrational-selected rate constant for the CH($X^2\Pi$,v=0)+ S(3P) \rightarrow CS($X^1\Sigma$) + H reaction, obtained here according to Eq. (6).

thermal rate constant is given by

$$K_{\nu}(T) = \frac{2K_{\nu}^{1^2A'}(T)}{4\left[5 + 3exp(-539.83/T) + exp(-825.34/T)\right]},\tag{6}$$

and it is shown in Fig. 6. In this figure the red line corresponds to the rate constant $(1.4 \times 10^{-10}~{\rm cm^3 s^{-1}})$ obtained from the KIDA data base, as obtained with a classical capture model (Vidal et al. 2017), using analytical formulas (Georgievskii & Klippenstein 2005; Woon & Herbst 2009) with dipole moments and polarizabilities taken from the literature or calculated using Density Functional theory.

The $K_{\nu=0}^{1^2A'}(T)/18$ rate constant at 10 K is about 4×10^{-11} cm³/s, increasing to a nearly constant value of $\approx 5.5 \times 10^{-11}$ cm³/s at temperatures above 100 K. This is a factor between 2 and 3 lower than the value obtained with the capture model (Vidal et al. 2017).

When including the spin-orbit splitting, the rate $K_{\nu=0}(T)$ is larger at 10 K, simply because the populations of the excited sulphur spin-orbit states, $J_S=1$ and 0, are negligible. As temperature increases, their populations increase, leading to a reduction of the rate constant $K_{\nu=0}(T)$, which decreases tending to $K^{1^2A'}(T)/18$ at high temperature. The rate with spin-orbit splittings, $K_{\nu=0}(T)$, is only a factor $\approx 1/2$ smaller than that of KIDA at 10 K, and is considered the most accurate obtained here. The $K_{\nu=0}(T)$ rate constant has been fitted and the parameters are listed in Table 2.

In Fig. 6, $K_{v=1}^{1^2A'}(T)/18$ is also shown. Its contribution at low temperatures is small, because the vibration energy of CH(v=1) is about 0.337 eV higher than v=0, *i.e.* 3916 K. Therefore, $K_{v=0}(T)$ is a good approximation to the thermal rate constant, which includes the spin-orbit splitting.

3. C₂+S reaction

The reaction

$$C_2(X^1\Sigma_{\sigma}^+) + S(^3P) \to CS(X^1\Sigma^+) + C(^3P)$$
 (7)

is exothermic by $\sim 1 \,\text{eV}$ (Visser et al. 2019; Reddy et al. 2003). Due to the open shell nature of the involved atoms $[S(^3P)]$ and $C(^3P)$, reactants collision and product formation can

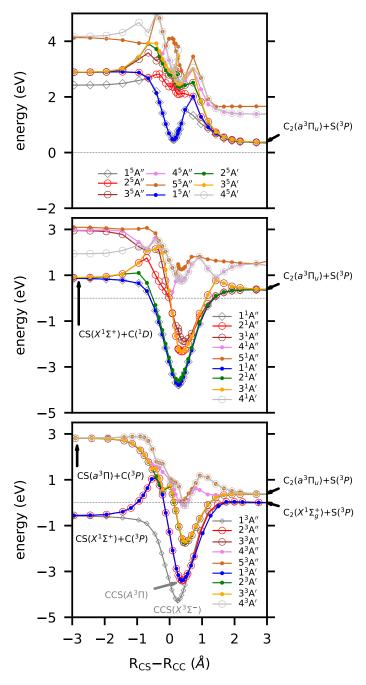


Fig. 7: CASSCF/aVTZ optimized reaction paths for the conversion between C₂+S and CS+C which occur on several potential energy surfaces of CCS. The reaction coordinate is defined as $R_{\rm CS}-R_{\rm CC}$, while the valence angle, $\gamma_{\rm CCS}$, was held fixed at 179.9° in the geometry optimizations. Five A'' and four A' electronic states of CCS were considered for each multiplicity: triplet (bottom panel), singlet (middle panel) and quintet (top panel).

take place adiabatically on three triplet CCS potential energy surfaces $(2^3A''+1^3A')$; see, *e.g.*, Figures 7 and 8. To the best of our knowledge, no dedicated theoretical studies are yet available on this reaction. Vidal et al. (2017) reported a theoretical upper limit for its rate coefficient $(k \sim 2 \times 10^{-10} \, \text{cm}^3 \, \text{molecule}^{-1} \, \text{s}^{-1}$ at $10 \, \text{K})$ using classical capture rate theory. From an experimental viewpoint, presently available techniques for the production of reactant dicarbon often generate a mixture of both $C_2(X^1\Sigma_g^+)$ and $C_2(a^3\Pi_u)$ (Gu et al. 2006; Páramo et al. 2008) (recall that

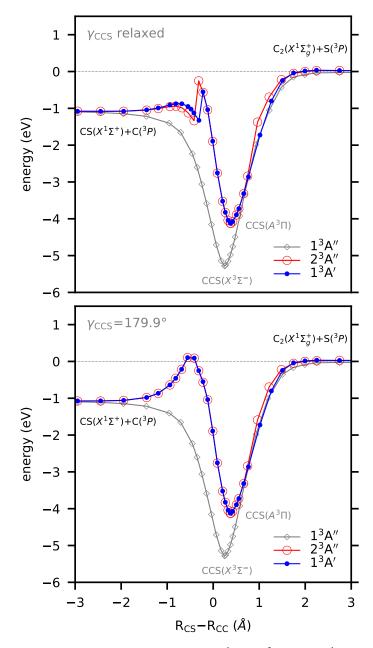


Fig. 8: Optimized reaction paths for $C_2(X^1\Sigma_g^+)+S(^3P)\to CS(X^1\Sigma^+)+C(^3P)$ as obtained from MRCI+Q/aVQZ//CASSCF/aVQZ calculations. The reaction coordinate is defined as $R_{\rm CS}-R_{\rm CC}$. In the bottom panel, the valence angle, $\gamma_{\rm CCS}$, was held fixed at 179.9° in the geometry optimizations, while, in the top panel, it has been freely optimized along with $R_{\rm CS}$ or $R_{\rm CC}$ bond distances. Two $^3A''$ and one $^3A'$ triplet electronic states of CCS were considered in each case.

this electronically excited state lies only $\sim 716\,\mathrm{cm^{-1}}$ above the ground X form) which, together with the expected high reactivity of C and S atoms, make the laboratory characterization of this specific reaction (7) extremely cumbersome.

3.1. Ab initio calculations

The methodology employed to obtain optimized energy paths for the $C_2+S\rightarrow CS+C$ reaction closely resembles the one utilized for the CH+S system. Preliminary PES explorations and geometry optimizations were all performed at the SA-CASSCF level of theory, followed by single-point MRCI+Q calculations.

The CASSCF active space involves a total of 14 correlated electrons in 12 active orbitals (9a'+3a''). For each multiplicity considered (triplet, singlet and quintet), five A'' and four A' electronic states were simultaneously treated in the SA-CASSCF wave functions. The aVXZ (X = T, Q) basis sets of Dunning and co-workers (Dunning 1989; Kendall et al. 1992) were employed throughout, with the calculations done with MOLPRO.

Our calculated CASSCF/aVTZ optimized path for reaction (7) is shown at the bottom panel of Figure 7. As seen, the $C_2(X^1\Sigma_g^+)+S(^3P)$ reactants collision involves only triplet CCS PESs and can happen on two $^3A''$ and one $^3A'$ electronic states. Proceeding through the ground-state PES of CCS($1^3A''$), reaction (7) does not encounter any activation barriers for collinear atom-diatom approaches, being exothermic by $\sim 0.6\,\mathrm{eV}$ at CASSCF/aVTZ level. Note that this process occurs via the formation of a strongly-bound intermediate complex corresponding to the linear global minimum of CCS, ℓ -CCS($X^3\Sigma^-$) (Saito et al. 1987); from this structure, the ground-state CS($X^1\Sigma^+$) + C(X^3E^-) products can be directly accessed, without an exit barrier.

A close look at Figure 7 (bottom panel) also reveals that the excited $2^3A''$ and $1^3A'$ electronic states are degenerate along $C_{\infty \nu}$ atom-diatom collisions. These PESs form the Renner-Teller components of the strongly-bound ℓ -CCS($A^3\Pi$) complex, showing a conical intersection with ℓ -CCS($X^3\Sigma^-$) at $R_{CS} - R_{CC} \approx$ +0.5 Å (Riaplov et al. 2003; Tarroni et al. 2007). Differently from the ground $1^3A''$ state, the conversion from reactants to products as proceeding adiabatically through the $2^3A''$ and $1^3A'$ PESs entails a large activation barrier ($\approx 1 \text{ eV}$ at CASSCF/aVTZ level) which is located at $R_{\rm CS} - R_{\rm CC} \approx -0.5\,\text{Å}$; see Figure 7. As shown, this region of the nuclear configuration space is extremely congested by the existence of several low-lying excited triplet states correlating with $C_2(a^3\Pi_u) + S(^3P)$. Note that the $C_2(a^3\Pi_u) + S(^3P)$ reactants can approach each other in six triplet $(3^3A''+3^3A')$, six singlet $(3^1A''+3^1\hat{A}')$ and six quintet $(3^5A''+3^5A')$ electronic states. For completeness, their corresponding optimized reaction paths towards CS+C formation are also plotted in Figure 7; see bottom, middle and top panels therein. Accordingly, when proceeding adiabatically, the reactions involving $C_2(a^3\Pi_u) + S(^3P)$ are all endothermic, leading ultimately to excited-state CS+C products. So, they are expected to be highly inefficient at the low temperature regimes here envisaged (unless non-adiabatic transitions play a role) and, for this reason, will not be considered further in this work.

Keeping now our focus on the target $C_2(X^1\Sigma_{\sigma}^+)$ + $S(^{3}P) \rightarrow CS(X^{1}\Sigma^{+}) + C(^{3}P)$ process [Reaction (7)] and to better estimate its overall attributes, we have performed MRCI+Q/aVQZ//CASSCF/aVQZ calculations along the underlying reaction paths on both $1^3A''$, $2^3A''$ and $1^3A'$ electronic states. The results are plotted in Figure 8. Accordingly, at this level of theory, our best estimate for the exothermicity of reaction (7) is 1.05 eV (without zero-point energy), a value that matches nearly perfectly the corresponding experimental estimate of 1.04 eV (Visser et al. 2019; Reddy et al. 2003). The stabilization energies of the ℓ -CCS($X^3\Sigma^-$) and ℓ - $CCS(A^3\Pi)$ complexes are herein predicted to be -5.3 and -4.2 eV, respectively, relative to the $C_2(X^1\Sigma_g^+) + S(^3P)$ reactant channel. Most notably, Figure 8 (bottom panel) shows that, at MRCI+Q/aVQZ//CASSCF/aVQZ level, the predicted activation barriers along linear $C_{\infty \nu}$ paths for the $2^3A''$ and $1^3A'$ states are largely reduced with respect to CASSCF/aVTZ values (Figure 7; bottom panel), going from ≈ 1 to less than 0.1 eV. Indeed, by allowing the valence C-C-S angle (γ_{CCS}) to also be freely optimized in the MRCI+Q/aVQZ//CASSCF/aVQZ calculations,

Figure 8 (top panel) unequivocally pinpoints that such barriers actually become submerged, thence lying below the corresponding $C_2(X^1\Sigma_g^+)+S(^3P)$ reactant channel; note therein the existence of small discontinuities on the *ab initio* curves which are associated with abrupt changes in γ_{CCS} near the top of these barriers. This clearly indicates that all such PESs ($1^3A''$, $2^3A''$ and $1^3A'$) contribute to the overall dynamics/kinetics of reaction (7), even at low temperatures. In the following, we describe the methodology employed to obtain rate coefficients for this target reaction.

3.2. Long range interactions

Restricting the calculations to the equilibrium distance of $C_2(^1\Sigma_g^+)$, allow us to consider $C_2(^1\Sigma_g^+)$ and $C_2(^3\Pi)$ separately. Under this approximation, the situation simplifies to a closed shell diatom plus an open shell atom for the two asymptotes: C_2+S and CS+C. For both cases let us adopt the Jacobi coordinate system and expansion in terms of orthogonal functions as defined eg. in Flower & Launay (1977); Dubernet & Hutson (1994):

$$V(R, \theta, \phi, \theta_a, \phi_a) = \sum_{\lambda \lambda, \mu} V_{\lambda \lambda_a \mu}(R) C_{\lambda \mu}(\theta, \phi) C_{\lambda_a, -\mu}(\theta_a \phi_a)$$
 (8)

where $C_{\lambda\mu}(\theta,\phi)=\left(\frac{4\pi}{2\lambda+1}\right)^{1/2}Y_{\lambda\mu}(\theta,\phi)$ are spherical harmonics in Racah normalization. The θ,ϕ angles correspond to the orientation of diatomic molecules with respect to vector connecting the center-of mass of the diatomic molecule with the atom in a Jacobi frame, while θ_a , ϕ_a angles to the orientation of doubly occupied p orbital of S and C atom, respectively. The R is the distance between the COM of diatom and atom. For both systems in C_s symmetry the solution of electronic Schrödinger equation is hard, since one cannot use single-reference methods since two solutions will always belong to the same irreducible representation, and are nearly degenerate. The situation is simpler in case of symmetric configurations: $C_{\infty\nu}$ (linear) - for both systems, and $C_{2\nu}$ (T-shaped) for C_2+S . For these cases atom+diatom states belong to distinct irreducible representations: for linear geometry Π and Σ^- states, while for $C_{2\nu}$ these symmetries are B_1 , B_2 and A_2 . For these particular configurations of the CCS system one can use single-reference gold-standard CCSD(T) method for calculations of interaction energy in each symmetry (Atahan et al. 2006; Alexander 1998; Klos et al. 2004).

Using linear and T-shape geometries we have calculated UCCSD(T) interaction energies in the range of 6-30 Å and converted it to $V_{\lambda\lambda,\mu}(R)$ potentials using the following formula for C₂+S

$$V_{000} = (2V_{\Pi} + V_{\Sigma} + 2V_{B_1} + 2V_{B_2} + 2V_{A_2})/9$$
 (9)

$$V_{020} = -2(V_{\Pi} - V_{\Sigma} + V_{B_1} + V_{B_2} - 2V_{A_2})/9$$
 (10)

$$V_{200} = 2(2V_{\Pi} + V_{\Sigma} - 2V_{B_1} - V_{B_2} - V_{A_2})/9$$
 (11)

$$V_{220} = -2(2V_{\Pi} - 2V_{\Sigma} - V_{B_1} - V_{B_2} + 2V_{A_2})/9$$
 (12)

and CS+C

$$V_{000} = (2V_{\Pi,0} + V_{\Sigma,0} + 2V_{\Pi,180} + V_{\Sigma,180})/6$$
 (13)

$$V_{100} = (2V_{\Pi,0} + V_{\Sigma,0} - (2V_{\Pi,180} + V_{\Sigma,180}))/6$$
 (14)

$$V_{020} = (V_{\Sigma,0} - V_{\Pi,0} + V_{\Sigma,180} - V_{\Pi,180})/3 \tag{15}$$

$$V_{120} = (V_{\Sigma,0} - V_{\Pi,0} - (V_{\Sigma,180} - V_{\Pi,180}))/3$$
 (16)

where in the latter equation $V_{\Pi,0}/V_{\Sigma,0}$ denote potential for appropriate symmetry in C-S-C configuration and $V_{\Pi,180}/V_{\Sigma,180}$ in

C-C-S alignment. The above equations can be obtained by calculating Eq. 8 for θ , ϕ , θ_a , ϕ_a corresponding to symmetric configurations (Flower & Launay 1977).

Then, the $V_{\lambda\lambda_r\mu}(R)$ potentials were carefully fitted to analytical form to get inverse power expansion form. It is important to realize, that collision-induced rotations of CS molecules are driven directly by V_{100} and V_{120} terms, while for C_2 molecules colliding with atoms such terms are V_{200} and V_{220} . When the atoms are assumed to be spherically symmetric, the terms V_{120} and V_{220} can be ignored. Thus, from now on we will skip the dependence on θ_a , ϕ_a in the Eq. 8. Thus our model of the potential used for the statistical method includes only isotropic term V_{000} and leading anisotropies V_{100} and V_{200} which were fitted to analytical forms of van der Waals expansion: $\sum_{i=0}^{3} C_{6+i} R^{-(6+i)}$ for V_{000} and V_{200} , and $\sum_{i=0}^{3} C_{7+i} R^{-(7+i)}$ for V_{100} . These potentials can be viewed as averaged over all orientations of P-state atoms. Moreover, for the leading coefficients we also performed similar calculations using open-shell Symmetry Adapted Perturbation theory (Hapka et al. 2012) and confirmed the values for the leading coefficients C_6 and C_7 of the reactants and products (they agreed to within 10%).

The final analytical form of the potential used for C_2+S reads (in atomic units of distance and energy)

$$V(R,\theta) = AR^{-6} + BR^{-8} + CR^{-10}$$

$$+ \frac{1}{2} (3\cos^2(\theta) - 1)(DR^{-6} + ER^{-8} + FR^{-10})$$
(17)

with A=-125.8 , B=-9.444 \times 10³,C=1.743 \times 10⁵, D=-13.66 , E=-2.848 \times 10³ and F=-1.929 \times 10⁵ while for CS+C

$$V(R,\theta) = AR^{-6} + BR^{-8} + CR^{-10}$$

$$+ DR^{-12} + \frac{\cos(\theta)}{R^{-7}} (E + FR^{-2} + GR^{-4} + HR^{-6})$$
(18)

with A= -147.5, B=-207.3, C=-3.834 \times 10⁶, D=-2.805 \times 10⁸, E=-487.3, F=-4.309 \times 10³, G=-2.394 \times 10⁷ and H=-1.997 \times 10⁹

Table 2: Parameters used to fit the total reaction rates calculated for CH+S and C_2 + S, according to the expression $K(T) = A(T/300)^B e^{-C/T}$

reaction	A (cm^3/s)	В	C(K)
CH + S	7.52×10^{-11}	-0.117	5.42
$C_2 + S$	5.08×10^{-10}	0.121	2.70

3.3. Rate constant calculations

Due to the deep well appearing for the three lowest adiabatic states of C_2+S reaction, and the large masses of the three atoms involved, this system has a high density of resonances near the thresholds. Therefore, this reaction is expected to be governed by a statistical mechanism. In this work we shall use the Adiabatic Statistical (AS) method (Quack & Troe 1974), using the AZTICC code recently implemented (Gómez-Carrasco et al. 2022). Here, we shall use the rigid rotor approach, similar to the method already used to treat several reactions and inelastic processes (Konings et al. 2021). We consider the experimental exoergic values of $D_0 = D_0^{C_2} - D_0^{CS} = 1.14$ eV (Huber & Herzberg 1979), which already includes the vibrational zero-point energy (ZPE) of reactants and products. This exothermicity is very close

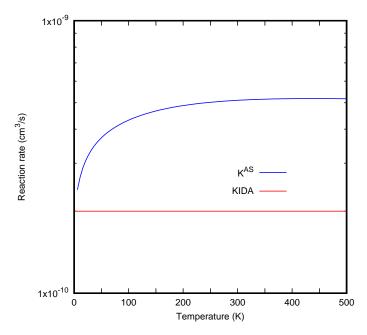


Fig. 9: Reactive rate constant for the $C_2+S \to CS + S$ collisions obtained with the present AS method and compared to that available in the KIDA data base from Vidal et al. (2017)

to that shown in the *ab initio* calculations, of ≈ 1 . eV in Fig. 8, which does not include ZPE.

In the rigid rotor approach, the diatomic distances for the diatomic molecules are frozen to their equilibrium values, r_e = 1.2425 and 1.568 Å for C_2 and CS, respectively. Since C_2 is homonuclear, the even and odd rotational channels are not coupled, and are treated independently. The large exothermicity requires the inclusion of vibrational levels for the CS products, up to v=15, to describe adequately the products density of states. To this end, the adiabatic potentials are generated for each final ν , independently, using the rigid rotor approximation at r_{eq} with the same long-range potential but shifting the energy using the anharmonic vibration constants, $\omega_e = 0.15933$ eV $\omega_e \chi_e = 0.801$ meV from Herzberg (1950).

All product ro-vibrational levels are then considered to obtain the square of the S-matrix at each total angular momentum J (see Ref.Gómez-Carrasco et al. (2022) for more details). The calculations are done using a body-fixed frame, in which the z-axis is parallel to the Jacobi vector \mathbf{R} , joining the diatomic center-of-mass to the atom, and the three atoms are considered in the body-fixed xz-plane. In the present calculations, a maximum rotational quantum number $j_{max} = 200$ and 250 have been considered for C_2 and CS, and a maximum helicity quantum number of $\Omega_{max} = 15$. The individual state-to-state reactive cross sections are obtained performing the summation over all J in the partial wave expression up to $J_{max} = 200$.

Finally, integrating over the translational energy according to a Boltzmann energy distribution, and summing over all accessible states, the thermal rate constants, $K_{\alpha}(T)$, are obtained, with $\alpha = 1^3 A''$, $1^3 A'$ and $1^3 A'$. The $2^3 A''$ and $1^3 A'$ state present a submerged barrier which could reduce the reactivity, but here we consider that the three α electronic states have the same reactive rate constant. For this reason, when the spin-orbit splitting of $S(^3P_J)$ is included, the final thermal rate constant averaging over the spin-orbit states, $K^{AS}(T)$, is equal to $K_{\alpha}(T)$, shown in Fig. 9, whose parameters are fitted and listed in Table 2.

The $C_2+S \rightarrow CS+S$ available in KIDA data base² is that of Vidal et al. (2017) obtained by a capture method, which corresponds to a value of $K^C(T)=2$ 10^{-10} cm³/s, independent of temperature, and was calculated using a capture method, *i.e.* assuming that the reaction is exothermic, but without considering the deep well described in this work. Such approach neglects the possibility that the C_2S complex formed under the statistical assumption can exit back to C_2+S products. This probability is small because it is proportional to the density of states in each channel, and this density is much lower in the C_2+S due to the exothermicity, the homonuclear symmetry and the larger rotational constant.

4. Discussion

In this section we evaluate the impact of the new reaction rates in our understanding of interstellar chemistry. This is not straightforward since the formation and destruction routes of the different species depend on the local physical and chemical conditions as well as the chemical time. Therefore, we need to consider different environments to be able to have a comprehensive view of the impact of the new reactions rates on astrochemical calculations, and in particular in our ability to reproduce the abundance of CS.

We performed chemical calculations using Nautilus 1.1 (Ruaud et al. 2016), a three-phase model, in which gas, grain surface and grain mantle phases, and their interactions, are considered. We used the code upgraded as described by Wakelam et al. (2021) with the chemical network of KIDA² that has been modified to account for the reaction rates estimated by Fuente et al. (2016), Fuente et al. (2019), and this paper (reaction rates in Table 2). In Nautilus, desorption into the gas phase is only allowed for the surface species, considering both thermal and non-thermal mechanisms. In the regions where the temperature of grain particles is below the sublimation temperature, nonthermal desorption processes become important to calculate the number of molecules in gas phase. The latter include desorption induced by cosmic rays (Hasegawa & Herbst 1993), direct (UV field) and indirect (secondary UV field induced by the cosmic-ray flux) photo-desorption, and reactive chemical desorption (Garrod et al. 2007; Minissale et al. 2016). In the following calculations, we use the prescription proposed by Minissale et al. (2016) for ice coated grains to calculate the reactive chemical desorption. The physical and chemical conditions associated with these three simulations are detailed below:

- TMC 1: This case represents the physical and chemical conditions prevailing in molecular cloud complexes where low-mass stars are formed. The physical properties of these regions are typically described with moderate number densities of atomic hydrogen nuclei $n_{\rm H}=3\times10^4~{\rm cm}^{-3}$, cold gas and dust temperatures $T=10~{\rm K}$, a moderate visual extinction $A_V=20~{\rm mag}$, a cosmic-ray H_2 ionization rate of $\zeta_{\rm H_2}=10^{-16}~{\rm s}^{-1}$ (Fuente et al. 2019, 2023), and an intensity of the far-ultraviolet field (FUV) equal to $\chi=5$ in Draine units. We assume that sulphur is depleted by a factor of 20 relative to cosmic abundance as derived by Fuente et al. (2019) and Fuente et al. (2023) in Taurus and Perseus.
- Hot core: This case represents the physical and chemical conditions in the warm interior of young protostars where the gas and dust temperature is >100 K and the icy grains mantles are sublimated. Typical physical conditions in these regions are: $n_H = 3 \times 10^6$ cm⁻³, $T_k = 200$ K, $A_V = 20$ mag, $\zeta_{H_2} = 10^6$ cm⁻³, $T_k = 10^6$ c

² https://kida.astrochem-tools.org/

Table 3: Model predictions using the old and new reaction rate coefficients

Molecule	Age (Myr)	TMC1-old	TMC1-new	HC-old	HC-new	PDR-old	PDR-new
CS	0.1	1.92×10^{-8}	1.61×10^{-8}	6.33×10^{-11}	6.13×10^{-11}		2.88×10^{-9}
	1.0	6.47×10^{-8}	6.47×10^{-8}	2.04×10^{-12}	1.66×10^{-12}	2.89×10^{-9}	3.06×10^{-9}
SO	0.1	1.08×10^{-7}	4.70×10^{-8}	6.36×10^{-7}	6.28×10^{-7}	1.70×10^{-9}	1.70×10^{-9}
	1.0	1.70×10^{-9}	1.67×10^{-9}	4.28×10^{-7}	3.50×10^{-7}	1.82×10^{-9}	1.82×10^{-9}
SO_2	0.1	7.68×10^{-9}	1.41×10^{-8}	1.32×10^{-7}	1.56×10^{-7}	9.99×10^{-14}	1.33×10^{-13}
	1.0	4.28×10^{-11}	2.20×10^{-10}	3.71×10^{-7}	4.49×10^{-7}	1.06×10^{-13}	1.43×10^{-13}

Table 4: Chemical abundances in TMC 1 (CP)

Species	Observed		Model (0.1 Myr)	Model (1 Myr)
$\overline{H_2}$	0.5			
CS	$6.5 \times 10^{-9(1)}$	$6.4 \times 10^{-9(2)}$	1.6×10^{-8}	6.5×10^{-8}
CO	$4.8 \times 10^{-5(1)}$	$4.2 \times 10^{-5(2)}$	1.0×10^{-4}	6.8×10^{-6}
HCO^{+}	$5.0 \times 10^{-9(1)}$	$8.4 \times 10^{-9(2)}$	1.0×10^{-8}	2.0×10^{-9}
HCS ⁺	$1.1 \times 10^{-10(*)}$	$7.0 \times 10^{-11(1)}$	2.3×10^{-11}	1.4×10^{-10}
HCN	$4.8 \times 10^{-8(*)}$	$3.5 \times 10^{-8(2)}$	5.0×10^{-8}	2.1×10^{-7}
SO	$9.0 \times 10^{-10(1)}$	$5.3 \times 10^{-10(2)}$	4.7×10^{-8}	1.7×10^{-9}
OCS	$1.2 \times 10^{-10(2)}$		3.2×10^{-9}	4.5×10^{-9}
H_2S	$8.0 \times 10^{-10(2)}$	$1.1 \times 10^{-9(3)}$	1.4×10^{-9}	1.3×10^{-8}
H_2CS	$1.1 \times 10^{-9(4)}$		2.1×10^{-9}	6.7×10^{-8}
C_2S	$2.8 \times 10^{-9(4)}$		2.6×10^{-10}	9.4×10^{-9}
C_3S	$3.8 \times 10^{-10(4)}$		3.9×10^{-10}	3.3×10^{-9}
HCSCN	$8.9 \times 10^{-12(5)}$			
HCSCCH	$2.2 \times 10^{-12(5)}$			
NCS	$2.2 \times 10^{-11(5)}$			
HCCS	$1.9 \times 10^{-11(5)}$		1.0×10^{-11}	1.1×10^{-8}
H_2CCS	$2.2 \times 10^{-11(5)}$		2.1×10^{-11}	4.7×10^{-11}
H_2CCCS	$1.0 \times 10^{-11(5)}$			
C_4S	$1.0 \times 10^{-12(5)}$		6.2×10^{-12}	3.1×10^{-10}
C_5S	$1.4 \times 10^{-12(5)}$			
HC_3S^+	$5.5 \times 10^{-12(5)}$		9.3×10^{-12}	6.5×10^{-11}
HSCN	$1.9 \times 10^{-12(6)}$		6.3×10^{-13}	1.3×10^{-10}
HNCS	$1.9 \times 10^{-12(6)}$		8.8×10^{-13}	2.0×10^{-10}
HCCCCS	$2.6 \times 10^{-12(7)}$			
HCCS ⁺	$3.0\times10^{-11(8)}$		1.4×10^{-11}	1.3×10^{-10}
NS^+	$1.4 \times 10^{-12(9)}$		1.7×10^{-11}	1.5×10^{-12}
NS	$4.7 \times 10^{-11(9)}$		2.2×10^{-10}	1.0×10^{-9}
HCS	$1.5 \times 10^{-10(5)}$		2.1×10^{-11}	3.1×10^{-10}

References: (1) Fuente et al. (2019) 2) Rodríguez-Baras et al. (2021) 3) Navarro-Almaida et al. (2020) 4) Gratier et al. (2016) 5) Cernicharo et al. (2021a) 6) Adande et al. (2010) 7) Fuentetaja et al. (2022) 8) Cernicharo et al. (2021b) 9) Cernicharo et al. (2018) (*) Calculated in this work.

 $1.3 \times 10^{-17} \text{ s}^{-1}$, $\chi=1$ in Draine units. Sulphur depletion in hot cores is not well established. We adopted [S/H]= 8×10^{-7} since this value is commonly used to model massive hot cores (Gerner et al. 2014).

Photon-dominated regions (PDRs) are those environments where the far-ultraviolet photons emitted by hot stars are determining the physical and chemical conditions of gas and dust. PDRs can be found on the surfaces of protoplanetary disks and molecular clouds, globules, planetary nebulae, and starburst galaxies. As representative of the physical and chemical conditions in the PDRs associated with massive star forming regions, we select: $n_H = 5 \times 10^5 \text{ cm}^{-3}$, $T_k = 100 \text{ K}$, $A_V = 4 \text{ mag}$, $\zeta_{H_2} = 10^{-16} \text{ s}^{-1}$, $\chi = 10^4 \text{ in Draine units}$. The amount of sulphur in gas phase in PDRs is still an open question. Based on observations of sulphur recombination lines in the Orion Bar, Goicoechea & Cuadrado (2021) ob-

tained that the abundance of sulphur should be close to the solar value in this prototypical PDR. We are aware that sulphur recombination lines are arising from PDR layers close to the S⁺/S transition, at $A_{\nu} \sim 4$ mag (Simon et al. 1997; Goicoechea et al. 2006)) and sulphur depletion might be higher towards more shielded regions from where the emission of most sulphur-bearing molecules comes. In spite of this, we adopt [S/H]=1.5×10⁻⁵ for our calculations.

Table 3 shows the fractional abundances of CS, SO, and SO_2 predicted using the "old" and "new" chemical network and the physical conditions above described. In regions where the ionization fraction is large, CS is essentially produced from the electronic dissociative recombination of HCS⁺, where HCS⁺ is formed by reactions of S⁺ and CH (Sternberg & Dalgarno 1995; Lucas & Liszt 2002). Vidal et al. (2017) showed that the production of HCS⁺ with S⁺ + CH \rightarrow CS⁺ + H, and CS⁺ + H₂

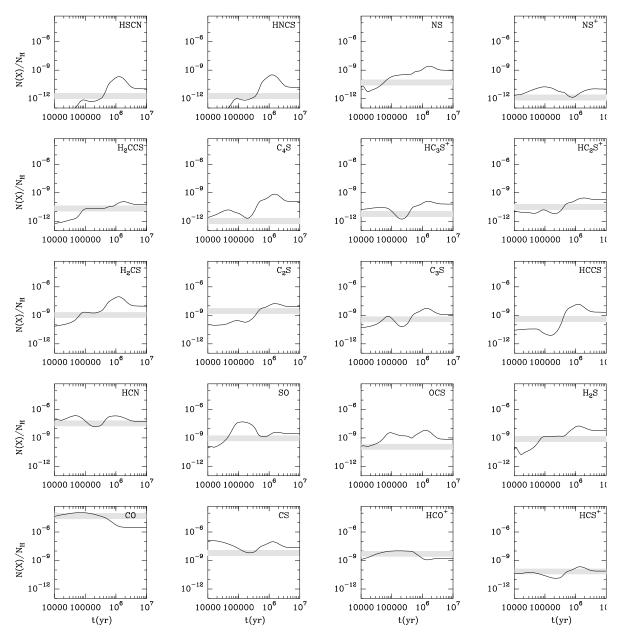


Fig. 10: Comparison between Nautilus predictions obtained using our updated chemical network and the abundances observed towards TMC 1 (CP) (see Table 4). Grey regions indicate the observed values. We assumed an uncertainty of a factor of 2 in the measured abundances. The physical and chemical conditions used in our calculations are: $n_H = 3 \times 10^4$ cm⁻³, $T_k = 10$ K, $A_V = 20$ mag, $\zeta_{H_2} = 10^{-16}$ s⁻¹, $G_0 = 1$ in Draine units and [S/H]=7.5×10⁻⁷ (sulphur depleted by a factor of ~20).

→ HCS⁺ + H, is the most efficient HCS⁺ formation route at the cloud surface. In more shielded regions where the sulphur is mainly in neutral atomic form, CS is also produced by neutral-neutral reactions, with significant contributions of the reactions studied in this paper. For dark cloud conditions, the reaction C_2 + S forms CS more efficiently than CH + S. At low temperatures, the calculated C_2 + S rate is slightly higher than previous value (see Fig. 9). However, its possible effect is canceled by the lower value of the new CH + S reaction rate (see Fig. 6). As a result, the impact of our new rates on the CS abundance for the TMC1 case is negligible. Not surprisingly, the major impact of the new reactions rates calculated on the CS abundance is observed for the hot core case with variations of ~ 20% due to the significantly higher C_2 + S reaction rate at temperatures >100 K (see Fig. 9). The S + O_2 → SO + O and SO + OH → SO₂ +

H reactions rates published by Fuente et al. (2016) and Fuente et al. (2019) produce the maximum variations in the case TMC1, with variations of the SO and SO₂ abundances of a factor of >2, which demonstrates the need of performing this type of calculations.

TMC 1 (CP) is the astrophysical object for which the highest number of sulphur-bearing species have been detected so far, with more than ten complex sulphur-bearing molecules detected for the first time in the last 3 years (Cernicharo et al. 2021a; Fuentetaja et al. 2022, Table 4). The large number of atoms in these new species (>5) shows that a rich and complex organosulphur chemistry is going on in this dark cloud(Laas & Caselli 2019). Although these large molecules carry a small percentage of the sulphur budget, their detection is useful to test the predictive power of our chemical network. Table 4 shows a compila-

tion of the observed abundances towards TMC 1 (CP). In order to perform the most uniform and reliable comparison, the abundances have been re-calculated assuming $N_{\rm H}{=}3.6{\times}10^{22}~{\rm cm}^{-2}$ (Fuente et al. 2019). The abundances of HCS+ and H 13 CN were already estimated by Rodríguez-Baras et al. (2021). Here, they have been re-calculated using the most recent collisional coefficients reported by Denis-Alpizar et al. (2022) and Navarro-Almaida et al. (2023). Following the same methodology explained in Fuente et al. (2019) and Rodríguez-Baras et al. (2021), we assumed X(HCN)/X(H 13 CN)=60 to estimate the HCN abundance.

We performed chemical calculations using Nautilus 1.1 and the chemical network modified to account for the reaction rates presented in this paper, Fuente et al. (2019), and Fuente et al. (2016), and the physical conditions derived by Fuente et al. (2023). These physical conditions are the same as in the TMC1 case in Table 3. Only 17 of the total number of sulphur-bearing species detected towards TMC 1 (CP) are included in our chemical network. Fig. 10 shows the chemical predictions for all the sulphur-bearing species that have been observed in this prototypical source and are included in our chemical network. In addition, we show the CO, HCO+, and HCN abundances because these molecules are considered good tracers of the gas ionization degree and C/O ratio (Fuente et al. 2019).

We find a reasonable agreement (within a factor of 10) between model and observations for CO, HCO+, HCN, CS, HCS+, H_2S , SO, C_2S , C_3S , C_4S , H_2CS , HC_2S^+ , HC_3S^+ , H_2CCS , NS^+ , HNCS, and HSCN for times between 0.1 Myr and 1 Myr. However, as already commented by Bulut et al. (2021) and Wakelam et al. (2021), the chemical time at which we find the best solutions depends on the considered species. The most important restrictions respect to the chemical time comes for CO and HCO⁺ whose abundances rapidly decrease for times later than 0.4 Myr. On the opposite side, we find that the abundances of HCS⁺, SO, and C_2S are better reproduced for times > 1 Myr. Only OCS, C₄S, and NS cannot be fitted with chemical times between 0.1 Myr and 1 Myr. We would like to recall that the chemical time is not the same as the dynamical time, since various physical phenomena such as turbulent motions that carry molecules to the cloud surfaces or shocks can reset the chemical age of the gas. sulphur-bearing species are very sensitive to the chemical time with several species whose abundances vary in several orders of magnitude from 0.1 Myr to 1 Myr. Therefore the chemical time is a critical parameter to fit them (see Fig. 10). In our 0D chemical calculations, the physical conditions remain fixed, which is far from the real case of a collapsing and fragmenting cloud. In forthcoming papers, we will explore the influence that the cloud dynamical evolution would have on the sulphur chemistry.

5. Summary and conclusions

The rate constants for the formation of $CS(X^1\Sigma^+)$, $CH(^2\Pi) + S(^3P)$ and $C_2(X^1\Sigma_g^+) + S(^3P)$ have been obtained in this work, and are tabulated in Table 2. These two reactions involve open shell reactants, and therefore present several degenerate, or nearly degenerate, electronic states. The role of each initial electronic state in the formation of CS has been analyzed in detail.

For $CH(^2\Pi) + S(^3P)$ it is found that only the $1^2A'$ can contribute to the $CS(X^1\Sigma^+)$ formation through an exothermic barrierless mechanism, *i.e.* 2 states of the doublet among the 36 degenerate electronic states correlating to the $CH(^2\Pi) + S(^3P)$ asymptote. When the spin-orbit splitting is taken into account, at the low temperatures of 10 K the electronic partition function becomes 2/9, tending to 2/36 at high temperature. Surprisingly, the

rate constant obtained with a capture model (Vidal et al. 2017) is only a factor of two higher than the present result at 10 K, and this difference increases very little with increasing temperature up to 500K.

For the $C_2(X^1\Sigma_g^+)+S(^3P)$ reaction the three triply degenerate states connect to the $CS(X^1\Sigma^+)$ products. It is found that the three states present a deep insertion well, with depths between 5.5 and 4 eV. The ground electronic state proceeds with no barrier, while the two excited states have a barrier in the products channel, which becomes submerged for bent configuration. The presence of the deep insertion well justifies the use of an adiabatic statistical method to calculate the reactive rate constant, which in turn is very similar to that obtained with a capture model (Vidal et al. 2017) at 10 K. The difference increases with temperature, and the present results become 2.5 times larger than the constant value obtained 2×10^{-10} cm³/s at 500 K.

The present results corroborate those obtained with classical capture models at low temperatures, differing by a factor of 2.5 at most. It should be noted, however, that this is due to different reasons for the two reactions studied here. For open shell reactants, as those treated here, for which experiments are difficult, it is required to do a detailed analysis of the reactivity of all initial degenerate electronic states of the reactants before generalizing these findings.

The new rates have been implemented in a chemical network to compare with the observations of sulphur-bearing species towards TMC 1(CP). Model predictions are in reasonable agreement with the observation for most the sulphur-bearing species, except for OCS and NS, which cannot be fitted with our model. However, it is not possible to fit all of them with an unique chemical time, which suggests that dynamical effects are important for sulphur chemistry.

Acknowledgements. The research leading to these results has received funding from MICIN (Spain) under grant PID2021-122549NB-C21 and from the European Union's Horizon 2020 research and innovation program under the Marie Sklodowska-Curie grant agreement No 894321. N.B is grateful for support from the Polish National Agency for Academic Exchange (NAWA) Grant and also acknowledges TUBITAK's 2219-Program by scholarship no. 1059B192200348. P.S.Z. is grateful to National Science Centre of Poland for funding the project No 2019/34/E/ST4/00407. AF and PRM are grateful to Spanish MICIN for funding under grant PID2019-106235GB-I00. JRG thanks the Spanish MCINN for funding support under grant PID2019-106110GB-I00. JEP was supported by the Max-Planck Society. DNA acknowledges funding support from Fundación Ramón Areces through its international postdoc grant program. RLG would like to thank the "Physique Chimie du Milieu Interstellaire" (PCMI) programs of CNRS/INSU for their financial supports.

References

Adande, G. R., Halfen, D. T., Ziurys, L. M., Quan, D., & Herbst, E. 2010, ApJ, 725, 561

Aguado, A. & Paniagua, M. 1992, J. Chem. Phys., 96, 1265

Aguado, A., Tablero, C., & Paniagua, M. 1998, Comput. Phys. Commun., 108, 259

Agúndez, M. & Wakelam, V. 2013, Chemical Reviews, 113, 8710

Alexander, M. H. 1998, The Journal of chemical physics, 108, 4467

Atahan, S., Kłos, J., Zuchowski, P. S., & Alexander, M. H. 2006, Physical Chemistry Chemical Physics, 8, 4420

Boogert, A. C. A., Schutte, W. A., Helmich, F. P., Tielens, A. G. G. M., & Wooden, D. H. 1997, A&A, 317, 929

Bulut, N., Roncero, O., Aguado, A., et al. 2021, Astron. AstroPhys., 646, A5 Cazaux, S., Carrascosa, H., Muñoz Caro, G. M., et al. 2022, A&A, 657, A100

Cernicharo, J., Cabezas, C., Endo, Y., et al. 2021a, A&A, 650, L14

Cernicharo, J., Cabezas, C., Endo, Y., et al. 2021b, A&A, 646, L3

Cernicharo, J., Lefloch, B., Agúndez, M., et al. 2018, ApJ, 853, L22

Davidson, E. R. 1975, J. Comp. Phys., 17, 87

Denis-Alpizar, O., Quintas-Sánchez, E., & Dawes, R. 2022, MNRAS, 512, 5546 Dubernet, M. L. & Hutson, J. 1994, J. Chem. Phys., 101, 1939

Dunning, T. H. 1989, J. Chem. Phys., 90, 1007

- Dunning, T. H. & Jr. 1989, J. Chem. Phys., 90, 1007
- Esplugues, G., Fuente, A., Navarro-Almaida, D., et al. 2022, A&A, 662, A52 Ferrante, R. F., Moore, M. H., Spiliotis, M. M., & Hudson, R. L. 2008, ApJ, 684,
- Flower, D. R. & Launay, J. M. 1977, Journal of Physics B: Atomic and Molecular Physics, 10, 3673
- Fuente, A., Cernicharo, J., Roueff, E., et al. 2016, A&A, 593, A94
- Fuente, A., Navarro, D. G., Caselli, P., et al. 2019, A&A, 624, A105
- Fuente, A., Rivière-Marichalar, P., Beitia-Antero, L., et al. 2023, A&A, 670, A114
- Fuentetaja, R., Agúndez, M., Cabezas, C., et al. 2022, A&A, 667, L4 Garrod, R. T., Wakelam, V., & Herbst, E. 2007, A&A, 467, 1103
- Georgievskii, Y. & Klippenstein, S. J. 2005, J.Chem. Phys., 122, 194103
- Gerner, T., Beuther, H., Semenov, D., et al. 2014, A&A, 563, A97
- Goicoechea, J. R., Aguado, A., Cuadrado, S., et al. 2021, AA, 647, A10 Goicoechea, J. R. & Cuadrado, S. 2021, A&A, 647, L7
- Goicoechea, J. R., Pety, J., Gerin, M., et al. 2006, A&A, 456, 565
- Gómez-Carrasco, S., Félix-González, D., Aguado, A., & Roncero, O. 2022, J. Chem. Phys., 157, 084301
- Gratier, P., Majumdar, L., Ohishi, M., et al. 2016, ApJS, 225, 25
- Grozdanov, T. P. & Solov'ev, E. A. 1982, J. Phys. B, 15, 1195
- Gu, X., Guo, Y., Zhang, F., Mebel, A. M., & Kaiser, R. I. 2006, Faraday Discuss., 245
- Hapka, M., Żuchowski, P. S., Szczęśniak, M. M., & Chałasiński, G. 2012, J. Chem. Phys., 137, 164104
- Hasegawa, T. I. & Herbst, E. 1993, MNRAS, 261, 83
- Herzberg, G. 1950, Molecular spectra and molecular structure. I. Spectra of diatomic molecules (van Nostrand Reinhold Co. (New York))
- Hily-Blant, P., des Forêts, G. P., Faure, A., & Lique, F. 2022, A&A, 658, A168 Huber, K. P. & Herzberg, G. 1979, Molecular Spectra and Molecular Structure.
- Vol IV. Constants of Diatomic Molecules (Van Nostrand, Toronto)
- Jiménez-Escobar, A. & Muñoz Caro, G. M. 2011, A&A, 536, A91
- Jiménez-Escobar, A., Muñoz Caro, G. M., & Chen, Y. J. 2014, MNRAS, 443,
- Karplus, M., Porter, R. N., & Sharma, R. D. 1965, J. Chem. Phys., 43, 3259
- Kendall, R. A., Dunning, T. H., & Harrison, R. J. 1992, J. Chem. Phys., 96, 6796 Klos, J., Szczesniak, M. M., & Chalasinski *, G. 2004, International Reviews in Physical Chemistry, 23, 541
- Konings, M., Desrousseaux, B., Lique, F., & Loreau, J. 2021, J. Chem. Phys., 155, 104302
- Laas, J. C. & Caselli, P. 2019, A&A, 624, A108
- Lucas, R. & Liszt, H. S. 2002, A&A, 384, 1054
- McClure, M. K., Rocha, W. R. M., Pontoppidan, K. M., et al. 2023, Nature Astronomy, 7, 431
- Minissale, M., Dulieu, F., Cazaux, S., & Hocuk, S. 2016, A&A, 585, A24
- Nagy, T. & Lendvay, G. 2017, J. Phys. Chem. Lett., 8, 4621
- Navarro-Almaida, D., Bop, C. T., Lique, F., et al. 2023, A&A, 670, A110 Navarro-Almaida, D., Le Gal, R., Fuente, A., et al. 2020, A&A, 637, A39
- Ocaña, A. J., Jiménez, E., Ballesteros, B., et al. 2017, AstroPhys. J., 850, 28 Palumbo, M. E., Geballe, T. R., & Tielens, A. G. G. M. 1997, ApJ, 479, 839
- Palumbo, M. E., Tielens, A. G. G. M., & Tokunaga, A. T. 1995, ApJ, 449, 674 Páramo, A., Canosa, A., Le Picard, S. D., & Sims, I. R. 2008, J. Phys. Chem. A,
- 112, 9591
- Qu, C. & Bowman, J. M. 2016, J. Phys. Chem. A, 120, 4988
- Quack, M. & Troe, J. 1974, Ber. Bunsenges. Phys. Chem, 78, 240
- Reddy, R. R., Nazeer Ahammed, Y., Rama Gopal, K., & Baba Basha, D. 2003, Astrophys. Space Sci., 286, 419
- Riaplov, E., Wyss, M., Maier, J. P., et al. 2003, J. Mol. Spectrosc., 222, 15
- Rivière-Marichalar, P., Fuente, A., Goicoechea, J. R., et al. 2019, A&A, 628,
- Rodríguez-Baras, M., Fuente, A., Riviére-Marichalar, P., et al. 2021, A&A, 648, A120
- Roncero, O., Zanchet, A., & Aguado, A. 2018, Phys. Chem. Chem. Phys., 20, 25951
- Ruaud, M., Wakelam, V., & Hersant, F. 2016, MNRAS, 459, 3756
- Saito, S., Kawaguchi, K., Yamamoto, S., et al. 1987, ApJL, 317, L115
- Sanz-Sanz, C., Aguado, A., Roncero, O., & Naumkin, F. 2015, J. Chem. Phys., 143, 234303
- Senekowitsch, J., Carter, S., Rosmus, P., & Werner, H.-J. 1990, Chem. Phys.,
- Shingledecker, C. N., Lambers, T., Laas, J. C., et al. 2020, AstroPhys. J., 888, 52 Simon, R., Stutzki, J., Sternberg, A., & Winnewisser, G. 1997, A&A, 327, L9
- Song, Y.-Z., Zhang, L.-L., Gao, S.-B., & Meng, Q.-T. 2016, Scientific Rep., 6, 37734
- Spezzano, S., Fuente, A., Caselli, P., et al. 2022, A&A, 657, A10
- Sternberg, A. & Dalgarno, A. 1995, ApJS, 99, 565
- Stoecklin, T., Halvick, P., & Rayez, J. C. 1988, J. Mol. Struct. (Theochem), 163,
- Stoecklin, T., Rayez, J. C., & Duguay, B. 1990a, Chem. Phys., 148, 381
- Stoecklin, T., Rayez, J. C., & Duguay, B. 1990b, Chem. Phys., 148, 399

- Tarroni, R., Carter, S., & Handy, N. C. 2007, Mol. Phys., 105, 1129
- Vastel, C., Quénard, D., Le Gal, R., et al. 2018, MNRAS, 478, 5514
- Vidal, T. H. G., Loison, J.-C., Jaziri, A. Y., et al. 2017, Mon. Not. R. Astron. Soc., 469, 435
- Visser, B., Beck, M., Bornhauser, P., et al. 2019, Mol. Phys., 117, 1645
- Voronin, A. I. 2004, Chem. Phys., 297, 49 Wakelam, V., Dartois, E., Chabot, M., et al. 2021, A&A, 652, A63
- Werner, H. J. & Knowles, P. J. 1988a, J. Chem. Phys., 89, 5803
- Werner, H. J. & Knowles, P. J. 1988b, Chem. Phys. Lett., 145, 514
- Werner, H.-J., Knowles, P. J., Knizia, G., Manby, F. R., & Schütz, M. 2012, WIREs Comput Mol Sci, 2, 242
- Woon, D. E. & Herbst, E. 2009, ApJ. Sup. Series, 185, 273
- Zanchet, A., del Mazo, P., Aguado, A., et al. 2018, PCCP, 20, 5415
- Zanchet, A., Roncero, O., & Bulut, N. 2016, Phys. Chem. Chem. Phys., 18, 11391
- Zanchet, A., Roncero, O., González-Lezana, T., et al. 2009, J. Phys. Chem. A, 113, 14488
- Zeimen, W. B., Klos, J., Groenenboom, G. C., & van der Avoird, A. 2003, J. Chem. Phys., 118, 7340
- Zhang, L. L., Song, Y. Z., Gao, S. B., & Meng, Q. T. 2018, J. Phys. Chem. A, 122, 4390