Birth of a Transformer: A Memory Viewpoint

Alberto Bietti, Vivien Cabannes, Diane Bouchacourt, Hervé Jegou, Léon Bottou Meta AI

June 2, 2023

Abstract

Large language models based on transformers have achieved great empirical successes. However, as they are deployed more widely, there is a growing need to better understand their internal mechanisms in order to make them more reliable. These models appear to store vast amounts of knowledge from their training data, and to adapt quickly to new information provided in their context or prompt. We study how transformers balance these two types of knowledge by considering a synthetic setup where tokens are generated from either global or context-specific bigram distributions. By a careful empirical analysis of the training process on a simplified two-layer transformer, we illustrate the fast learning of global bigrams and the slower development of an "induction head" mechanism for the in-context bigrams. We highlight the role of weight matrices as associative memories, provide theoretical insights on how gradients enable their learning during training, and study the role of data-distributional properties.

1 Introduction

As large language models (LLMs) are growing in usage and deployment, it is increasingly important to open the black box and understand how they work. A better understanding can help with interpretability of how these models make decisions, and will be crucial to improve these models and mitigate their failure cases, such as hallucinations or reasoning errors.

An important ingredient in the success of recent LLMs is their ability to learn and reason from information present in their context [5]. These "in-context" learning capabilities are often attributed to the transformer architecture [46], in particular its self-attention blocks, which are able to carefully select parts of the input sequence in order to infer plausible next tokens. Additionally, predictions may require "global" knowledge, such as syntactic rules or general facts, which may not appear in the context and thus needs to be stored in the model.

In order to better understand how transformers develop these capabilities during training, we introduce a synthetic dataset that exhibits both aspects. It consists of sequences generated from a bigram language model, but where some of the bigrams are specific to each sequence. Then, the model needs to rely on in-context learning for good prediction on the sequence-specific bigrams, while the global bigrams can be guessed from global statistics conditioned on the current token. While one-layer transformers fail to reliably predict the in-context bigrams, we find that two-layer transformers succeed by developing an *induction head* mechanism [14, 36], namely a "circuit" of two attention heads that allows the transformer to predict b from a context $[\cdots, a, b, \cdots, a]$, and which appears to be ubiquitous in transformer language models [36, 48].

In order to obtain a fine-grained understanding of how this in-context mechanism emerges during training, we further simplify the two-layer architecture by freezing some of the layers at random initialization, including embeddings and value matrices. This focuses our study on attention and feed-forward mechanisms, while avoiding the difficulty of learning representations, which may require complex nonlinear dynamics [13, 29, 40]. This simplification also allows us to introduce a natural model for individual weight matrices as associative memories, which store input-output or key-value pairs of embeddings through their outer products. Random high-dimensional embeddings are particularly well-suited to this viewpoint thanks to their near-orthogonality. We provide a detailed empirical study of the training dynamics, by measuring how quickly each weight matrix

learns to behave as the desired associative memory, studying how this is affected by data-distributional properties, and investigate the order in which layers are learned: the model first finds the right output associations from the current token and from uniform attention patterns, then the attention heads learn to focus on the correct key-value pairs. We then present theoretical insights on this top-down learning process through population gradient dynamics. Despite its simplicity, our setup already provides useful insights on the structure and evolution of transformer language models throughout training, paving the way for a better understanding of LLMs.

In summary, we make the following contributions:

- We introduce a new synthetic setup to study global vs in-context learning: sequences follow bigram language models, where some bigrams change across sequences and others do not.
- We view the transformer's weight matrices as associative memories that learn to store specific pairs of embeddings, and use this to derive a simplified but more interpretable model for our task.
- We empirically study the training dynamics with careful probing: global bigrams are learned first, then the induction head is formed by learning appropriate memories in a top-down fashion.
- We give theoretical insights on training dynamics, showing how a few top-down gradient steps on the population loss can recover the desired associative memories by finding signal in noisy inputs.

Related work. After the success of transformer language models for in-context learning was found [5], several works have studied how in-context learning may arise in various contexts [6, 34, 39, 43, 51]. Multiple recent papers have introduced synthetic tasks in order to better understand and interpret transformers [7, 29, 35, 53]. Several works have attempted to understand internal mechanisms in transformers that are responsible for certain behaviors, an area known as "mechanistic interpretability" [14, 15, 31, 35, 36, 48]. Memory and neural networks have a long history of connections [4, 16, 18, 23, 24, 26, 30, 45, 49, 50]. The associative memories we consider bear similarity to Willshaw networks [50], though we use continuous input/outputs. The reader may also be interested in Fast Weight programmers [41, 42]. The use of random vectors for storing memories is related to [20]. Our approach to probing based on memory recall is related to techniques in [11, 15], though motivated differently. [12, 28, 32] study statistical and approximation properties of transformers, highlighting benefits of sparse attention patterns, but do not consider training dynamics. [22, 27, 44] provide theoretical analyses of learning dynamics in transformers and other attention models, but consider different data setups and focus on single-layer architectures, while we focus on two-layer models and take a different viewpoint based on associative memories.

2 Background

This section provides background on transformer architectures and induction head mechanisms.

Transformer architecture. Transformers [46] operate on sequences of embeddings by alternating self-attention operations and token-wise feed-forward layers. We focus on decoder-only, auto-regressive architectures with a causal attention mask, which are commonly used in large language models trained for next-token prediction [5, 9, 37, 38]. We ignore normalization layers in order to simplify the architecture, since its stability benefits are not as crucial in the small models we consider. Given an input sequence of tokens $z_{1:T} \in [N]^T$ of length T, where N is the vocabulary size, the transformer operates as follows:

- Token embeddings: each discrete token is mapped to a d-dimensional embedding via an embedding map $W_E \in \mathbb{R}^{d \times N}$. We will denote the embeddings of tokens z_t by $x_t := w_E(z_t)$, where $w_E(j)$ is the j-th column of W_E .
- Positional embeddings: the positional embeddings $p_t = w_P(t) \in \mathbb{R}^d$ are added to each token embedding depending on its position in the sequence, leading to the following input embeddings:

$$x_t := x_t + p_t = w_E(z_t) + w_P(t). \tag{1}$$

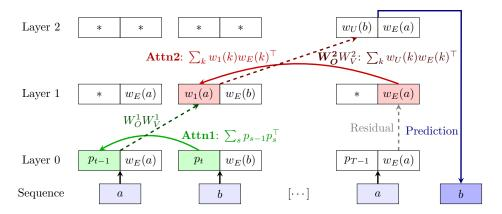


Figure 1: **Induction head mechanism**. Induction heads are a two-layer mechanism that can predict b from a context $[\ldots, a, b, \ldots, a]$. The first layer is a previous token head, which attends to the previous token based on positional embeddings $(p_t \to p_{t-1})$ and copies it after a remapping $(w_E(a) \to w_1(a) := W_O^1 W_V^1 w_E(a))$. The second layer is the induction head, which attends based on the output of the previous token head $(w_E(a) \to w_1(a))$ and outputs the attended token, remapped to output embeddings $(w_E(b) \to w_U(b))$. Boxes in the diagram represent sets of embeddings in superposition on each token's residual stream, and attention and output associations are shown with the associative memory viewpoint presented in Section 4.

• Attention blocks: given an input sequence $x_{1:T} \in \mathbb{R}^{d \times T}$ of embeddings, the causal attention block computes, for $W_K, W_Q, W_V, W_O \in \mathbb{R}^{d \times d}$ (key, query, value, output), and for each t,

$$x_t' := W_O W_V x_{1:t} \sigma(d^{-1/2} x_{1:t}^\top W_K^\top W_Q x_t) \in \mathbb{R}^d, \tag{2}$$

where σ takes the softmax of its elements, leading to an attention of the "values" $W_V x_t$ with weights proportional to $\exp(d^{-1/2}(W_K x_s)^\top (W_Q x_t))$. Note that the attention operation usually considers multiple "heads" that each projects the input to a lower dimension. Here we stick to a single head for simplicity, since it will be sufficient for our purposes. Rewriting (2) on each t as $x'_{1:T} = \mathcal{A}(x_{1:T}; W_K, W_Q, W_V, W_O)$, the ℓ -th layer of the transformer applies attention with layer-specific parameters along with a residual connection as follows:¹

$$x_{1:T} := x_{1:T} + \mathcal{A}(x_{1:T}; W_K^{\ell}, W_Q^{\ell}, W_V^{\ell}, W_O^{\ell})$$

• Feed-forward blocks: feed-forward blocks operate on individual token embeddings after each attention block, typically by applying a one-hidden-layer MLP to each token, denoted $\mathcal{F}(\cdot; W_F)$, with a residual connection: at layer ℓ , we have

$$x_t := x_t + \mathcal{F}(x_t; W_F).$$

Our simplified setup will linear feed-forward layers: $\mathcal{F}(x_t; W_F) = W_F x_t$.

• Unembedding: After the last transformer layer, the embeddings are mapped back to the vocabulary space \mathbb{R}^N through a linear "unembedding" layer $W_U = [w_U(1), \dots, w_U(N)]^\top \in \mathbb{R}^{N \times d}$, where we refer to the $w_U(j)$ as "output embeddings". The output of this layer is then fed into a cross-entropy loss for predicting of z_{t+1} from each x_t .

We will sometimes refer to the representations x_t for a given token t throughout layers as its residual stream [14], since they consist of sums of embeddings and layer outputs due to residual connections.

Induction head mechanism. Induction heads [14, 36] are a particular type of mechanism (or "circuit") in transformers that allows basic in-context prediction of the form $[\cdots, a, b, \cdots, a] \to b$. These were found to be

¹We omit layer indices for simplicity of notation, and use the assignment operator := instead.

ubiquitous in transformer language models, playing a key role in enabling various forms of in-context learning. The basic mechanism consist of two attention heads in separate layers (see Figure 1 for an illustration): (i) the first is a previous token head which attends to the previous token using positional information and copies its embedding to the next token; (ii) the second is the induction head itself, which attends using the output of the previous token head, and outputs the original token. Our work focuses on this basic copy mechanism, but we note that richer behaviors are possible, particularly when combining multiple such mechanisms (e.g., [48]).

3 Synthetic Setup

In this section, we introduce our synthetic data setup, which allows us to carefully study how the induction head mechanism develops during training, and how transformers learn to use information from the context vs simple associations from the training data.

Bigram data model. Our model for sequences consists of a generic bigram language model (i.e., Markov chain), but where the transitions for a few trigger tokens denoted q_k are modified in each sequence to always be followed by some output tokens o_k . Let K be the number of trigger tokens, and fix the following distributions over the vocabulary [N]: $\pi_b(\cdot|i)$, π_u , $\pi_o(\cdot|i)$ and π_q , for $i \in [N]$. $\pi_b(\cdot|i)$ are the global bigram conditionals, π_u the global unigram distribution, while π_o is used to sample output tokens at each sequence. The triggers are either fixed to some predefined set of tokens Q, or sampled from π_q . Each sequence $z_{1:T}^n$ is generated as follows:

- (optional) Sample $q_1, \ldots, q_K \sim \pi_q$, i.i.d. without replacement (random triggers)
- Sample $o_k \sim \pi_o(\cdot|q_k)$, i.i.d. with replacement.
- Sample $z_1^n \sim \pi_u$ and $z_t^n | z_{t-1}^n \sim p_n(\cdot | z_{t-1}^n)$ for $t = 2, \dots, T$, where

$$p_n(j|i) = \begin{cases} \pi_b(j|i), & \text{if } i \notin \{q_k\}_k \\ \mathbb{1}\{j = o_k\}, & \text{if } i = q_k. \end{cases}$$

Experimental setup and initial experiment. Our experiments take π_u and π_b to be unigram and bigram character-level distributions estimated from the tiny Shakespeare dataset, with vocabulary size N=65. We generally sample triggers from $\pi_q=\pi_u$ or fix them to the K most frequent tokens. We sample uniform outputs o_k in most cases, but also experiment with $\pi_o=\pi_b$ in Section 5.

As a preliminary experiment, we train a two-layer vanilla transformer with single-head attention layers and MLP feed-forward layers, following the training setup described in Section 5. On our synthetic data, with fixed (resp. random) triggers and uniform outputs, the model achieves over 99% accuracy (resp. 95%) on output tokens after the first occurrence, versus around 55% for one layer. We visualize attention maps on test sequences in Figure 2, which shows that the model has learned an induction head mechanism. The sequence in the middle figure has $(q_k, o_k) \in \{(a, b), (t, s)\}$. For fixed triggers, the induction head is only active for the triggers used in training, which suggests the presence of a "memory" in the attention layer. For random triggers, it is active on every repeated token, so that the model then needs to disambiguate between in-context and global predictions. For instance, the model may choose to use the retrieved token when it is unlikely to be sampled from the global bigram distribution, something which we found to often be the case in practice.

4 The Associative Memory Viewpoint

In this section, we present our associative memory view on transformers: with nearly orthogonal embeddings, the weight matrices behave as associative memories which store pairs of embeddings as a weighted sum of their outer products. We then introduce a simplified transformer model with fixed random embeddings that will yield a precise understanding of learning dynamics using this viewpoint.



Figure 2: Induction head behavior in attention maps observed on a 2-layer transformer trained on two variants of our synthetic dataset. Each row shows the attention pattern for predicting the next token. (left) The first layer head always attends to the previous token. (center) For fixed triggers $Q = \{a, t\}$, the second layer head mainly attends to tokens following such triggers. (right) For random triggers, the induction head mechanism is active for any repeated token (here the only trigger is L). Red and green boxes highlight tokens following previous occurrences of the query, with red boxes corresponding to "correct" output tokens o_k following trigger tokens q_k .

4.1 Weight matrices as associative memories

While intermediate representations in the transformer consist of high-dimensional vectors in residual streams, they are often "collapsed" down to scalar measurements by testing against other representations, using operations of the form $v_j^{\mathsf{T}} W u_i$ for some matrix W. For instance, u_i and v_j could be key and query vectors in an attention head, or input and output embeddings for predicting the next token. If $(u_i)_i$ and $(v_j)_j$ are orthonormal (or nearly-orthonormal) sets of embeddings, a natural way to store desired input-output associations i, j is through the following associative memory:

$$W = \sum_{i,j} \alpha_{ij} v_j u_i^{\top}, \tag{3}$$

so that the scores $v_j^{\top}Wu_i \approx \alpha_{ij}$ may be used to assess the relevance of the (i,j) pair, e.g., as part of a softmax operation in attention or next token prediction.

Random embeddings. A simple way to ensure that embeddings $(u_i)_i$ and $(v_j)_j$ are nearly-orthonormal is to set them to be random high-dimensional vectors, such as Gaussian vectors with variance 1/d in d dimensions. Indeed, these are known to satisfy [20, 47]

$$u_i^{\top} u_i \approx 1$$
 and $u_i^{\top} u_j \approx O\left(\frac{1}{\sqrt{d}}\right)$,

so that (3) is a reasonable way to define an associative memory, without requiring an explicit activation function as employed in end-to-end memory networks [45]. We may also easily create a "remapping" of an existing embedding u_i by multiplying it by a random matrix $W_0 \in \mathbb{R}^{d \times d}$ with Gaussian entries with variance 1/d, which is commonly used for initializing neural network parameters. The new remapped embedding W_0u_i is near-unit norm, and is near-orthogonal to u_i in addition to the other u_j . Note that this fact implies that attention scores at initialization are near-uniform. See Appendix A for more details.

Learning associative memories. We now show that learning associations of input-output embeddings via gradient descent leads to a weighted associative memory of a form similar to (3).

Lemma 1 (Gradients and associative memories). Let p be a data distribution over input-output tokens, and consider the following loss, where the input and output embeddings W_E and W_U are fixed:

$$L(W) = \mathbb{E}_{(z,y)\sim p}[\ell(y, W_U W w_E(z))], \tag{4}$$

with ℓ the cross-entropy loss. The gradients of the population loss L then take the form

$$\nabla_W L(W) = \sum_{k=1}^N \mathbb{E}_z[(\hat{p}_W(y=k|z) - p(y=k|z))w_U(k)w_E(z)^\top],$$
 (5)

where $\hat{p}_W(y=k|x) = \sigma(W_U W w_E(z))_k$ are the model's predicted probabilities. Running gradient descent (with or without weight decay) from initialization W_0 then leads to estimates of the following form, for some α_0 and α_{ij} that vary with the number of iterations:

$$\hat{W} = \alpha_0 W_0 + \sum_{i,j} \alpha_{ij} w_U(j) w_E(i)^\top.$$
(6)

Note that (4) is a convex problem in W, thus with appropriate step-size and large enough number of steps (with no weight decay) we can expect gradient descent to be close to the global minimum. At the optimum, if the embeddings are nearly orthogonal, then (5) implies $\hat{p}_W(y=k|z) \approx p(y=k|z)$. We remark that if W_0 is a Gaussian random matrix, as if often the case for neural network layers, the first term in (6) plays a minor role: testing W_0 against an input-output pair (i,j) with $\alpha_{ij} \neq 0$ will concentrate around zero when d is large, while the (i,j) term in the sum will concentrate around α_{ij} .

Handling superposition. In Lemma 1, we assumed that inputs to the matrix W are embeddings of a single token. Yet, in transformer models, the inputs to weight matrices are often sums, or superpositions of embeddings. For instance, the initial representations of each token are sums of token and positional embeddings, and representations at later layers are sums of the outputs of each previous block, due to residual connections. Outputs of attention layers are also weighted sums of potentially many embeddings, at least initially when attention patterns are spread out. By linearity, associative memories of the form (6) simply operate individually on each embedding of a superposition, and return a new superposition (up to additional noise due to near-orthogonality). In practice, we will see that learned memories tend to focus on a single embedding and filter out the rest as noise when irrelevant (see also Section 6). We note that linearity can also be limiting, since it makes it difficult to map sets to specific output embeddings: $u_{\{i,j\}} := u_i + u_j$ needs to map to $Wu_i + Wu_j$, and thus cannot map to a new embedding $v_{\{i,j\}}$. Such mappings of sets thus require non-linear associative memories, for instance by leveraging a sparse decoding of which elements are actually present (e.g., using compressed sensing), or by using MLPs with non-linear activations [13].

4.2 A simplified two-layer transformer architecture

We consider a simpler two-layer transformer which is more interpretable with the memory viewpoint, and will help us analyze learning dynamics both empirically and theoretically.

- We freeze input, output and positional embeddings (W_E, W_U, W_P) to their random initialization throughout training. This brings us to the Gaussian random vector setup presented above.
- We fix $W_Q^1 = W_Q^2 = I_d$, so that W_K^1 and W_K^2 play the role of both key and query matrices. This changes the gradient dynamics, but simplifies the model by avoiding the redundancy in (2). The pre-softmax attention scores then take the form $x_q^\top W_K^\ell x_k$, with x_q (resp. x_k) the query (resp. key) embeddings, which now directly resembles an associative memory lookup.
- We freeze W_V^1 , W_O^1 , and W_V^2 to random initialization. These play the role of remapping attended tokens into new tokens, since for random W and large d, Wx is nearly orthogonal to x and to any other random embeddings independent of x.
- We train W_O^2 , since the outputs of the induction head need to be mapped back into appropriate output embeddings in order to predict the output tokens o_k correctly.

• We use a single linear feedforward layer after the second attention block, with weight matrix W_F . This is plausibly the layer responsible for learning the global bigram distributions.

We remark that while this model freezes some parameters at initialization, it is richer than a "lazy" or neural tangent kernel approximation [8, 19, 21] since the model is still highly non-linear in its parameters and, as we will see, induces rich non-linear learning dynamics.

Solving the bigram problem with associative memories. We now show how the above architecture can solve the synthetic bigram problem from Section 3 with well-chosen weight matrices. While this is only a hypothetical model, we show in Section 5 that it is surprisingly faithful to the learned model.

Recall that due to residual connections, the inputs to the weight matrices typically consist of superpositions of various embeddings including token embeddings, positional embeddings, or "remapped" versions thereof. These may be viewed as sets, as illustrated in Figure 1, and associative memories can easily ignore certain elements of the set, e.g., ignore token embeddings by only focusing on positional embeddings. The induction head mechanism can be obtained by setting:

$$W_K^1 = \sum_{t=2}^T p_t p_{t-1}^\top, \quad W_K^2 = \sum_{k \in Q} w_E(k) (W_O^1 W_V^1 w_E(k))^\top, \quad W_O^2 = \sum_{k=1}^N w_U(k) (W_V^2 w_E(k))^\top, \tag{7}$$

where Q is the set of triggers when they are fixed, or the support of π_q when they are random. In words, the first attention layer matches a token to the previous tokens using positional embeddings. The second layer matches the trigger token to a remapping of itself by $W_O^1W_V^1$, and the output matches a remapping of the input token by W_V^2 to the corresponding output token. The global bigram statistics can be encoded in the feed-forward layer as follows:

$$W_F = \sum_{i=1}^{N} \sum_{j=1}^{N} \log \pi_b(j|i) w_U(j) w_E(i)^{\top}.$$
 (8)

The question remains of how the model could trade-off predictions from the induction head and from the feed-forward layer, which are added together due to residual connections. With fixed triggers Q, we may simply remove all $i \in Q$ from the summation in (8), so that the model exclusively relies on the attention head for all triggers (indeed, the output of W_O^2 is in the span of output embeddings, which are nearly orthogonal to the row space of W_F). When the triggers can vary across different sequences, choosing between the induction head and the feed-forward layer is more ambiguous as it depends on context, and W_F may try to learn more complex mappings that also use the outputs of W_O^2 . In practice, we observe that the model often prefers the induction head, unless its output agrees with one of the top predictions from the global bigram, in which case it tends to prefer those.

5 Empirical Study

In this section, we present our empirical analysis of learning dynamics on the bigram data defined in Section 3, for the simplified architecture defined in Section 4.2. See Appendix D for additional results.

Experimental setup. We train our models using mini-batch SGD with momentum, where each batch consists of 512 fresh sequences of length T=256 sampled from our synthetic model. We use a fixed learning rate and weight decay. Hyperparameters are given in Appendix D. Unless otherwise noted, we use d=128, random triggers with $\pi_q=\pi_u$ and uniform output tokens. The reported accuracies and losses are computed over each fresh batch before it is used for optimization, and are averaged over relevant tokens: "in-context accuracy/loss" numbers only consider predictions of output tokens on triggers starting at the second occurrence (the first is non-deterministic), while "global loss" refers to average loss on non-trigger tokens.

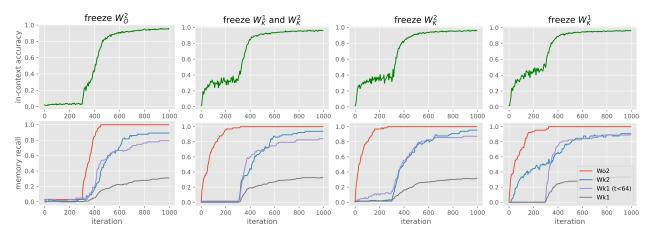


Figure 3: Learning the induction head alone: in-context accuracy (top) and recall probes (bottom) with some layers frozen until iteration 300. The output matrix W_O^2 can and must be learned before the key-query matrices, but does not suffice for good accuracy. It is easier to learn W_K^2 before W_K^1 , and W_K^1 stores initial context positions (t < 64) much faster than late positions.

Memory recall probes. In addition to loss and accuracy, we consider metrics to check whether individual matrices have learned the desired associative memories: for a desired target memory $W_* = \sum_{(i,j) \in \mathcal{M}} v_j u_i^{\top}$, the corresponding recall metric is computed from the empirical estimate \hat{W} as

$$R(\hat{W}, W_*) = \frac{1}{|\mathcal{M}|} \sum_{(i,j) \in \mathcal{M}} \mathbb{1}\{\arg\max_{j'} v_{j'}^\top \hat{W} u_i = j\}.$$
 (9)

We use this for each matrix in (7) as target, and additionally test the previous token matrix W_K^1 on smaller time windows. For the final feed-forward layer, we measure the average KL divergence between the predicted softmax distribution using only W_F and the global bigram distribution π_b :

$$d_{KL}(W_F, \pi_b) := \frac{1}{N} \sum_{k=1}^{N} d_{KL}(\sigma(W_U W_F w_E(k)), \pi_b(\cdot | k)). \tag{10}$$

Emergence of the induction head via top-down learning. We begin our study by only training to minimize the loss on trigger-output token predictions after their first occurrence. This should be predictable with 100% accuracy using the two-layer induction head mechanism according to Section 4. We also remove the feed-forward layer, in order to focus on the learning of attention matrices W_K^1 , W_K^2 and W_O^2 in isolation.

Figure 3 studies the effect of freezing different layers until iteration 300 on the training dynamics. By looking at memory recall probes, we see that training key-query matrices does not lead to any learning unless W_O^2 is learned first, and that W_O^2 can learn the correct associations even when trained by itself with key-value matrices at random initialization. Recall that the attention weights are essentially uniform when W_K are at random initialization, so that training W_O^2 alone resembles a bag-of-words models that aggregates representations throughout the sequence. While such a model has poor prediction accuracy, it is nevertheless sufficient to recover the correct associations in W_O^2 (a similar observation was made in [44] in a different setup).

Then, these associations enable learning key-query matrices that focus the attention on relevant tokens, by storing relevant key-query pairs in the form of associative memories, which eventually recovers the desired induction head behavior and leads to near-perfect accuracy. The two rightmost plots suggest that the second layer is learned before the first, in the sense that W_K^2 is easier to learn when W_K^1 is frozen compared to the reverse, yet learning them together seems beneficial, possibly due to helpful feedback loops [1]. We also

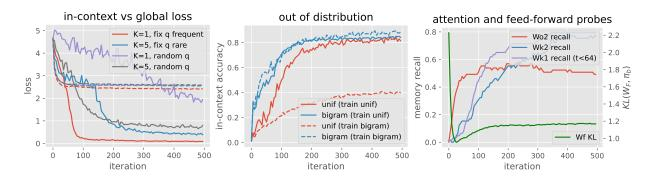


Figure 4: Global vs in-context learning and data-distributional effects. (left) Loss on global (dashed) vs in-context (solid) tokens throughout training, for fixed or random trigger tokens q_k . The red curves fixes the trigger q_1 to the most frequent token, while the fixed triggers in blue curves are less common. (center) In-context accuracy with different training and test distributions π_o for output tokens. Uniform leads to better generalization than global bigrams π_b . (right) Probe metrics throughout training: W_O^2 and W_F eventually compete and deviate from our natural estimates.

observe that W_K^1 fits previous token associations for early positions much faster than later positions (purple vs gray line). This is likely due to the fact that it should be enough for the previous token head to attend to the first appearance of each trigger q_k , which is typically early in the sequence, so that most of the gradient will focus on early positions.

Overall, this provides a fine-grained understanding of the learning dynamics of induction heads. In Section 6, we analyze how a few gradient steps in a top-down fashion may suffice to recover appropriate associative memories in high dimension and with enough data. See Appendix D for additional experiments, including on the role of dimensionality.

Global vs in-context learning. Figure 4(left/right) shows that when training all layers jointly, the global bigram statistics tend to be learned more quickly than the induction head, as seen from the quick drop in loss and KL in early iterations. The W_O^2 probe also seems to improve quickly initially, but only leads to mild improvements to in-context predictions. The full learning of the in-context mechanism takes longer, likely due to slower dynamics of the key-query matrices. We also observe a tension between W_O^2 and W_F later in training, leading to slight degradations of our probe metrics. This may be due to the fact that the input to W_F now contains additional signal from the induction head which may be leveraged for better predictions, in particular for disambiguation in the case of random triggers, so that our guess of memories in Section 4.2 may no longer be accurate.

Role of the data distribution. We can see in Figure 4(left) that changes to the data distribution can have a significant effect on the speed of learning the in-context mechanism. We observe that the following may slow down in-context learning: (i) a smaller number of triggers K, (ii) using only rare fixed triggers, and (iii) using random triggers instead of fixed triggers. By inspecting the individual memory probes (see Figure 5 in Appendix D), we hypothesize that (i) and (ii) are due to slow learning of W_O^2 , while (iii) is more related to slow learning of key-query matrices. This is reasonable since (i-ii) reduce the number of overall output tokens in the data, while (iii) increases the number of possible trigger tokens that should be stored in W_K^2 , thus increasing the data requirements in order to learn the full associative memory. We also show in Figure 4(center) that changing the output token distribution to bigram distributions at training time reduces the in-context accuracy when using out-of-distribution output tokens, while training on uniform outputs performs well on both distributions. This highlights that using a more diverse training distribution can lead to models with better generalization accuracy, with little additional training cost.

6 Theoretical Insights on Learning Dynamics

In this section, we provide theoretical insights on how gradients near initialization may allow the emergence of induction heads, and how this behavior is affected by data-distributional properties.

Finding signal in noisy inputs. In Lemma 1, we showed how gradient dynamics on a simple classification task with fixed embeddings of the inputs and outputs lead to associative memories. We now show that when inputs consist of superpositions of multiple embeddings, as is the case in the transformer residual streams, gradients may learn associative memories that filter out irrelevant components of these superpositions, focusing on useful signal instead.

Lemma 2 (Gradient associative memory with noisy inputs). Let p be a data distribution on $(x, y) \in \mathbb{R}^d \times [N]$, and consider the following classification problem, with fixed output embeddings W_U :

$$L(W) = \mathbb{E}_{(x,y) \sim p}[\ell(y, W_U W x)].$$

The gradients take the following form: denoting $\mu_k := \mathbb{E}[x|y=k]$ and $\hat{\mu}_k := \mathbb{E}_x[\frac{\hat{p}_W(k|x)}{p(y=k)}x]$,

$$\nabla_W L(W) = \sum_{k=1}^{N} p(y=k) w_U(k) (\hat{\mu}_k - \mu_k)^{\top}.$$

The key takeaway from this lemma is that with enough data (here infinite data), the associative memory arising from gradients can learn to filter out noise from inputs, since it only depends on its expectations or conditional expectations. In particular, μ_k can isolate relevant parts of x that are predictive of a label k, and thus can lead to the right associations.

An illustrative example. To gain more intuition about this result, consider the following example: we would like to predict y from $x = w_E(y) + p_t$, where p_t is a positional embedding at a random position $t \in [T]$, which we would like to ignore. Further assume that y is uniformly distributed with p(y = k) = 1/N, and consider the matrix obtained after one population gradient step with step-size η starting from an initialization $W_0 = 0$ (so that $\hat{p}_{W_0}(k|x) = 1/N$):

$$W_1 = \frac{\eta}{N} \sum_{k=1}^{N} w_U(k) (\mu_k - \bar{\mu})^{\top},$$

with $\bar{\mu} = \mathbb{E}[x]$. We show in Appendix B that when d is large enough to ensure near-orthonormal embeddings, we have

$$w_U(k)^{\top} W_1(w_E(y) + p_t) \approx \frac{\eta}{N} \, \mathbb{1}\{k = y\} + O\left(\frac{1}{N^2}\right),$$

so that for large enough N and T, we obtain a near-perfect classifier that ignores the positional embedding, after just one gradient step (but a highly idealized one). Understanding how this translates to the finite dimension and finite sample regime is an important theoretical question that we leave for future work. We note that data models related to the above have been useful to study gradient dynamics of neural networks on continuous data [2, 22, 25]. Using a single gradient step to learn representations has also been fruitful in other contexts [3, 10].

Learning the induction head with gradients. In Appendix B, we use Lemma 2 in a similar manner to show how training W_O^2 by itself at initialization, *i.e.*, when the attention patterns are near-uniform, can recover the desired associative memory. This is possible because when predicting an output token at later occurrences of a trigger, the same output token is guaranteed to be present in the context, while other tokens need not appear more relative to other sequences. See also Figure 8 in Appendix D for numerical experiments verifying this for finite data and dimension. Once W_O^2 has learned the correct associations, we show that the

gradient with respect to the key-value matrix W_K^2 at zero initialization can leverage the correctness of W_O^2 to find the right associative memory that focuses the attention on correct triggers. Finally, by linearizing the second-layer attention around $W_K^2 = 0$, we show how gradients w.r.t. W_K^1 may learn correct associations for the previous token head.

7 Discussion

In this paper, we studied the question of how transformers develop in-context learning abilities, using a simplified setup that allows a fine-grained understanding the model and its training dynamics. While our model already captures rich phenomena at play in the bigram task we consider, more elaborate models are likely needed to understand transformers trained on more complex tasks like language modeling. This includes learning embeddings that are more adapted to the data and more structured (e.g., word embeddings [33, 27], or grokking [29, 35]), factorized key-query and value-output matrices that may induce additional regularization effects [17], and non-linear feedforward layers, which may provide richer associative memories between sets of embeddings. Understanding how transformers leverage such aspects to learn in richer settings is an important next step.

Acknowledgements

The authors thank Sainbayar Sukhbaatar and Shubham Toshniwal for helpful discussions.

References

- [1] Z. Allen-Zhu and Y. Li. Backward feature correction: How deep learning performs deep learning. arXiv preprint arXiv:2001.04413, 2020.
- [2] Z. Allen-Zhu and Y. Li. Towards understanding ensemble, knowledge distillation and self-distillation in deep learning. In *Proceedings of the International Conference on Learning Representations (ICLR)*, 2023.
- [3] J. Ba, M. A. Erdogdu, T. Suzuki, Z. Wang, D. Wu, and G. Yang. High-dimensional asymptotics of feature learning: How one gradient step improves the representation. *Advances in Neural Information Processing Systems (NeurIPS)*, 2022.
- [4] T. Bricken and C. Pehlevan. Attention approximates sparse distributed memory. Advances in Neural Information Processing Systems (NeurIPS), 2021.
- [5] T. Brown, B. Mann, N. Ryder, M. Subbiah, J. D. Kaplan, P. Dhariwal, A. Neelakantan, P. Shyam, G. Sastry, A. Askell, et al. Language models are few-shot learners. In *Advances in Neural Information Processing Systems (NeurIPS)*, 2020.
- [6] S. Chan, A. Santoro, A. Lampinen, J. Wang, A. Singh, P. Richemond, J. McClelland, and F. Hill. Data distributional properties drive emergent in-context learning in transformers. In Advances in Neural Information Processing Systems (NeurIPS), 2022.
- [7] F. Charton. What is my math transformer doing?—three results on interpretability and generalization. arXiv preprint arXiv:2211.00170, 2022.
- [8] L. Chizat, E. Oyallon, and F. Bach. On lazy training in differentiable programming. Advances in Neural Information Processing Systems (NeurIPS), 2019.
- [9] A. Chowdhery, S. Narang, J. Devlin, M. Bosma, G. Mishra, A. Roberts, P. Barham, H. W. Chung, C. Sutton, S. Gehrmann, et al. Palm: Scaling language modeling with pathways. arXiv preprint arXiv:2204.02311, 2022.

- [10] A. Damian, J. Lee, and M. Soltanolkotabi. Neural networks can learn representations with gradient descent. In *Conference on Learning Theory (COLT)*, 2022.
- [11] G. Dar, M. Geva, A. Gupta, and J. Berant. Analyzing transformers in embedding space. arXiv preprint arXiv:2209.02535, 2022.
- [12] B. L. Edelman, S. Goel, S. Kakade, and C. Zhang. Inductive biases and variable creation in self-attention mechanisms. In *Proceedings of the International Conference on Machine Learning (ICML)*, 2022.
- [13] N. Elhage, T. Hume, C. Olsson, N. Schiefer, T. Henighan, S. Kravec, Z. Hatfield-Dodds, R. Lasenby, D. Drain, C. Chen, R. Grosse, S. McCandlish, J. Kaplan, D. Amodei, M. Wattenberg, and C. Olah. Toy models of superposition. *Transformer Circuits Thread*, 2022.
- [14] N. Elhage, N. Nanda, C. Olsson, T. Henighan, N. Joseph, B. Mann, A. Askell, Y. Bai, A. Chen, T. Conerly, N. DasSarma, D. Drain, D. Ganguli, Z. Hatfield-Dodds, D. Hernandez, A. Jones, J. Kernion, L. Lovitt, K. Ndousse, D. Amodei, T. Brown, J. Clark, J. Kaplan, S. McCandlish, and C. Olah. A mathematical framework for transformer circuits. *Transformer Circuits Thread*, 2021.
- [15] M. Geva, J. Bastings, K. Filippova, and A. Globerson. Dissecting recall of factual associations in auto-regressive language models. arXiv preprint arXiv:2304.14767, 2023.
- [16] A. Graves, G. Wayne, and I. Danihelka. Neural turing machines. arXiv preprint arXiv:1410.5401, 2014.
- [17] S. Gunasekar, B. E. Woodworth, S. Bhojanapalli, B. Neyshabur, and N. Srebro. Implicit regularization in matrix factorization. *Advances in Neural Information Processing Systems (NIPS)*, 2017.
- [18] J. J. Hopfield. Neural networks and physical systems with emergent collective computational abilities. *Proceedings of the national academy of sciences*, 79(8):2554–2558, 1982.
- [19] J. Hron, Y. Bahri, J. Sohl-Dickstein, and R. Novak. Infinite attention: Nngp and ntk for deep attention networks. In *Proceedings of the International Conference on Machine Learning (ICML)*, 2020.
- [20] A. Iscen, T. Furon, V. Gripon, M. Rabbat, and H. Jégou. Memory vectors for similarity search in high-dimensional spaces. *IEEE transactions on big data*, 4(1):65–77, 2017.
- [21] A. Jacot, F. Gabriel, and C. Hongler. Neural tangent kernel: Convergence and generalization in neural networks. *Advances in Neural Information Processing Systems (NeurIPS)*, 2018.
- [22] S. Jelassi, M. Sander, and Y. Li. Vision transformers provably learn spatial structure. In *Advances in Neural Information Processing Systems (NeurIPS)*, 2022.
- [23] Y. Jiang and C. Pehlevan. Associative memory in iterated overparameterized sigmoid autoencoders. In *Proceedings of the International Conference on Machine Learning (ICML)*, 2020.
- [24] A. Joulin and T. Mikolov. Inferring algorithmic patterns with stack-augmented recurrent nets. Advances in Neural Information Processing Systems (NIPS), 2015.
- [25] S. Karp, E. Winston, Y. Li, and A. Singh. Local signal adaptivity: Provable feature learning in neural networks beyond kernels. *Advances in Neural Information Processing Systems (NeurIPS)*, 2021.
- [26] D. Krotov and J. J. Hopfield. Dense associative memory for pattern recognition. Advances in Neural Information Processing Systems (NIPS), 29, 2016.
- [27] Y. Li, Y. Li, and A. Risteski. How do transformers learn topic structure: Towards a mechanistic understanding. arXiv preprint arXiv:2303.04245, 2023.
- [28] B. Liu, J. T. Ash, S. Goel, A. Krishnamurthy, and C. Zhang. Transformers learn shortcuts to automata. In *Proceedings of the International Conference on Learning Representations (ICLR)*, 2023.

- [29] Z. Liu, O. Kitouni, N. S. Nolte, E. Michaud, M. Tegmark, and M. Williams. Towards understanding grokking: An effective theory of representation learning. In Advances in Neural Information Processing Systems (NeurIPS), 2022.
- [30] R. McEliece, E. Posner, E. Rodemich, and S. Venkatesh. The capacity of the hopfield associative memory. *IEEE transactions on Information Theory*, 33(4):461–482, 1987.
- [31] K. Meng, D. Bau, A. Andonian, and Y. Belinkov. Locating and editing factual associations in gpt. In Advances in Neural Information Processing Systems (NeurIPS), 2022.
- [32] W. Merrill, A. Sabharwal, and N. A. Smith. Saturated transformers are constant-depth threshold circuits. Transactions of the Association for Computational Linguistics, 10:843–856, 2022.
- [33] T. Mikolov, K. Chen, G. Corrado, and J. Dean. Efficient estimation of word representations in vector space. In *Proceedings of the International Conference on Learning Representations (ICLR)*, 2013.
- [34] S. Min, X. Lyu, A. Holtzman, M. Artetxe, M. Lewis, H. Hajishirzi, and L. Zettlemoyer. Rethinking the role of demonstrations: What makes in-context learning work? In *Conference on Empirical Methods in Natural Language Processing (EMNLP)*, 2022.
- [35] N. Nanda, L. Chan, T. Liberum, J. Smith, and J. Steinhardt. Progress measures for grokking via mechanistic interpretability. In *Proceedings of the International Conference on Learning Representations (ICLR)*, 2023.
- [36] C. Olsson, N. Elhage, N. Nanda, N. Joseph, N. DasSarma, T. Henighan, B. Mann, A. Askell, Y. Bai, A. Chen, T. Conerly, D. Drain, D. Ganguli, Z. Hatfield-Dodds, D. Hernandez, S. Johnston, A. Jones, J. Kernion, L. Lovitt, K. Ndousse, D. Amodei, T. Brown, J. Clark, J. Kaplan, S. McCandlish, and C. Olah. In-context learning and induction heads. Transformer Circuits Thread, 2022.
- [37] A. Radford, J. Wu, R. Child, D. Luan, D. Amodei, I. Sutskever, et al. Language models are unsupervised multitask learners. *Technical report*, *OpenAI*, 2019.
- [38] J. W. Rae, S. Borgeaud, T. Cai, K. Millican, J. Hoffmann, F. Song, J. Aslanides, S. Henderson, R. Ring, S. Young, et al. Scaling language models: Methods, analysis & insights from training gopher. arXiv preprint arXiv:2112.11446, 2021.
- [39] Y. Razeghi, R. L. Logan IV, M. Gardner, and S. Singh. Impact of pretraining term frequencies on few-shot reasoning. In *Conference on Empirical Methods in Natural Language Processing (EMNLP)*, 2022.
- [40] A. M. Saxe, J. L. McClelland, and S. Ganguli. Exact solutions to the nonlinear dynamics of learning in deep linear neural networks. arXiv preprint arXiv:1312.6120, 2013.
- [41] I. Schlag, K. Irie, and J. Schmidhuber. Linear transformers are secretly fast weight programmers. In *Proceedings of the International Conference on Machine Learning (ICML)*, 2021.
- [42] J. Schmidhuber. Learning to control fast-weight memories: An alternative to dynamic recurrent networks. Neural Computation, 4(1):131–139, 1992.
- [43] S. Shin, S.-W. Lee, H. Ahn, S. Kim, H. Kim, B. Kim, K. Cho, G. Lee, W. Park, J.-W. Ha, et al. On the effect of pretraining corpora on in-context learning by a large-scale language model. In *North American Chapter of the Association for Computational Linguistics (NAACL)*, 2022.
- [44] C. Snell, R. Zhong, D. Klein, and J. Steinhardt. Approximating how single head attention learns. arXiv preprint arXiv:2103.07601, 2021.
- [45] S. Sukhbaatar, A. Szlam, J. Weston, and R. Fergus. End-to-end memory networks. *Advances in Neural Information Processing Systems (NIPS)*, 2015.

- [46] A. Vaswani, N. Shazeer, N. Parmar, J. Uszkoreit, L. Jones, A. N. Gomez, L. Kaiser, and I. Polosukhin. Attention is all you need. In *Advances in Neural Information Processing Systems (NIPS)*, 2017.
- [47] R. Vershynin. *High-dimensional probability: An introduction with applications in data science*, volume 47. Cambridge university press, 2018.
- [48] K. Wang, A. Variengien, A. Conmy, B. Shlegeris, and J. Steinhardt. Interpretability in the wild: a circuit for indirect object identification in gpt-2 small. In *Proceedings of the International Conference on Learning Representations (ICLR)*, 2023.
- [49] J. Weston, S. Chopra, and A. Bordes. Memory networks. In *Proceedings of the International Conference on Learning Representations (ICLR)*, 2015.
- [50] D. J. Willshaw, O. P. Buneman, and H. C. Longuet-Higgins. Non-holographic associative memory. Nature, 222(5197):960–962, 1969.
- [51] S. M. Xie, A. Raghunathan, P. Liang, and T. Ma. An explanation of in-context learning as implicit bayesian inference. In *Proceedings of the International Conference on Learning Representations (ICLR)*, 2022.
- [52] G. Yang and E. J. Hu. Tensor programs iv: Feature learning in infinite-width neural networks. In *Proceedings of the International Conference on Machine Learning (ICML)*, 2021.
- [53] Y. Zhang, A. Backurs, S. Bubeck, R. Eldan, S. Gunasekar, and T. Wagner. Unveiling transformers with lego: a synthetic reasoning task. arXiv preprint arXiv:2206.04301, 2022.

A Associative Memories with Random Vectors

In this section, we provide basic properties of associative memories based on outer products of random Gaussian embeddings, as described in Section 4.

We consider embeddings $u_k \in \mathbb{R}^d$ with i.i.d. Gaussian $\mathcal{N}(0, \frac{1}{d})$ entries. We recall a few facts:

- (Norm) We have $u_i^{\top} u_i \approx 1$. This is standard from the concentration of random vectors in high dimension (see, e.g., [47, Theorem 3.1.1]).
- (Near-orthogonality) For $i \neq j$, we have $u_i^{\top} u_j = O(1/\sqrt{d})$. To see this, denoting $u_i = d^{-1/2}(\tilde{u}_{ik})_k$, where \tilde{u}_{ik} are the unnormalized entries of u_i , note that we have

$$\sqrt{d}u_i^{\top}u_j = \frac{1}{\sqrt{d}} \sum_{k=1}^d \tilde{u}_{ik} \tilde{u}_{jk} \to \mathcal{N}(0,1),$$

by the central limit theorem, since for each k, the quantities $\tilde{u}_{ik}\tilde{u}_{jk}$ are zero-mean, unit-variance, i.i.d. random variables.

- (Remapping: norm) If W is a Gaussian random matrix with i.i.d. $\mathcal{N}(0, \frac{1}{d})$ entries, then for any fixed x we have $||Wx|| \approx ||x||$. This follows from Johnson-Lindenstrauss (see, e.g., [47, Lemma 5.3.2 and Exercise 5.3.3]). In particular, if x is a normalized Gaussian embedding as above, then $||Wx|| \approx 1$.
- (Remapping: near-orthogonality) Consider a random vector $x = \frac{1}{\sqrt{d}}\tilde{x}$ and a random matrix $W = \frac{1}{\sqrt{d}}\tilde{W}$, where the entries of \tilde{x} and \tilde{W} are i.i.d. $\mathcal{N}(0,1)$. Then x and Wx are nearly orthogonal. To see this, note that $\mathbb{E}[x^\top Wx] = \mathbb{E}[x^\top \mathbb{E}[W]x] = 0$, and the variance is

$$\begin{split} \mathbb{E}(x^{\top}Wx)^2 &= \mathbb{E}\sum_{i,j} x_i^2 W_{ij}^2 x_j^2 \\ &= \frac{1}{d^3} \mathbb{E}\sum_i \tilde{x}_i^4 \tilde{W}_{ii}^2 + \mathbb{E}\sum_{i \neq j} \tilde{x}_i^2 \tilde{x}_j^2 \tilde{W}_{ij}^2 \\ &= \frac{1}{d^3} \left(dM_4 M_2 + \frac{d(d-1)}{2} M_2^3 \right) = O\left(\frac{1}{d}\right), \end{split}$$

where M_2 and M_4 denote the second and fourth moments of the standard Gaussian, respectively. Then, Chebyshev's inequality implies that $|x^\top Wx| = O(1/\sqrt{d})$ with high probability.

Ensuring appropriate memory lookups then requires such properties to hold for many embeddings and pairs of embeddings, with errors that are small enough to ensure correct associations. This may be achieved with careful union bounds or more powerful concentration results. We do not attempt to do this in a precise manner in this paper, and will generally assume d large enough to satisfy the desired associative memory behaviors, noting that a precise analysis is an important direction for future work.

B Theoretical Insights on Gradient Dynamics

In this section, we provide additional details on the theoretical insights from Section 6, including details on the illustrative example (Section B.1), derivations of gradients w.r.t. key-query matrices at initialization (Section B.2), as well as a study of how the induction head mechanism may develop in a simplified setup, using a sequence of single layer-wise gradient steps in a top-down manner (Section B.3).

B.1 Details on illustrative example

Consider the example discussed in Section 6: we would like to predict y from $x = w_E(y) + p_t$, where p_t is a positional embedding at a random position $t \in [T]$, which we would like to ignore. Further assume that y is uniformly distributed (p(y = k) = 1/N) and consider the matrix obtained after one population gradient step with step-size η starting from an initialization $W_0 = 0$ (so that $\hat{p}_{W_0}(k|x) = 1/N$):

$$W_1 = \frac{\eta}{N} \sum_{k=1}^{N} w_U(k) (\mu_k - \bar{\mu})^{\top}, \tag{11}$$

with $\bar{\mu} = \mathbb{E}[x]$.

Note that we have $\mu_k = w_E(k) + \frac{1}{T} \sum_t p_t$ and $\bar{\mu} = \frac{1}{N} \sum_k w_E(k) + \frac{1}{T} \sum_t p_t$, so that (11) becomes

$$W_1 = \frac{\eta}{N} \sum_{k=1}^{N} w_U(k) (w_E(k) - \bar{w}_E)^\top,$$
 (12)

with $\bar{w}_E := \frac{1}{N} \sum_{k=1}^N w_E(k)$. When d is large enough to ensure near-orthonormal embeddings, we have for any y and t,

$$W_1(w_E(y) + p_t) \approx \frac{\eta}{N} w_U(y) + O\left(\frac{1}{N^2}\right).$$

This implies

$$w_U(k)^{\top} W_1(w_E(y) + p_t) \approx \frac{\eta}{N} \, \mathbb{1}\{k = y\} + O\left(\frac{1}{N^2}\right),$$

as claimed in the main text. The classifier $\hat{y} = \arg \max_k w_U(k)^\top W_1(w_E(y) + p_t)$ then has essentially perfect accuracy, and has learned to ignore the spurious positional embeddings, which are simply exogenous noise.

B.2 Gradients on key-query matrices at initialization

We now derive expressions for population gradients of the attention key-query matrices at zero initialization, noting that random initialization behaves similarly to zero initialization. Although the optimization problems involving these matrices are non-convex, these gradients at initialization lead to associative memories, similar to Lemma 2. When output matrices of the previous layer already encode the desired associations, these gradients can lead to associative memories that focus the attention on the correct key-value pairs.

We begin with the following lemma, which gives the gradient of the loss w.r.t. $W = W_K^2$ at zero initialization. For simplicity, we drop the $d^{-1/2}$ factor from the softmax, which only changes gradients by a multiplicative factor, and thus does not change its form.

Lemma 3 (Gradient of second attention layer). Consider the following loss for predicting the next token y from an attention layer with inputs $X = [x_1, \dots, x_T]$, and value-output matrix $\Phi_2 := W_O^2 W_V^2$:

$$L(W) = \mathbb{E}_{(X,y)}[\ell(y,\xi(X))], \qquad \xi(X) = W_U \Phi_2 X \sigma(X^\top W x_T), \tag{13}$$

with ℓ the cross-entropy loss and $\sigma(u)_t = \frac{e^{u_t}}{\sum_s e^{u_s}}$ for $u \in \mathbb{R}^T$ is the softmax.

The gradient at W=0 is given by

$$\begin{split} \nabla_W L(W) \big|_{W=0} &= \sum_{k=1}^N \mathbb{E}_{(X,y)} \left[(\hat{p}_W(k|X) - \mathbb{1}\{y = k\}) \frac{1}{T} \sum_{t=1}^T w_U(k)^\top \Phi_2 x_t \cdot (x_t - \bar{x}_{1:T}) x_T^\top \right] \\ &= \frac{1}{T} \sum_{k=1}^N \sum_{t=1}^T \mathbb{E}_X [\hat{p}_W(k|X) w_U(k)^\top \Phi_2 x_t \cdot (x_t - \bar{x}_{1:T}) x_T^\top] \\ &- \frac{1}{T} \sum_{k=1}^N \sum_{t=1}^T p(y = k) \mathbb{E}_X [w_U(k)^\top \Phi_2 x_t \cdot (x_t - \bar{x}_{1:T}) x_T^\top \mid y = k] \end{split}$$

with
$$\bar{x}_{1:T} = \frac{1}{T} \sum_{t=1}^{T} x_t$$
.

Now we consider the gradient w.r.t. $W=W_K^1$ at zero initialization, and consier a simplification of the second layer attention to its linearization around $W_K^2=0$. We will see that this still provides first-order information that is sufficient for W_K^1 to be learned.

Lemma 4 (Gradient of first attention layer). Consider the following loss for predicting the next token y from a stack of two attention layers, with all parameters fixed except for $W = W_K^1$, the key-query matrix at the first attention layer:

$$L(W) = \mathbb{E}_{(X,y)}[\ell(y,\xi(X))], \qquad \xi(X) = W_U \Phi_2 X \bar{\sigma}(Z(W)^\top W_2 x_T). \tag{14}$$

Here, $\bar{\sigma}(u_{1:T})_t = \frac{1}{T}(1 + u_t - \frac{1}{T}\sum_{s=1}^T u_s)$ is the linearization of the softmax around 0, and $Z(W) = [z_1(W), \dots, z_T(W)]$ with

$$z_t(W) = \sum_{s=1}^t \Phi_1 x_s \sigma(p_{1:t}^\top W p_t)_s,$$

and $\Phi_{\ell} = W_O^{\ell} W_V^{\ell}$ for $\ell = 1, 2$. The gradient at W = 0 is given by

$$\begin{split} \nabla_{W}L(W)\big|_{W=0} \\ &= \sum_{k=1}^{N} \mathbb{E}_{X} \left[\hat{p}_{W}(k|X) \frac{1}{T} \sum_{t=1}^{T} w_{U}(k)^{\top} \Phi_{2} x_{t} \cdot \frac{1}{t} \sum_{s=1}^{t} (\Phi_{1} x_{s})^{\top} W_{2} x_{T} (p_{s} - \bar{p}_{1:t}) p_{t}^{\top} \right] \\ &- \sum_{k=1}^{N} p(y=k) \, \mathbb{E}_{X} \left[\frac{1}{T} \sum_{t=1}^{T} w_{U}(k)^{\top} \Phi_{2} x_{t} \cdot \frac{1}{t} \sum_{s=1}^{t} (\Phi_{1} x_{s})^{\top} W_{2} x_{T} (p_{s} - \bar{p}_{1:t}) p_{t}^{\top} | y = k \right] \\ &- \sum_{k=1}^{N} \mathbb{E}_{X} \left[\hat{p}_{W}(k|X) w_{U}(k)^{\top} \Phi_{2} \bar{x}_{1:T} \cdot \frac{1}{T} \sum_{t=1}^{T} \frac{1}{t} \sum_{s=1}^{t} (\Phi_{1} x_{s})^{\top} W_{2} x_{T} (p_{s} - \bar{p}_{1:t}) p_{t}^{\top} \right] \\ &+ \sum_{k=1}^{N} p(y=k) \, \mathbb{E}_{X} \left[w_{U}(k)^{\top} \Phi_{2} \bar{x}_{1:T} \cdot \frac{1}{T} \sum_{t=1}^{T} \frac{1}{t} \sum_{s=1}^{t} (\Phi_{1} x_{s})^{\top} W_{2} x_{T} (p_{s} - \bar{p}_{1:t}) p_{t}^{\top} | y = k \right] \end{split}$$

B.3 Learning the induction head mechanism

In this section, we analyze the training dynamics of the induction head mechanism, in the following simplified setup: we consider a single trigger (K = 1), and assume that π_u , π_q , π_o and $\pi_b(\cdot|i)$ are uniform over [N] for any i.

To further simplify the analysis, we consider a loss that only considers sequences of length T where the last input z_T is the second occurrence of the trigger token, and the label $y = z_{T+1}$ is the corresponding output token. We note that this may be easily extended to later occurrencies of the trigger. This is similar to the setup of Figure 1, where the loss is only taken on triggers after the second occurrence: in that case, the loss may be written as a weighted sum of the one we consider here, weighted by the probability of the second (or later) trigger appearing at the given position T.

In practice, when the loss is on all tokens and W_F is also learned, we may expect that W_F quickly learns the global bigram statistics, as we saw empirically in Section 5. Indeed, the current token embedding, which is included in the input superposition, has strong predictive signal compared to the attention layers, which initially mainly appear as noise. This is then similar to the setup of Lemma 1, which provides recovery of bigram statistics when d is large (though we note that the other information from attention layers in the inputs may eventually be used and bias away from perfect recovery, see Figure 4(right)). Once such global estimates are obtained, the expected loss will be mainly dominated by trigger tokens, leading to the setup above.

For simplicity, we thus drop the feed-forward layer W_F in the remainder of this section, focusing on the learning of W_O^2 , W_K^2 and W_K^1 , in this top-down order. We will consider zero-initialization a single gradient steps, noting that random initialization should lead to similar associative memory behaviors when the dimension is large enough, since it leads to a remapping of input embeddings which is near-orthogonal to any output embedding (see Appendix A).

B.3.1 Learning W_O^2

We begin by studying the learning of the second output matrix W_O^2 . In the above data model, we may consider a loss as in Lemma 2 with input-outputs (x, y), where y is the output token of the sequence, and x depends on the random sequence $z_{1:T}$ as

$$x = \frac{1}{T} \sum_{t=1}^{T} W_V^2(w_E(z_t) + \varepsilon_t),$$

where $\varepsilon_t = p_t + \frac{1}{t} \sum_{s=1}^t \Phi_1(w_E(z_s) + p_s)$ with $\Phi_1 = W_O^1 W_V^1$, is a "noise" vector from the residual streams, containing positional embeddings as well as an average attention output from the first layer. In practice, the logit predictions are of the form $W_U(W_O^2 x + \varepsilon_T)$ due to residual connections, but we ignore the term $W_U \varepsilon_T$ for simplicity, noting that it is near-zero when d is large.

After a gradient step on W_O^2 with step-size η , starting from zero-initialization (so that $\hat{p}(k|x) = p(y = k) = 1/N$ for all x), Lemma 2 yields

$$W_O^2 = \frac{\eta}{N} \sum_{k=1}^N w_U(k) (\mathbb{E}[x|y=k] - \mathbb{E}[x])^\top.$$
 (15)

Now, consider the random variables q (trigger token), o (output token), t_o (position of the first occurrence of the output token). In our simplified data model, q and t_o have the same distribution regardless of the conditioning on y = k, while o is equal to k when y = k, while it is uniform in [N] without this condition. The sequence $z_{1:T}$ has the same distribution in either $p(\cdot)$ or $p(\cdot|y = k)$, except for the token z_{t_o} .

Then, we may write:

$$\mathbb{E}[x|y=k] - \mathbb{E}[x] = \frac{1}{T} \left(\mathbb{E}[W_V^2 w_E(z_{t_o})|y=k] - \mathbb{E}[W_V^2 w_E(z_{t_o})] \right) + \frac{1}{T} \left(\mathbb{E}\left[\sum_{t=t_o}^T W_V^2 \varepsilon_t | y=k\right] - \mathbb{E}\left[\sum_{t=t_o}^T W_V^2 \varepsilon_t\right] \right),$$

since ε_t is independent of o when $t < t_o$. Noting that ε_t only depends on z_{t_o} and thus on y through the first layer attention, we have

$$\mathbb{E}[x|y=k] - \mathbb{E}[x] = \frac{1}{T} W_V^2(w_E(k) - \bar{w}_E)$$

$$+ \frac{1}{T} \left(\mathbb{E}\left[\sum_{t=t_o}^T \frac{1}{t} W_V^2 \Phi_1 w_E(z_{t_o}) | y = k \right] - \mathbb{E}\left[\sum_{t=t_o}^T \frac{1}{t} W_V^2 \Phi_1 w_E(z_{t_o}) \right] \right)$$

$$= \frac{1}{T} W_V^2(w_E(k) - \bar{w}_E) + \frac{\tau}{T} W_V^2 \Phi_1(w_E(k) - \bar{w}_E),$$

where $\tau := \mathbb{E}\left[\sum_{t=t_o}^T \frac{1}{t}\right]$, and $\bar{w}_E = \frac{1}{N}\sum_{k=1}^N w_E(k)$. Thus, (15) becomes

$$W_O^2 = \frac{\eta}{NT} \sum_{k=1}^N w_U(k) (W_V^2(w_E(k) - \bar{w}_E))^\top + \frac{\eta \tau}{NT} \sum_{k=1}^N w_U(k) (W_V^2 \Phi_1(w_E(k) - \bar{w}_E))^\top,$$
(16)

so that when d is learn enough to ensure near-orthonormal embeddings, we have

$$w_U(k)^{\top} W_O^2 W_V^2 w_E(j) \approx \frac{\eta}{NT} \mathbb{1}\{k = j\} + O\left(\frac{\eta}{N^2 T}\right)$$
$$w_U(k)^{\top} W_O^2 W_V^2 \Phi_1 w_E(j) \approx \frac{\eta \tau}{NT} \mathbb{1}\{k = j\} + O\left(\frac{\eta \tau}{N^2 T}\right),$$

where the $O(\cdot)$ terms are due to the \bar{w}_E elements. The first line yields a behavior that matches desired associative memory in (7) of Section 4.2 when N is large. The second line shows additional spurious associations that are stored in W_O^2 due to the output of the first layer attention, but which may be "cleaned up" once the attention layers start focusing on the correct tokens.

Finally, we note that despite the recovery of these useful associations after one gradient step, the predictions with this estimate W_O^2 are still near-random, since in the bag-of-words setup with average attention, the output token cannot be distinguished from any other token in the sequence in our model (except perhaps the trigger token, which is guaranteed to appear twice, but does not provide any signal to infer the output token, since the two are independent).

B.3.2 Learning W_K^2

Now assume that W_O^2 is as in (16). As argued above, the predictions $\hat{p}(k|x)$ are essentially random 1/N in our model for $W_K^2 = 0$, so that after one gradient step on W_K^2 with learning rate η , Lemma 3 yields:

$$W_K^2 = \frac{\eta}{TN} \sum_{k,t} \left(\mathbb{E}[w_U(k)^{\top} \Phi_2 x_t \cdot (x_t - \bar{x}) x_T^{\top} \mid y = k] - \mathbb{E}[w_U(k)^{\top} \Phi_2 x_t \cdot (x_t - \bar{x}) x_T^{\top}] \right), \tag{17}$$

where x_t are the inputs to the second attention layer, given by

$$x_t = x_{t,0} + x_{t,1} (18)$$

$$x_{t,0} = w_E(z_t) + p_t (19)$$

$$x_{t,1} = \frac{1}{t} \sum_{s=1}^{t} \Phi_1(w_E(z_s) + p_s).$$
 (20)

From now on, we consider a simplified architecture where only $x_{t,0}$ are fed as queries and values, while only $x_{t,1}$ are fed as keys. Using the fact that trigger tokens q are sampled uniformly (i.e., $\pi_q = 1/N$), we have

$$W_K^2 = \frac{\eta}{TN} \sum_{k=1}^N \sum_{t=1}^T \left(\mathbb{E}[A_{t,k} \mid y = k] - \mathbb{E}_X[A_{t,k}] \right)$$
 (21)

$$= \frac{\eta}{TN^2} \sum_{k=1}^{N} \sum_{t=1}^{T} \sum_{j=1}^{N} \left(\mathbb{E}[A_{t,k} \mid y = k, q = j] - \mathbb{E}[A_{t,k} \mid q = j] \right)$$
 (22)

where

$$A_{t,k} = w_U(k)^{\top} \Phi_2 x_{t,0} \cdot (x_{t,1} - \bar{x}_1) x_{T,0}^{\top}, \tag{23}$$

with $\bar{x}_1 = \frac{1}{T} \sum_t x_{t,1}$. Now, note that we have $w_U(k)^{\top} \Phi_2 x_{t,0} \approx \alpha \mathbb{1}\{z_t = k\}$ with $\alpha = \eta/TN$ by (16), and $x_{T,0} = w_E(q) + p_T$. This yields

$$W_K^2 \approx \frac{\alpha \eta}{TN^2} \sum_{j=1}^N \sum_{k=1}^N \Delta_{k,j} (w_E(j) + p_T)^\top,$$
 (24)

with

$$\Delta_{k,j} := \mathbb{E}\left[\sum_{t=1}^{T} \mathbb{1}\{z_t = k\}(x_{t,1} - \bar{x}_1)|y = k, q = j\right] - \mathbb{E}\left[\sum_{t=1}^{T} \mathbb{1}\{z_t = k\}(x_{t,1} - \bar{x}_1)|q = j\right]$$
$$= \Delta_{k,j}^o + \Delta_{k,j}^q + \Delta_{k,j}^r,$$

where the three terms split the sum inside the expectation

$$\begin{split} & \Delta_{k,j}^o := \mathbb{E} \left[\mathbb{1} \{ z_{t_o} = k \} (x_{t_o,1} - \bar{x}_1) | y = k, q = j \right] - \mathbb{E} \left[\mathbb{1} \{ z_{t_o} = k \} (x_{t_o,1} - \bar{x}_1) | q = j \right] \\ & \Delta_{k,j}^q := \mathbb{E} \left[\sum_{t \in \mathcal{T}_q} \mathbb{1} \{ z_t = k \} (x_{t,1} - \bar{x}_1) | y = k, q = j \right] - \mathbb{E} \left[\sum_{t \in \mathcal{T}_q} \mathbb{1} \{ z_t = k \} (x_{t,1} - \bar{x}_1) | q = j \right] \\ & \Delta_{k,j}^r := \mathbb{E} \left[\sum_{t \in \mathcal{T}_r} \mathbb{1} \{ z_t = k \} (x_{t,1} - \bar{x}_1) | y = k, q = j \right] - \mathbb{E} \left[\sum_{t \in \mathcal{T}_r} \mathbb{1} \{ z_t = k \} (x_{t,1} - \bar{x}_1) | q = j \right], \end{split}$$

where $\mathcal{T}_q = \{t_o - 1, T\}$ and $\mathcal{T}_r = [T] \setminus \{t_o, t_o - 1, T\}$ (recall that t_o is a random variable, corresponding to the first occurrence of the output token, so that these sets are random).

We will now show that $\Delta_{k,j}^o$ carries the desired signal for the appropriate induction head associative memory, while $\Delta_{k,j}^q$ and $\Delta_{k,j}^r$ are negligible, for N large enough.

Controlling $\Delta_{k,j}^o$. For $t=t_o$, noting that $z_{t_o}=y$, we have

$$\begin{split} \Delta_{k,j}^o &= \mathbb{E}\left[\mathbb{1}\{y=k\}(x_{t_o,1} - \bar{x}_1)|y=k, q=j\right] - \mathbb{E}\left[\mathbb{1}\{y=k\}(x_{t_o,1} - \bar{x}_1)|q=j\right] \\ &= \left(1 - \frac{1}{N}\right) \mathbb{E}\left[x_{t_o,1} - \bar{x}_1|y=k, q=j\right] \\ &= \frac{N-1}{N} \left(\bar{p} + \sum_{i=1}^N a_{k,j,i} \Phi_1 w_E(i)\right), \end{split}$$

with $a_{k,j,i} \approx (\Phi_1 w_E(i))^\top \mathbb{E}[x_{t_o,1} - \bar{x}_1 | y = k, q = j]$ thanks to near-orthonormality, and

$$\bar{p} = \mathbb{E}_{t_o} \left[\frac{1}{t_o} \sum_{s=1}^{t_o} p_s - \frac{1}{T} \sum_{t=1}^{T} \frac{1}{t} \sum_{s=1}^{t} p_s \right]$$

is a spurious positional mixture.

We then distinguish the following cases:

• If $j \neq k$ and i = j, since the trigger token j only appears at positions $t_o - 1$ and T, we have

$$a_{k,j,i} \approx \mathbb{E}_{t_o} \left[\frac{1}{t_o} - \frac{1}{T} \sum_{t=t_o-1}^{T} \frac{1}{t} - \frac{1}{T^2} \right] =: \gamma_T.$$

We may expect t_o to be concentrated around T/2, in which case $\gamma_T \gtrsim \frac{2}{T} - \frac{1}{T} - \frac{1}{T^2} \ge \frac{C}{T} > 0$ for T larger than a small constant.

• If j = k = i, the two occurrences of the trigger happen one after the other, so it must be that $t_o = T$. Then

$$a_{k,j,i} \approx \frac{2}{T} - \frac{1}{T(T-1)} - \frac{2}{T^2} = \frac{2}{T} + O\left(\frac{1}{T^2}\right),$$

for T larger than a small constant.

• If $i \neq j = k$, all tokens up to position $t_o - 2 = T - 2$ are i.i.d. uniform in $[N] \setminus \{j\}$, so that

$$a_{k,j,i} \approx \frac{T-2}{T(N-1)} - \frac{1}{T} \left((T-2) \cdot \frac{1}{N-1} + \frac{T-2}{(T-1)(N-1)} + \frac{T-2}{T(N-1)} \right) = O\left(\frac{1}{N}\right)$$

• If $i \neq j$ and $j \neq k$, all tokens except at positions $t_o - 1$, t_o and T (we have $t_o < T$) are uniform in $[N] \setminus \{j\}$. The triggers do not contribute anything to $a_{k,j,i}$ since $i \neq j$, and the output token may be also randomized by taking the average over $k \in [N] \setminus \{j\}$. We thus obtain

$$\frac{1}{N-1} \sum_{k \neq j} a_{k,j,i} \approx O\left(\frac{1}{N}\right).$$

In summary, we obtain

$$\frac{1}{N} \sum_{k=1}^{N} a_{k,j,i} \approx \begin{cases} O\left(\frac{1}{N}\right), & \text{if } i \neq j \\ \Omega\left(\frac{1}{T}\right), & \text{if } i = j. \end{cases}$$

Thus, when N is large, while T is moderate, the above sum leads to more signal in the i = j terms compared to $i \neq j$. In particular, this yields

$$(\Phi_1 w_E(i))^{\top} \left(\frac{1}{N} \sum_{k=1}^N \Delta_{k,j}^o \right) \approx \begin{cases} O\left(\frac{1}{N}\right), & \text{if } i \neq j \\ \Omega\left(\frac{1}{T}\right), & \text{if } i = j, \end{cases}$$

so that this component in (24) acts precisely like the desired associative memory in (7).

It remains to show that the other components are negligible compared to this. It then suffices to show:

$$\frac{1}{N} \sum_{k=1}^{N} (\Delta_{k,j}^{q} + \Delta_{k,j}^{r}) \approx o\left(\frac{1}{T}\right).$$

Controlling $\Delta_{k,j}^q$. For $t \in \mathcal{T}_q$, note that we always have $z_t = j$ in the expectations, so that $\Delta_{k,j}^q = 0$ unless k = j. For k = j, we have $\Delta_{k,j}^q = O(1)$, so that

$$\frac{1}{N} \sum_{k=1}^{N} \Delta_{k,j}^{q} = O\left(\frac{1}{N}\right).$$

Controlling $\Delta_{k,j}^r$. Using that $||x_{t,1} - \bar{x}_1|| \le C = O(1)$ for all t, we provide the following crude bound via the triangle inequality and Hölder inequality:

$$\Delta_{k,j}^r = \mathbb{E}\left[\sum_{t \in \mathcal{T}_r} \mathbb{1}\{z_t = k\}(x_{t,1} - \bar{x}_1)|y = k, q = j\right] - \mathbb{E}\left[\sum_{t \in \mathcal{T}_r} \mathbb{1}\{z_t = k\}(x_{t,1} - \bar{x}_1)|q = j\right]$$
$$\|\Delta_{k,j}^r\| \le C\left(\mathbb{E}\left[\sum_{t \in \mathcal{T}_r} \mathbb{1}\{z_t = k\}|y = k, q = j\right] + \mathbb{E}\left[\sum_{t \in \mathcal{T}_r} \mathbb{1}\{z_t = k\}|q = j\right]\right) \le \frac{2CT}{N},$$

since z_t is independent of y given $t \in \mathcal{T}_r$ and thus is uniform in $[N] \setminus \{j\}$, and $|\mathcal{T}_r| \leq T$. We note, however, that $\Delta_{k,j}^r$ may be controlled much more finely by leveraging the similarities between the distributions of $z_t, t \in \mathcal{T}_r$ with or without conditioning on y.

Overall, we have shown that up to some spurious positional embeddings, W_K^2 behaves as the desired associative memory from (7) when N is large enough, satisfying:

$$(\Phi_1 w_E(i))^\top W_K^2 w_E(j) \approx \frac{\alpha \eta}{TN} \left\{ \Omega\left(\frac{1}{T}\right) \mathbb{1}\{i=j\} + O\left(\frac{T}{N}\right) \right\}$$
 (25)

B.3.3 Learning W_K^1

We now assume that W_O^2 and W_K^2 have learned the correct associations, and consider one gradient step away from zero-initialization on W_K^1 . Note that when $W_K^1 = 0$, the predictions of the model are still often near random chance. Indeed, the second layer attention will attend to all tokens starting at the first occurrence of the trigger, since all such tokens contain $\Phi_1 w_E(q)$ in their average attention, which activates the second-layer attention head. Then the output is likely to predict the trigger itself, which will be an incorrect prediction most of the time.

We may thus consider $\hat{p}(k|X) = 1/N$ at this stage as well. We also consider a simplified architecture where the first layer attention only uses positional embeddings in the key-query matrix, and only token embeddings in the value-output matrix. In particular, we have $x_t = w_E(z_t)$. Lemma 4 then gives the following form for W_K^1 after one gradient step of step-size η :

$$\begin{split} W_K^1 &= \frac{\eta}{N} \sum_{k=1}^N \mathbb{E}_X \left[\frac{1}{T} \sum_{t=1}^T w_U(k)^\top \Phi_2 x_t \cdot \frac{1}{t} \sum_{s=1}^t (\Phi_1 x_s)^\top W_K^2 x_T(p_s - \bar{p}_{1:t}) p_t^\top | y = k \right] \\ &- \frac{\eta}{N} \sum_{k=1}^N \mathbb{E}_X \left[\frac{1}{T} \sum_{t=1}^T w_U(k)^\top \Phi_2 x_t \cdot \frac{1}{t} \sum_{s=1}^t (\Phi_1 x_s)^\top W_K^2 x_T(p_s - \bar{p}_{1:t}) p_t^\top \right] \\ &- \frac{\eta}{N} \sum_{k=1}^N \mathbb{E}_X \left[w_U(k)^\top \Phi_2 \bar{x}_{1:T} \cdot \frac{1}{T} \sum_{t=1}^T \frac{1}{t} \sum_{s=1}^t (\Phi_1 x_s)^\top W_K^2 x_T(p_s - \bar{p}_{1:t}) p_t^\top | y = k \right] \\ &+ \frac{\eta}{N} \sum_{k=1}^N \mathbb{E}_X \left[w_U(k)^\top \Phi_2 \bar{x}_{1:T} \cdot \frac{1}{T} \sum_{t=1}^T \frac{1}{t} \sum_{s=1}^t (\Phi_1 x_s)^\top W_K^2 x_T(p_s - \bar{p}_{1:t}) p_t^\top \right]. \end{split}$$

Note that since W_Q^2 and W_K^2 already captured the desired associations at this stage, we have

$$w_U(k)^{\top} \Phi_2 x_t \approx \alpha \mathbb{1}\{z_t = k\}$$
 and $(\Phi_1 x_s)^{\top} W_K^2 x_T \approx \alpha' \mathbb{1}\{z_s = z_T\},$

for some $\alpha, \alpha' > 0$. Recall that in our model, we have $z_T = q$ with probability one (q is the trigger token), and that q only appears twice: once at position $t_q := t_o - 1 < T$ and once at position T. We then have, for any t > 1,

$$W_K^1 p_t \approx \frac{\eta \alpha \alpha'}{NTt} \sum_{k=1}^{N} (A_{t,k} - B_{t,k} - C_{t,k} + D_{t,k}),$$

with

$$A_{t,k} = \mathbb{E}[\mathbb{1}\{z_t = k\} \, \mathbb{1}\{t_q \le t\} (p_{t_q} - \bar{p}_{1:t}) | y = k] \tag{26}$$

$$B_{t,k} = \mathbb{E}[\mathbb{1}\{z_t = k\} \, \mathbb{1}\{t_q \le t\}(p_{t_q} - \bar{p}_{1:t})] \tag{27}$$

$$C_{t,k} = \mathbb{E}[r_k \, \mathbb{1}\{t_q \le t\}(p_{t_q} - \bar{p}_{1:t})|y = k] \tag{28}$$

$$D_{t,k} = \mathbb{E}[r_k \, \mathbb{1}\{t_q \le t\}(p_{t_q} - \bar{p}_{1:t})],\tag{29}$$

where $r_k := \frac{1}{T} \sum_{t=1}^{T} \mathbb{1}\{z_t = k\}$. We have

$$\begin{split} A_{t,k} &= \mathbb{E}[\mathbbm{1}\{z_t \!=\! k\} (\mathbbm{1}\{t_q = t-1\} + \mathbbm{1}\{t_q \in [t-2] \cup \{t\}\}) (p_{t_q} - \bar{p}_{1:t}) | y \!=\! k] \\ &= \mathbb{P}(t_q = t-1 | y = k) (p_{t-1} - \bar{p}_{1:t}) + \frac{1}{N} \sum_{s \in [t-2] \cup \{t\}} \mathbb{P}(t_q = s | y = k) (p_s - \bar{p}_{1:t}) \\ &= \mathbb{P}(t_q = t-1) (p_{t-1} - \bar{p}_{1:t}) + \frac{1}{N} \sum_{s \in [t-2] \cup \{t\}} \mathbb{P}(t_q = s) (p_s - \bar{p}_{1:t}) \\ &= \mathbb{P}(t_q = t-1) (p_{t-1} - \bar{p}_{1:t}) + O\left(\frac{1}{N}\right), \end{split}$$

since the distribution of t_q is the same regardless of y. We proceed similarly for the other quantities and obtain the following:

$$B_{t,k} = O\left(\frac{1}{N}\right)$$

$$C_{t,k} = \frac{\mathbb{P}(t_q = t - 1)}{T}(p_{t-1} - \bar{p}_{1:t}) + O\left(\frac{1}{N}\right)$$

$$D_{t,k} = O\left(\frac{1}{N}\right).$$

This yields the following associative memory behavior, for t > 1:

$$p_s^\top W_K^1 p_t \approx \frac{\eta \alpha \alpha'(T-1)}{T^2 t} \left\{ \mathbb{P}(t_q = t-1) \left(\mathbbm{1}\{s = t-1\} - \frac{1}{t} \, \mathbbm{1}\{s \in [t]\} \right) + O\left(\frac{1}{N}\right) \right\},$$

which matches the desired "previous token head" behavior from (7) when N is large.

C Other Proofs

C.1 Proof of Lemma 1

Proof. Recall the form of the cross-entropy loss for classification with K classes:

$$\ell(y,\xi) = -\sum_{k=1}^{N} \mathbb{1}\{y = k\} \log \frac{e^{\xi_k}}{\sum_{j} e^{\xi_j}}.$$

Its derivatives take the form

$$\frac{\partial \ell}{\partial \xi_k}(y,\xi) = s(\xi)_k - \mathbb{1}\{y = k\},\,$$

with $s(\xi)_k = \frac{e^{\xi_k}}{\sum_j e^{\xi_j}}$ the softmax.

The gradient of L is then given by

$$\nabla_{W}L(W) = \mathbb{E}_{(z,y)} \left[\sum_{k=1}^{N} \frac{\partial \ell}{\partial \xi_{k}} (y, W_{U}Ww_{E}(z)) \nabla_{W} (w_{U}(k)^{\top}Ww_{E}(z)) \right]$$

$$= \mathbb{E}_{(z,y)} \left[\sum_{k=1}^{N} (\hat{p}_{W}(k|z) - \mathbb{1}\{y = k\}) w_{U}(k) w_{E}(z)^{\top} \right]$$

$$= \sum_{k=1}^{N} \mathbb{E}_{z} [\mathbb{E}_{y} [(\hat{p}_{W}(k|z) - \mathbb{1}\{y = k\}) w_{U}(k) w_{E}(z)^{\top} \mid z]]$$

$$= \sum_{k=1}^{N} \mathbb{E}_{z} [(\hat{p}_{W}(k|z) - \mathbb{E}_{y} [\mathbb{1}\{y = k\} | z]) w_{U}(k) w_{E}(z)^{\top}],$$

which yields the desired result.

C.2 Proof of Lemma 2

Proof. Using similar steps as the proof of Lemma 1, we have

$$\nabla_{W}L(W) = \mathbb{E}_{(x,y)} \left[\sum_{k=1}^{N} \frac{\partial \ell}{\partial \xi_{k}} (y, W_{U}Wx) \nabla_{W}(w_{U}(k)^{\top}Wx) \right]$$

$$= \mathbb{E}_{(x,y)} \left[\sum_{k=1}^{N} (\hat{p}_{W}(k|x) - \mathbb{1}\{y = k\}) w_{U}(k) x^{\top} \right]$$

$$= \sum_{k=1}^{N} w_{U}(k) \mathbb{E}_{x} [\hat{p}_{W}(k|x) x]^{\top} - \sum_{k=1}^{N} \mathbb{E}_{y} [\mathbb{1}\{y = k\} w_{U}(k) \mathbb{E}[x|y]^{\top}]$$

$$= \sum_{k=1}^{N} w_{U}(k) \mathbb{E}_{x} [\hat{p}_{W}(k|x) x]^{\top} - \sum_{k,j=1}^{N} p(y = j) \mathbb{1}\{j = k\} w_{U}(k) \mathbb{E}[x|y = j]^{\top}$$

$$= \sum_{k=1}^{N} p(y = k) w_{U}(k) (\hat{\mu}_{k} - \mu_{k})^{\top},$$

with $\hat{\mu}_k = p(y=k)^{-1} \mathbb{E}_x[\hat{p}_W(k|x)x]$ and $\mu_k = \mathbb{E}[x|y=k]$.

C.3 Proof of Lemma 3

Proof. To better isolate the role of keys from values, we denote the keys that are fed into the matrix W by $Z = [z_1, \ldots, z_T] \in \mathbb{R}^{d \times T}$, while the query is simply x_T . In practice we have Z = X, and both are superpositions of potentially multiple embeddings (if W is part of the second attention layer, these are the token embedding, positional embedding, and the output of the first attention layer).

The gradient of the loss at W=0 writes:

$$\nabla_W L(W)\big|_{W=0} = \mathbb{E}_{(X,Z,y)} \left[\sum_{k=1}^N \frac{\partial \ell}{\partial \xi_k} (y,\xi) \cdot \nabla_W (w_U(k)^\top \Phi_2 X \sigma(Z^\top W x_T)) \big|_{W=0} \right]$$

$$= \mathbb{E}_{(X,Z,y)} \left[\sum_{k=1}^N (\hat{p}_W(k|X,Z) - \mathbb{I}\{y=k\}) \cdot \nabla_W (w_U(k)^\top \Phi_2 X \sigma(Z^\top W x_T)) \big|_{W=0} \right].$$
(30)

We have

$$\begin{split} \nabla_{W}(w_{U}(k)^{\top} \Phi_{2} X \sigma(Z^{\top} W x_{T})) \big|_{W=0} &= \sum_{t=1}^{T} w_{U}(k)^{\top} \Phi_{2} x_{t} \cdot \nabla_{W}(\sigma(Z^{\top} W x_{T})_{t}) \\ &= \frac{1}{T} \sum_{t=1}^{T} w_{U}(k)^{\top} \Phi_{2} x_{t} \cdot (z_{t} - \bar{z}_{1:T}) x_{T}^{\top}, \end{split}$$

where $\bar{z}_{1:T} = \frac{1}{T} \sum_t z_t$, and we used the fact that

$$\frac{\partial}{\partial u_s} \sigma(u)_t \Big|_{u=0} = \frac{1}{T} \mathbb{1}\{t=s\} - \frac{1}{T^2}.$$
 (32)

The gradient (31) now writes

$$\nabla_W L(W)\big|_{W=0} = \sum_{k=1}^N \mathbb{E}_{(X,Z)}[(\hat{p}_W(k|X,Z) - \mathbb{1}\{y=k\}) \frac{1}{T} \sum_{t=1}^T w_U(k)^\top \Phi_2 x_t \cdot (z_t - \bar{z}_{1:T}) x_T^\top],$$

and the result follows. \Box

C.4 Proof of Lemma 4

Proof. The linearization of the second layer softmax around zero takes the following form:

$$\bar{\sigma}(Z^{\top}W_2x_T)_t = \frac{1}{T}(1 + z_t^{\top}W_2x_T - \bar{z}_{1:T}^{\top}W_2x_T),$$

with $z_t = \sum_{s=1}^t \Phi_1 x_s \sigma(p_{1:t}^\top W p_t)_s$ the output of the first attention layer.

$$\begin{aligned} \xi_k &= \sum_{t=1}^T w_U(k)^\top \Phi_2 x_t \bar{\sigma}(Z^\top W_2 x_T) \\ &= \frac{1}{T} \sum_{t=1}^T w_U(k)^\top \Phi_2 x_t + \frac{1}{T} \sum_{t=1}^T w_U(k)^\top \Phi_2 x_t \sum_{s=1}^t (\Phi_1 x_s)^\top W_2 x_T \sigma(p_{1:t}^\top W p_t)_s \\ &- w_u(k)^\top \Phi_2 \bar{x}_{1:T} \cdot \frac{1}{T} \sum_{t=1}^T \sum_{s=1}^t (\Phi_1 x_s)^\top W_2 x_T \sigma(p_{1:t}^\top W p_t)_s. \end{aligned}$$

Then,

$$\left. \nabla_W L(W) \right|_{W=0} \tag{33}$$

$$= \mathbb{E}_{(X,y)} \left[\sum_{k=1}^{N} \frac{\partial \ell}{\partial \xi_k} (y,\xi) \cdot \nabla_W \xi_k \big|_{W=0} \right]$$
(34)

$$= \mathbb{E}_{(X,y)} \left[\sum_{k=1}^{N} \frac{\partial \ell}{\partial \xi_k} (y, \xi) \frac{1}{T} \sum_{t=1}^{T} w_U(k)^{\top} \Phi_2 x_t \frac{1}{t} \sum_{s=1}^{t} (\Phi_1 x_s)^{\top} W_2 x_T (p_s - \bar{p}_{1:t}) p_t^{\top} \right]$$
(35)

$$-\mathbb{E}_{(X,y)} \left[\sum_{k=1}^{N} \frac{\partial \ell}{\partial \xi_k} (y, \xi) w_U(k)^{\top} \Phi_2 \bar{x}_{1:T} \cdot \frac{1}{T} \sum_{t=1}^{T} \frac{1}{t} \sum_{s=1}^{t} (\Phi_1 x_s)^{\top} W_2 x_T (p_s - \bar{p}_{1:t}) p_t^{\top} \right], \tag{36}$$

using (32). The result follows by using $\frac{\partial \ell}{\partial \xi_k}(y,\xi) = \hat{p}(k|\xi) - \mathbb{1}\{y=k\}.$

D Experiment Details and Additional Experiments

In this section, we present additional details on the experiments, as well as additional results.

Computing setup. We use Pytorch and each run uses a single GPU, along with 60 CPU cores for real-time data generation. We will make our code available upon publication.

Hyperparameters. We now provide the hyperparameters used in each figure. The SGD step-size is denoted η . We fix the momentum parameter to 0.9 and the weight decay parameter to 10^{-4} . U denotes the uniform distribution over [N].

- Figure 2: K = 3, $\pi_q = \pi_u$ (random triggers) or Q is the K most likely elements of π_u , $\pi_o = U$, d = 128, $d_{hidden} = 4 \times 128$ (hidden dimension of the feed-forward MLPs), $\eta = 0.2$.
- Figure 3: K = 5, $\pi_q = \pi_u$ (random triggers), $\pi_o = U$, d = 128, $\eta = 0.2$.
- Figure 4(left) and Figure 5: $\pi_o = U$, d = 128, $\eta = 1$. For random triggers we use $\pi_q = \pi_u$. For K = 1 with fixed frequent trigger, the only trigger is the most probable token according to π_u , while for K = 5 with fixed rare triggers, the five triggers are the 6-th to 10-th most probable tokens according to π_u .

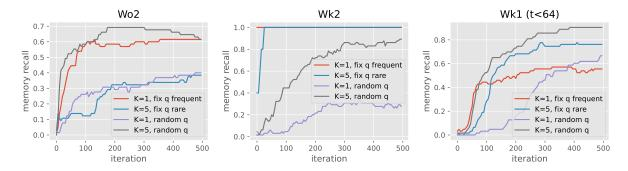


Figure 5: Memory recall probes for the setting of Figure 4(left).

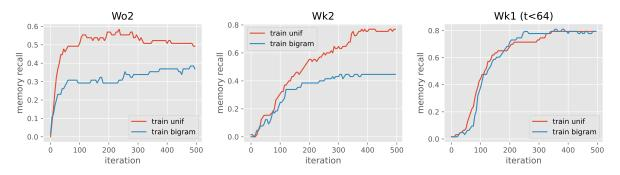


Figure 6: Memory recall probes for the setting of Figure 4(center).

- Figure 4(center): K = 3, $\pi_q = \pi_u$ (random triggers), $\pi_o = U$ or $\pi_o = \pi_b$ (conditioned on the trigger), d = 128, $\eta = 1$.
- Figure 4(right): K = 3, $\pi_q = \pi_u$ (random triggers), $\pi_o = U$, d = 128, $\eta = 1$.

Memory recall probes and data-distributional properties. Figure 5 and Figure 6 show the evolution of the different memory probes for the settings considered in Figure 4(left,center). Figure 5 highlights that associative memories for the induction head are slower to learn when using few triggers (small K), rare fixed triggers, or random triggers (note that the probe for W_K^2 with fixed triggers only shows recall accuracy on the set of triggers Q, which is an easier task). Figure 6 shows that using uniform output tokens can lead to better fitting of W_O^2 and W_K^2 compared to using output tokens sampled from bigrams. In addition to the increased diversity when using uniform outputs, this may also be due to the fact that bigram outputs are already well predicted using global statistics with just the feed-forward layer, hence the gradient signal on such well-predicted tokens may not propagate through the induction head mechanism. In contrast, the recall accuracy for W_K^1 is comparable for both settings, since the previous token head is useful at all positions regardless of the output token distribution.

Effect of dimension. Recall that our study of associative memories with random embeddings requires large dimension d in order to ensure near-orthogonality, and thus store input-output pairs more effectively. In Figure 7, we evaluate the recall accuracy for W_O^2 for varying dimension, when training it by itself, and only on the output tokens (as in Figure 3). We see that higher dimension leads to faster learning of the memory, in particular d=128 seems sufficient for fast learning after just a few iterations with a tuned learning rate. If the learning rate isn't tuned, we notice that there is a further slowdown for low dimension, which might be due to issues with standard parameterization of neural networks at initialization [52]. Note that learning W_O^2 alone is a convex optimization problem, and we hypothesize that higher dimension makes the problem better

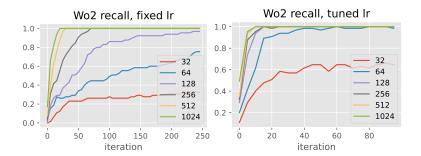


Figure 7: Effect of dimension on learning W_Q^2 alone, with fixed or tuned learning rate.

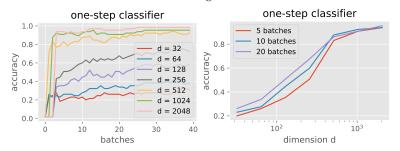


Figure 8: Accuracy of one-step estimate of W_O^2 with varying dimension and number of batches used for computing expectations. Each batch consists of 32 sequences of 256 tokens for a total of 8192 tokens, with K=5 random triggers and uniform outputs.

conditioned, and hence easier to learn. In Figure 8, we show "one-step" recall accuracies for classifying output tokens from the average attention input to W_O^2 , given by

$$R_1 = \frac{1}{N} \sum_{k=1}^{N} \mathbb{1} \left\{ k = \arg \max_{k'} (W_V^2 w_E(k'))^\top (\mu_k - \mu) \right\},\,$$

where $\mu_k = \mathbb{E}[x|y=k]$ and $\mu = \mathbb{E}[x]$, for $x = \frac{1}{t} \sum_{s=1}^t W_V^2 w_E(z_s)$ and $y = z_{t+1}$, when z_t is a trigger token after its first occurrence. Expectations are computed over batches of data of varying sizes and in different dimensions. We call this "one-step" since it is related to the classifier obtained after performing a single gradient step on W_O^2 from zero initialization (see Lemma 2 and Appendix B.3.1). The plots illustrate that this simple one-step model is already able to extract relevant signal from the noisy average attention, after a handful of batches of data, corresponding to tens of thousands of tokens, and that this gets easier as the dimension increases.