Rapidly Evolving Transients in Archival ZTF Public Alerts

WENXIONG LI ^(b), ¹ IAIR ARCAVI ^(b), ^{1,2} EHUD NAKAR ^(b), ¹ ALEXEI V. FILIPPENKO ^(b), ³ THOMAS G. BRINK ^(b), ³ WEIKANG ZHENG, ³ MARCO C. LAM ^(b), ¹ IDO KEINAN ^(b), ¹ SEÁN J. BRENNAN ^(b), ^{4,5} AND NOI SHITRIT ^(b)

¹ The School of Physics and Astronomy, Tel Aviv University, Tel Aviv 69978, Israel

²CIFAR Azrieli Global Scholars program, CIFAR, Toronto, Canada

³Department of Astronomy, University of California, Berkeley, CA 94720-3411, USA

⁴Department of Astronomy, The Oskar Klein Center, Stockholm University, AlbaNova, 106 91 Stockholm, Sweden

⁵School of Physics, O'Brien Centre for Science North, University College Dublin, Belfield, Dublin 4, Ireland

ABSTRACT

We search the archival Zwicky Transient Facility public survey for rapidly evolving transient (RET) candidates based on well-defined criteria between 2018 May and 2021 December. The search yielded 19 bona-fide RET candidates, corresponding to a discovery rate of ~ 5.2 events per year. Even with a Galactic latitude cut of 20°, 8 of the 19 events (~ 42%) are Galactic, including one with a light-curve shape closely resembling that of the GW170817 kilonova (KN). An additional event is a nova in M31. Four out of the 19 events (~ 21%) are confirmed extragalactic RETs (one confirmed here for the first time) and the origin of 6 additional events cannot be determined. We did not find any extragalactic events resembling the GW170817 KN, from which we obtain an upper limit on the volumetric rate of GW170817-like KNe of $R \leq 2,400$ Gpc⁻³ yr⁻¹ (95% confidence). These results can be used for quantifying contaminants to RET searches in transient alert streams, specifically when searching for kilonovae independently of gravitational-wave and gamma-ray-burst triggers.

Keywords: High energy astrophysics; Supernovae; Transient sources; Time domain astronomy

1. INTRODUCTION

Most extragalactic transients discovered by wide-field optical surveys are thermonuclear and core-collapse (CC) supernovae (SNe) with characteristic timescales (i.e., rest-frame time spent above half of their peak brightness, $t_{1/2}$ longer than 10 days (Perley et al. 2020). Over the last decade, optical surveys have discovered a new class of transients with rapidly evolving light curves (on timescales of just a few days). Initially, such rapidly evolving transients (RETs) of a variety of spectral types were studied individually, such as SN 2002bj (officially classified as an SN Ib but with a very peculiar spectrum; Poznanski et al. 2010), SN 2010X (classified as a so-called "point Ia" or SN .Ia; Bildsten et al. 2007; Kasliwal et al. 2010), PTF09uj (SN IIn; Ofek et al. 2010), SN 2005ek (SN Ic; Drout et al. 2013), iPTF15ul (SN Ibn; Hosseinzadeh et al. 2017), iPTF16asu (SN Ic-BL; Whitesides et al. 2017), and SN 2018kzr (McBrien et al. 2019). The *Kepler* space telescope, during its K2 mission, also discovered a RET, KSN 2015K, which was observed with a 30 min cadence (Rest et al. 2018).

With more discoveries, RETs started to be studied in samples. Drout et al. (2014) presented 14 RETs from

Pan-STARRS1 (PS1; Chambers et al. 2016). Arcavi et al. (2016) reported four especially bright RETs with peak luminosities between those of SNe and superluminous SNe (SLSNe; $M_{\text{peak}} \approx -20$ mag) discovered by the Palomar Transient Factory (PTF; Law et al. 2009; Rau et al. 2009) and the SN Legacy Survey (SNLS; Astier et al. 2006). Pursiainen et al. (2018) discovered 72 RETs with the Dark Energy Survey (DES; Flaugher 2005). Perley et al. (2020) classified 14 RETs with the Bright Transient Survey of the Zwicky Transient Facility (ZTF; Bellm et al. 2019; Graham et al. 2019; Fremling et al. 2020a). Recently, Ho et al. (2021) presented 42 RETs from Phase I of ZTF.

Many RETs were found in archival searches and thus have no spectroscopic data. Even those found in real time are challenging to classify spectroscopically given their rapid fading. Those that do have spectra show a variety of characteristics, including blue continua and spectral features associated with normal SNe of various types. This suggests that the RET population is likely heterogeneous in nature.

Several scenarios have been proposed to explain the photometric and spectroscopic properties of RETs, including shock breakout or post-shock cooling emission from a dense wind circumstellar medium (CSM; Ofek et al. 2010) or an extended stellar envelope (Drout et al. 2013; Whitesides et al. 2017), the explosion of a stripped massive star (Tauris et al. 2013; Kleiser & Kasen 2014; Kleiser et al. 2018), white dwarf detonation (Arcavi et al. 2016; McBrien et al. 2019), magnetar spin-down (Arcavi et al. 2016; Whitesides et al. 2017), and CSM interaction (Arcavi et al. 2016). However, limited by the low number of events and their heterogeneity, it is challenging to constrain their distribution among different possible physical origins.

The identification of an electromagnetic counterpart to the gravitational wave (GW) event GW170817 (see LIGO Scientific Collaboration 2017, and references therein) confirmed binary neutron star (BNS) mergers as yet another RET channel, termed a "macronova" (Kulkarni 2005) or "kilonova" (KN; e.g., Li & Paczyński 1998; Rosswog 2005; Metzger et al. 2010; Metzger & Berger 2012; Barnes & Kasen 2013; Tanaka & Hotokezaka 2013; Metzger 2019). The optical/infrared emission of the electromagnetic transient, known as AT 2017gfo, provided evidence for r-process nucleosynthesis in the BNS merger ejecta (e.g., LIGO Scientific Collaboration 2017; Arcavi et al. 2017; Chornock et al. 2017; Coulter et al. 2017; Cowperthwaite et al. 2017; Drout et al. 2017; Díaz et al. 2017; Evans et al. 2017; Hu et al. 2017; Kasliwal et al. 2017; Lipunov et al. 2017; Pian et al. 2017; Shappee et al. 2017; Kilpatrick et al. 2017; Smartt et al. 2017; Tanvir et al. 2017; Utsumi et al. 2017; Valenti et al. 2017; see Nakar 2020 for a recent review). However, AT 2017gfo also left many open questions unanswered, such as the nature of its early blue emission (shock cooling, boosted relativistic ejecta, or low-opacity material; see, e.g., Arcavi 2018, and references therein), and how common the emission properties of this single event are. Recently, Rastinejad et al. (2022) and Troja et al. (2022) discovered a KN candidate in the afterglow of an extended-emission gamma-ray burst (GRB; but see Waxman et al. 2022 for an alternative explanation). In this case, disentangling the GRB afterglow from the KN emission is not trivial, especially at early times. Therefore, stringent constraints on the early blue emission of this event cannot be readily obtained without making assumptions about the afterglow component.

Transient surveys have been optimizing their search strategies to maximize the probability of a KN discovery without GW or GRB triggers. McBrien et al. (2021) presented a marginal KN candidate, AT 2017des, discovered by PS1, though its identification as a KN remains uncertain. Andreoni et al. (2020) searched the first 23 months of ZTF data for candidate KNe, none of which were deemed possible KNe after thorough vetting. Andreoni et al. (2021) introduced a software infrastructure to identify KNe and RETs in real-time ZTF data. They independently found several extragalactic RETs but no KN candidates in 13 months of observations.

Here we perform an independent archival search for unreported KNe and other RETs in Phases I and II of the ZTF public "Northern Sky Survey" which covers declinations $\delta \geq -31^{\circ}$ and Galactic latitudes $|b_{\text{Gal}}| > 7^{\circ}$ (Bellm et al. 2019) from May 2018 to December 2021 (Phase II started in October 2020). Each visible field was scheduled to be observed once in the g band and once in the r band every third night during Phase I and every other night during Phase II. To reduce the number of Galactic variable sources as contaminants, we further restrict the selection here to $|b_{\text{Gal}}| > 20^{\circ}$.

We use the Planck Collaboration et al. (2020) cosmological model throughout. Times are presented in UTC and magnitudes are given in the AB system (Oke & Gunn 1983).

2. METHODS

We query the ZTF public alert stream between 2018 May 04 and 2021 December 18 using the criteria detailed below. Several public astronomical alert brokers filter. store, and deliver ZTF alerts together with contextual information for each alert. Among them are the Automatic Learning for the Rapid Classification of Events (ALeRCE; Förster et al. 2021) broker¹, the Arizona-NOAO Temporal Analysis and Response to Events System (ANTARES; Narayan et al. 2018)², Lasair (Smith et al. 2019³, FINK (Möller et al. 2021)⁴, and Make Alerts Really Simple (MARS; which has been discontinued)⁵. After experimenting with several brokers, we chose ALeRCE for this work (though it could be undertaken with most other brokers as well) owing to its rapid and complete databases, informative website, connections to external archives, and user-friendly PYTHON API access.

2.1. Selection Criteria

Since there is no exact definition of RETs, we need to determine a set of selection criteria to efficiently separate them from the stream of roughly 100,000 alerts per day produced by ZTF. These criteria are based on the

- ² https://antares.noirlab.edu/
- ³ https://lasair-ztf.lsst.ac.uk/
- ⁴ https://fink-broker.org/
- ⁵ https://mars.lco.global/

¹ https://alerce.online/

information provided in the alerts. First, the time span (t) during which RETs are detectable is relatively short. We choose the maximum t to be 30 days (shorter than typical SNe, but longer than the KN AT 2017gfo, in the optical bands). Second, we require that the number of positive subtraction detections (ndet), with a real-bogus score (rb; Mahabal et al. 2019) > 0.5, be > 3 to exclude likely artifacts with few sporadic detections.

The most important parameter of a RET is its magnitude rate of change, $|\Delta m/\Delta t|$, where $\Delta m = m_1 - m_2$ and $\Delta t = t_1 - t_2$ are the magnitude and time differences between two detections or the first detection and the last nondetection of a candidate. Dietrich et al. (2020) and Anand et al. (2021) modeled KN light curves from BNS and neutron-star-black-hole (NSBH) mergers, respectively. Their derived 95% thresholds for the expected decline rates between peak and six days post-peak of NSBH (BNS) KNe are 0.57 (0.60) and 0.39(0.49) mag day⁻¹ in the g and r bands, respectively. To avoid missing KN-like events, we set the lower threshold of the maximum $\mid \Delta m / \Delta t \mid$ of each candidate to 0.4 mag day⁻¹. We further require $\Delta t > 1$ hr and $\Delta m > (\delta m_1 + \delta m_2)$, where δm_i is the uncertainty in each magnitude measurement. Our approach identifies both rapidly rising and rapidly declining transients, which sets it apart from some previous searches (which focused only on rapid decline rates).

Finally, since we aim to discover extragalactic transients, we require that there is a galaxy-like object in the vicinity of each candidate. We achieve this via two approaches: (a) cross-matching each candidate position with the Galaxy List for the Advanced Detector Era (GLADE; Dálya et al. 2018) version 2.3 catalog; and (b) cross-matching with galaxy-like sources (sgscore < 0.5, i.e., more likely a galaxy than a star, based on the star/galaxy separation algorithm of Tachibana & Miller 2018) in PS1 images, which cover the entire footprint of the ZTF survey. In both cases, we use a 100" radius for the cross-match.

To summarize, we select events that

- 1. are detected for < 30 days;
- have ndet > 3 detections with a real-bogus score rb > 0.5;
- 3. have $|\Delta m/\Delta t|_{\text{max}} \ge 0.4 \text{ mag day}^{-1}$;
- 4. (a) are coincident within 100" with a GLADE galaxy, or
 - (b) are coincident within 100'' with a PS1 object having an sgscore < 0.5.

3. RESULTS

A total of 730 candidates passed the selection criteria detailed in Section 2.1. We examined all of them by eye and found that most have erratic light curves, indicating they are likely subtraction artifacts. We remove these events and are left with 60 candidates with coherent light curves. For these candidates, we request forced photometry through the public ZTF forced-photometry service⁶ (q and r bands; Masci et al. 2019), the Asteroid Terrestrial-impact Last Alert System (ATLAS) forced photometry service⁷ (o and c bands; Tonry et al. 2018; Smith et al. 2020), and the All-Sky Automated Survey for SuperNovae (ASAS-SN) forced photometry service⁸ (g band; Shappee et al. 2014; Kochanek et al. 2017) at the median coordinates of each candidate. We request forced photometry from the start of available data for each survey (2018 March for ZTF, 2015 July for AT-LAS, and 2013 April for ASAS-SN) to 2021 December. The forced light curves revealed that some candidates are in fact recurrent events (i.e., events with historical outbursts), thus ruling them out as valid extragalactic RETs. Furthermore, some candidates rapidly evolve only in certain phases (e.g., early days of an SN), but later evolve more slowly. Thus, we further remove such events by requiring $t_{1/2} \leq 15$ days.

After applying all these filters, a total of 19 candidates remain; their information is listed in Table 1. Except for ZTF19accifgv (SN 2019rta), which appears in the sample of Ho et al. (2021), none of our other candidates are in the samples of Andreoni et al. (2020), Andreoni et al. (2021), or Ho et al. (2021) (see Section 4 for discussion). We further exclude 10 events with Transient Name Server⁹ (TNS) classifications. These include one SN Ibn (SN 2018fmt), one SN Icn (SN 2021ckj), one SN IIb (SN 2019rta, probably detected during its rapidly evolving shock-cooling phase), and seven Galactic objects. The light curves of the remaining nine unclassified candidates are presented in Figure 1 and are discussed individually below. We calculate peak magnitudes for each candidate using a polynomial fit to their light curves around peak (taking the value of the brighter band if there are observations in more than one band).

3.1. ZTF18achdhvu

 6 https://ztfweb.ipac.caltech.edu/cgi-

- bin/requestForcedPhotometry.cgi
- $^7~{\rm https://fallingstar-data.com/forcedphot/}$
- 8 https://fallingstar-data.com/forcedphot/
- ⁹ https://www.wis-tns.org/

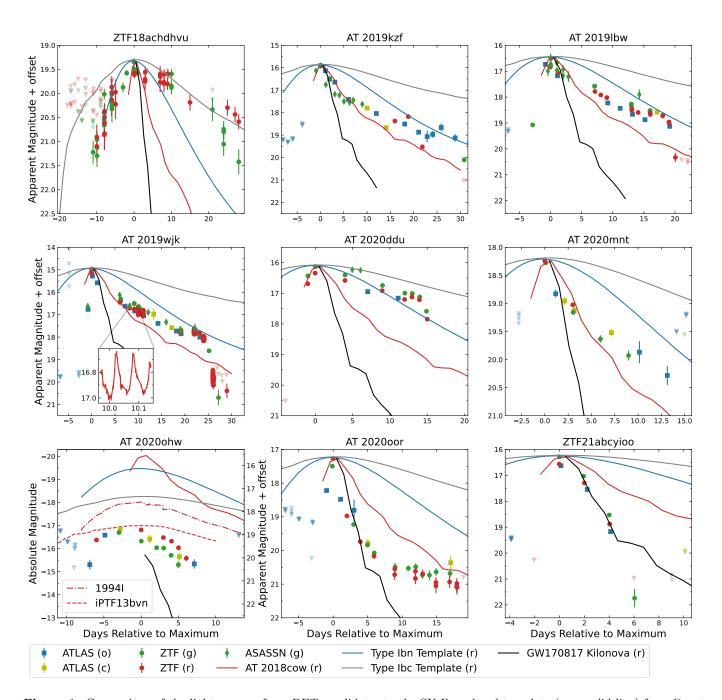


Figure 1. Comparison of the light curves of our RET candidates to the SN Ibc *r*-band template (gray solid line) from Drout et al. (2011), the SN Ibn *r*-band template (blue solid line) from Hosseinzadeh et al. (2017), and *r*-band light curves of a few representative RETs: AT 2018cow (red solid line; Perley et al. 2019a), and AT 2017gfo (the KN; black solid line; Andreoni et al. 2017; Arcavi et al. 2017; Coulter et al. 2017; Cowperthwaite et al. 2017; Díaz et al. 2017; Drout et al. 2017; Valenti et al. 2017; Kasliwal et al. 2017; Pian et al. 2017; Shappee et al. 2017; Smartt et al. 2017; Tanvir et al. 2017; Utsumi et al. 2017). In all cases we shift the comparison light curves to match the peak apparent magnitude of the RET candidates, except AT 2020ohw, for which we have a spectroscopic redshift and can thus display the light curves in absolute magnitude. For that event we also plot the *r*-band light curve of Type Ib SN iPTF13bvn (red dashed line; Fremling et al. 2016) and the *R*-band light curve of Type Ic SN 1994I (red dash-dotted line; Richmond et al. 1996). In all light curves, triangles denote 3σ nondetection limits. A high-cadence oscillating portion of the light curve is seen in the inset of AT 2019wjk.

The rising rate of the light curve of ZTF18achdhvu is similar to the SN Ibn template from Hosseinzadeh et al. (2017), while the decline rate resembles that of the SN Ibc template from Drout et al. (2011). The g-band light curve has a break at ~ 20 days after maximum brightness. There is an underlying source, SDSS J122558.34+570930.3, in Sloan Digital Sky Survey (SDSS; York et al. 2000) and PS1 images, 0.4" from the position of ZTF18achdhvu with $g = 21.89 \pm 0.07$ mag, sgscore = 0.04 (i.e., a galaxy-like source), and $E(B - V)_{\rm MW} = 0.011$ mag (Schlafly & Finkbeiner 2011). It is classified as a galaxy with a photometric redshift of $z_{\rm ph} = 0.215 \pm 0.072$ (Alam et al. 2015) by SDSS.

Considering the high Galactic latitude ($b = 59.6^{\circ}$) and the galaxy-like morphology of the underlying source, it is reasonable to assume ZTF18achdhvu is an extragalactic transient. Taking the photometric redshift, we derive a distance modulus of $40.2^{+0.7}_{-1.0}$ mag, corresponding to Galactic-extinction-corrected absolute peak magnitudes of $M_g \approx -21.0^{+1.0}_{-0.7}$ mag and $M_r \approx -20.8^{+1.0}_{-0.7}$ mag.

3.2. AT 2019kzf (ZTF19abdvsjg)

AT 2019kzf was reported to the TNS through Gaia alerts (Hodgkin et al. 2019) as Gaia19cxh, and was independently detected by ASAS-SN as ASASSN-19px. ATLAS detected the event 15 days before the ZTF discovery. Assuming the first ATLAS detection was at peak brightness, the evolution of the light curve of AT 2019kzf is slightly slower than AT 2018cow while faster than the SN Ibn template. Its rise is consistent with that of AT 2018cow. A persistent source is identified in SDSS and PS1 images at the position of AT 2019kzf with $g \approx 21.8$ mag and sgscore = 0.47. We cannot determine the nature of this source based on current data. If it is not a galaxy but rather a stellar source, AT 2019kzf could be a cataclysmic variable (CV) as proposed by Necker et al. (2022).

3.3. AT 2019lbw (ZTF19abfpwia)

AT 2019lbw was reported to the TNS by Nordin et al. (2019a). It has a very rapid rise with $|\Delta m/\Delta t| =$ 0.9 mag day⁻¹ and a post-peak decline rate between that of AT 2018cow and the SN Ibn template. Approximately 20 days post-peak, the *r*-band light curve shows a steep drop. There is no obvious host-galaxy candidate or another underlying optical source in the vicinity of AT 2019lbw. We obtained deep imaging at the position of AT 2019lbw using Keck I/LRIS (Oke et al. 1995; Rockosi et al. 2010) on 2022 September 21.

Forced point-spread-function (PSF) photometry at the position of AT 2019lbw was performed using the AUTOPHOT pipeline Brennan & Fraser $(2022)^{10}$, with a PSF model built from bright, isolated sources in the image. Optical magnitudes were calibrated against SDSS field stars. We detect a source with $g = 24.33 \pm 0.19$ mag and $r = 24.25 \pm 0.34$ mag (Figure A1) at the position of AT 2019lbw, but cannot determine if it is a Galactic or extragalactic object.

The Catalina Real-time Transient Survey (CRTS; Drake et al. 2009) detected an outburst which was 1" away from AT 2019lbw on 2009 May 27 with an unfiltered magnitude of ~ 17.5, ~ 1 mag fainter than the peak of AT 2019lbw. This event might be related to AT 2019lbw, with both events being flares of the same Galactic source whose proper motion between 2009 to 2019 is ~ 1". Alternatively, both events could be extragalactic transients from an undetected host galaxy, or they could be two spatially coincident events without any physical relation. Since we do not have propermotion measurements or spectroscopic observations of the source, we cannot distinguish between these scenarios.

3.4. AT 2019wjk (ZTF19acxmocr)

AT 2019wjk was reported to the TNS by Nordin et al. (2019b). It met our RET criteria owing to its qband drop of 1.51 mag day⁻¹, at ~ 25 days after peak light. ATLAS o-band and ASAS-SN g-band data reveal a very rapid rise of $\sim 1.5 \text{ mag day}^{-1}$, faster than that of AT 2018cow. With a low Galactic latitude of $b_{\text{Gal}} = 20.7^{\circ}$ (very close to our cutoff), AT 2019wjk is located within the ZTF high-cadence Galactic-plane survey fields (Kupfer et al. 2021), with the data during the outburst published in ZTF Public Data Release 7^{11} (Masci et al. 2019). The ~ 5 min cadence r-band light curve from this survey, taken between 10 and 11 days after peak, clearly shows an oscillation pattern between 16.6 and 17.0 mag (see inset in Figure 1), typical of postpeak light curves of novae (Strope et al. 2010; Munari 2012). A persistent source is identified in PS1 images at the position of AT 2019wjk with $q = 21.74 \pm 0.04$ mag and sgscore = 0.30. To determine the nature of this source, we obtained a Keck I/LRIS spectrum of the position of AT 2019wjk on 2022 March 03. The spectrum was processed with the LPIPE data-reduction pipeline (Perley 2019b). Figure 2 displays the reduced spectrum and the binned spectrum. It shows double-peaked Balmer lines around a redshift of z = 0. The low Galactic latitude, rapid oscillations, and redshift zero double

¹⁰ https://github.com/Astro-Sean/autophot

¹¹ https://www.ztf.caltech.edu/ztf-public-releases.html

ZTF Name	Other Name(s)	α (J2000)	δ (J2000)	b_{Gal}	Classification	Reference	
		(degrees)	(degrees)	(degrees)			
ZTF18achdhvu	_	186.49321	57.1585	59.6	Undetermined	(1)	
ZTF19abdvsjg	AT $2019kzf/$	255.83079	12.76519	29.7	Undetermined	(2)	
	ASASSN-19px						
ZTF19abfpwia	AT 2019lbw	318.43609	-6.55881	-34.5	Undetermined	(3)	
ZTF19acxmocr	AT 2019 wjk	109.08012	37.45094	20.7	Likely nova	(4)	
ZTF20aapcjjo	AT 2020ddu	290.48945	65.91445	21.6	Undetermined	(5)	
ZTF20abezywi	AT 2020mnt	245.72241	-18.37980	21.5	Undetermined	(6)	
ZTF20abkdtvy	AT 2020 hw	219.85853	13.0189	61.1	Extragalactic	(7)	
ZTF20ablatmf	AT 2020 oor	331.18954	12.48679	-33.4	Undetermined	(8)	
ZTF21abcyioo		278.26289	59.02385	25.3	Galactic	(9)	
Classified candidates							
ZTF18abqbuaj	SN 2018 fmt	20.25363	-13.86293	-75.0	SN Ibn	(10)	
$\rm ZTF18 absrffm$	AT 2018 ftw	260.23592	7.80938	23.6	CV	(11)	
ZTF18abulqzb	AT 2018 fzl	342.04971	16.23608	-37.3	CV	(12)	
ZTF19accjfgv	SN 2019rta	127.20543	75.32802	32.3	SN IIb	(13)	
ZTF19acgfhfd	AT $2019sxc$	10.75647	41.29992	-21.5	Nova in $M31$	(14)	
ZTF20acszhad	AT 2020aavs	76.31652	-7.28544	-26.9	Variable Star	(15)	
ZTF21aajbgol	SN 2021ckj	136.46285	-8.58543	24.8	SN Icn	(16)	
ZTF21abexegc	AT 2021plg	219.82142	-18.07749	37.8	CV	(17)	
ZTF21abzydnp	—	252.51872	24.563	36.8	CV	(18)	
ZTF21accbxzk	AT 2021zdk	331.92443	17.87362	-30.0	CV	(19)	

 Table 1. RET Candidates that Passed Our Selection Criteria.

References—(1) This work; (2) this work; Hodgkin et al. (2019); (3) this work; Nordin et al. (2019a); (4) this work; Nordin et al. (2019b); (5) this work; Fremling (2020b); (6) this work; Nordin et al. (2020a); (7) this work; Forster et al. (2020); (8) this work; Nordin et al. (2020b); (9) this work; (10) Gromadzki et al. (2018); Fremling et al. (2018a); (11) Fremling et al. (2018b); (12) Wevers et al. (2018); (13) Dahiwale & Fremling (2019); Ho et al. (2021); (14) Dahiwale & Fremling (2020); (15) Díaz et al. (2020); (16) Pastorello et al. (2021a,b); Gal-Yam et al. (2021); (17) Do (2021); (18) Coppejans et al. (2016); (19) Payne (2021).

spectral lines are all consistent with AT 2019wjk being a nova outburst of a CV.

3.5. AT 2020ddu (ZTF20aapcjjo)

AT 2020ddu was reported to the TNS by Fremling (2020b). It displays a rapid rise, similar to that of AT 2018cow. After peak light, however, it evolves slower, following the SN Ibn template until ~ 15 days after peak when the light curve shows a drop in both the g and r bands. The decline rate during this drop is 0.59 mag day⁻¹ in r. No source is detected in PS1 at the position of AT 2020ddu. We obtained deep imaging at this position using Keck I/LRIS on 2022 July 01. The data-reduction process is the same as that described in Section 3.3.

We marginally detect a source with $g = 24.1 \pm 0.3$ mag and $r = 24.3 \pm 0.5$ mag (Figure A2) but cannot determine whether it is a Galactic or extragalactic object.

3.6. AT 2020mnt (ZTF20abezywi)

AT 2020mnt was reported to the TNS by Nordin et al. (2020a). Assuming AT 2020mnt was discovered at peak brightness, the decline rate during the first three days from discovery is comparable to that of AT 2018cow. After five days the decline becomes slower and more similar to that of the SN Ibn template. There is an underlying source visible in archival PS1 images 0.39" from AT 2020mnt that has $g \approx 24$ mag, $r \approx 23$ mag (Bouy et al. 2013) and sgscore = 0.23. We cannot determine the nature of this source based on current data.

3.7. AT 2020ohw (ZTF20abkdtvy)

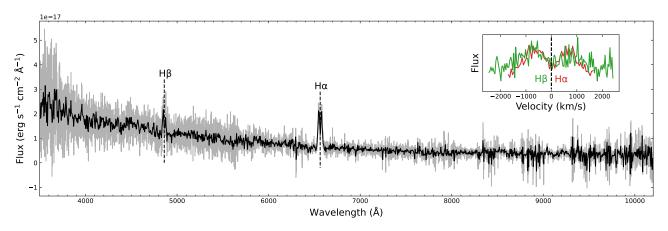


Figure 2. The observed (light gray) and binned (black) spectrum taken at the position of AT 2019wjk in 2022. The doublepeaked $z \approx 0$ H α and H β emission lines (black dashed lines) are consistent with an accreting Galactic source, making the 2019 outburst a possible nova. The continuum-normalized spectra of H α and H β in velocity space are displayed in the inset.

AT 2020ohw was reported to the TNS by Forster et al. (2020) and is the only event in our sample with an archival spectrum of its host galaxy. The host, SDSS J143926.04+130108.2, is at $z = 0.02886 \pm 0.00001$ (Tago et al. 2010), with AT 2020ohw located at its center. The corresponding luminosity distance is $134 \pm$ 9 Mpc and the distance modulus is 35.6 ± 0.2 mag. The peak absolute r-band magnitude of AT 2020ohw after Galactic extinction correction is $M_r = -16.9 \pm 0.3$ mag. The light-curve decline rate of AT 2020ohw is between those of AT 2018cow and the SN Ibn template, with a maximum g-band decline rate of $\mid \Delta m / \Delta t \mid_{\text{max}} =$ $0.50 \text{ mag day}^{-1}$ at ~ 5 days after peak. Its luminosity, however, is much lower than those of AT 2018cow and the SN Ibn template. In Figure 1, we further compare the r-band light curve of AT 2020ohw with that of iPTF13bvn (Fremling et al. 2016), a low-luminosity SN Ib, and with the R-band light curve of SN 1994I (Richmond et al. 1996), a rapidly evolving SN Ic. AT 2020ohw is fainter than SN 1994I, although both events have similar rising rates. The peak of the light curve of AT 2020ohw is similar to that of iPTF13bvn but AT 2020ohw rises faster to peak. We propose that AT 2020ohw is a RET, possibly a relatively lowluminosity and rapidly evolving SN Ib/c.

3.8. AT 2020oor (ZTF20ablatmf)

AT 2020oor was reported to the TNS by Nordin et al. (2020b). The rise has a similar rate to that of AT 2018cow, and the initial decline is even faster. In the first four days after peak, the decline rate is similar to that of AT 2017gfo, but later slows down and even flattens. No source is detected in the vicinity of AT 2020oor in archival images. We obtained g and r imaging at the position of AT 2020oor with Keck I/LRIS

on 2022 June 28. The data-reduction process is the same as that described in Section 3.3. A possible source is detected by AUTOPHOT with a signal-to-noise ratio of ~ 2 in the g and r images (Figure A3). We perform artificial source injection using the PSF model of each image to determine the limiting magnitudes of the image (see Brennan & Fraser (2022) for further details), obtaining a 3σ upper limit of 25.00 mag in g and 24.95 mag in r. Unfortunately, we cannot determine the nature of this source based on the current data.

3.9. ZTF21abcyioo

ZTF21abcyioo is the most promising KN candidate among our sample, having a light curve similar in shape to that of AT 2017gfo (Figure 1). The last ZTF q-band detection and adjacent upper limit, at six days after discovery, show an even faster late-time decline than that of AT 2017gfo. The Galactic-extinction-corrected g-rcolor of ZTF21abcyloo is between ~ -0.2 and -0.3 mag. not as red as that of AT 2017g fo which starts from ~ 0 mag and evolves redward to ~ 1.5 mag at five days after peak. There is an underlying source in archival PS1 images at the position of ZTF21abcyioo that has $g = 21.71 \pm 0.04$ mag, $r = 20.87 \pm 0.03$ mag (Chambers et al. 2016), and sgscore = 0.38. The Galactic latitude of ZTF21abcyioo is $b_{\text{Gal}} = 25.3^{\circ}$, close to the limits of our search. The Gaia Data Release 3 (DR3) does not provide a measurable proper motion of this source (Gaia Collaboration et al. 2022). The DESI Legacy Imaging Surveys catalog classifies the archival source as a stellar object but does not provide an ellipticity measurement (Zou et al. 2019; Dey et al. 2019).

To reveal the nature of ZTF21abcyioo, we obtained spectra at the position of ZTF21abcyioo with Keck I/LRIS on 2022 September 23. The data were optimally extracted with $ASPIRED^{12}$ (Lam et al. 2021; Lam 2023). We identify the prominent absorption doublet of sodium Na I D $\lambda\lambda$ 5890 (D₂), 5896 (D₁) (Figure 3) at z = 0. According to the relation from Poznanski et al. (2012), the Galactic extinction of E(B-V) =0.04 mag at this position (Schlafly & Finkbeiner 2011) corresponds to an equivalent width of $EW(D_1 + D_2)$ $= 0.39 \pm 0.07$ Å for the Na I D doublet. However, we measure the observed $EW(D_1 + D_2)$ from the spectrum to be ~ 17.6 Å, much larger than the Galactic contribution. Therefore, we suggest that the major contribution to these features is from the underlying source, making it a z = 0 Galactic object. Unfortunately, we cannot determine the nature of the source or its outburst. To calculate the probability that the spatial coincidence between ZTF21abcyioo and a foreground Galactic source could be due to chance, we count the number of stellar sources in the PS1 catalog down to its limiting magnitude of g = 23.3 mag (Chambers et al. 2016) in a 0.1° radius region around ZTF21abcyioo, finding 51 sources. Conservatively, assuming we would associate ZTF21abcyioo with a stellar source if it were within a radius of 2'' from it, we find that the probability of a chance coincidence in this field is only 2%. This reaffirms our conclusion that ZTF21abcyioo is probably of Galactic origin.

4. DISCUSSION

Here we discuss the implications of our search results for future surveys. First, we wish to quantify potential contaminants to RET searches in general, and to KN searches in particular (both following, and independently of, GW alerts). During the 3.75 yr period of our search, we found 60 RET candidates with coherent light curves (see Section 3), or 16 events per year. Since we required a limit on the duration of RET candidates, transients that start rising quickly but are detected for a total duration of more than 30 days in the ZTF survev are not included in our sample. Those transients could be contaminants to real-time searches. Therefore, our estimate of 16 events per year can only be considered as a lower limit for what can be found in real-time searches. Of those, we identified 19 valid RET candidates in 3.6 yr, corresponding to 5.2 events per year.

The distributions of Galactic latitude, $|b_{\text{Gal}}|$, for our events are displayed in Figure 4. As expected, Galactic objects are concentrated in lower b_{Gal} ; however, there is still a significant number of these events out to $|b_{\text{Gal}}| = 40^{\circ}$. Most undetermined events are also at relatively low $|b_{\text{Gal}}|$, indicating that they are likely Galactic as well, with only one above 40°. RETs are more evenly distributed compared to the other two groups. These results can help fine tune future search criteria and contamination expectations.

Next, we compare our search results with previous studies. Only one of our 19 RET candidates, SN 2019rta, overlaps with samples found by previous searches (Ho et al. 2021). One main reason that we do not recover some of the existing candidates is that we use data only from the public ZTF survey, which is a subset of the full survey data available to Andreoni et al. (2020), Andreoni et al. (2021), and Ho et al. (2021). Additionally, there are several differences between our search criteria and those in the literature. Andreoni et al. (2020) and Andreoni et al. (2021) selected only rapidly declining transients while our search selected both rapidly rising and rapidly declining events. Also, Andreoni et al. (2020) and Andreoni et al. (2021) rejected candidates with a total time span of > 14 days, which is much shorter than our threshold of 30 days. Ho et al. (2021) required that the light curves of the candidates be well sampled; there had to be an observation within 5.5 days both before and after peak brightness in both the q and r bands, a criterion that some of our candidates do not fulfill. Finally, all searches in the literature ended before 2020 November; thus, all of our candidates from after that epoch could not have been identified previously.

Our search yielded six undetermined events, four RETs (of which three were previously known, and AT 2020ohw is newly identified here), but no valid KN candidates. We can utilize these results to constrain the volumetric rate of RETs and KNe. We use simsurvey (Feindt et al. 2019), a software package for simulating transient light curves detected based on a given survey strategy, to calculate the occurrence rates. The details of the ZTF CCDs and filters are embedded in simsurvey. We use the actual observation schedule of the ZTF public survey from our search period using the ZTF Public Data Release 14 (Masci et al. 2019) which includes coordinates, time, and filter information for each exposure. Milky Way extinction was applied to each survey pointing based on the measurements from Schlegel et al. (1998).

For KNe, we use the best-fit radiative transport parameters derived by POSSIS (Bulla 2019) for AT 2017gfo in Dietrich et al. (2020) and assume the distribution of viewing angle i is uniform in $\cos(i)$, following Andreoni et al. (2020). We injected the simulated spectra into simsurvey in a redshift range $z \in (0, 0.03)$ with a given rate. We filter the simulated light curves with the criteria described in Section 2.1. According to Poisson small-

¹² https://github.com/cylammarco/ASPIRED

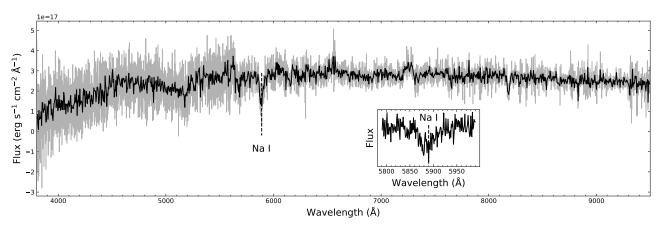


Figure 3. The observed (light gray) and binned (black) spectrum taken at the position of ZTF21abcyioo in 2022. The z = 0 Na I D absorption doublet is labeled (dashed line), and the continuum-normalized spectrum of it is displayed in the inset.

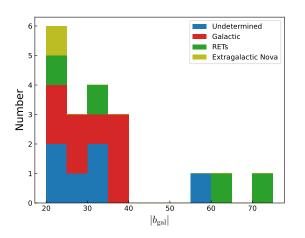


Figure 4. The distribution of $|b_{\text{gal}}|$ for undetermined events (blue), Galactic objects (red), RETs (green), and an extragalactic nova (yellow). Significant Galactic contamination extends out to $|b_{\text{gal}}| = 40^{\circ}$.

number statistics, using the method of Gehrels (1986), and given that we detected no KNe in our search, we find that the 95% confidence upper limit to the number of actual KNe during our search period is three. Therefore, our upper limit on the KN rate is the rate at which three KNe are recovered from the simulation. Combining the survey schedule with the KN model, we derive a rate of $R \leq 2,400 \text{ Gpc}^{-3} \text{ yr}^{-1}$. This is consistent with but less constraining than the rate limit of Andreoni et al. (2021) ($R \leq 900 \text{ Gpc}^{-3} \text{ yr}^{-1}$ at 95% confidence) for GW170817-like KNe.

The rate calculation for RETs is slightly more complicated. Our search yielded four RETs of varying peak *r*-band magnitudes (-18.8 for the Type Ibn SN 2018fmt, -17.4 for the Type IIb SN 2019rta, -19.8 for the Type Icn SN 2021ckj, and -16.6 for AT 2020ohw,

the new RET identified here). Since the assumed lightcurve luminosity has a strong effect on the rate estimates, and since we do not know the true luminosity function of RETs, here we estimate the rate only of AT 2020ohw-like RETs (i.e., with a similar peak luminosity). simsurvey requires a time-dependent spectral energy distribution (SED) template, which we do not have for AT 2020ohw; we therefore use AT 2018cow as a model, building the SED template from the AT 2018cow spectra of Perley et al. (2019a) and Xiang et al. (2021) assuming the emission is isotropic. We then scale the templates to match the light curve of AT 2020ohw around peak and use that as input for simsurvey. The process described above is followed to calculate the volumetric rate of RETs based on a single event discovered in our search. With a 95% confidence interval, the number of actual AT 2020ohw-like RETs during our search period is $1^{+3.74}_{-0.95}$, and the resulting volumetric rate estimate is 1050^{+3750}_{-950} Gpc⁻³ yr⁻¹. This is a lower limit, even just on the rate of AT 2020ohw-like RETs, since we do not know if any of the six undetermined events in our search are also of this type. This result is therefore broadly consistent with the $> 1000 \text{ Gpc}^{-3} \text{ yr}^{-1}$ rate calculated by Pursiainen et al. (2018) for FBOTs peaking between $M_g = -15.8$ and $M_g = -22.2$ mag, and the 4800–8000 Gpc^{-3} yr⁻¹ rate calculated by Drout et al. (2011) for FBOTs peaking between $M_g = -16.5$ and $M_g = -20$ mag.

5. CONCLUSIONS

Searching the archival ZTF public survey for RET candidates based on well-defined criteria between 2018 May and 2021 December yielded 19 bona-fide RET candidates, corresponding to a discovery rate of five events per year. To try to determine their physical origin, we obtained observations of some candidates using Keck I/LRIS. Of nine previously unclassified RET candidates, we find that one is extragalactic, two are Galactic, and the nature of the remaining six events remains undetermined. We derive a volumetric rate of RETs similar to our one extragalactic confirmed candidate (which peaks at $M_r = -16.6$ mag) of $R = 1050^{+3750}_{-950}$ Gpc⁻³ yr⁻¹. No valid KN candidates were detected, from which we are able to obtain an upper limit on the volumetric rate of GW170817-like KNe of $R \leq 2,400$ Gpc⁻³ yr⁻¹.

This work quantifies the contamination to KN and RET searches. Even with a Galactic latitude cut of 20° , at least 8 and possibly up to 14 of the 19 events (~ 42–74%) are Galactic, with a substantial number of them extending out to a Galactic latitude of 40° . This includes one Galactic event with a light-curve shape closely mimicking that of the GW170817 KN. Between 4 and 10 of the 19 events (~ 21–53%) are RETs. These results can be used for estimating contamination rates in searches for RETs in transient alert streams and specifically for searching for KNe independently of GW and GRB triggers.

ACKNOWLEDGMENTS

W.L. is supported by an Israel Science Foundation (ISF) grant (number 2752/19) and a European Research Council (ERC) grant (JetNS) under the European Union's Horizon 2020 research and innovation program. I.A. is a CIFAR Azrieli Global Scholar in the Gravity and the Extreme Universe Program and acknowledges support from that program, from the ERC (grant agreement number 852097), from the ISF (grant number 2752/19), from the United States – Israel Binational Science Foundation (BSF), and from the Israeli Council for Higher Education Alon Fellowship. M.C.L. is supported by the ERC (grant agreement number 852097). S.J.B. acknowledges support from Science Foundation Ireland and the Royal Society (RS-EA/3471). A.V.F.'s group at UC Berkeley has been supported by the Christopher R. Redlich Fund, Alan Eustace (W.Z. is a Eustace Specialist in Astronomy), Frank and Kathleen Wood (T.G.B. is a Wood Specialist in Astronomy), and numerous individual donors.

This work is based on observations obtained with the Samuel Oschin 48-inch Telescope at Palomar Observatory as part of the Zwicky Transient Facility project. ZTF is supported by the U.S. National Science Foundation (NSF) under grant AST-1440341 and a collaboration including Caltech, IPAC, the Weizmann Institute for Science, the Oskar Klein Center at Stockholm University, the University of Maryland, the University of Washington, Deutsches Elektronen-Synchrotron and Humboldt University, Los Alamos National Laboratories, the TANGO Consortium of Taiwan, the University of Wisconsin at Milwaukee, and Lawrence Berkeley National Laboratories. Operations are conducted by COO, IPAC, and UW.

We thank Eric C. Bellm for sharing the ZTF observed pointing history used in this paper.

Some of the data presented herein were obtained at the W. M. Keck Observatory, which is operated as a scientific partnership among the California Institute of Technology, the University of California, and the National Aeronautics and Space Administration (NASA). The Observatory was made possible by the generous financial support of the W. M. Keck Foundation. The authors wish to recognize and acknowledge the very significant cultural role and reverence that the summit of Maunakea has always had within the indigenous Hawaiian community. We are most fortunate to have the opportunity to conduct observations from this mountain.

The Pan-STARRS1 Surveys (PS1) and the PS1 public science archive have been made possible through contributions by the Institute for Astronomy, the University of Hawaii, the Pan-STARRS Project Office, the Max-Planck Society and its participating institutes, the Max Planck Institute for Astronomy, Heidelberg and the Max Planck Institute for Extraterrestrial Physics, Garching, The Johns Hopkins University, Durham University, the University of Edinburgh, the Queen's University Belfast, the Harvard-Smithsonian Center for Astrophysics, the Las Cumbres Observatory Global Telescope Network Incorporated, the National Central University of Taiwan, the Space Telescope Science Institute, NASA under grant NNX08AR22G issued through the Planetary Science Division of the NASA Science Mission Directorate, NSF grant AST-1238877, the University of Maryland, Eotvos Lorand University (ELTE), the Los Alamos National Laboratory, and the Gordon and Betty Moore Foundation.

This research has made use of the VizieR catalogue access tool, CDS, Strasbourg, France (DOI: 10.26093/cds/vizier). The original description of the VizieR service was published in 2000, A&AS 143, 23.

Facilities: Keck I/LRIS (Oke et al. 1995; Rockosi et al. 2010)

Software: ASTROPY (Astropy Collaboration et al. 2013), ASPIRED (Lam et al. 2021; Lam 2023), AU-TOPHOT Brennan & Fraser (2022), LPIPE (Perley 2019b), MATPLOTLIB (Caswell et al. 2021), PANDAS (Reback et al. 2022), SIMSURVEY (Feindt et al. 2019).

APPENDIX

A. DEEP PHOTOMETRY

We obtained imaging at the positions of AT 2019lbw, AT 2020ddu, and AT 2020oor with Keck I/LRIS. The PSF subtractions at these positions generated by AUTOPHOT (see Section 3.3, 3.5, and 3.8) are presented in Figures A1–A3.

REFERENCES

 Abbott, B. P., Abbott, R., Abbott, T. D., et al. 2017, ApJL, 848, L12. doi:10.3847/2041-8213/aa91c9 Alam, S., Albareti, F. D., Allende Prieto, C., et al. 2015, ApJS, 219, 12. doi:10.1088/0067-0049/219/1/12 Anand, S., Coughlin, M. W., Kasliwal, M. M., et al. 2021, Nature Astronomy, 5, 46. doi:10.1038/s41550-020-1183-3 Andreoni, I., Ackley, K., Cooke, J., et al. 2017, PASA, 34, e069. doi:10.1017/pasa.2017.65 Andreoni, I., Kool, E. C., Sagués Carracedo, A., et al. 2020, ApJ, 904, 155. doi:10.3847/1538-4357/abbf4c Andreoni, I., Coughlin, M. W., Kool, E. C., et al. 2021, ApJ, 918, 63. doi:10.3847/1538-4357/ac0bc7 Arcavi, I., Wolf, W. M., Howell, D. A., et al. 2016, ApJ, 819, 35. doi:10.3847/0004-637X/819/1/35 Arcavi, I., Hosseinzadeh, G., Howell, D. A., et al. 2017, Nature, 551, 64. doi:10.1038/nature24291 Arcavi, I. 2018, ApJL, 855, L23. doi:10.3847/2041-8213/aab267 Astier, P., Guy, J., Regnault, N., et al. 2006, A&A, 447, 31. doi:10.1051/0004-6361:20054185 Astropy Collaboration, Robitaille, T. P., Tollerud, E. J., et al. 2013, A&A, 558, A33. doi:10.1088/0004-637X/775/1/18 Bellm, E. C., Kulkarni, S. R., Barlow, T., et al. 2019, PASP, 131, 068003. doi:10.1088/1538-3873/ab0c2a Bildsten, L., Shen, K. J., Weinberg, N. N., et al. 2007, ApJL, 662, L95. doi:10.1086/519489 Bouy, H., Bertin, E., Moraux, E., et al. 2013, A&A, 554, A101. doi:10.1051/0004-6361/201220748 Breedt, E., Gänsicke, B. T., Drake, A. J., et al. 2014, MNRAS, 443, 3174. doi:10.1093/mnras/stu1377 Brennan S. J., Fraser M., 2022, A&A, 667, A62. 	 Caswell, T. A., Droettboom, M., Lee, A., et al. 2021, Zenodo Chornock, R., Berger, E., Kasen, D., et al. 2017, ApJL, 848, L19. doi:10.3847/2041-8213/aa905c Coppejans, D. L., Körding, E. G., Knigge, C., et al. 2016, MNRAS, 456, 4441. doi:10.1093/mnras/stv2921 Coulter, D. A., Foley, R. J., Kilpatrick, C. D., et al. 2017, Science, 358, 1556. doi:10.1126/science.aap9811 Cowperthwaite, P. S., Berger, E., Villar, V. A., et al. 2017, ApJL, 848, L17. doi:10.3847/2041-8213/aa8fc7 Dahiwale, A. & Fremling, C. 2019, Transient Name Server Classification Report, 2019-2407 Dahiwale, A. & Fremling, C. 2020, Transient Name Server Classification Report, 2020-2139 Dálya, G., Galgóczi, G., Dobos, L., et al. 2018, MNRAS, 479, 2374. doi:10.1093/mnras/sty1703 Dey, A., Schlegel, D. J., Lang, D., et al. 2019, AJ, 157, 168. doi:10.3847/1538-3881/ab089d Díaz, M., Morrell, N., Phillips, M., et al. 2020, Transient Name Server Classification Report, 2020-3836 Díaz, M. C., Macri, L. M., Garcia Lambas, D., et al. 2017, ApJL, 848, L29. doi:10.1126/science.abb4317 Do, A. 2021, Transient Name Server Classification Report, 2021-2033 Drake, A. J., Djorgovski, S. G., Mahabal, A., et al. 2009, ApJ, 696, 870. doi:10.1088/0004-637X/696/1/870 Drake, A. J., Gänsicke, B. T., Djorgovski, S. G., et al. 2014, MNRAS, 441, 1186. doi:10.1093/mnras/stu639 Drout, M. R., Soderberg, A. M., Gal-Yam, A., et al. 2011, ApJ, 741, 97. doi:10.1088/0004-637X/741/2/97 Drout, M. R., Soderberg, A. M., Mazzali, P. A., et al. 2013, 			
 A101. doi:10.1051/0004-6361/201220748 Breedt, E., Gänsicke, B. T., Drake, A. J., et al. 2014, MNRAS, 443, 3174. doi:10.1093/mnras/stu1377 Brennan S. J., Fraser M., 2022, A&A, 667, A62. 	Drout, M. R., Soderberg, A. M., Gal-Yam, A., et al. 2011, ApJ, 741, 97. doi:10.1088/0004-637X/741/2/97			
 doi:10.1051/0004-6361/202243067 Chambers, K. C., Magnier, E. A., Metcalfe, N., et al. 2016, arXiv:1612.05560 Bulla, M. 2019, MNRAS, 489, 5037. doi:10.1093/mnras/stz2495 				

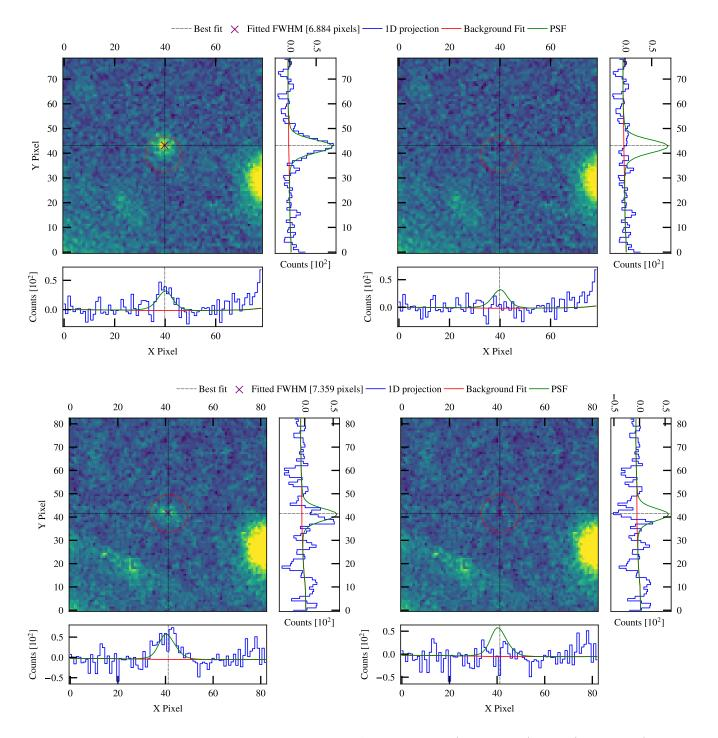


Figure A1. PSF subtraction of the source at the position of AT 2019lbw in g (upper panels) and r (lower panels) imaging, produced with AUTOPHOT. The main panels show a cutout of the target position before (left) and after (right) PSF subtraction, while projections along the X and Y axes are also shown for each panel.

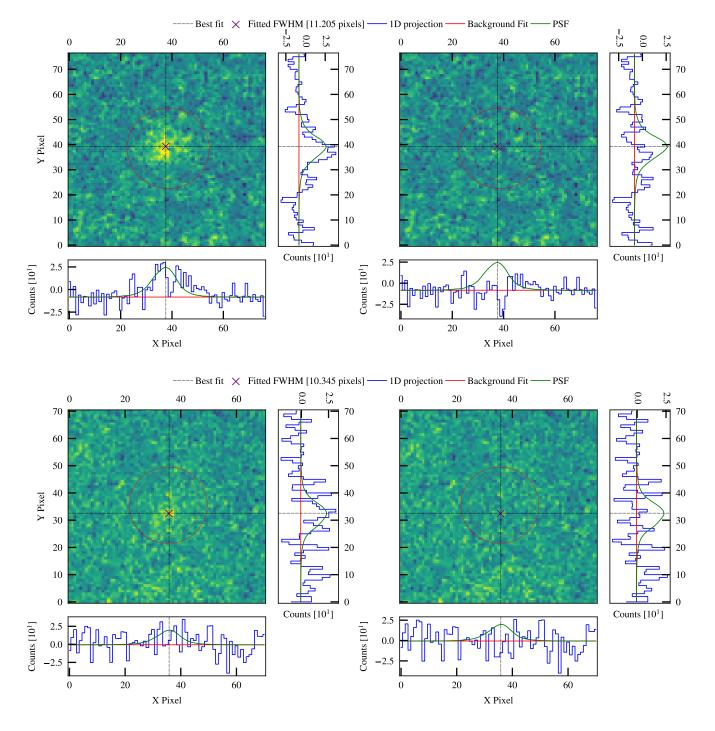


Figure A2. Same as Figure A1 but for AT 2020ddu.

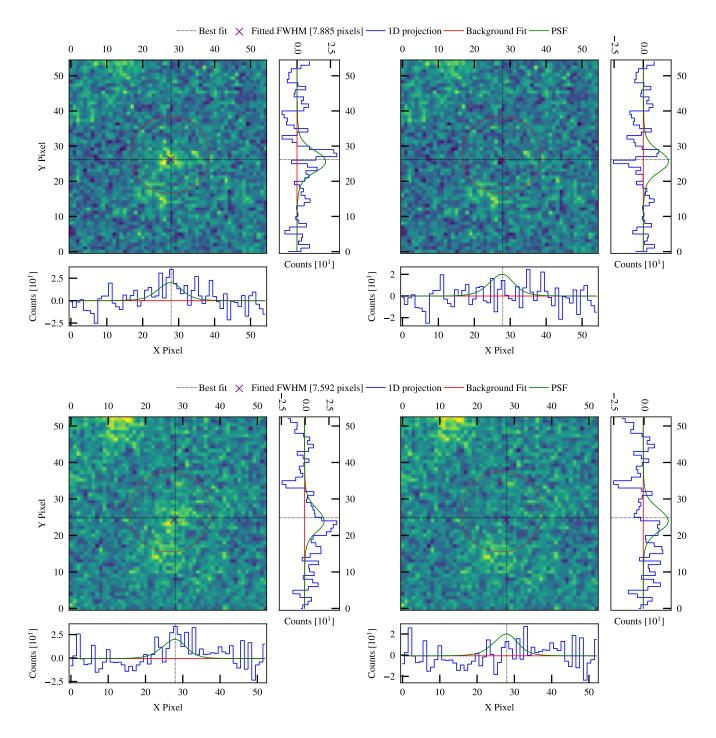


Figure A3. Same as Figure A2 but for AT 202000r.

Evans, P. A., Cenko, S. B., Kennea, J. A., et al. 2017, Science, 358, 1565. doi:10.1126/science.aap9580

- Feindt, U., Nordin, J., Rigault, M., et al. 2019, JCAP, 2019, 005. doi:10.1088/1475-7516/2019/10/005
- Flaugher, B. 2005, International Journal of Modern Physics A, 20, 3121. doi:10.1142/S0217751X05025917
- Forster, F., Bauer, F. E., Galbany, L., et al. 2020, Transient Name Server Discovery Report, 2020-2075
- Förster, F., Cabrera-Vives, G., Castillo-Navarrete, E., et al. 2021, AJ, 161, 242. doi:10.3847/1538-3881/abe9bc
- Fremling, C., Sollerman, J., Taddia, F., et al. 2016, A&A, 593, A68. doi:10.1051/0004-6361/201628275
- Fremling, C., Dugas, A., & Sharma, Y. 2018, Transient Name Server Classification Report, 2018-2146
- Fremling, C., Sharma, Y., & Dugas, A. 2018, Transient Name Server Classification Report, 2018-1404
- Fremling, C., Miller, A. A., Sharma, Y., et al. 2020, ApJ, 895, 32. doi:10.3847/1538-4357/ab8943
- Fremling, C. 2020, Transient Name Server Discovery Report, 2020-598
- Gal-Yam, A., Yaron, O., Pastorello, A., et al. 2021, Transient Name Server AstroNote, 76
- Gaia Collaboration, Vallenari, A., Brown, A. G. A., et al. 2022, arXiv:2208.00211
- Gehrels, N. 1986, ApJ, 303, 336. doi:10.1086/164079
- Graham, M. J., Kulkarni, S. R., Bellm, E. C., et al. 2019, PASP, 131, 078001. doi:10.1088/1538-3873/ab006c
- Gromadzki, M., Wevers, T., Pignata, G., et al. 2018, Transient Name Server Classification Report, 2018-1339
- Ho, A. Y. Q., Perley, D. A., Gal-Yam, A., et al. 2021, arXiv:2105.08811
- Hodgkin, S. T., Breedt, E., Delgado, A., et al. 2019, Transient Name Server Discovery Report, 2019-1270
- Hosseinzadeh, G., Arcavi, I., Valenti, S., et al. 2017, ApJ, 836, 158. doi:10.3847/1538-4357/836/2/158
- Hu, L., Wu, X., Andreoni, I., et al. 2017, Science Bulletin, 62, 1433. doi:10.1016/j.scib.2017.10.006
- Ivezić, Ž., Kahn, S. M., Tyson, J. A., et al. 2019, ApJ, 873, 111. doi:10.3847/1538-4357/ab042c
- Kasliwal, M. M., Kulkarni, S. R., Gal-Yam, A., et al. 2010, ApJL, 723, L98. doi:10.1088/2041-8205/723/1/L98
- Kasliwal, M. M., Nakar, E., Singer, L. P., et al. 2017, Science, 358, 1559. doi:10.1126/science.aap9455
- Kilpatrick, C. D., Foley, R. J., Kasen, D., et al. 2017, Science, 358, 1583. doi:10.1126/science.aaq0073
- Kleiser, I. K. W. & Kasen, D. 2014, MNRAS, 438, 318. doi:10.1093/mnras/stt2191
- Kleiser, I. K. W., Kasen, D., & Duffell, P. C. 2018, MNRAS, 475, 3152. doi:10.1093/mnras/stx3321

- Kochanek, C. S., Shappee, B. J., Stanek, K. Z., et al. 2017, PASP, 129, 104502. doi:10.1088/1538-3873/aa80d9
- Kulkarni, S. R. 2005, astro-ph/0510256. doi:10.48550/arXiv.astro-ph/0510256
- Kupfer, T., Prince, T. A., van Roestel, J., et al. 2021, MNRAS, 505, 1254. doi:10.1093/mnras/stab1344
- Lam M. C., Smith R. J., Arcavi I., Steele I. A., Veitch-Michaelis J., Wyrzykowski L., 2021, arXiv, arXiv:2111.02127
- Lam M. C., 2023, zndo, doi:10.5281/zenodo.4127294
- Law, N. M., Kulkarni, S. R., Dekany, R. G., et al. 2009, PASP, 121, 1395. doi:10.1086/648598
- Li, L.-X. & Paczyński, B. 1998, ApJL, 507, L59. doi:10.1086/311680
- Lipunov, V. M., Gorbovskoy, E., Kornilov, V. G., et al. 2017, ApJL, 850, L1. doi:10.3847/2041-8213/aa92c0
- Lunnan, R., Kasliwal, M. M., Cao, Y., et al. 2017, ApJ, 836, 60. doi:10.3847/1538-4357/836/1/60
- Mahabal, A., Rebbapragada, U., Walters, R., et al. 2019, PASP, 131, 038002. doi:10.1088/1538-3873/aaf3fa
- Masci, F. J., Laher, R. R., Rusholme, B., et al. 2019, PASP, 131, 018003. doi:10.1088/1538-3873/aae8ac
- McBrien, O. R., Smartt, S. J., Chen, T.-W., et al. 2019, ApJL, 885, L23. doi:10.3847/2041-8213/ab4dae
- McBrien, O. R., Smartt, S. J., Huber, M. E., et al. 2021, MNRAS, 500, 4213. doi:10.1093/mnras/staa3361
- Metzger, B. D., Martínez-Pinedo, G., Darbha, S., et al. 2010, MNRAS, 406, 2650.

doi:10.1111/j.1365-2966.2010.16864.x Metzger, B. D. & Berger, E. 2012, ApJ, 746, 48.

- doi:10.1088/0004-637X/746/1/48
- Metzger, B. D. 2019, Living Reviews in Relativity, 23, 1. doi:10.1007/s41114-019-0024-0
- Möller, A., Peloton, J., Ishida, E. E. O., et al. 2021, MNRAS, 501, 3272. doi:10.1093/mnras/staa3602
- Munari, U. 2012, JAAVSO, 40, 582
- Nakar, E. 2020, PhR, 886, 1.
 - ${\rm doi:} 10.1016/j.physrep.2020.08.008$
- Narayan, G., Zaidi, T., Soraisam, M. D., et al. 2018, ApJS, 236, 9. doi:10.3847/1538-4365/aab781
- Necker, J., de Jaeger, T., Stein, R., et al. 2022, MNRAS, 516, 2455. doi:10.1093/mnras/stac2261
- Nordin, J., Brinnel, V., Giomi, M., et al. 2019, Transient Name Server Discovery Report, 2019-1202
- Nordin, J., Brinnel, V., Giomi, M., et al. 2019, Transient Name Server Discovery Report, 2019-2579
- Nordin, J., Brinnel, V., Giomi, M., et al. 2020, Transient Name Server Discovery Report, 2020-1797
- Nordin, J., Brinnel, V., Giomi, M., et al. 2020, Transient Name Server Discovery Report, 2020-2113

- Ofek, E. O., Rabinak, I., Neill, J. D., et al. 2010, ApJ, 724, 1396. doi:10.1088/0004-637X/724/2/1396
- Oke, J. B. & Gunn, J. E. 1983, ApJ, 266, 713. doi:10.1086/160817
- Oke, J. B., Cohen, J. G., Carr, M., et al. 1995, PASP, 107, 375. doi:10.1086/133562
- Pastorello, A., Vogl, C., Taubenberger, S., et al. 2021, Transient Name Server Classification Report, 2021-511
- Pastorello, A., Vogl, C., Taubenberger, S., et al. 2021, Transient Name Server AstroNote, 71
- Payne, A. V. 2021, Transient Name Server Classification Report, 2021-3242
- Perley, D. A., Mazzali, P. A., Yan, L., et al. 2019, MNRAS, 484, 1031. doi:10.1093/mnras/sty3420
- Perley, D. A. 2019, PASP, 131, 084503. doi:10.1088/1538-3873/ab215d
- Perley, D. A., Fremling, C., Sollerman, J., et al. 2020, ApJ, 904, 35. doi:10.3847/1538-4357/abbd98
- Pian, E., D'Avanzo, P., Benetti, S., et al. 2017, Nature, 551, 67. doi:10.1038/nature24298
- Planck Collaboration, Aghanim, N., Akrami, Y., et al. 2020, A&A, 641, A6. doi:10.1051/0004-6361/201833910
- Poznanski, D., Chornock, R., Nugent, P. E., et al. 2010, Science, 327, 58. doi:10.1126/science.1181709
- Poznanski, D., Prochaska, J. X., & Bloom, J. S. 2012, MNRAS, 426, 1465. doi:10.1111/j.1365-2966.2012.21796.x
- Pursiainen, M., Childress, M., Smith, M., et al. 2018, MNRAS, 481, 894. doi:10.1093/mnras/sty2309
- Rastinejad, J. C., Gompertz, B. P., Levan, A. J., et al. 2022, Nature, 612, 223. doi:10.1038/s41586-022-05390-w
- Rau, A., Kulkarni, S. R., Law, N. M., et al. 2009, PASP, 121, 1334. doi:10.1086/605911
- Reback, J., jbrockmendel, McKinney, W., et al. 2022, Zenodo
- Rest, A., Garnavich, P. M., Khatami, D., et al. 2018, Nature Astronomy, 2, 307. doi:10.1038/s41550-018-0423-2
- Richmond, M. W., van Dyk, S. D., Ho, W., et al. 1996, AJ, 111, 327. doi:10.1086/117785
- Rockosi, C., Stover, R., Kibrick, R., et al. 2010, Proc. SPIE, 7735, 77350R. doi:10.1117/12.856818
- Rosswog, S. 2005, ApJ, 634, 1202. doi:10.1086/497062
- Schlafly, E. F., & Finkbeiner, D. P. 2011, ApJ, 737, 103
- Schlegel, D. J., Finkbeiner, D. P., & Davis, M. 1998, ApJ, 500, 525. doi:10.1086/305772

- Shappee, B. J., Prieto, J. L., Grupe, D., et al. 2014, ApJ, 788, 48. doi:10.1088/0004-637X/788/1/48
- Shappee, B. J., Simon, J. D., Drout, M. R., et al. 2017, Science, 358, 1574. doi:10.1126/science.aaq0186
- Smartt, S. J., Chen, T.-W., Jerkstrand, A., et al. 2017, Nature, 551, 75. doi:10.1038/nature24303
- Smith, K. W., Williams, R. D., Young, D. R., et al. 2019, Research Notes of the American Astronomical Society, 3, 26. doi:10.3847/2515-5172/ab020f
- Smith, K. W., Smartt, S. J., Young, D. R., et al. 2020, PASP, 132, 085002. doi:10.1088/1538-3873/ab936e
- Strope, R. J., Schaefer, B. E., & Henden, A. A. 2010, AJ, 140, 34. doi:10.1088/0004-6256/140/1/34
- Tachibana, Y. & Miller, A. A. 2018, PASP, 130, 128001. doi:10.1088/1538-3873/aae3d9
- Tago, E., Saar, E., Tempel, E., et al. 2010, A&A, 514, A102. doi:10.1051/0004-6361/200913687
- Tanaka, M. & Hotokezaka, K. 2013, ApJ, 775, 113. doi:10.1088/0004-637X/775/2/113
- Tanvir, N. R., Levan, A. J., González-Fernández, C., et al. 2017, ApJL, 848, L27. doi:10.3847/2041-8213/aa90b6
- Tauris, T. M., Langer, N., Moriya, T. J., et al. 2013, ApJL, 778, L23. doi:10.1088/2041-8205/778/2/L23
- Tonry, J. L. 2011, PASP, 123, 58. doi:10.1086/657997
- Tonry, J. L., Denneau, L., Heinze, A. N., et al. 2018, PASP, 130, 064505. doi:10.1088/1538-3873/aabadf
- Troja, E., Fryer, C. L., O'Connor, B., et al. 2022, Nature, 612, 228. doi:10.1038/s41586-022-05327-3
- Utsumi, Y., Tanaka, M., Tominaga, N., et al. 2017, PASJ, 69, 101. doi:10.1093/pasj/psx118
- Valenti, S., Sand, D. J., Yang, S., et al. 2017, ApJL, 848, L24. doi:10.3847/2041-8213/aa8edf
- Villar, V. A., Guillochon, J., Berger, E., et al. 2017, ApJL, 851, L21. doi:10.3847/2041-8213/aa9c84
- Waxman, E., Ofek, E. O., & Kushnir, D. 2022, arXiv:2206.10710
- Wevers, T., Gromadzki, M., Lyman, J., et al. 2018, Transient Name Server Classification Report, 2018-1397
- Whitesides, L., Lunnan, R., Kasliwal, M. M., et al. 2017, ApJ, 851, 107. doi:10.3847/1538-4357/aa99de
- Xiang, D., Wang, X., Lin, W., et al. 2021, ApJ, 910, 42. doi:10.3847/1538-4357/abdeba
- York, D. G., Adelman, J., Anderson, J. E., et al. 2000, AJ, 120, 1579. doi:10.1086/301513
- Zou, H., Zhou, X., Fan, X., et al. 2019, ApJS, 245, 4. doi:10.3847/1538-4365/ab48e8