Matching-based Data Valuation for Generative Model

Jiaxi Yang^{1,2} Wenlong Deng² Benlin Liu³ Yangsibo Huang⁴ Xiaoxiao Li² *

University of Electronic Science and Technology of China
 University of British Columbia
 University of Washington
 Princeton University

Abstract

Data valuation is critical in machine learning, as it helps enhance model transparency and protect data properties. Existing data valuation methods have primarily focused on discriminative models, neglecting deep generative models that have recently gained considerable attention. Similar to discriminative models, there is an urgent need to assess data contributions in deep generative models as well. However, previous data valuation approaches mainly relied on discriminative model performance metrics and required model retraining. Consequently, they cannot be applied directly and efficiently to recent deep generative models, such as generative adversarial networks and diffusion models, in practice. To bridge this gap, we formulate the data valuation problem in generative models from a similaritymatching perspective. Specifically, we introduce Generative Model Valuator (GMValuator), the first model-agnostic approach for any generative models, designed to provide data valuation for generation tasks. We have conducted extensive experiments to demonstrate the effectiveness of the proposed method. To the best of their knowledge, GMValuator is the first work that offers a training-free, post-hoc data valuation strategy for deep generative models.

1. Introduction

Recently, applications of generative models have exploded across many fields. For example, *ChatGPT* [1] is capable of automatically generating code by utilizing a generative model, and *Stable Diffusion* [2] can generate photorealistic images. As a form of unsupervised machine learning, generative models learn the probabilities distribution of the training datasets from which they sample the synthetic data, which is similar to the original training dataset.

Data is regarded as the fuel for the model artificial intelligence (*i.e.* deep learning) [3]. Obtaining high-quality generative models requires a large amount of data, and includ-

ing informative data samples related to the task is also an important ingredient in the training process of deep generative models. From a data privacy perspective, personal data is protected by various regulations including *General Data Protection Regulation* (GDPR) [4] and become a valuable asset. *Privacy Calculus* [5] requires assessing the tradeoff between potential benefits and expected costs or risks of disclosing private data. Recent AI Generated Content further arouse people's attention [6]. Therefore, measuring the value of the collected data in generative model training is vital to achieving the training objectives.

Unfortunately, there is no existing studies devoting to data valuation for generative model. Most of the previous data valuation methods are for discriminate model [7]. For example, some performance metrics (e.g., loss value, accuracy) of the machine learning model are always used to calculate the score function while the strategy of data valuation is Leave-one-out (LOO), Shapley Value (SV) and Banzhaf *Index* (BI), etc [8–10]. Despite their effectiveness, most of these methods require extensive time and resources due to the need for inevitable model retraining. Given the complexity and large scale generative models, it is impractical to use such methods directly because of their expensive model training. Hence, it is crucial to develop a more efficient approach to measure the value of data for generative models. Besides, it is also necessary for enhancing the reliability of generative models and extending their applicability to various real-world domains.

To address the aforementioned issue, we focus on data valuation for generative models and propose *GMValuator*. Our approach aims to measure the contribution of each training data point to a fixed dataset generated by the model. Unlike approaches that rely on different data valuations along with model performance calculations, our proposed approach is based on image similarity matching. We assume that a training data point's contribution is higher when it is more similar to the fixed generated dataset. Therefore, we formulate this task as a similarity matching and ranking problem. Firstly, we calculate the similarity between

^{*}Correspondence to: Xiaoxiao Li <xiaoxiao.li@ece.ubc.ca>

the real and generated images, and then we trace each generated data point to real images and calculate their significance score based on their similarity ranking. Since one training data point can contribute to multiple synthetic data points, we loop through all synthetic data points to generate several scores for each training data point. Finally, we calculate the final value of each training data point based on these scores.

Our work here provides the following specific novel contributions:

- We focus on data valuation for generation tasks and formulate this important issue as a similarity-matching problem. To the best of our knowledge, this is the first work devoted to measuring the value of data for generative model.
- We propose GMValuator, a model-agnostic approach, to quantify the data value for any generative models from a similarity-matching perspective. In addition, GMValuator used, the training-free process of data valuation does not rely on any performance metrics, which can be efficient.
- Furthermore, we evaluate *GMValuator* on different datasets and deep generative models to verify its validity under several research assumptions. To further assess it, data addition experiments with different kinds of additional data are also employed.

2. Related Work

2.1. Data Valuation

With the increasing importance of data, many recent studies have focused on determining its value for training machine learning models. Data valuation can improve model performance by identifying and removing low-value training data, as well as selecting high-value data for better training. Additionally, data valuation is crucial for model explainability, as it helps researchers understand which features and data points contribute most to the model's predictions. There are three vital ingredients in data valuation problem: algorithm, performance metric and strategy [7]. And most of efforts have been devoted to the last two directions. For strategies of data valuation, the commonlyused approach is based on marginal contribution (MC). As the basic method for data valuation, LOO is used to evaluate the value of training data point X_i by observational change of model performance when leaving out that data point from the training dataset. To overcome inaccuracy and strict desirability of LOO, SV originated from Cooperative Game Theory (CGT) is widely used to measure the contribution of data [11, 12]. Considering the joining sequence of each training data point, SV needs to calculate the marginal performance of all possible subsets in which the time complexity is exponential. To reduce the computation cost, Monte-Carlo and gradient-based techniques are proposed to approximate data SV when using large dataset to train the complex models [9]. Jia et al. [13] propose an efficient approximation approach to estimate the exact SV for K-nearest-neighor (KNN). Other works also apply these to other fields such as collaboration machine learning [14-16]. Though several works devotes to accelerate the computation of traditional SV, it is still impossible to use these approaches in practical due to their inevitable expensive computation. When it comes to performance metric of data valuation, some recent studies start to consider data-driven metric rather than model-driven metric. Tay et al. [17] propose Cosine Gradient Shapley Value (CGSV) which leverages cosine similarity between gradient vectors of the model to evaluate the contribution of each participant in collaborative machine learning. Besides, diversity of data become another metric for data valuation, and it assumes that more diversity of data distribution may lead to data high-value [18]. And currently, other training-free approaches for discriminative models are also being proposed [19, 20]. However, all of the methods in these works are useless for generative model.

2.2. Generative Model

Generative models are a type of unsupervised learning that can learn data distributions. Recently, there has been significant interest in combining generative models with neural networks to create Deep Generative Models (DGMs). DGMs are particularly useful for complex, highdimensional data distributions, where they can approximate the likelihood of each observation and generate new synthetic data by incorporating variations. With their powerful modeling capabilities, DGMs have become an important tool for many machine learning applications. The neural networks of DGM empower it to learn both implicity and explicity of data distribution as similar as possible. In just few years, studies of DGM grows rapidly and can be individed into three categories: autoregressive model, flowbased model and latent variable model. Goodfellow et al. propose Generative Adversarial Network (GAN) which contains two neural networks and both of them compete to each other in the form of a zero-sum game. Diederik et al. [21] propose a model named Variational Autoencoder (VAE) which is a form of generative model containing hidden variables. It aims at training two functions: inference network and generative network and generating data that is not included in the input data.

3. Preliminary Concepts and Background

Let $X = \{x_1, ..., x_n\}$ denote the training dataset for generative model training, in which $x \sim \mathcal{X}$ and n is regarded as

the size of data. Generally, we consider that there is a data distribution assumption of $\mathcal{X} \in \mathbb{R}^n$ for X and the dataset is required to be *Independent and Identically Distributed* (IID). Let \mathcal{A} presents the learning algorithm of generative models (e.g. Generative Adversarial Network (GAN), Variational Autoencoder (VAE), Diffusion Model).

3.1. Background on Generative Model

Different from the traditional discriminative model which is for classification or regression tasks, the main task of the generative model is generating new dataset $\hat{X} = \{\hat{x}_1,...,\hat{x}_m\}$ which is similar to the input data as much as possible. We use m to present the size of generative data. The core of the generative model is an intractable probability distribution learning process to train a generator \mathcal{A} which can be presented by the equation below:

$$\mathcal{A}: \mathbb{R}^z \sim \mathbb{R}^s \tag{1}$$

The generator \mathcal{A} that can be denoted in equation (1) maps each sample z supported in noise distribution $\mathcal{Z} \in \mathbb{R}^z$ to a sample \hat{x} in distribution $\mathcal{X} \in \mathbb{R}^s$. This can allow us to generate new data samples \hat{X} which are similar to training data X that sampled from \mathcal{X} .

$$\mathcal{A}(\mathbf{z}) \to x \sim \mathcal{X}$$
 (2)

The objective of generator \mathcal{A} is to calculate likelihood $p_{\mathcal{A}}(x|z)$ in (3), where $p_{\mathcal{A}}(x)$ qualifies the similarity between $\mathcal{A}(\mathbf{z})$ and x. The value of $p_{\mathcal{A}}$ should be high as \hat{x} looks like the sampling data x, and low otherwise. Thus, the goal of generative model is to maximum the likelihood $p_{\mathcal{A}}(x|z)$.

$$p_{\mathcal{X}}(x) = \int p_{\mathcal{A}}(x|z)p_{\mathcal{Z}}(z)dz \tag{3}$$

3.2. Problem Formulation

The main focus of our work is to address the problem of data valuation in generative models. Essentially, given a fixed set of synthetic data generated from the trained deep generative model, we want to determine the value of each data point in the training dataset that contributes to the generated data. Our key insight is that each generated data point is likely to have originated from some of the training data as a result of the probabilistic distribution learning process. Therefore, it's important to understand the significance of each training data point in relation to the generated data.

Therefore, we put forth the hypothesis that the data values can be evaluated according to the distance between the data points and the target distribution. Assume P is an empirical measure with real training data samples $X = \{x_1,...,x_m\}$ and Q is an empirical measure with fixed generated data samples $\hat{X} = \{\hat{x}_1,...,\hat{x}_n\}$. We can calculate

the distance between distributions P and Q by following Wasserstein distance:

$$W_p(P,Q) = \left(inf_{\gamma \in \pi(P,Q)} \mathbf{E}_{(x,\hat{x}) \sim \gamma} d(x,\hat{x})^p\right)^{\frac{1}{p}} \tag{4}$$

where $\pi(P,Q)$ is the set of all couplings of P and Q and γ is a coupling that could achieve the smallest distance. The contribution score of x_i for the j-th generative data point in \hat{X} is denoted by $\mathcal{V}(x_i,\hat{x}_j) \propto d^{-1}$ which is inversely proportional to distance. The high-value data will achieve a smaller distance to the target distributions, thus a better approximation. To evaluate the contribution of each training data point in X for generating \hat{X} by model \mathcal{A} , our propose the following procedure: firstly, calculating all of the score value $\mathcal{V}(x_i,\hat{x}_j)$; secondly, mapping the contribution from training data to generative data based on the scores. To this end, we behave two operations: (1) Obtain a coupling matrix γ that associates similar data points with each other (Sec. 4.1) and (2) Determine the final score valuation using a novel value calculation strategy (Sec. 4.2).

4. Data Valuation Measurement

To assess the data value for generative models, we present a novel data valuation approach applicable to agnostic generative models, which we call GMValuator. The crucial idea of GMValuator is to transform the data valuation problem into a matching problem between generated and training data. By employing similarity matching, each generated data point can be linked to multiple contributors from the training dataset. The primary methodology of GM-Valuator can be categorized into two stages for determining the value of training data. Initially, a similarity matching strategy is employed to associate generated data points with their counterparts in the training dataset. Once the matching process is completed, the scores of x_i for each generated data point are utilized to compute the data value $\phi(x_i, \hat{X})$ within the training dataset. In the subsequent portion of this section, we delve into the intricacies of GMValuator and provide a comprehensive overview of the data valuation process for generative models. Figure 1 also depicts the pipeline of *GMValuator*.

4.1. Similarity Matching

The issue of score function $\mathcal{V}(x_i,\hat{x}_j)$ calculation can be defined as a similarity matching problem between generative data and training data. Each generative data point can be matched to several training data points according to their similarity. We use $\mathcal{P}_j = \{x_1, x_2, ..., x_k\} = f(X, \hat{x}_j)$ to present the subset of training data that are the most k similar data. And the f is the similarity-matching strategy. When it comes to practical applications, training datasets are typically enormous, with an immense amount of data points.

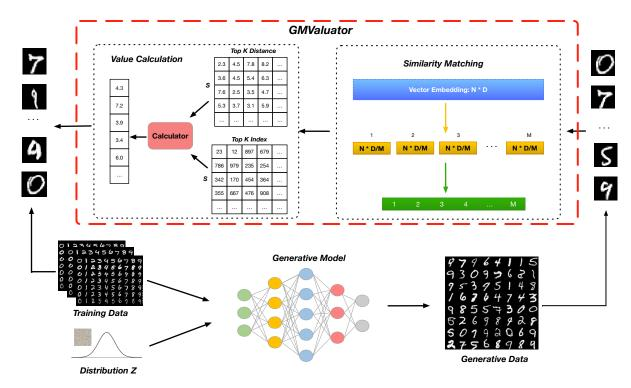


Figure 1. Overview of GMValuator for any generative models. Training data are used to train a generator which can generate new similar data with input sample z from distribution \mathcal{Z} . Every generated data is matched with training data. Then both the top K distance table and the top K index table are obtained for eventual data value calculation.

Many studies [22] have suggested using object embeddings for similarity matching, especially when dealing with large collections. These embeddings typically take the form of high-dimensional vectors. However, fitting a large collection of such vectors into memory for similarity matching can be a challenging task.

To overcome this, $Product\ Quantization\ (PQ)\ [23]$ technique is used for data matching in GMValuator. As a form of vector quantization, the key idea behind it is to decompose the original vector into $Cartesian\ Product$ of several low-dimensional vectors whose space is quantized separately. In this way, the original vectors can be represented by the quantized short code of their lower-dimensional vectors. Therefore, the values in the compressed vectors are symbolic instead of longer numeric. As the considerable size decrease of vectors by this representation, $Euclidean\ Distance$ between two vectors can be estimated efficiently leveraging their shortcodes. By using the PQ technique in the similarity matching process, the top k training data points that are the most similar can be ranked and added to \mathcal{P}_i by their distance to \hat{x}_i .

4.2. Value Calculation

Through similarity matching between generated data X and training data X, we can obtain two tables: a distance

table and an index table. The y-axis of these two is the index of generated data point in \hat{X} . For each line in the distance table and the index table, the distances of the top k nearest data point in X and their corresponding index of them are recorded.

We assume that the synthetic data $\hat{X} = \left\{\hat{X}_j\right\}_{i=1}^m$ is generated by the generative model. And for each training data point in a fixed synthetic data, it can be contributed by several training data points. This can be illustrated by $\hat{x}_j \sim \{x_j\}_{j\in\mathcal{P}}$, in which \mathcal{P} presents the synthetic dataset includes top k matching data points. For one generated data point, the contribution of the top k training data point depends on the similarity ranking results. The more similar one may contribute more to that synthetic data point and the score will be larger. Therefore, each training data point can contribute to multiple synthetic data points and we define the utility function of each training data point for a specific synthetic data point as:

$$\mathcal{V}(x_i, \hat{x}_j) = \begin{cases} \frac{\exp(-d_i)}{\sum_{i=1}^K \exp(-d_i)} & x_i \in \mathcal{P} \\ 0 & x_i \notin \mathcal{P} \end{cases}$$

$$s.t. \quad d_1, d_2, ..., d_k > 0$$

$$(5)$$

where $\mathcal{V}(x_i, \hat{x}_i)$ presents the discount function, which is

used to give different scores to training data points according to their ranking distance.

With the fixed generated dataset whose data size is m. Then the value of a training data point can be calculated by aggregating all the utility values of the training data point. We calculate the above valuation function in the following:

$$\phi(x_i, \hat{X}) = \sum_{j=1}^{m} \gamma_{i,j} \mathcal{V}(x_i, \hat{x}_j), i \in X, j \in \hat{X}$$
 (6)

```
Algorithm 1 Data Valuation for Generative Model
```

```
Input: Training dataset X
Output: Generated dataset \hat{X}, the value of training data
points \Phi = \{\phi_1, \phi_2, ..., \phi_n\}
Initialize: The untrained model A
  1: for batch B_i in X do
          Train the generative model A
  4: // Generate the synthetic dataset
 5: \mathcal{A} \to \left\{ \hat{X}_j \right\}_{i=1}^m
6: // Matching process
  7: for synthetic data point j = 1, ..., M do
         \mathcal{P}_j = f(X, \hat{x}_j)
\mathcal{P} \leftarrow \mathcal{P}_j
  9:
 10: end for
 11: // Calculation of data value and return the result \Phi
 12: for x_i in X do
         for \hat{x}_i in \mathcal{P}_i do
 13:
             Calculate score \mathcal{V}(x_i, \hat{x}_i)
 14:
             \mu_i \leftarrow \mathcal{V}(x_i, \hat{x}_i)
 15:
         end for
 16:
         Calculate the value of i-th training data point
 17:
          \phi(x_i, X) using equation (6)
          \Phi \leftarrow \phi(x_i, \hat{X})
 18:
20: return \Phi = \left\{ \phi(x_1, \hat{X}), ..., \phi(x_n, \hat{X}) \right\}
```

5. Experiments

5.1. Datasets and Models

Datasets We performed experiments on commonly used benchmark datasets: MNIST [24], CIFAR-10 [25], and CelebA [26], using different generative models (e.g. diverse GANs) and diffusion model). MNIST is a widely-used dataset in machine learning, particularly in the field of computer vision. It consists of 70,000 grayscale images of handwritten digits from 0 to 9, each of size 28x28 pixels. CelebA dataset consists of over 200,000 color images of celebrity faces, each annotated with 40 attributes such as

gender, age, and facial expressions. The CIFAR-10 dataset, on the other hand, consists of 32x32 color images of 10 different object classes, including airplanes, automobiles, birds, and cats.

Deep generative models In this experiment, we evaluate several state-of-the-art generative models, including Big-GAN [27], StyleGAN2 [28], Classifier-free Guidance diffusion model [29]. BigGAN is a deep generative model that generates high-resolution images with excellent visual quality. StyleGAN is another widely used model that generates realistic images with fine-grained control over image features such as facial expressions and backgrounds. The Diffusion model is a probabilistic model that learns a diffusion process to generate high-quality images. We use the Classifier-Free Diffusion Guidance model [29], which combines the Diffusion model with a classifier-free method for improved image generation. Different deep generative models are selected according to the datasets and experiment purposes.

5.2. Experiment Design

Here, we design experiments to validate our research assumptions and evaluate the effectiveness of our proposed *GMValuator* with extensive experiments. We list the research assumptions and their experimental designs as follows:

RA1. First, our objective is to corroborate our initial hypothesis that generated data should exhibit a higher degree of similarity to the data points used to train the generator than the ones not used for training, despite originating from the same distribution. To elaborate, if we obtain two non-overlapping datasets from an identical distribution (later, we denote them as X_{v1} and X_{v2}) and employ one dataset to train the generative model, the generated data should demonstrate a more substantial overlap in shared feature space with the training dataset than the other one.

To verify and evaluate the correctness of GMValuator, we partition each class of CIFAR-10 into two non-overlapped subsets, denoted as X_{v1} and X_{v2} . To generate high-quality synthetic images belonging to a specific category, we use the dataset X_{v1} as the training dataset. Next, we train a BigGAN model, which is a type of generative adversarial network, on X_{v1} to generate the synthetic images. BigGAN is capable of producing superior quality synthetic images. Once the model is trained, we generate dataset \hat{X} using the trained BigGAN model. The objective is to generate synthetic data \hat{X} that belongs to the same category as X_{v1} and X_{v2} , with the aim of verifying our assumption.

In order to analyze the impact of X_{v1} and X_{v2} on the generated dataset \hat{X} , we perform dimensionality reduction on both X_{v1} , X_{v2} and the generated data \hat{X} . By using the TSNE algorithm, we obtain a lower-dimensional representation of the data, and subsequently visualize their data dis-

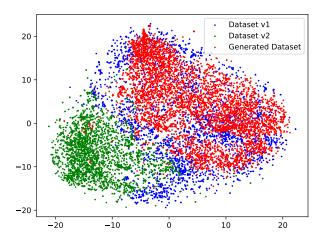


Figure 2. Data distribution for X_{v1} , X_{v2} and \hat{X} for CIFAR-10, and X_{v1} , X_{v2} are both airplane dataset.

tribution.

RA2. Next, it is evident that the data points in X_{v1} (used for training) are expected to have a higher value or contribution compared to the data points in X_{v2} (not used for training). We aim to test whether the data value calculated by *GMvaluator* is consistent with the above-expected results to verify the effectiveness of our proposed approach.

We compare the values of two datasets, X_{v1} and X_{v2} , by measuring the value of each data point with \hat{X} . In this experiment part for RA2, we use both BigGAN and classifier-free guidance diffusion model trained on X_{v1} to generate dataset \hat{X} . Our goal is to observe any differences in the data values between X_{v1} and X_{v2} , and to test whether the values in X_{v1} are significantly larger than those in X_{v2} by using a null hypothesis test.

RA3. Last, training data points that contribute more to the generated data (high values) are expected to exhibit greater semantic alignment to the fixed-generated dataset when compared to the data points that contribute less (low values). Therefore we aim to validate whether the data value calculated by *GMValuator* can reflect the same pattern that the high-value training data points exhibit greater similarity to the fixed generated dataset in comparison to the data points with low value.

In order to assess our methodology, we utilize the CelebA dataset and employ StyleGAN2 [28] to train on this dataset. Using the *GMValuator* to calculate the data value, we are able to compare the similarity between data points with high value and those with low value to their matched generated data.

$H_0: \phi(D_i, S, \mu_i) > \phi(D_j, S, \mu_i)$
$H_1: \phi(X_i, S, \mu_i) \le \phi(X_j, S, \mu_i), i \in X_{v1}, j \in X_{v2}$

BigGAN		
Average value (v1)	1.632352	
Average value (v2)	0.319654	
P-value	6.937027×10^{-68}	
T-statistic	17.924512	
Significance level	0.01	
Result	p-value less than 0.01, reject H_0 ,	
	value of v2 less than v1 averagely	
Classifier-free Guidance Diffusion		
Average value (v1)	0.369565	
Average value (v2)	0.030434	
P-value	8.053195×10^{-55}	
T-statistic	15.947860	
Significance level	0.01	
Result	p-value less than 0.01, reject H_0 ,	
	value of v2 less than v1 averagely	
	· · · · · · · · · · · · · · · · · · ·	

Table 1. The statistic test of data values of X_{v1} versus X_{v2} using different generative models. X_{v1} is supposed to have higher value than X_{v2} , given the generated data.

5.3. Experimental Results

Results for RA1. Following the experimental design, we present the results of our experiments for each of the research assumptions. We use VGG-16, a popular convolutional neural work, to perform image embedding for X_{v1} , X_{v2} and \hat{X} . Image embedding is the process of transforming images into high-dimensional feature vectors, which can then be used for dimension reduction of TSNE [30] By reducing the dimensions of the image embeddings, we can plot them in a two-dimensional space and visualize them. Figures 2 shows the resulting data distributions by TSNE. Based on the distribution of the data, it is evident that the generated data set, \hat{X} , closely resembles the distribution of X_{v1} rather than X_{v2} . Thus, it can be inferred that X_{v1} is more relevant to the generative model's learning of the data distribution according to these figures and should contribute more to the generated data \hat{X} . This highlights the fundamental principle of generative models - to learn the underlying data distribution.

Results for RA2. For the data value comparison of RA2, we use a null hypothesis test, where we assume that any observed difference is due to chance. We compute a *p*-value, which is the probability of getting a difference as large as we observed, or larger, under the null hypothesis. If the *p*-value is very low, we reject the null hypothesis and consider our approach, GMValuator, to be verified with a high level




Figure 3. The high-value training data points are presented on the left, and their top six corresponding generated images that share the same line are shown on the right. The images that share the same line have similar attributes, such as age, sex, and hair color.

of confidence (1-p). Typically, a p-value smaller than 0.05 is used as a threshold for rejecting the null hypothesis. Table 1 showcases the outcomes of X_{v1} and X_{v2} in CIFAR-10. The p-value is greater than 0.05, and the t-statistic is positive for one class in CIFAR-10 using both BigGAN and Classifier-free Diffusion Guidance, indicating that the data points in X_{v1} have significantly more value than those in X_{v2} . Consequently, these findings align with the presumption that the trained dataset X_{v1} has a higher value than the untrained dataset X_{v2} and verify our approach.

Results for RA3. Figure 3 and 4 illustrate both the high-value and low-value training data points as well as the generated data. It is evident from the figures that the matched high-value training data points in Figure 3 exhibit greater resemblance to the generated data as compared to the low-value images in Figure 4 by some attributes. An instance of low-value training data could be when the input data consists of young individuals but the generated data that matches it pertains to older individuals. Our method's effectiveness is confirmed through the reflection of the contribution of each training data point, which is demonstrated by the similarity between the generated image and the training images.

6. Potential Impact and Applications

The application of data valuation within generative models offers a wide range of opportunities. A potential use case



Figure 4. The low-value training data points are presented on the left, and their top six corresponding generated images that share the same line are shown on the right. The attributes of the images on the left may differ from those of the corresponding generated images on the right, such as age.

is to quantify privacy risks associated with generative model training using specific datasets, since the matching mechanism *GMValuator* can help re-identify the training samples given the generated data. By doing so, organizations and individuals will be able to audit the usage of their data more effectively and make informed decisions regarding its use.

Another promising application is material pricing and finding in content creation. For example, when training generative models for various purposes, such as content recommendation or personalized advertising, data evaluation can be used to measure the value of reference content.

In addition, *GMValuator* can play an important role in the development of ensuring the responsibility of using synthetic data in safe-sensitive fields, such as healthcare or finance. By assessing the value of the data used in generative model training, researchers can ensure that the generated data are robust and reliable.

Last but not least, the applications of *GMValuator* can promote the recognition of intellectual property rights. Determining the value of the intellectual property being generated by generative models is critical [6]. By evaluating the data employed in training generative models, we can develop a more comprehensive understanding of copyright that may emerge from the generative models. In essence, such insights can help advance licensing agreements for the utilization of the generative model and its outputs.

7. Conclusion

To measure the contribution of each training data point for a fixed generated dataset, we propose an efficient approach named *GMValuator* for generative model. As far as we are aware, there has been no prior work that provides data valuation for generative models until *GMValuator*. Our approach is based on similarity matching, and it enables us to calculate the final value of each training data point without model training. The proposed method was validated through a series of comprehensive experiments to showcase its efficacy. In the end, it became evident that the GMValuator has a wide range of applications in various fields, including intellectual property rights in generative models.

8. Acknowledgments

This work is supported in part by the Natural Sciences and Engineering Research Council of Canada (NSERC), Public Safety Canada (NS-5001-22170), in part by NVIDIA Hardware Award.

References

- [1] Tom Brown, Benjamin Mann, Nick Ryder, Melanie Subbiah, Jared D Kaplan, Prafulla Dhariwal, Arvind Neelakantan, Pranav Shyam, Girish Sastry, Amanda Askell, et al. Language models are few-shot learners. *Advances in neural information processing systems*, 33:1877–1901, 2020.
- [2] Robin Rombach, Andreas Blattmann, Dominik Lorenz, Patrick Esser, and Björn Ommer. Highresolution image synthesis with latent diffusion models. In *Proceedings of the IEEE/CVF Conference* on Computer Vision and Pattern Recognition (CVPR), pages 10684–10695, June 2022.
- [3] Jian Pei. A survey on data pricing: from economics to data science. *IEEE Transactions on knowledge and Data Engineering*, 34(10):4586–4608, 2020.
- [4] Protection Regulation. General data protection regulation. *Intouch*, 25, 2018.
- [5] Alessandro Acquisti, Curtis Taylor, and Liad Wagman. The economics of privacy. *Journal of economic Literature*, 54(2):442–92, 2016.
- [6] Chen Chen, Jie Fu, and Lingjuan Lyu. A pathway towards responsible ai generated content. arXiv preprint arXiv:2303.01325, 2023.
- [7] Rachael Hwee Ling Sim, Xinyi Xu, and Bryan Kian Hsiang Low. Data valuation in machine learning: "ingredients", strategies, and open challenges. In *Proc. IJCAI*, 2022.

- [8] Tianhao Wang and Ruoxi Jia. Data banzhaf: A data valuation framework with maximal robustness to learning stochasticity. *arXiv* preprint *arXiv*:2205.15466, 2022.
- [9] Amirata Ghorbani and James Zou. Data shapley: Equitable valuation of data for machine learning. In *International Conference on Machine Learning*, pages 2242–2251. PMLR, 2019.
- [10] Pang Wei Koh and Percy Liang. Understanding blackbox predictions via influence functions. In *Interna*tional conference on machine learning, pages 1885– 1894. PMLR, 2017.
- [11] Ruoxi Jia, David Dao, Boxin Wang, Frances Ann Hubis, Nick Hynes, Nezihe Merve Gürel, Bo Li, Ce Zhang, Dawn Song, and Costas J Spanos. Towards efficient data valuation based on the shapley value. In *The 22nd International Conference on Ar*tificial Intelligence and Statistics, pages 1167–1176. PMLR, 2019.
- [12] Amirata Ghorbani, Michael Kim, and James Zou. A distributional framework for data valuation. In *International Conference on Machine Learning*, pages 3535–3544. PMLR, 2020.
- [13] Ruoxi Jia, David Dao, Boxin Wang, Frances Ann Hubis, Nezihe Merve Gurel, Bo Li, Ce Zhang, Costas J Spanos, and Dawn Song. Efficient task-specific data valuation for nearest neighbor algorithms. *arXiv* preprint arXiv:1908.08619, 2019.
- [14] Zelei Liu, Yuanyuan Chen, Han Yu, Yang Liu, and Lizhen Cui. Gtg-shapley: Efficient and accurate participant contribution evaluation in federated learning. ACM Transactions on Intelligent Systems and Technology (TIST), 13(4):1–21, 2022.
- [15] Zhenan Fan, Huang Fang, Zirui Zhou, Jian Pei, Michael P Friedlander, Changxin Liu, and Yong Zhang. Improving fairness for data valuation in horizontal federated learning. In 2022 IEEE 38th International Conference on Data Engineering (ICDE), pages 2440–2453. IEEE, 2022.
- [16] Tianhao Wang, Johannes Rausch, Ce Zhang, Ruoxi Jia, and Dawn Song. A principled approach to data valuation for federated learning. In *Federated Learning*, pages 153–167. Springer, 2020.
- [17] Xinyi Xu, Lingjuan Lyu, Xingjun Ma, Chenglin Miao, Chuan Sheng Foo, and Bryan Kian Hsiang Low. Gradient driven rewards to guarantee fairness in collaborative machine learning. Advances in Neural Information Processing Systems, 34:16104–16117, 2021.

- [18] Xinyi Xu, Zhaoxuan Wu, Chuan Sheng Foo, and Bryan Kian Hsiang Low. Validation free and replication robust volume-based data valuation. *Advances in Neural Information Processing Systems*, 34:10837–10848, 2021.
- [19] Zhaoxuan Wu, Yao Shu, and Bryan Kian Hsiang Low. Davinz: Data valuation using deep neural networks at initialization. In *International Conference on Machine Learning*, pages 24150–24176. PMLR, 2022.
- [20] Ki Nohyun, Hoyong Choi, and Hye Won Chung. Data valuation without training of a model. In *The Eleventh International Conference on Learning Representations*.
- [21] Diederik P Kingma and Max Welling. Auto-encoding variational bayes. *arXiv preprint arXiv:1312.6114*, 2013.
- [22] Richard Zhang, Phillip Isola, Alexei A Efros, Eli Shechtman, and Oliver Wang. The unreasonable effectiveness of deep features as a perceptual metric. In *Proceedings of the IEEE conference on computer vision and pattern recognition*, pages 586–595, 2018.
- [23] Herve Jegou, Matthijs Douze, and Cordelia Schmid. Product quantization for nearest neighbor search. *IEEE transactions on pattern analysis and machine intelligence*, 33(1):117–128, 2010.
- [24] Yann LeCun, Léon Bottou, Yoshua Bengio, and Patrick Haffner. Gradient-based learning applied to document recognition. *Proceedings of the IEEE*, 86(11):2278–2324, 1998.
- [25] Alex Krizhevsky, Geoffrey Hinton, et al. Learning multiple layers of features from tiny images. 2009.
- [26] Ziwei Liu, Ping Luo, Xiaogang Wang, and Xiaoou Tang. Large-scale celebfaces attributes (celeba) dataset. *Retrieved August*, 15(2018):11, 2018.
- [27] Andrew Brock, Jeff Donahue, and Karen Simonyan. Large scale gan training for high fidelity natural image synthesis. *arXiv preprint arXiv:1809.11096*, 2018.
- [28] Tero Karras, Miika Aittala, Janne Hellsten, Samuli Laine, Jaakko Lehtinen, and Timo Aila. Training generative adversarial networks with limited data. Advances in neural information processing systems, 33:12104–12114, 2020.
- [29] Jonathan Ho and Tim Salimans. Classifier-free diffusion guidance. *arXiv preprint arXiv:2207.12598*, 2022.

[30] Laurens Van der Maaten and Geoffrey Hinton. Visualizing data using t-sne. *Journal of machine learning research*, 9(11), 2008.