Gauged $U(1)_X$ breaking as origin of neutrino masses, dark matter and leptogenesis at TeV scale

Toshinori Matsui,^{1,*} Takaaki Nomura,^{2,†} and Kei Yagyu^{3,‡}

¹School of Physics, KIAS, Seoul 02455, Korea

²College of Physics, Sichuan University, Chengdu 610065, China

³Department of Physics, Osaka University, Toyonaka, Osaka 560-0043, Japan

(Dated: March 2, 2023)

We propose a new mechanism which simultaneously explains tiny neutrino masses, stability of dark matter and baryon asymmetry of the Universe via leptogenesis due to the common origin: a spontaneous breaking of a $U(1)_X$ gauge symmetry at TeV scale. The $U(1)_X$ breaking provides small Majorana masses of vector-like leptons which generate small mass differences among them, and enhance their CP-violating decays via the resonant effect. Such CP-violation and lepton number violation turns out to be a sufficient amount of the observed baryon asymmetry through leptogenesis. The Majorana masses from the $U(1)_X$ breaking also induce radiative generation of masses for active neutrinos at one-loop level. Furthermore, a Z_2 symmetry appears as a remnant of the $U(1)_X$ breaking, which guarantees the stability of dark matter. We construct a simple renormalizable model to realize the above mechanism, and show some benchmark points which can explain observed neutrino oscillations and the baryon asymmetry at the same time.

Introduction — Neutrino oscillations, existence of dark matter and baryon asymmetry of the Universe have been well known and established phenomena which cannot be explained in the standard model (SM) of particle physics. Thus, there is no doubt about the necessity for new physics beyond the SM. So far, plethora of models have been proposed to explain these phenomena, some of which can simultaneously explain all of them.

One of the simplest such new physics models is that with right-handed neutrinos. Masses and mixings of active neutrinos can be explained by the type-I seesaw mechanism [1–4]. Assuming one of the right-handed neutrinos to be odd under a Z_2 symmetry, it can be a candidate of dark matter. In addition, decays of the Z_2 even right-handed neutrinos can generate CP-violation and the lepton number, which can be converted into the baryon asymmetry of the Universe via the sphaleron process [5], that is the leptogenesis scenario [6]. In this scenario, right-handed neutrinos "unify" the explanation of three phenomena at the same time. Although this simple model works well, its experimental probe is generally quite challenging, because masses of the right-handed neutrinos typically have to be of order 10^{10} GeV or larger, see e.g., [7]. Furthermore, the ad hoc Z_2 symmetry is not originated from dynamics.

In this Letter, we propose a new mechanism which simultaneously explains tiny neutrino masses, stability of dark matter and the baryon asymmetry via leptogenesis, in which all of them is originated from a spontaneous breaking of a $U(1)_X$ gauge symmetry at TeV scale. In our scenario, vector-like leptons with non-zero $U(1)_X$ charges are introduced, which have Dirac masses at tree

Fields	N^a	η	χ	φ
$SU(2)_L$	1	2	1	1
$U(1)_Y$	0	1/2	0	0
$U(1)_X$	1	1	1	-2

TABLE I. Charge assignments under the $SU(2)_L \times U(1)_Y \times U(1)_X$ gauge symmetry, where N^a (a=1,2) are the vector-like leptons and all the others are scalar fields.

level. After the $U(1)_X$ breaking, Majorana masses for these vector-like leptons appear, by which small mass differences are generated in their mass eigenstates. Such a mass difference can enhance CP-violating (CPV) decays of the heavy neutral leptons due to the resonant effect [8, 9], and then sufficient amount of the baryon asymmetry is explained via the leptogenesis. The $U(1)_X$ breaking also provides a Z_2 symmetry as a remnant, by which stability of the lightest Z_2 -odd particle is guaranteed, and it can be a candidate of dark matter. Furthermore, the Majorana masses for the vector-like leptons and the Z_2 symmetry realize the so-called scotogenic mechanism [10], where tiny masses for active neutrinos are generated at one-loop level. Effectively, our scenario is similar to the scotogenic model with the low-scale leptogenesis [11–16], but the CPV decay of heavy Majorana fermions is enhanced by not only the resonant effect but also sizable Yukawa couplings associated with a scalar field whose vacuum expectation value (VEV) breaks the $U(1)_X$ symmetry.

In the following, we construct a simple model to realize the above-mentioned mechanism, and give successful benchmark points to explain current neutrino data and the observed baryon asymmetry of the Universe.

Model – The content of new fields is shown in Table I, where all the SM fields have the same quantum number

^{*} matsui@kias.re.kr

[†] nomura@scu.edu.cn

[‡] yagyu@het.phys.sci.osaka-u.ac.jp

as those in the SM. ¹ The relevant new terms in the following discussion are given by

$$-\mathcal{L}_{\rm rel} = M_a \overline{N_L^a} N_R^a + y_\eta^{ia} \overline{L_L^i} (i\sigma_2 \eta^*) N_R^a + \text{h.c.},$$

$$+ y_L^{ab} \overline{N_L^{ac}} N_L^a \varphi + y_R^{ab} \overline{N_R^{ac}} N_R^a \varphi + \text{h.c.},$$

$$+ \sum_{\Phi = \eta, \chi, \varphi} m_\Phi^2 |\Phi|^2 + \left(\mu_1 \eta^\dagger H \chi + \frac{\mu_2}{2} \varphi \chi \chi + \text{h.c.} \right), \quad (1)$$

where L_L^i (i=1–3) and H is the i-th generation of the SM lepton doublet and the Higgs doublet, respectively. The superscript c denotes the charge conjugation, and σ_2 is the second Pauli matrix. The Dirac masses M_a (a=1,2) can be taken to be diagonal with real and positive values by the bi-unitarity transformation of N^a . In this basis, the Yukawa matrices y_η and $y_{L,R}$ are generally complex, where the latter are symmetric due to the $SU(2)_L$ structure. The phases of μ_1 and μ_2 can be removed by rephasing χ and η without loss of generality. We note that the μ_2 term in Eq. (1) breaks the lepton number with 2 units if we assign the lepton numbers of (φ, H, η, χ) to be (-2, 0, 0, 0). This lepton number violation turns out to be Majorana masses for active neutrinos discussed below.

The $U(1)_X$ symmetry is broken down by the VEV $\langle \varphi \rangle = v_{\varphi}/\sqrt{2}$. Assuming the VEVs of η and χ to be zero, a Z_2 symmetry remains as the remnant of the $U(1)_X$ symmetry, where fields with an odd number of the $U(1)_X$ charge, i.e., N^a , η and χ are Z_2 -odd while all the other fields are even. Then, the lightest Z_2 -odd particle can be a candidate of dark matter.

The neutral components of the Z_2 -odd scalars, $\eta^0 = (\eta_H + i\eta_A)/\sqrt{2}$ and $\chi = (\chi_H + i\chi_A)/\sqrt{2}$, are mixed with each other due to the μ_1 term. We define the mass eigenstates of these scalar fields as

$$\begin{pmatrix} \eta_X \\ \chi_X \end{pmatrix} = \begin{pmatrix} \cos \theta_X & -\sin \theta_X \\ \sin \theta_X & \cos \theta_X \end{pmatrix} \begin{pmatrix} X_1 \\ X_2 \end{pmatrix}, \tag{2}$$

with X=H, A. We note that in the limit $\mu_1 \to 0$, these mixing angles become zero and $m_{H_1}=m_{A_1}$, while in the limit $\mu_2 \to 0$, these mixing angles become identical and $m_{H_i}=m_{A_i}$ (i=1,2).

After the $U(1)_X$ breaking, N^a obtain the Majorana masses and their mass term is expressed as

$$\mathcal{L}_{\text{mass}} = -\frac{1}{2} \overline{\tilde{\Psi}_R^c} \tilde{M}_{\Psi} \tilde{\Psi}_R + \text{h.c.}, \tag{3}$$

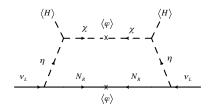


FIG. 1. One-loop generation of neutrino masses.

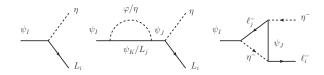


FIG. 2. CP-violating decays of ψ_I .

where $\tilde{\Psi}_R \equiv (N_L^{1c}, N_R^1, N_L^{2c}, N_R^2)^T$, and \tilde{M}_{Ψ} is the 4×4 mass matrix given as

$$\tilde{M}_{\Psi} = \begin{pmatrix} (\delta m_L^*)_{11} & M_1 & (\delta m_L^*)_{12} & 0\\ M_1 & (\delta m_R)_{11} & 0 & (\delta m_R)_{12}\\ (\delta m_L^*)_{12} & 0 & (\delta m_L^*)_{22} & M_2\\ 0 & (\delta m_R)_{12} & M_2 & (\delta m_R)_{22} \end{pmatrix}. \quad (4)$$

In the mass matrix, we introduce $\delta m_{L,R} \equiv \sqrt{2} v_{\varphi} y_{L,R}$. We can diagonalize the mass matrix by introducing the 4×4 unitary matrix V as $M_{\Psi} \equiv V^T \tilde{M}_{\Psi} V = \text{diag}(m_{\psi_1}, m_{\psi_2}, m_{\psi_3}, m_{\psi_4})$ with $m_{\psi_4} \geq m_{\psi_3} \geq m_{\psi_2} \geq m_{\psi_1}$. The mass eigenstates are then given by

$$\Psi \equiv (\psi_1, \psi_2, \psi_3, \psi_4)^T = V\tilde{\Psi}. \tag{5}$$

Neutrino mass – Majorana masses for active neutrinos are generated from the one-loop diagram shown in Fig. 1. The mass matrix is calculated as

$$(m_{\nu})_{ij} = \sum_{I=1}^{4} \frac{Y_{\eta}^{*iI} Y_{\eta}^{*jI}}{32\pi^{2}} m_{\psi_{I}} \sum_{X=H,A} p^{X}$$

$$\left(\frac{m_{X_{1}}^{2} \cos^{2} \theta_{X}}{m_{X_{1}}^{2} - m_{\psi_{I}}^{2}} \ln \frac{m_{X_{1}}^{2}}{m_{\psi_{I}}^{2}} + \frac{m_{X_{2}}^{2} \sin^{2} \theta_{X}}{m_{X_{2}}^{2} - m_{\psi_{I}}^{2}} \ln \frac{m_{X_{2}}^{2}}{m_{\psi_{I}}^{2}}\right), \quad (6)$$

where p^H (p^A) = 1 (-1), and $Y^{iI}_{\eta} = y^{i1}_{\eta} V^{2I} + y^{i2}_{\eta} V^{4I}$. We note that the above matrix vanishes for $\mu_1 = 0$ or $\mu_2 = 0$ due to the properties mentioned just below Eq. (2). Therefore, both μ_1 and μ_2 should be non-zero in order to obtain finite neutrino masses. We also note that our mass matrix has rank 2, so that the lightest neutrino becomes massless.

Leptogenesis – In our scenario, the lepton number density n_L or the B-L number density n_{B-L} can be generated through the decay of the Majorana fermions ψ_I

¹ Setup of our model is similar to that given in Ref. [16], in which an isospin triplet scalar field is introduced to close the η -loop in the one-loop diagram for neutrino masses. In our scenario, the μ_1 and μ_2 terms given in Eq. (1) play the similar role without introducing triplets. In addition, in [16], the lepton number asymmetry is mainly produced via the resonant Z' effect in two-body to two-body scatterings, while such scatterings are negligibly small in our model, and the lepton number asymmetry is mainly produced via the decay of heavy Majorana fermions.

shown in Fig. 2, if we take non-zero CPV phases of the Yukawa couplings, and if the decay occurs in the out-of-thermal equilibrium. The produced lepton number is then converted into the baryon number density n_B via the sphaleron process [5] according to the following equation [17]

$$n_B = \frac{8}{23} n_{B-L},\tag{7}$$

which is derived by using the relation given by the chemical equilibrium for the sphaleron process, Yukawa interactions (except for that with the vector-like leptons) and conservation of the hypercharge. For the discussion of leptogenesis, we neglect the mixing effect shown in Eq. (2) for simplicity, which does not essentially change the conclusion.

We first consider the out-of-equilibrium decay of ψ_I whose amount can be described by introducing the following efficiency parameter K_I [18]:

$$K_I \equiv \frac{\langle \Gamma(\psi_I \to L \, \eta) \rangle_{T=m_{\psi_I}}}{2H(m_{\psi_I})} \sim \frac{|\bar{Y}_{\eta}|^2}{16\pi \sqrt{g_*}} \frac{M_{\text{pl}}}{m_{\psi_I}}, \quad (8)$$

where $H(m_{\psi_I})$ is the Hubble parameter at the temperature T to be m_{ψ_I} , \bar{Y}_{η} is the averaged value of the Yukawa couplings Y_{η}^{Ii} , $M_{\rm pl}=1.22\times10^{19}$ GeV is the Planck mass, and $g_*\simeq124$ is the effective massless degrees of freedom assuming all the particles in our model being massless. In Eq. (8), we introduced the thermally averaged decay rate defined as

$$\langle \Gamma(\psi_I \to L \, \eta) \rangle$$

$$\equiv \sum_{\text{fin}} [\Gamma(\psi_I \to L \, \eta) + \Gamma(\psi_I \to L^c \eta^c)] \frac{\mathcal{K}_1(m_{\psi_I}/T)}{\mathcal{K}_2(m_{\psi_I}/T)}, \quad (9)$$

where $\Gamma(\psi_I \to XY)$ denotes the decay rate of $\psi_I \to XY$ with \sum_{fin} denoting the summation for all the possible final states, i.e., isospin components and lepton flavors, and $\mathcal{K}_n(z)$ are the modified Bessel functions of the n-th kind. This K_I parameter can be of order one, i.e., the decay rate is compatible with the expansion rate of the Universe and provide sizable amount of out-of thermal equilibrium, for $m_{\psi_I} = \mathcal{O}(10)$ TeV and $\bar{Y}_{\eta} = \mathcal{O}(10^{-6})$. However, to reproduce the active neutrino masses to be $\mathcal{O}(0.1)$ eV, \bar{Y}_{η} has to be of order 10^{-4} or larger, so that typically we obtain $K_I > 10^4$, which corresponds to the so-called strong wash-out regime. The yield for the baryon number $Y_B \equiv n_B/s$ with s being the entropy density is roughly estimated as $Y_B \sim$ $-8/23 \times 0.3\epsilon/[g_*K(\ln K)^{0.6}]$ [18] with ϵ and K to be $\max(|\epsilon_I|)$ describing the amount of CP-violation defined in Eq. (10) and the corresponding K_I value, respectively. ² Thus, we need a larger value of ϵ parameter, typically

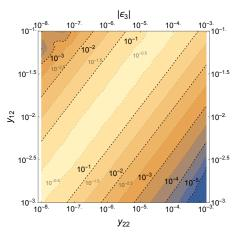


FIG. 3. Contour plot for $|\epsilon_3|$ with $y_{\eta} = 10^{-4}$ and r = 1.

 $\mathcal{O}(10^{-2})$, to compensate the suppression factor of 1/K. For the actual calculation of Y_B , we numerically solve the Boltzmann equations, discussed below.

Next, we discuss the CPV decay of ψ_I . As in the ordinal leptogenesis scenario, the CPV effect appears from the interference between the tree diagram and the one-loop diagrams shown in Fig. 2 at leading order. The amount of the CP-violation is expressed by introducing the following asymmetric parameter:

$$\epsilon_I \equiv \frac{\sum_{\text{fin}} [\Gamma(\psi_I \to L \, \eta) - \Gamma(\psi_I \to L^c \eta^c)]}{\sum_{\text{fin}} [\Gamma(\psi_I \to L \, \eta) + \Gamma(\psi_I \to L^c \eta^c)]}.$$
 (10)

The magnitude of these ϵ_I parameters is determined by two types of the Yukawa couplings, i.e., y_{η} and $y_{L,R}$. As aforementioned, the magnitude of y_{η} has to be of order 10⁻⁴ to reproduce the active neutrino masses and to avoid a too strong wash-out of the generated lepton number, while $y_{L,R}$ can be of order one. Thus, the contribution from the φ loop shown in Fig. 2 is dominated with respect to the η loop one, and hence we can safely ignore the vertex correction shown as the third diagram. The self-energy diagram (the second one in Fig. 2) can also be enhanced by using the resonant effect of the intermediate ψ_J if a small mass difference between ψ_I and ψ_J is taken, because the amplitude is proportional to $(m_{\psi_I}^2 - m_{\psi_I}^2)^{-1}$. We note that in order to make the contribution from the self-energy diagram with φ -loop non-zero, the sum of the masses of ψ_K and φ must be smaller than that of ψ_I , because a non-zero value of ϵ_I requires both "weak phase" coming from the imaginary part of the Yukawa coupling and the "strong phase" coming from loop functions. The latter becomes non-zero when the particles in the loop are on-shell.

Numerical results – To evaluate Y_B , we numerically

² This expression gives a good approximation particularly for $K = K_I \gg K_{I'}$ with $m_{\psi_I} > m_{\psi_{I'}}$.

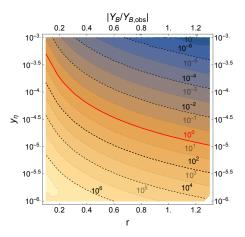


FIG. 4. Contour plot for $|Y_B|/Y_B^{\text{obs}}$ with $y_{12} = 10^{-1.5}$ and $y_{22} = 10^{-5}$.

solve the following set of the Boltzmann equations:

$$\frac{dY_{I}}{dz} = -\frac{z}{H(m_{\psi_{1}})} \left[\langle \Gamma(\psi_{I} \to L \eta) \rangle \left(Y_{I} - Y_{I}^{\text{eq}} \right) \right]
+ \sum_{J \neq I} \langle \Gamma(\psi_{I} \to \psi_{J} \varphi) \rangle \left(Y_{I} - \frac{Y_{I}^{\text{eq}}}{Y_{J}^{\text{eq}}} Y_{J} \right) , \qquad (11)$$

$$\frac{dY_{L}}{dz} = \frac{z}{H(m_{\psi_{1}})} \sum_{I} \langle \Gamma(\psi_{I} \to L \eta) \rangle
\times \left[(Y_{I} - Y_{I}^{\text{eq}}) \epsilon_{I} - \frac{Y_{L}}{2Y_{\text{rel}}^{\text{eq}}} Y_{I}^{\text{eq}} \right], \qquad (12)$$

where $z=m_{\psi_1}/T$ and Y_I (Y_L) is the yield for ψ_I (lepton number). The values of $Y_I^{\rm eq}$ and $Y_{\rm rel}^{\rm eq}$ respectively denote the yields for ψ_I and a relativistic SM lepton given in the thermal equilibrium:

$$Y_I^{\text{eq}} = \frac{45}{2\pi^4 g_*} \left(\frac{m_{\psi_I}}{T}\right)^2 \mathcal{K}_2 \left(\frac{m_{\psi_I}}{T}\right), \quad Y_{\text{rel}}^{\text{eq}} = \frac{45}{2\pi^4} \frac{3}{2g_*} \zeta(3),$$
(13)

where $\zeta(3) \simeq 1.2$ is the zeta function.

In order to show the typical behavior of ϵ_I and Y_B , we consider the following simplified input parameters

$$y_L^{11} = y_R^{11} = e^{-i\pi/4}, \ y_L^{12} = -y_R^{12} =: y_{12},$$

$$y_L^{22} = y_R^{22} =: y_{22}, \ y_\eta^{i1} = r y_\eta, \ y_\eta^{i2} = y_\eta,$$

$$(M_1, M_2, v_\omega, m_\eta, m_\omega) = (10, 15, 1, 0.3, 0.3) \text{ TeV}.$$
(14)

As mentioned above, the magnitude of y_{η} should be of order 10^{-4} – 10^{-5} to reproduce the active neutrino masses and to avoid too strong washout. For $y_{22} \ll 1$, we obtain $m_{\psi_3} \simeq m_{\psi_4} \simeq M_2$ with $(m_{\psi_4} - m_{\psi_3})/M_2 \ll 1$. In this case, $\epsilon_{3,4}$ are significantly enhanced from the second diagram in Fig. 2 with $\psi_{I,J} = \psi_{3,4}$ and $\psi_K = \psi_{1,2}$ due to the resonance between ψ_3 and ψ_4 as well as the large CPV effect coming from the larger Yukawa coupling $y_{L,R}^{11}$. On

the other hand, the φ -loop contribution to $\epsilon_{1,2}$ are kinematically suppressed, so that the η -loop contribution is dominated. Therefore, we obtain $|\epsilon_{3,4}| \gg |\epsilon_{1,2}|$.

In Fig. 3, we show the contour plot for the value of $|\epsilon_3|$ as a function of y_{22} and y_{12} . We note that $\epsilon_{1,2} \sim 0$ and $\epsilon_4 \sim \epsilon_3$. As expected, larger $|\epsilon_3|$ is realized for smaller y_{22} , because the resonant effect of ψ_3 - ψ_4 becomes stronger. This enhancement is, however, terminated at some values of y_{22} depending on the value of y_{12} , because of the effect of the finite width of $\psi_{3,4}$. We also see that the dependence on y_{12} is also significant, which determines the size of the connection between the $\psi_{1,2}$ sector and the $\psi_{3,4}$ sector. We find that the $\epsilon_{3,4}$ parameters can be of order 1 at, for instance, $(y_{12}, y_{22}) \sim (10^{-1.5}, 10^{-5})$.

In Fig. 4, we show the contour plot for $|Y_B|/Y_B^{\text{obs}}$ as a function of r and y_η , where $Y_B^{\text{obs}} = 8.7 \times 10^{-11}$ [19] is the observed value of the present baryon number of the Universe. For a fixed value of r, we see that $|Y_B|$ significantly becomes larger for smaller y_η , because the sizable out-of-equilibrium decay of $\psi_{3,4}$ is realized. We also see that smaller r gives larger $|Y_B|$. This is because for r>1 the decays of $\psi_{1,2}$ can be more active than those of $\psi_{3,4}$, i.e., $K_{1,2}>K_{3,4}$, so that the produced lepton number from the former decay is washed out by the latter with negligibly small $\epsilon_{1,2}$. For $r\ll 1$, such washout does not happen as the decays of $\psi_{1,2}$ are already decoupled from the thermal equilibrium, and thus the produced lepton number from the decays of $\psi_{3,4}$ is kept.

Finally, we would like to show a concrete benchmark point which satisfies the observed neutrino oscillation data and the baryon asymmetry as follows:

$$y_{\eta} = \begin{bmatrix} (3.89 + 1.84 i)10^{-6} & (-7.38 + 1.10 i)10^{-4} \\ (-8.58 + 4.79 i)10^{-5} & (-3.58 + 1.44 i)10^{-5} \\ (1.63 + 3.02 i)10^{-5} & (5.43 - 12.8 i)10^{-4} \end{bmatrix},$$

$$\mu_{1} = 19.3 \text{ GeV}, \quad \mu_{2} = 44.2 \text{ GeV}. \tag{15}$$

while all the other inputs are taken to be the same way as in Eq. (14). We then obtain $Y_B = 8.6 \times 10^{-11}$ and

$$\begin{split} \Delta m_{21}^2 &= 6.94 \times 10^{-5} \text{ eV}^2, \ \Delta m_{31}^2 = 2.51 \times 10^{-3} \text{ eV}^2, \\ s_{\{12,23,13\}} &= \{0.524,\ 0.783,\ 0.143\},\ \delta_{\text{CP}} = 117^\circ, \ \ (16) \end{split}$$

where s_{ij} indicates $\sin \theta_{ij}$, and all the values given in Eq. (16) are within the 3σ range of the global fit results [20]. We check that the prediction of the lepton flavor violating decays given in the above benchmark is much smaller than the current upper limit. For instance, the branching ratio of the $\mu \to e \gamma$ decay is given to be $\mathcal{O}(10^{-30})$ due to the small y_{η} values. We also find Z_2 odd neutral scalar masses and mixing as $\{m_{H_1}, m_{H_2}, m_{A_1}, m_{A_2}\} = \{299, 326, 271, 301\}$ GeV and $\sin \theta_{H,A} \simeq 0.1$.

Discussions and Conclusions – We have proposed a simple model at TeV scale which can explain neutrino oscillations, stability of dark matter and baryon asymmetry of the Universe via leptogenesis from the common origin: the spontaneous breaking of the $U(1)_X$ symmetry. We have shown in Figs. 3 and 4 the typical orders

of the magnitude for Yukawa couplings that are required for the successful leptogenesis scenario and generation of neutrino masses, and then we have presented a concrete benchmark point satisfying the neutrino oscillation data and the observed baryon asymmetry of the Universe.

Although we have not discussed properties of a dark matter candidate, the lightest Z_2 -odd scalar boson in our scenario, i.e., H_1 or A_1 , in details such as the abundance and the scattering with nucleus, these properties can be similar to those given in the scotogenic model. The difference is the existence of a new massive gauge boson Z', which can provide new annihilation channels

and new scattering diagrams between dark matter and nucleus. The complete phenomenological analyses will be done elsewhere [21] including discussions of collider phenomena.

Acknowledgments – We would like to thank Prof. Tetsuo Shindou for fruitful discussions about leptogenesis. The work was supported in part by National Research Foundation of Korea (NRF) Grant No. NRF-2019R1A2C3005009 (T. M.), by the Fundamental Research Funds for the Central Universities (T. N.), and also by the Grant-in-Aid for Early-Career Scientists, No. 19K14714 (K. Y.).

- [1] P. Minkowski, Phys. Lett. B 67, 421 (1977).
- [2] M. Gell-Mann, P. Ramond, and R. Slansky, Conf. Proc. C 790927, 315 (1979), arXiv:1306.4669 [hep-th].
- [3] T. Yanagida, Conf. Proc. C **7902131**, 95 (1979).
- [4] R. N. Mohapatra and G. Senjanovic, Phys. Rev. Lett. 44, 912 (1980).
- [5] V. A. Kuzmin, V. A. Rubakov, and M. E. Shaposhnikov, Phys. Lett. B 155, 36 (1985).
- [6] M. Fukugita and T. Yanagida, Phys. Lett. B 174, 45 (1986).
- [7] A. Strumia, in Les Houches Summer School on Theoretical Physics: Session 84: Particle Physics Beyond the Standard Model (2006) pp. 655–680, arXiv:hepph/0608347.
- [8] A. Pilaftsis, Phys. Rev. D 56, 5431 (1997), arXiv:hep-ph/9707235.
- [9] A. Pilaftsis and T. E. J. Underwood, Nucl. Phys. B 692, 303 (2004), arXiv:hep-ph/0309342.
- [10] E. Ma, Phys. Rev. D 73, 077301 (2006), arXiv:hep-ph/0601225.
- [11] T. Hugle, M. Platscher, and K. Schmitz, Phys. Rev. D

- 98, 023020 (2018), arXiv:1804.09660 [hep-ph].
- [12] D. Borah, P. S. B. Dev, and A. Kumar, Phys. Rev. D 99, 055012 (2019), arXiv:1810.03645 [hep-ph].
- [13] D. Mahanta and D. Borah, JCAP 11, 021 (2019), arXiv:1906.03577 [hep-ph].
- [14] L. Sarma, P. Das, and M. K. Das, Nucl. Phys. B 963, 115300 (2021), arXiv:2004.13762 [hep-ph].
- [15] S. Kashiwase and D. Suematsu, Eur. Phys. J. C 73, 2484 (2013), arXiv:1301.2087 [hep-ph].
- [16] E. J. Chun, A. Dasgupta, and S. K. Kang, JHEP 08, 095 (2020), arXiv:2004.14189 [hep-ph].
- [17] S. Y. Khlebnikov and M. E. Shaposhnikov, Nucl. Phys. B 308, 885 (1988).
- [18] E. W. Kolb and M. S. Turner, The Early Universe, Vol. 69 (1990).
- [19] R. L. Workman et al. (Particle Data Group), PTEP 2022, 083C01 (2022).
- [20] I. Esteban, M. C. Gonzalez-Garcia, M. Maltoni, T. Schwetz, and A. Zhou, JHEP 09, 178 (2020), arXiv:2007.14792 [hep-ph].
- [21] T. Matsui, T. Nomura, and K. Yagyu, paper in preparation.