# Schrödinger Equation Driven by the Square of a Gaussian Field: Instanton Analysis in the Large Amplification Limit

Philippe Mounaix<sup>1,\*</sup>

<sup>1</sup>CPHT, CNRS, École polytechnique,

Institut Polytechnique de Paris, 91120 Palaiseau, France.

(Dated: January 31, 2023)

#### Abstract

We study the tail of p(U), the probability distribution of  $U = |\psi(0, L)|^2$ , for large U,  $\psi(x, z)$  being the solution to  $\partial_z \psi(x, z) - \frac{i}{2m} \nabla_\perp^2 \psi(x, z) = g|S(x, z)|^2 \psi(x, z)$ , where S(x, z) is a complex Gaussian random field, z and x respectively are the axial and transverse coordinates, with  $0 \le z \le L$ , and both  $m \ne 0$  and g > 0 are real parameters. We perform the first instanton analysis of the corresponding Martin-Siggia-Rose action, from which it is found that the realizations of S concentrate onto long filamentary instantons, as  $U \to +\infty$ . The tail of p(U) is deduced from the statistics of the instantons. The critical value of g above which  $\langle U \rangle$  diverges is checked to coincide with the one obtained by the completely different approach developed in Mounaix et al. 2006 Commun. Math. Phys. 264 741 (and Erratum 2008 Commun. Math. Phys. 280 281). Analytical predictions are supported by numerical simulations that clearly show the statistical bias of S towards the instanton, at large U. For the biased realizations of S, the high maxima — or 'hot spots' — of  $|S(x,z)|^2$  tend to cluster in the instanton region.

Keywords: stochastic partial differential equations, instanton analysis, extreme event statistics, laser-plasma interactions

<sup>\*</sup>Electronic address: philippe.mounaix@polytechnique.edu

#### I. INTRODUCTION

In the second part of their seminal paper on the breakdown of linear instability in stimulated Brillouin scattering [1], Rose and DuBois investigated the following equation for the complex amplitude  $\psi(x, z)$  of the scattered light electric field

$$\begin{cases} \partial_z \psi(x,z) - \frac{i}{2m} \nabla_\perp^2 \psi(x,z) = g|S(x,z)|^2 \psi(x,z), \\ 0 \le z \le L, \ x \in \Lambda \subset \mathbb{R}^d, \text{ and } \psi(x,0) = 1. \end{cases}$$
 (1)

In Eq. (1), z and x respectively denote the axial and transverse coordinates in a plasma of length L and cross-sectional domain  $\Lambda$  (often a torus like, e.g., in mathematics oriented work and/or numerical simulations using spectral methods). The boundary condition at z=0 is taken to be a constant for simplicity and  $m \neq 0$  is a real parameter introduced for convenience. In Ref. [1], the coupling constant g>0 is proportional to the average laser intensity and the complex amplitude of the laser electric field S(x,z) is a homogeneous Gaussian random field with zero mean and normalized intensity  $\langle |S(x,z)|^2 \rangle = 1$ . For our purposes, we can be less restrictive and take S(x,z) transversally homogeneous with normalization  $L^{-1} \int_0^L \langle |S(x,z)|^2 \rangle dz = 1$ . From now on, we accept the idealizations inherent in the derivation of Eq. (1), setting aside the question of its validity as a realistic model (which varies from one physical problem to the other). As a stochastic PDE, the diffraction-amplification problem (1) is a Schrödinger equation driven by the square of a Gaussian field.

Using heuristic arguments and numerical simulations, Rose and DuBois found that the expected value of the scattered energy density,  $\langle |\psi(x_0,L)|^2 \rangle$ , at some given  $x_0 \in \Lambda$  diverges for every L > 0 when g is greater than some critical value,  $g_c(L)$ , yet to be determined. Here, the average  $\langle |\psi|^2 \rangle$  is taken over the realizations of the Gaussian field S. Physically, this divergence was interpreted in [1] as indicating the breakdown of the linear model (1) and the onset of a saturated nonlinear regime in high overintensities, or hot spots, of  $|S(x,z)|^2$ . We will shortly come back to the role of the hot spots in the divergence of  $\langle |\psi(x_0,L)|^2 \rangle$ . Note that in the limit referred to in [1] as the independent hot spot model, this divergence was pointed out by Akhmanov et al. 20 years before [2]. The problem was then analyzed in [3–5] from a more rigorous mathematical point of view, establishing the numerical results of Ref. [1] on much firmer ground and giving the exact expression of the critical coupling  $g_c(L)$ . In the following, we will take  $x_0 = 0$  without loss of generality (by statistical invariance under x-translation) and we will write  $U = |\psi(0, L)|^2$ .

Whether or not  $\langle U \rangle$  diverges depends on the upper tail of p(U) — the probability distribution function (PDF) of U —, which is determined by the realizations of S(x,z) yielding a large U, with U and S(x,z) related to each other through Eq. (1). It is then natural to ask what these particular realizations of S(x,z) are like, from which probability distribution they are drawn, and if the corresponding tail of p(U) does give the correct value of  $g_c(L)$ . Answering these questions is the subject of this paper.

To put our work into perspective, it is interesting to recall how the existence of  $g_c(L)$  has been interpreted in laser-plasma physics literature since Ref. [1]. The interpretation relies on the implicit assumption that the realizations of  $|S(x,z)|^2$  giving rise to a large U in the tail of p(U) and the generic ones for which U is in the bulk of p(U) are alike, in the sense of being made up of local, statistically independent, overintensities, or hot spots, separated from each other by a few correlation lengths of S(x,z). Hot spot contribution to the amplification of  $|\psi|^2$  can then be computed by using the remarkable result that intense hot spots have a non-random profile depending on the correlation function of S(x,z) and being the same for each hot spot [6, 7]. Thus, intense hot spots are entirely characterized by their random intensity which turns out to be exponentially distributed (for large intensity and to within slow, algebraic, corrections) [6, 8]. For q large enough, intense hot spots become statistically significant as the exponentially large amplification they produce outbalances their exponentially small scarcity, leading to the divergence of  $\langle U \rangle$ . The smallest value of g at which this divergence occurs defines the critical coupling  $g_c(L)$  and for  $g > g_c(L)$  physics could be expected to be dominated by intense hot spots. Unfortunately, this interpretation fails to give the correct value of  $g_c(L)$  for L greater than a hot spot length [9, 10]. The assumption of high intensity, statistically independent hot spots giving the dominant contribution to the amplification in the large U limit must be revisited. Large values of U are produced by rare realizations of S(x,z) that have no reason a priori to look like generic realizations with no other structures than uncorrelated, local hot spots randomly scattered in  $\Lambda \times [0, L]$ . It may or may not be so: the answer will come out of the calculations.

In the simpler diffraction-free case where  $m^{-1}=0$  in Eq. (1), the problem reduces to a mere 1D amplification along z with  $\psi(L)=\exp\left(g\int_0^L|S(z)|^2dz\right)$ . A large value of  $|\psi(L)|^2$  corresponds to a large value of  $\int_0^L|S(z)|^2dz$ . Thus, the realizations of S(z) that form the tail of p(U) are the ones with a large  $L^2$ -norm. These realizations were studied thoroughly in [10–12]. Let  $C(z,z')=\langle S(z)S(z')^*\rangle$  and define the covariance operator  $T_C$  acting on

$$f(z) \in L^2([0, L])$$
 by 
$$(T_C f)(z) = \int_0^L C(z, z') f(z') dz',$$
 (2)

with  $0 \le z \le L$ . Write  $\mu_1 > 0$  the largest eigenvalue of  $T_C$  with degeneracy  $d_1$ . It was proved in [10, 11] that the realizations of S(z) with a large  $L^2$ -norm concentrate onto the fundamental eigenspace of  $T_C$ , i.e., the eigenspace associated with the largest eigenvalue  $\mu_1$ . More specifically, writing  $\{\phi_1, \dots, \phi_{d_1}\}$  an orthonormal basis of the fundamental eigenspace of  $T_C$ , one has

$$S(z) \sim \sqrt{\eta} \sum_{i=\nu}^{d_1} a_{\nu} \phi_{\nu}(z) \qquad (\|S\|_2 \to +\infty),$$
 (3)

with  $\eta \sim \|S\|_2^2$ , where  $\|\cdot\|_2$  denotes the  $L^2$ -norm over [0, L]. The  $a_{\nu}$ s are complex numbers normalized to  $\sum_{\nu=1}^{d_1} |a_{\nu}|^2 = 1$ . The probability distribution of  $\eta$  has the gamma-distribution tail  $p(\eta) \sim \eta^{d_1-1} \mathrm{e}^{-\eta/\mu_1}$  for large  $\eta$ , and the  $a_{\nu}$ s define a random  $2d_1$ -dimensional (real) unit vector  $\mathbf{a}$  with coordinates  $\mathrm{Re}(a_{\nu})$  and  $\mathrm{Im}(a_{\nu})$   $(1 \leq \nu \leq d_1)$  the direction of which is uniformly distributed over the unit  $(2d_1-1)$ -sphere. From Eq. (3) it is clear that the realizations of S(z) with a large  $L^2$ -norm are less random than the Gaussian field S(z) itself. It only takes  $2d_1$  random quantities to characterize these realizations entirely:  $\eta$  and the direction of  $\mathbf{a}$ . For instance, if  $\mu_1$  is not degenerate  $(d_1 = 1)$ , Eq. (3) yields

$$\frac{S(z)}{\|S\|_2} \sim e^{i\theta} \phi_1(z) \qquad (\|S\|_2 \to +\infty),$$
 (4)

where  $\theta$  is a random phase uniformly distributed over  $[0, 2\pi)$  and  $|S(z)|/||S||_2 \sim |\phi_1(z)|$  is non-random, which means that the profile of S(z) is purely deterministic in this case. Note that Eq. (4) rules out any description in terms of localized hot spots when L is large, as  $\phi_1(z)$  typically is a one-bump delocalized mode spreading over the whole domain  $0 \le z \le L$  (see [10] for details). As will be seen further on, the randomness reduction of S when the amplification is large occurs in the  $m^{-1} \ne 0$  case too.

From  $U = |\psi(L)|^2 = \exp(2g\|S\|_2^2)$  and  $\eta \sim \|S\|_2^2$  as  $\|S\|_2 \to +\infty$ , one gets  $\eta \sim (2g)^{-1} \ln U$  as  $U \to +\infty$ . The tail of p(U) is then readily obtained from  $p(\eta) \sim \eta^{d_1-1} e^{-\eta/\mu_1}$  and the change of variables from  $\eta$  to U. One finds, in logarithmic form,

$$\ln p(U) \sim \ln \left[ \frac{1}{U} p \left( \eta = \frac{1}{2g} \ln U \right) \right]$$

$$= -\left( 1 + \frac{1}{2\mu_1 g} \right) \ln U + (d_1 - 1) \ln \ln U + O(1) \qquad (U \to +\infty),$$
(5)

from which it follows that p(U) has a leading algebraic tail  $\propto U^{-\zeta}$  (modulated by logarithmic corrections in the amplitude) with exponent  $\zeta = (1 + 1/2\mu_1 g)$  depending continuously on the parameters of the model. Injecting this result into  $\langle U \rangle = \int_1^{+\infty} U p(U) \, dU$ , one finds that the critical coupling in the diffraction-free case is given by  $g_c(L) = 1/2\mu_1$  (where  $\mu_1$  depends on L) [10]. Note that it is also possible to determine the tail of p(U) exactly from the full Gaussian statistics of S without using  $\eta \sim ||S||_2^2$ , which makes it possible to estimate the contribution of the subleading corrections to Eq. (3). Skipping the details, one finds that these corrections do not contribute to  $\ln p(U)$  by terms greater than O(1) as  $U \to +\infty$ .

To conclude this brief overview of diffraction-free results, let us mention the interesting connection between the concentration onto the fundamental eigenspace of  $T_C$  in Eq. (3) and the Bose-Einstein condensation of S(z) in the 'thermodynamic' limit defined by  $L \to +\infty$  and  $||S||_2^2 \to +\infty$  with fixed  $||S||_2^2/L$ , see [12]. Note also that more general concentration properties can be found in the limit where the large  $L^2$ -norm is replaced with a large quadratic or linear form, see [13, 14].

By contrast, much less is known in the general case with diffraction where  $m^{-1} \neq 0$  in Eq. (1). The only results so far are (i) the numerical ones in the second part of [1] and (ii) the analytical calculation of the critical coupling performed in [5] where it is proved that the critical coupling without diffraction cannot be less than the one with diffraction, the latter being given by

$$g_c(L) = \frac{1}{2 \sup_{x(\cdot) \in B(0,L)} \mu_1[x(\cdot)]},$$
(6)

and the former by  $1/2\mu_1[x(\cdot) \equiv 0]$ . In Eq. (6), B(0, L) denotes the set of all the continuous paths in  $\Lambda$  satisfying x(L) = 0 and  $\mu_1[x(\cdot)]$  is the largest eigenvalue of the covariance operator  $T_{x(\cdot)}$  defined by Eq. (2) with  $C(z, z') = \langle S(x(z), z)S(x(z'), z')^* \rangle$  (see also Eq. (43)).

The question then arises whether the presence of the non-local quantity  $\sup_{x(\cdot)\in B(0,L)} \mu_1[x(\cdot)]$  in the expression for  $g_c(L)$  — a presence which does not appear in hot spot models — is the signature of a corresponding non-local structure in the realizations of S(x,z) giving rise to a large amplification. To answer this question we need to find a way to identify such realizations. The corresponding tail of p(U) will then be tested in return by checking that the critical coupling it yields coincides with the one in Eq. (6). The calculations in [10, 11] are of no help as being specific to the diffraction-free case. To determine S(x,z) when U is large and get the tail of p(U) in the presence of diffraction we need a

different approach.

A possible line of attack is through the functional integral formalism introduced by Janssen [15], DeDominicis [16, 17], and Phythian [18] (see also [19, 20]). This method provides a formal description of classical statistical dynamics in terms of functional integrals analogous to Feynman's action-integral formalism of quantum theory. Applying the method to the stochastic equation (1), one finds that p(U) can be formally written as the functional integral

$$p(U) \propto \int_{\varphi(x,0)=b} \delta(U - |\varphi(0,L)|^2) e^{\mathcal{A}} \mathcal{D}^2 \varphi \mathcal{D}^2 \tilde{\varphi} \mathcal{D}^2 S, \tag{7}$$

where  $\varphi$  and  $\tilde{\varphi}$  are complex Martin-Siggia-Rose conjugate fields [21],  $\mathscr{D}^2 \equiv \mathscr{D}\mathrm{Re}(\cdot)\mathscr{D}\mathrm{Im}(\cdot)$ , and  $\mathcal{A} \equiv \mathcal{A}(\varphi, \tilde{\varphi}, S)$  is an 'action' depending on  $\varphi$ ,  $\tilde{\varphi}$ , and S, often referred to as the Martin-Siggia-Rose (MSR) action in the literature. When U is large, the functional integral on the right-hand side of Eq. (7) is determined by the field configuration — called the 'leading instanton' — corresponding to the highest saddle-point of the action  $\mathcal{A}$ . Note that, usually, S is integrated out in Eq. (7), leading to

$$p(U) \propto \int_{\varphi(x,0)=b} \delta(U - |\varphi(0,L)|^2) e^{\mathcal{L}} \mathcal{D}^2 \varphi \mathcal{D}^2 \tilde{\varphi},$$
 (8)

where the action  $\mathcal{L} \equiv \mathcal{L}(\varphi, \tilde{\varphi})$  is given by

$$e^{\mathcal{L}(\varphi,\tilde{\varphi})} \propto \int e^{\mathcal{A}(\varphi,\tilde{\varphi},S)} \mathscr{D}^2 S.$$
 (9)

The expressions of p(U) in Eqs. (7) and (8) are equivalent. Either can be used and the large U behavior of p(U) can equally be obtained from an instanton analysis of Eq. (8), instead of Eq. (7). As we want to determine the most probable realizations of S(x, z) when U is large, it is natural to keep S explicit in the problem and to use the functional representation (7).

When U is large, the fluctuations of the fields around the instanton are small and can be integrated out in Eq. (7) as standard Gaussian fluctuations, yielding the leading asymptotic behavior

$$\ln p(U) \sim \ln \left\langle \delta(U - |\varphi_{\text{inst}}(0, L)|^2) \right\rangle_{S_{\text{inst}}} \qquad (U \to +\infty), \tag{10}$$

where the subscript 'inst' stands for leading instanton and  $\langle \cdot \rangle_{S_{\text{inst}}}$  denotes the average over the realizations of  $S_{\text{inst}}$ . In the diffraction-free case, it will be checked in Sec. II that  $S_{\text{inst}}$ coincides with the right-hand side of Eq. (3) and that the tail of p(U) in Eq. (10) is the same as the one in Eq. (5). The first attempt to obtain PDF tails from the highest saddle-point of the action in a functional integral representation was made by Giles for Navier-Stokes turbulence in [22]. Unfortunately, the perturbative approach followed in this work was doomed to fail as instantons are nonperturbative objects by nature. The proper, nonperturbative, instanton analysis of intermittency in fluid turbulence was performed by Falkovich *et al.* in [23]. See also the instanton analyses of PDF tails in forced Burgers turbulence in [24, 25]. Here, we give the first instanton analysis of the stochastic amplifier (1) in the large amplification limit of interest in the overcritical regime  $g > g_c(L)$ . Our strategy is two-step:

- write the MSR action  $\mathcal{A}(\varphi, \tilde{\varphi}, S)$  for the stochastic amplifier (1) and find the corresponding leading instanton  $S_{\text{inst}}$ . The realizations of  $S_{\text{inst}}$  define the driver onto which the realizations of S concentrate in the large U limit, which generalizes the diffraction-free result in Eq. (3) to the case with diffraction;
- use the instanton  $\varphi_{\text{inst}}$  and  $S_{\text{inst}}$  obtained at the first step on the right-hand side of Eq. (10) to get the tail of p(U).

Before entering the details of the calculations, it is useful to give a brief summary of the main new results obtained in this paper.

 $\diamond$  We show that in the large U limit, the realizations of S concentrate onto large-scale filamentary instantons running along specific non-random paths in B(0,L). These paths are the ones maximizing the largest eigenvalue  $\mu_1[x(\cdot)]$  of the covariance operator  $T_{x(\cdot)}$  defined in Eq. (43). In the case of a 'single-filament instanton' (see Sec. IV), we prove that

$$S(x,z) \sim \frac{1}{\mu_{\text{max}}} \int_0^L C(x - x_{\text{inst}}(z'), z, z') \left( \sum_{\nu=1}^{d_1} c_{\nu} \phi_{\nu}(z') \right) dz' \qquad (U \to +\infty),$$
 (11)

where  $C(x-x',z,z') = \langle S(x,z)S(x',z')^* \rangle$ ,  $x_{\rm inst}(\cdot)$  maximizes  $\mu_1[x(\cdot)]$ , and  $\mu_{\rm max} \equiv \mu_1[x_{\rm inst}(\cdot)]$  with degeneracy  $d_1$  and orthonormal eigenfunctions  $\phi_{\nu}$ . The  $c_{\nu}$ s are i.i.d. complex Gaussian random variables with  $\langle c_{\nu} \rangle = \langle c_{\nu}^2 \rangle = 0$  and  $\langle |c_{\nu}|^2 \rangle = \mu_{\rm max}$ . The instanton on the right-hand side of Eq. (11) — which lives within a long thin tube, or filament, running along  $x_{\rm inst}(\cdot)$  (see the end of Sec. IV A) — is less random than the generic realizations of S for which U is in the bulk of p(U): it only takes the  $d_1$ 

(complex) random variables  $c_{\nu}$  to characterize the instanton entirely. If  $\mu_{\text{max}}$  is not degenerate  $(d_1 = 1)$ , Eq. (11) reduces to

$$\frac{S(x,z)}{\|S\|_2} \sim A e^{i \arg(c_1)} \int_0^L C(x - x_{\text{inst}}(z'), z, z') \, \phi_1(z') \, dz' \qquad (U \to +\infty),$$

where A>0 is a constant, and the profile of S(x,z) defined by  $|S(x,z)|/||S||_2$  is asymptotically non-random as  $U\to +\infty$ .

- $\diamond$  We determine the tail of p(U) for large U from the statistics of the instanton on the right-hand side of Eq. (11). We find that p(U) has a leading algebraic tail  $\propto U^{-\zeta}$  with exponent  $\zeta = (1 + 1/2\mu_{\text{max}}g)$ , modulated by a slow varying amplitude (slower than algebraic). Injecting this result into  $\langle U \rangle = \int_1^{+\infty} U p(U) dU$ , we find that  $\langle U \rangle$  diverges for all  $g > 1/2\mu_{\text{max}}$ . The critical coupling is thus given by  $g_c(L) = 1/2\mu_{\text{max}}$  (where  $\mu_{\text{max}}$  depends on L), in agreement with Eq. (6). We can then explain the intriguing presence of the non-local quantity  $\mu_{\text{max}}$  in the expression of  $g_c(L)$  as a direct consequence of the fact that the realizations of S causing the divergence of  $\langle U \rangle$  are realizations of the non-local instanton (11), (rather than of localized hot spots, as is widely assumed).
- $\diamond$  Finally, the emergence of the instanton in the realizations of S as U increases is observed in numerical simulations (see Sec. V). For large but finite U in the sampled range, the emerging large-scale instanton coexists with fluctuation induced small-scale hot spots. The presence of the instanton causes the hot spots to cluster in the instanton region instead of being uniformly scattered in  $\Lambda \times [0, L]$ , and the level of  $|S(x, z)|^2$  between the hot spots remains significantly higher than it would be in the absence of instanton (see Figs. 6, 8(a), and 9).

The paper is organized as follows. In Section II, we test the functional approach by revisiting the diffraction-free problem where the results are already known. In Section III, we write the instanton equations for the full problem with diffraction in the case of one transverse dimension (d = 1) and we specify the class of S we consider. Section IV is devoted to the solution of the instanton equations in the case of 'single-filament' instantons. The corresponding tail of p(U) is determined. In Section V, we verify our analytical predictions via numerical simulations. Finally, we discuss our results and their implications, especially in laser-matter interaction physics, and we give potential perspectives in Section VI. Some technical material is relegated to the appendices.

#### II. AMPLIFICATION WITHOUT DIFFRACTION REVISITED

As a warm-up to the full problem (1), we test the functional approach on the simpler problem without diffraction and see how the results in Eqs. (3) and (5) can also be obtained from an instanton analysis of the appropriate MSR action.

### A. The MSR action $\mathcal{A}(\varphi, \tilde{\varphi}, S)$

In the diffraction-free limit,  $m^{-1} = 0$ , the equation (1) reduces to the 1D stochastic amplifier (for fixed x, not written)

$$\begin{cases} d_z \psi(z) - g|S(z)|^2 \psi(z) = 0, \\ 0 \le z \le L \text{ and } \psi(0) = 1. \end{cases}$$

$$\tag{12}$$

Let  $F[\psi(\cdot)]$  be a functional of  $\psi(z)$  solution to Eq. (12). From the general formalism developed in [15–20] it can be shown that  $F[\psi(\cdot)]$  admits the functional integral representation

$$F[\psi(\cdot)] = \int_{\varphi(0)=b} F[\varphi(\cdot)] e^{\frac{i}{2} \left( \left\langle \tilde{\varphi} \middle| d_z - g|S|^2 \middle| \varphi \right\rangle + c. c. \right)} \mathcal{D}^2 \varphi \, \mathcal{D}^2 \tilde{\varphi}, \tag{13}$$

with Dirac's bracket notation  $\langle f|O|h\rangle=\int_0^L f(z)^*(Oh)(z)\,dz$ . Note that since  $\psi(0)$  is real,  $\psi(z)$  is also real for all z and a representation with real  $\varphi$  and  $\tilde{\varphi}$  would have been sufficient. In Eq. (13) we have kept complex  $\varphi$  and  $\tilde{\varphi}$  in anticipation of the generalization to the case with diffraction where  $\psi$  is a complex field. Now, using (13) with  $F[\psi(\cdot)]=\delta(U-|\psi(L)|^2)$  in  $p(U)=\langle \delta(U-|\psi(L)|^2)\rangle_S$ , where  $\langle \cdot \rangle_S$  denotes the average over the realizations of S, and writing  $T_C$  the covariance operator of S (see Eq. (2)), one gets

$$p(U) = \int_{\varphi(0)=b} \left\langle \delta(U - |\varphi(L)|^2) e^{\frac{i}{2} \left( \left\langle \tilde{\varphi} \middle| d_z - g|S|^2 \middle| \varphi \right\rangle + c. c. \right)} \right\rangle_S \mathscr{D}^2 \varphi \, \mathscr{D}^2 \tilde{\varphi}$$

$$\propto \int_{\varphi(0)=b} \delta(U - |\varphi(L)|^2) e^{\frac{i}{2} \left( \left\langle \tilde{\varphi} \middle| d_z - g|S|^2 \middle| \varphi \right\rangle + c. c. \right) - \left\langle S \middle| T_C^{-1} \middle| S \right\rangle} \mathscr{D}^2 \varphi \, \mathscr{D}^2 \tilde{\varphi} \, \mathscr{D}^2 S. \tag{14}$$

The functional integral representation of p(U) in Eq. (14) is of the same form as the one in Eq. (7) with the MSR action

$$\mathcal{A}(\varphi, \tilde{\varphi}, S) = \frac{i}{2} \left( \left\langle \tilde{\varphi} \left| d_z - g|S|^2 \right| \varphi \right\rangle + c. c. \right) - \left\langle S \left| T_C^{-1} \right| S \right\rangle$$

$$= \frac{i}{2} \left[ \int_0^L \tilde{\varphi}^*(z) \left( d_z \varphi(z) - g|S(z)|^2 \varphi(z) \right) dz + c. c. \right] - \int_0^L S^*(z) (T_C^{-1} S)(z) dz. \quad (15)$$

#### B. Leading instanton and tail of p(U)

The leading instanton which determines the large U behavior of p(U) in Eq. (14) is a stationary point of  $\mathcal{A}(\varphi, \tilde{\varphi}, S)$  under the restriction  $|\varphi(L)|^2 = U$ . According to the usual procedure of Lagrange multipliers [26], it can be found as a stationary point of the action  $\mathcal{A}'(\varphi, \tilde{\varphi}, S) = \mathcal{A}(\varphi, \tilde{\varphi}, S) + \lambda |\varphi(L)|^2$  without restriction, where  $\lambda$  is a Lagrange multiplier. Write  $\delta \mathcal{A}'(\varphi, \tilde{\varphi}, S)$  the variation of  $\mathcal{A}'(\varphi, \tilde{\varphi}, S)$  under variations of the fields and their complex conjugates treated as independent variables, with endpoints  $\varphi(0) = \varphi^*(0) = 1$ , and  $\tilde{\varphi}(L^+) = \tilde{\varphi}^*(L^+) = 0$  (by causality principle. See, e.g., Ref. [23]). The stationarity condition  $\delta \mathcal{A}'(\varphi, \tilde{\varphi}, S) = 0$  leads to the equations

$$d_z \varphi(z) - g|S(z)|^2 \varphi(z) = 0 \text{ with } \varphi(0) = 1,$$

$$d_z \tilde{\varphi}(z) + g|S(z)|^2 \tilde{\varphi}(z) = -2i\lambda \varphi(L)\delta(z - L) \text{ with } \tilde{\varphi}(L^+) = 0,$$

$$d_z \tilde{\varphi}^*(z) + g|S(z)|^2 \tilde{\varphi}^*(z) = -2i\lambda \varphi^*(L)\delta(z - L) \text{ with } \tilde{\varphi}^*(L^+) = 0,$$
(16)

and

$$(T_C^{-1}S)(z) = -\frac{ig}{2} \left[ \tilde{\varphi}^*(z)\varphi(z) + \tilde{\varphi}(z)\varphi^*(z) \right] S(z), \tag{17}$$

or, equivalently,

$$d_z \varphi(z) - g|S(z)|^2 \varphi(z) = 0 \text{ with } \varphi(0) = 1,$$

$$d_z \tilde{\varphi}(z) + g|S(z)|^2 \tilde{\varphi}(z) = 0 \text{ with } \tilde{\varphi}(L) = 2i\lambda \varphi(L),$$

$$d_z \tilde{\varphi}^*(z) + g|S(z)|^2 \tilde{\varphi}^*(z) = 0 \text{ with } \tilde{\varphi}^*(L) = 2i\lambda \varphi^*(L),$$
(18)

and

$$\left[T_C\left(\tilde{\varphi}^*\varphi + \tilde{\varphi}\varphi^*\right)S\right](z) = \frac{2i}{a}S(z). \tag{19}$$

Note that if  $\operatorname{Re}(\lambda) \neq 0$ ,  $\tilde{\varphi}^*(z)$  as given by the third equation (18) is different from the complex conjugate of the solution to the second equation (18) for  $\tilde{\varphi}(z)$  (i.e.  $\tilde{\varphi}^*(z) \neq \tilde{\varphi}(z)^*$ ). This seemingly strange result is a consequence of treating the fields and their complex conjugates as independent when varying the action. For the auxiliary (unphysical) field  $\tilde{\varphi}$ , having  $\tilde{\varphi}^*(z) \neq \tilde{\varphi}(z)^*$  in the instanton solution is not forbidden a priori, unlike the physical fields  $\varphi$  and S for which instantons are observable realizations with  $\varphi^*(z) = \varphi(z)^*$  and  $S^*(z) = S(z)^*$  for all  $0 \leq z \leq L$ .

The equations (18) are readily solved. One gets,

$$\varphi(z) = e^{g \int_0^z |S(z')|^2 dz'},$$

$$\tilde{\varphi}(z) = 2i\lambda \varphi(L) e^{g \int_z^L |S(z')|^2 dz'},$$

$$\tilde{\varphi}^*(z) = 2i\lambda \varphi^*(L) e^{g \int_z^L |S(z')|^2 dz'},$$
(20)

and  $\tilde{\varphi}^*(z)\varphi(z) = \tilde{\varphi}(z)\varphi^*(z) = 4i\lambda|\varphi(L)|^2 = 4i\lambda U$ , independent of z. Injecting this solution onto the left-hand side of Eq. (19), one obtains the eigenvalue equation

$$(T_C S)(z) = \frac{1}{2\lambda g U} S(z). \tag{21}$$

It follows immediately from Eq. (21) that an instanton solution for S is an eigenfunction of its covariance operator  $T_C$ , which fixes the value of  $\lambda$  for each instanton, namely  $\lambda = 1/(2\mu_n gU)$ , where  $\mu_1 > \mu_2 > \cdots > 0$  are the eigenvalues of  $T_C$ . The leading instanton  $S_{\text{inst}}$  corresponds to the largest eigenvalue  $\mu_1$ . Writing  $d_1$  the degeneracy of  $\mu_1$  and  $\{\phi_1, \dots, \phi_{d_1}\}$  an orthonormal basis of the fundamental eigenspace of  $T_C$ , i.e., the eigenspace associated with  $\mu_1$ , one gets

$$S_{\text{inst}}(z) = \sum_{\nu=1}^{d_1} c_{\nu} \phi_{\nu}(z),$$
 (22)

where  $c_{\nu} = \int_{0}^{L} S_{\text{inst}}(z) \phi_{\nu}(z)^{*} dz$  is a complex number. The other components of the leading instanton,  $\varphi_{\text{inst}}$ ,  $\tilde{\varphi}_{\text{inst}}$ , and  $\tilde{\varphi}_{\text{inst}}^{*}$ , are the instanton solution in Eq. (20) with  $S = S_{\text{inst}}$  and  $\lambda = 1/(2\mu_{1}gU)$ . In the following, we will only need the expression of  $\varphi_{\text{inst}}(L)$ ,

$$\varphi_{\text{inst}}(L) = \exp\left(g\|S_{\text{inst}}\|_{2}^{2}\right),\tag{23}$$

where  $\|\cdot\|_2$  denotes the  $L^2$ -norm over [0, L].

Integrating out the fluctuations of the fields around the leading instanton in Eq. (14) and using the expressions of  $S_{\text{inst}}$  and  $\varphi_{\text{inst}}$  in Eqs. (22) and (23), one obtains the diffraction-free version of the general asymptotic expression (10),

$$\ln p(U) \sim \ln \int \cdots \int \delta \left[ U - \exp \left( 2g \sum_{\nu=1}^{d_1} |c_{\nu}|^2 \right) \right] \prod_{\nu=1}^{d_1} \exp \left( -\frac{|c_{\nu}|^2}{\mu_1} \right) \frac{d^2 c_{\nu}}{\pi \mu_1}$$

$$= \ln \frac{1}{\Gamma(d_1)\mu_1} \int_0^{+\infty} \delta \left( U - e^{2g\eta} \right) \left( \frac{\eta}{\mu_1} \right)^{d_1 - 1} e^{-\eta/\mu_1} d\eta \qquad (U \to +\infty), \quad (24)$$

where we have made the change of variable  $\sum_{\nu=1}^{d_1} |c_{\nu}|^2 = \eta$ . It can be seen in Eq. (24) that the  $c_{\nu}$ s in Eq. (22) are independent (complex) Gaussian random variables with  $\langle c_{\nu} \rangle = \langle c_{\nu}^2 \rangle = 0$ 

and  $\langle |c_{\nu}|^2 \rangle = \mu_1$ . Thus, writing  $c_{\nu} = a_{\nu} \sqrt{\eta}$  in Eq. (22), one gets

$$S_{\text{inst}}(z) = \sqrt{\eta} \sum_{\nu=1}^{d_1} a_{\nu} \phi_{\nu}(z),$$
 (25)

where  $\eta$  is a gamma-distributed random variable with  $p(\eta) = [\Gamma(d_1)\mu_1]^{-1}(\eta/\mu_1)^{d_1-1}e^{-\eta/\mu_1}$ , and the  $a_{\nu}$ s define a random  $2d_1$ -dimensional (real) unit vector  $\boldsymbol{a}$  with coordinates  $\operatorname{Re}(a_{\nu})$  and  $\operatorname{Im}(a_{\nu})$  the direction of which is uniformly distributed over the unit  $(2d_1-1)$ -sphere. For large U (hence large  $\eta$ ), the realizations of S which contribute to the tail of p(U) concentrate onto the leading instanton,  $S(z) \sim S_{\operatorname{inst}}(z)$  ( $\eta \to +\infty$ ), and one recovers the result of [10, 11] recalled in Eq. (3). It remains to perform the integral over  $\eta$  in Eq. (24), which can be done without difficulty. One obtains the asymptotic behavior given in Eq. (5),

$$\ln p(U) = -\left(1 + \frac{1}{2\mu_1 g}\right) \ln U + (d_1 - 1) \ln \ln U + O(1) \qquad (U \to +\infty),$$

as expected.

#### III. AMPLIFICATION WITH DIFFRACTION: GENERAL SETTING

The approach followed in the previous section to deal with the diffraction-free case is completely different from the one in [10, 11]. Having checked that both give the same results, we can now move on to the next step and use the instanton analysis to deal with the full problem with diffraction.

#### A. MSR action and instanton equations

We consider the transversally one-dimensional (d=1) version of Eq. (1),

$$\begin{cases} \partial_z \psi(x,z) - \frac{i}{2m} \partial_{x^2}^2 \psi(x,z) = g|S(x,z)|^2 \psi(x,z), \\ 0 \le z \le L, \ x \in \Lambda \subset \mathbb{R}, \ \text{and} \ \psi(x,0) = 1, \end{cases}$$
 (26)

where we take for  $\Lambda$  the circle of length  $\ell$  (and radius  $\ell/2\pi$ ). The random field S is homogeneous along x with normalization  $L^{-1} \int_0^L \langle |S(x,z)|^2 \rangle dz = 1$ . (The generalization to more than one transverse dimension is straightforward.) Our goal is to determine the realizations of S and the tail of p(U) in the large U limit for  $U = |\psi(0,L)|^2$ , with  $\psi(x,z)$  solution to Eq. (26). Write

$$D_{z,x^2} \equiv \partial_z - \frac{i}{2m} \partial_{x^2}^2, \tag{27}$$

and  $T_C$  the covariance operator of S defined by

$$(T_C f)(x, z) = \int_{\Lambda} \int_0^L C(x - x', z, z') f(x', z') dz' dx', \quad f(x, z) \in L^2(\Lambda \times [0, L]), \tag{28}$$

with  $C(x-x',z,z') = \langle S(x,z)S(x',z')^* \rangle$ . The counterpart of Eq. (14) in the problem with diffraction reads

$$p(U) \propto \int_{\varphi(x,0)=b} \delta \left( U - |\varphi(0,L)|^2 \right) e^{\frac{i}{2} \left( \left\langle \tilde{\varphi} \middle| D_{z,x^2} - g|S|^2 \middle| \varphi \right\rangle + c.c. \right) - \left\langle S \middle| T_C^{-1} \middle| S \right\rangle} \mathcal{D}^2 \varphi \mathcal{D}^2 \tilde{\varphi} \mathcal{D}^2 S, \quad (29)$$

which is of the same form as in Eq. (7) with MSR action

$$\mathcal{A}(\varphi, \tilde{\varphi}, S) = \frac{i}{2} \left( \left\langle \tilde{\varphi} \left| D_{z, x^{2}} - g | S |^{2} \right| \varphi \right\rangle + c. c. \right) - \left\langle S \left| T_{C}^{-1} \right| S \right\rangle$$

$$= \frac{i}{2} \left[ \int_{\Lambda} \int_{0}^{L} \tilde{\varphi}^{*}(x, z) \left( D_{z, x^{2}} \varphi(x, z) - g | S(x, z) |^{2} \varphi(x, z) \right) dz dx + c. c. \right]$$

$$- \int_{\Lambda} \int_{0}^{L} S^{*}(x, z) (T_{C}^{-1} S)(x, z) dz dx.$$
(30)

The derivation of the instanton equations from the action in Eq. (30) follows exactly the same line as in the diffraction-free case in Sec. II B. Varying  $\mathcal{A}(\varphi, \tilde{\varphi}, S)$  with the Lagrange multiplier term  $\lambda |\varphi(0, L)|^2$  and setting the variation to zero, one obtains the equations

$$\begin{aligned}
&\left[D_{z,x^{2}}-g|S(x,z)|^{2}\right]\varphi(x,z)=0 \text{ with } \varphi(x,0)=1, \\
&\left[D_{z,x^{2}}+g|S(x,z)|^{2}\right]\tilde{\varphi}(x,z)=-2i\lambda\varphi(0,L)\delta(x)\delta(z-L) \text{ with } \tilde{\varphi}(x,L^{+})=0, \\
&\left[D_{z,x^{2}}^{*}+g|S(x,z)|^{2}\right]\tilde{\varphi}^{*}(x,z)=-2i\lambda\varphi^{*}(0,L)\delta(x)\delta(z-L) \text{ with } \tilde{\varphi}^{*}(x,L^{+})=0,
\end{aligned} (31)$$

and

$$(T_C^{-1}S)(x,z) = -\frac{ig}{2} \left[ \tilde{\varphi}^*(x,z)\varphi(x,z) + \tilde{\varphi}(x,z)\varphi^*(x,z) \right] S(x,z), \tag{32}$$

or, equivalently,

$$[D_{z,x^2} - g|S(x,z)|^2] \varphi(x,z) = 0 \text{ with } \varphi(x,0) = 1,$$

$$[D_{z,x^2} + g|S(x,z)|^2] \tilde{\varphi}(x,z) = 0 \text{ with } \tilde{\varphi}(x,L) = 2i\lambda\varphi(0,L)\delta(x),$$

$$[D_{z,x^2}^* + g|S(x,z)|^2] \tilde{\varphi}^*(x,z) = 0 \text{ with } \tilde{\varphi}^*(x,L) = 2i\lambda\varphi^*(0,L)\delta(x),$$
(33)

and

$$\left[T_C\left(\tilde{\varphi}^*\varphi + \tilde{\varphi}\varphi^*\right)S\right](x,z) = \frac{2i}{q}S(x,z). \tag{34}$$

The equations (33) are readily solved in terms of Feynman-Kac propagator,

$$K(x_2, z_2; x_1, z_1) = \int_{x(z_1) = x_1}^{x(z_2) = x_2} e^{\int_{z_1}^{z_2} \left[ \frac{im}{2} \dot{x}(\tau)^2 + g|S(x(\tau), \tau)|^2 \right] d\tau} \mathscr{D}x,$$
(35)

with  $z_2 > z_1$ , where the path-integral is over the set of all the continuous paths in  $\Lambda$  satisfying  $x(z_1) = x_1$  and  $x(z_2) = x_2$ . One gets

$$\varphi(x,z) = \int_{\Lambda} K(x,z;y,0) \, dy,$$

$$\tilde{\varphi}(x,z) = 2i\lambda\varphi(0,L) \, K(0,L;x,z)^*,$$

$$\tilde{\varphi}^*(x,z) = 2i\lambda\varphi^*(0,L) \, K(0,L;x,z).$$
(36)

Like in the diffraction-free case, one has  $\tilde{\varphi}^*(x,z) \neq \tilde{\varphi}(x,z)^*$  if  $\operatorname{Re}(\lambda) \neq 0$  (see the discussion below Eq. (19)). Using the expressions (36) on the left-hand side of Eq. (34), one obtains

$$\varphi^*(0, L) G_1(x, z) + \varphi(0, L) G_2(x, z) = \frac{1}{\lambda g} S(x, z), \tag{37}$$

with

$$G_1(x,z) = \int_0^L \int_{\Lambda} \int_{\Lambda} K(0,L;x',z') K(x',z';\xi,0) \times C(x-x',z,z') S(x',z') dx' d\xi dz',$$
(38)

and

$$G_2(x,z) = \int_0^L \int_{\Lambda} \int_{\Lambda} K(0,L;x',z')^* K(x',z';\xi,0)^* \times C(x-x',z,z') S(x',z') dx' d\xi dz'.$$
(39)

In the large U limit, S concentrates onto the leading instanton,  $S_{\text{inst}}$ , solution to Eq. (37), and  $\varphi(x,z)$  concentrates onto  $\varphi_{\text{inst}}(x,z)$  given by the Feynman-Kac path-integral for  $\varphi(x,z)$  in Eq. (36) with  $S = S_{\text{inst}}$ . The key to solving Eq. (37) follows from the fact that, in this limit, the path-integrals in Eqs (38) and (39) are dominated by the contribution of the paths with the largest amplification, the contribution of the other paths being subdominant. These dominant trajectories run in the vicinity of 'ridge paths' along which  $|S_{\text{inst}}(x,z)|^2$  is at a global maximum (for every given z). Assuming that the ridge paths are all continuous (to be checked a posteriori, once  $S_{\text{inst}}$  is known), Eq. (37) simplifies and for a class of S that we will now specify, it can be solved explicitly.

#### B. Specification of S(x,z)

We assume that S(x, z) can be expressed as a finite random Fourier sum,

$$S(x,z) = \sum_{(n,j)\in\mathcal{I}} s_{(n,j)} \sqrt{\frac{\sigma_{(n,j)}}{\ell}} e^{2i\pi nx/\ell} \Phi_{(n,j)}(z), \qquad (40)$$

where  $\mathcal{I}$  is a finite subset of  $\mathbb{Z} \times \mathbb{N}$ . The  $s_{(n,j)}$ s are complex Gaussian random variables with  $\langle s_{(n,j)} \rangle = \langle s_{(n,j)} s_{(m,k)} \rangle = 0$  and  $\langle s_{(n,j)} s_{(m,k)}^* \rangle = \delta_{nm} \delta_{jk}$ , the  $\sigma_{(n,j)}$ s are positive constants normalized to  $\sum_{(n,j)\in\mathcal{I}} \sigma_{(n,j)} = L\ell$ , and, for fixed n, the  $\Phi_{(n,j)}$ s are orthonormal continuous functions of  $0 \le z \le L$ . Using Eq. (40) in  $C(x - x', z, z') = \langle S(x, z) S(x', z')^* \rangle$  one gets

$$C(x - x', z, z') = \sum_{(n,j)\in\mathcal{I}} \frac{\sigma_{(n,j)}}{\ell} e^{2i\pi n(x - x')/\ell} \Phi_{(n,j)}(z) \Phi_{(n,j)}(z')^*, \tag{41}$$

from which it follows that  $\sigma_{(n,j)}$  and  $e^{2i\pi nx/\ell}\Phi_{(n,j)}(z)/\sqrt{\ell}$  are the eigenvalues and orthonormal eigenfunctions of the covariance operator  $T_C$  defined in Eq. (28).

Equation (40) generalizes models of spatially smoothed laser beams in which laser light is represented by a superposition of monochromatic beamlets the amplitudes of which are independent random variables [6]. For a large number of beamlets these random variables can be taken as Gaussian and the laser electric field takes on the form (40) in which the sum over j reduces to j = 1 with  $\Phi_{(n,1)}(z) = (1/\sqrt{L}) \exp[i\alpha(2\pi n/\ell)^2 z)]$  where  $\alpha$  is a (real) constant. Moreover, every centered Gaussian field with a continuous correlation function has an expansion of the form (40), possibly with an infinite sum [27]. Combining this result with the practically unavoidable existence of some natural cut-off making the sum finite (like, e.g., in numerical simulations), one can safely expects the expression in Eq. (40) to be quite generic, at least from a practical point of view.

Let B(0, L) denote the set of all the continuous paths in  $\Lambda$  satisfying x(L) = 0 and define  $M[x(\cdot)]$  the  $|\mathcal{I}| \times |\mathcal{I}|$  positive definite matrix with components

$$M_{(n,j)(m,k)}[x(\cdot)] = \frac{\sqrt{\sigma_{(n,j)}\sigma_{(m,k)}}}{\ell} \int_0^L e^{2i\pi(m-n)x(z)/\ell} \Phi_{(n,j)}(z)^* \Phi_{(m,k)}(z) dz, \tag{42}$$

in which  $x(\cdot) \in B(0, L)$ . Write  $\mu_1[x(\cdot)] > 0$  the largest eigenvalue of  $M[x(\cdot)]$ . We consider cases fulfilling the following two assumptions:

- (i) all the paths maximizing  $\mu_1[x(\cdot)]$  are in B(0,L);
- (ii) there is a finite number of paths in B(0, L) maximizing  $\mu_1[x(\cdot)]$ .

It is proved in [5] that the eigenvalues of  $M[x(\cdot)]$  are equal to the ones of  $T_{x(\cdot)}$  defined by

$$(T_{x(\cdot)}f)(z) = \int_0^L C(x(z) - x(z'), z, z') f(z') dz'. \quad f(z) \in L^2([0, L]). \tag{43}$$

It follows in particular that  $\mu_1[x(\cdot)]$  is invariant under the path transformations leaving C(x(z) - x(z'), z, z') unchanged and that the image of a path maximizing  $\mu_1[x(\cdot)]$  by such a transformation is also a path maximizing  $\mu_1[x(\cdot)]$ .

Assumption (i) is a central feature of the class of S we consider in this paper, together with the random Fourier representation in Eq. (40). We don't know whether Eq. (37) could be solved analytically in the large U limit without this assumption. The technical restriction (ii) will be used in Sec. IV B. Assumptions (i) and (ii) are fulfilled in most cases of practical interest. Lifting (ii) raises tricky technical problems yet to be solved; this will be the subject of a future work. Finally, for notational convenience we define

$$\mu_{\max} = \sup_{x(\cdot) \in B(0,L)} \mu_1[x(\cdot)],\tag{44}$$

the supremum being reached in B(0, L), by Assumption (i).

#### IV. SINGLE-FILAMENT INSTANTON AND TAIL OF p(U)

In the following, we consider the simplest case where for each realization of  $S_{\text{inst}}$  there is only one ridge path of  $|S_{\text{inst}}(x,z)|^2$  in B(0,L), denoted by  $x_{\text{inst}}(\cdot)$ , dominating the large U limit of the Feynman-Kac integrals in Eqs (38) and (39). Note that  $x_{\text{inst}}(\cdot)$  may be different from one realization of  $S_{\text{inst}}$  to the other. The set of all the realizations of  $S_{\text{inst}}$  having the same  $x_{\text{inst}}(\cdot)$  defines a random field, denoted by  $S_{\text{inst}}^{x_{\text{inst}}(\cdot)}$ , referred to in the following as a 'single-filament instanton' (the reason for this name will appear more clearly at the end of Sec. IV A). We will write  $\varphi_{\text{inst}}^{x_{\text{inst}}(\cdot)}(x,z)$  the Feynman-Kac path-integral for  $\varphi(x,z)$  in Eq. (36) with  $S = S_{\text{inst}}^{x_{\text{inst}}(\cdot)}$ .

Single-filament instantons are not the only possible solutions to Eq. (37). Multi-filament instantons are also possible if realizations of  $|S_{\text{inst}}(x,z)|^2$  have more than one ridge path. The conditions for single- or multi-filament instantons are specified below Eq. (49) as well as at the end of Appendix A. The study of multi-filament instantons being excessively intricate, we restrict ourselves to single-filament instantons for the sake of clarity and readability.

#### A. Leading instanton

Assume that  $x_{\text{inst}}(\cdot)$  is continuous (to be checked *a posteriori*). As finite sums of continuous functions, both S(x, z) and C(x - x', z, z') are continuous functions of their arguments.

It follows in particular that for fixed x, z, and z', the product C(x - x', z, z') S(x', z') on the right-hand side of Eqs (38) and (39) is a continuous function of x'. Integrating over  $\xi$  and x' at fixed z' and using the fact that, in the large U limit, only the vicinity of  $x' = x_{\text{inst}}(z')$  contributes, one gets the large U behavior of  $G_{1,2}(x,z)$ ,

$$G_{1}(x,z) \sim \int_{\Lambda} K(0,L;\xi,0) d\xi \int_{0}^{L} C(x-x_{\text{inst}}(z'),z,z') S_{\text{inst}}^{x_{\text{inst}}(\cdot)}(x_{\text{inst}}(z'),z') dz'$$

$$= \varphi_{\text{inst}}^{x_{\text{inst}}(\cdot)}(0,L) \int_{0}^{L} C(x-x_{\text{inst}}(z'),z,z') S_{\text{inst}}^{x_{\text{inst}}(\cdot)}(x_{\text{inst}}(z'),z') dz' \qquad (U \to +\infty), \quad (45)$$

and

$$G_{2}(x,z) \sim \int_{\Lambda} K(0,L;\xi,0)^{*} d\xi \int_{0}^{L} C(x-x_{\text{inst}}(z'),z,z') S_{\text{inst}}^{x_{\text{inst}}(\cdot)}(x_{\text{inst}}(z'),z') dz'$$

$$= \varphi(0,L)_{\text{inst}}^{x_{\text{inst}}(\cdot)*} \int_{0}^{L} C(x-x_{\text{inst}}(z'),z,z') S_{\text{inst}}^{x_{\text{inst}}(\cdot)}(x_{\text{inst}}(z'),z') dz' \qquad (U \to +\infty).$$
(46)

Injecting these expressions onto the left-hand side of Eq. (37), one obtains the instanton equation

$$\int_0^L C(x - x_{\text{inst}}(z'), z, z') S_{\text{inst}}^{x_{\text{inst}}(\cdot)}(x_{\text{inst}}(z'), z') dz' = \frac{1}{2\lambda gU} S_{\text{inst}}^{x_{\text{inst}}(\cdot)}(x, z), \tag{47}$$

where we have used the equality  $|\varphi_{\text{inst}}^{x_{\text{inst}}(\cdot)}(0,L)|^2 = U$  imposed by the delta function on the right-hand side of Eq. (29).

Equation (47) can be solved in two different ways, depending on wether or not the Fourier decompositions (40) and (41) for  $S_{\text{inst}}^{x_{\text{inst}}(\cdot)}$  and  $C(x-x_{\text{inst}}(z'),z,z')$  are used in Eq. (47). Using these decompositions, one gets the eigenvalue equation

$$\sum_{(m,k)\in\mathcal{I}} M_{(n,j)(m,k)}[x_{\text{inst}}(\cdot)] \, s_{(m,k)} = \frac{1}{2\lambda gU} \, s_{(n,j)},\tag{48}$$

which fixes  $\lambda$  at  $\lambda = 1/(2\mu_n[x_{\rm inst}(\cdot)]gU)$ , where  $\mu_1[x_{\rm inst}(\cdot)] > \mu_2[x_{\rm inst}(\cdot)] > \cdots > 0$  are the eigenvalues of  $M[x_{\rm inst}(\cdot)]$ . The leading instanton  $S_{\rm inst}^{x_{\rm inst}(\cdot)}$  corresponds to the largest eigenvalue  $\mu_1[x_{\rm inst}(\cdot)]$  with  $x_{\rm inst}(\cdot)$  maximizing  $\mu_1[x(\cdot)]$ . The fact that  $x_{\rm inst}(\cdot)$  exists and is continuous is ensured by the assumption (i). It is worth noticing that  $x_{\rm inst}(\cdot)$  is a non-random path. Thus, for every path  $x_{\rm inst}(\cdot) \in B(0,L)$  maximizing  $\mu_1[x(\cdot)]$ , there is a leading instanton

$$S_{\text{inst}}^{x_{\text{inst}}(\cdot)}(x,z) = \sum_{(n,j)\in\mathcal{I}} \mathfrak{s}_{(n,j)} \sqrt{\frac{\sigma_{(n,j)}}{\ell}} \, e^{2i\pi nx/\ell} \Phi_{(n,j)}(z), \tag{49}$$

where  $\mathfrak{s}$  (with components  $\mathfrak{s}_{(n,j)}$ ) is an eigenvector of  $M[x_{\text{inst}}(\cdot)]$  associated with the largest eigenvalue  $\mu_1[x_{\text{inst}}(\cdot)] = \mu_{\text{max}}$ . It is checked in Appendix A that  $x_{\text{inst}}(\cdot)$  is indeed a ridge path of  $|S_{\text{inst}}^{x_{\text{inst}}(\cdot)}(x,z)|^2$ , as it should be.

The calculation in Appendix A also specifies under what condition on S the leading instanton in Eq. (49) is a single-filament instanton: the fundamental eigenspace of  $M[x_{\text{inst}}(\cdot)]$  and the one of  $M[x(\cdot)]$  for every other path maximizing  $\mu_1[x(\cdot)]$ , if any, must be essentially disjoint<sup>1</sup>. In particular, if the fundamental eigenspaces of  $M[x(\cdot)]$  for all the different paths maximizing  $\mu_1[x(\cdot)]$  are essentially disjoint, all the instantons are single-filament instantons. This is the case considered in this paper. Conversely, if the fundamental eigenspaces of  $M[x(\cdot)]$  for different paths maximizing  $\mu_1[x(\cdot)]$  have a non trivial intersection, then multifilament instantons come into play as possible solutions to Eq. (37).

We now solve the equation (47) without using the Fourier decompositions (40) and (41). Taking  $x = x_{\text{inst}}(z)$  in Eq. (47), one finds that  $S_{\text{inst}}^{x_{\text{inst}}(\cdot)}(x_{\text{inst}}(z), z)$  is an eigenfunction of  $T_{x_{\text{inst}}(\cdot)}$  with eigenvalue  $1/2\lambda gU$ , which fixes  $\lambda$  at  $\lambda = 1/(2\mu_n[x_{\text{inst}}(\cdot)]gU)$ , where  $\mu_1[x_{\text{inst}}(\cdot)] > \mu_2[x_{\text{inst}}(\cdot)] > \cdots > 0$  are the eigenvalues of  $T_{x_{\text{inst}}(\cdot)}$ . (Recall that  $T_{x(\cdot)}$  and  $M[x(\cdot)]$  have the same eigenvalues with the same multiplicities [5]). Again,  $S_{\text{inst}}^{x_{\text{inst}}(\cdot)}$  corresponds to the largest eigenvalue  $\mu_1[x_{\text{inst}}(\cdot)]$  with  $x_{\text{inst}}(\cdot)$  maximizing  $\mu_1[x(\cdot)]$ , i.e.,  $\mu_1[x_{\text{inst}}(\cdot)] = \mu_{\text{max}}$ . Writing  $d_1$  the degeneracy of  $\mu_1[x_{\text{inst}}(\cdot)]$  and  $\{\phi_1, \dots, \phi_{d_1}\}$  an orthonormal basis of the fundamental eigenspace of  $T_{x_{\text{inst}}(\cdot)}$ , one has

$$S_{\text{inst}}^{x_{\text{inst}}(\cdot)}(x_{\text{inst}}(z), z) = \sum_{\nu=1}^{d_1} c_{\nu} \phi_{\nu}(z),$$
 (50)

where  $c_{\nu} = \int_0^L S_{\text{inst}}^{x_{\text{inst}}(\cdot)}(x_{\text{inst}}(z), z)\phi_{\nu}(z)^* dz$  is a complex number. Injecting (50) into Eq. (47), one obtains

$$S_{\text{inst}}^{x_{\text{inst}}(\cdot)}(x,z) = \frac{1}{\mu_{\text{max}}} \int_{0}^{L} C(x - x_{\text{inst}}(z'), z, z') \left( \sum_{\nu=1}^{d_{1}} c_{\nu} \phi_{\nu}(z') \right) dz'.$$
 (51)

• Equivalence of the Fourier and convolution representations of  $S_{\text{inst}}^{x_{\text{inst}}(\cdot)}$ The fact that the expressions of  $S_{\text{inst}}^{x_{\text{inst}}(\cdot)}(x,z)$  in Eqs. (49) and (51) are equivalent is proved

 $<sup>^{1}</sup>$  'essentially disjoint' and 'trivial intersection' mean that the intersection reduces to the zero vector.

in Appendix B, with  $\mathfrak{s}_{(n,j)}$  in Eq. (49) and  $c_{\nu}$  in Eq. (51) related to each other by

$$\mathfrak{s}_{(n,j)} = \frac{1}{\sqrt{\mu_{\max}}} \sum_{\nu=1}^{d_1} c_{\nu} \mathfrak{e}_{(n,j)}^{(\nu)} \text{ and } c_{\nu} = \sqrt{\mu_{\max}} \sum_{(n,j) \in \mathcal{I}} \mathfrak{s}_{(n,j)} \mathfrak{e}_{(n,j)}^{(\nu)*}, \tag{52}$$

where  $\{\mathbf{e}^{(1)}, \dots, \mathbf{e}^{(d_1)}\}$  is an orthonormal basis of the fundamental eigenspace of  $M[x_{\text{inst}}(\cdot)]$  the vectors of which are defined by their components

$$\mathfrak{e}_{(n,j)}^{(\nu)} = \sqrt{\frac{\sigma_{(n,j)}}{\ell \,\mu_{\text{max}}}} \, \int_0^L e^{-2i\pi n x_{\text{inst}}(z')/\ell} \Phi_{(n,j)}(z')^* \phi_{\nu}(z') \, dz'. \tag{53}$$

Note that by Eq. (49) for  $S_{\text{inst}}^{x_{\text{inst}}(\cdot)}(x_{\text{inst}}(z), z)$  and the definition of  $\mathfrak{e}_{(n,j)}^{(\nu)}$  in Eq. (53), the expression of  $c_{\nu}$  in Eq. (52) coincides with  $c_{\nu} = \int_{0}^{L} S_{\text{inst}}^{x_{\text{inst}}(\cdot)}(x_{\text{inst}}(z), z) \phi_{\nu}(z)^{*} dz$ , as it should be (see below Eq. (50)).

### • Statistical properties of S in the large U limit

The statistical properties of the  $c_{\nu}$ s and  $\mathfrak{s}_{(n,j)}$ s are readily obtained from the ones of the  $s_{(n,j)}$ s in Eq. (40). Since the  $s_{(n,j)}$ s are i.i.d. standard complex Gaussian random variables with  $\langle s_{(n,j)} \rangle = \langle s_{(n,j)}^2 \rangle = 0$  and  $\langle |s_{(n,j)}|^2 \rangle = 1$ , the orthogonal projection of the  $|\mathcal{I}|$ -dimensional (complex) vector  $\mathbf{s}$  with coordinates  $s_{(n,j)}$  onto any given direction is also a standard complex Gaussian random variable statistically independent of the projections onto the orthogonal directions. Thus, projecting  $\mathbf{s}$  onto the direction of the vector  $\mathbf{e}^{(\nu)}$  defined in Eq. (53) (with given  $1 \leq \nu \leq d_1$ ) and writing  $c_{\nu} = \sqrt{\mu_{\text{max}}} \mathbf{s} \cdot \mathbf{e}^{(\nu)*}$ , one finds that the  $c_{\nu}$ s are i.i.d. (complex) Gaussian random variables with  $\langle c_{\nu} \rangle = \langle c_{\nu}^2 \rangle = 0$  and  $\langle |c_{\nu}|^2 \rangle = \mu_{\text{max}}$ . The statistical properties of the  $\mathfrak{s}_{(n,j)}$ s are different from the ones of the  $s_{(n,j)}$ s because  $\mathfrak{s}$  is restricted to the  $d_1$ -dimensional fundamental eigenspace of  $M[x_{\text{inst}}(\cdot)]$  (with  $d_1 \ll |\mathcal{I}|$ , typically), which induces correlations between the  $\mathfrak{s}_{(n,j)}$ s. From the first Eq. (52) and the statistical properties of the  $c_{\nu}$ s, one finds that the  $\mathfrak{s}_{(n,j)}$ s are correlated complex Gaussian random variables with  $\langle \mathfrak{s}_{(n,j)} \rangle = \langle \mathfrak{s}_{(n,j)} \mathfrak{s}_{(m,k)} \rangle = 0$  and  $\langle \mathfrak{s}_{(n,j)} \mathfrak{s}_{(n,k)}^* \rangle = \sum_{\nu=1}^{d_1} \mathfrak{e}_{(n,j)}^{(\nu)} \mathfrak{e}_{(m,k)}^{(\nu)*}$ .

From Eq. (51) and  $S \sim S_{\rm inst}^{x_{\rm inst}(\cdot)}$  ( $U \to +\infty$ ), it is clear that the realizations of S most likely to produce a large value of U are less random than the unconditioned field S itself. Besides the (non-random) ridge path  $x_{\rm inst}(\cdot)$ , it only takes the  $2d_1$  real Gaussian random variables  ${\rm Re}(c_{\nu})$  and  ${\rm Im}(c_{\nu})$  to characterize these realizations entirely. For instance, if  $\mu_1[x_{\rm inst}(\cdot)]$  is not degenerate  $(d_1 = 1)$ , Eq. (51) and  $S \sim S_{\rm inst}^{x_{\rm inst}(\cdot)}$  yield

$$\frac{S(x,z)}{\|S\|_2} \sim Ae^{i\theta} \int_0^L C(x - x_{\text{inst}}(z'), z, z') \,\phi_1(z') \,dz' \qquad (U \to +\infty), \tag{54}$$

where  $\|\cdot\|_2$  denotes the  $L^2$ -norm over  $\Lambda \times [0, L]$ , A is a positive constant, and  $\theta$  is a random phase uniformly distributed over  $[0, 2\pi)$ . From Eq. (54) it follows immediately that  $|S(x,z)|/\|S\|_2$  is non-random, which means that the profile of S(x,z) is purely deterministic in this case. This result generalizes the diffraction-free deterministic profile of S in Eq. (4) when diffraction is taken into account.

# • Typical shape of $S_{\text{inst}}^{x_{\text{inst}}(\cdot)}$

Although the Fourier representation of  $S_{\rm inst}^{x_{\rm inst}(\cdot)}$  in Eq. (49) is very useful to deal with technical points like in Appendix A, it is far from clear as to the structure of  $S_{\rm inst}^{x_{\rm inst}(\cdot)}$  in real space. By contrast, it is easier to figure out the shape of  $S_{\rm inst}^{x_{\rm inst}(\cdot)}(x,z)$  from the convolution representation in Eq. (51), knowing the correlation function C(x-x',z,z'). As a simple illustration, take, e.g.,  $C(x-x',z,z')=f[(x-x')/x_c,(z-z')/z_c]$ , where  $x_c$  and  $z_c$  respectively denote transverse and axial correlation lengths, f(x,z) being negligibly small outside the domain defined by both  $|x| \leq 1$  and  $|z| \leq 1$ . Assuming  $x_c \ll \ell$ ,  $z_c \ll L$  and a 'gentle' ridge path with  $|\dot{x}_{\rm inst}(z)| \lesssim \ell/L$  for all  $0 \leq z \leq L$ , it is not difficult to show from Eq. (51) that  $S_{\rm inst}^{x_{\rm inst}(\cdot)}$  lives within a thin tube, or filament, of radius  $\rho \lesssim x_c + \ell z_c/L \ll \ell$  along the path  $x_{\rm inst}(\cdot)$ . This is the reason for the name 'single-filament instanton' given to  $S_{\rm inst}^{x_{\rm inst}(\cdot)}$ . Numerical simulations confirm the elongated profile of  $S_{\rm inst}^{x_{\rm inst}(\cdot)}$  (see Fig. 1 in Sec. V).

#### B. Tail of p(U)

Write  $N_{\text{inst}}$  the number of single-filament instantons ( $N_{\text{inst}}$  is the number of paths maximizing  $\mu_1[x(\cdot)]$ , which is finite by assumption (ii)). As mentioned below Eq. (49), we consider cases where the fundamental eigenspaces of  $M[x(\cdot)]$  for all the different paths maximizing  $\mu_1[x(\cdot)]$  are essentially disjoint. It means that the instantons — that are all single-filament instantons — are mutually exclusive realizations of S. As a result, the total instanton contribution to the tail of p(U) in Eq. (29) is the sum of the contributions of the  $N_{\text{inst}}$  single-filament instantons. Let  $\pi^{(i)}(U)$  denotes the contribution of the ith single-filament instanton. It will be seen below that the leading term of  $\ln \pi^{(i)}(U)$  in the large U limit does not depend on i. Writing  $\ln f(U)$  this term and  $\pi^{(i)}(U) = f(U)A^{(i)}(U)$  with  $\ln A^{(i)}(U) = o[\ln f(U)]$  as

 $U \to +\infty$ , one has

$$\ln p(U) \sim \ln \sum_{i=1}^{N_{\text{inst}}} \pi^{(i)}(U) = \ln \sum_{i=1}^{N_{\text{inst}}} f(U) A^{(i)}(U)$$

$$= \ln f(U) + \ln \sum_{i=1}^{N_{\text{inst}}} A^{(i)}(U)$$

$$= \ln f(U) + o[\ln f(U)] \quad (U \to +\infty).$$
(55)

Thus, at leading order,  $\ln p(U) \sim \ln f(U)$  where  $\ln f(U)$  is the leading term of  $\ln \pi^{(i)}(U)$  for all  $1 \leq i \leq N_{\text{inst}}$ . Let  $[\text{LT}]^{(U \to +\infty)}(\cdot)$  denote the leading term of the asymptotic expansion of  $(\cdot)$  as  $U \to +\infty$ . Picking a i and integrating out the fluctuations of the fields around the corresponding ith single-filament instanton (with ridge-path  $x_{\text{inst}}(\cdot)$ ) in Eq. (29), one obtains

$$\ln f(U) = [\operatorname{LT}]^{(U \to +\infty)} \ln \left\langle \delta(U - |\varphi_{\operatorname{inst}}^{x_{\operatorname{inst}}(\cdot)}(0, L)|^{2}) \right\rangle_{S_{\operatorname{inst}}^{x_{\operatorname{inst}}(\cdot)}}$$

$$= [\operatorname{LT}]^{(U \to +\infty)} \ln \left[ \int \cdots \int \delta \left( U - |\varphi_{\operatorname{inst}}^{x_{\operatorname{inst}}(\cdot)}(0, L)|^{2} \right) \prod_{\nu=1}^{d_{1}} \exp \left( -\frac{|c_{\nu}|^{2}}{\mu_{\max}} \right) \frac{d^{2}c_{\nu}}{\pi \mu_{\max}} \right].$$
(56)

To go further we need the behavior of  $|\varphi_{\rm inst}^{x_{\rm inst}(\cdot)}(0,L)|^2$  as a function of the  $c_{\nu}$ s in the large U limit. First, we make the change of variables  $\eta = \sum_{\nu=1}^{d_1} |c_{\nu}|^2$  and  $c_{\nu} = a_{\nu}\sqrt{\eta}$ , where  $\eta$  is a gamma-distributed random variable with  $p(\eta) = [\Gamma(d_1)\mu_{\rm max}]^{-1}(\eta/\mu_{\rm max})^{d_1-1}{\rm e}^{-\eta/\mu_{\rm max}}$ , and the  $a_{\nu}$ s define a random  $2d_1$ -dimensional (real) unit vector  $\boldsymbol{a}$  with coordinates  ${\rm Re}(a_{\nu})$  and  ${\rm Im}(a_{\nu})$  the direction of which is uniformly distributed over the unit  $(2d_1-1)$ -sphere. For finite L and  $\ell$ , a large U implies a large  $\eta$ . Writing

$$|\varphi_{\text{inst}}^{x_{\text{inst}}(\cdot)}(0,L)|^2 = A(\eta, \boldsymbol{a}) e^{2g\eta}, \tag{57}$$

without loss of generality, on the right-hand side of Eq. (56) (with variables  $\eta$  and  $\boldsymbol{a}$ ), one obtains

$$\ln f(U) = [\operatorname{LT}]^{(U \to +\infty)} \ln \left\langle \int_{0}^{+\infty} \delta \left( U - A(\eta, \boldsymbol{a}) e^{2g\eta} \right) p(\eta) d\eta \right\rangle_{\boldsymbol{a}}$$

$$= [\operatorname{LT}]^{(U \to +\infty)} \ln \left\langle \int_{0}^{+\infty} \frac{\delta \left( \eta - \eta(U, \boldsymbol{a}) \right)}{|2g + \partial_{\eta} \ln A(\eta, \boldsymbol{a})| U} p(\eta) d\eta \right\rangle_{\boldsymbol{a}}$$

$$= [\operatorname{LT}]^{(U \to +\infty)} \ln \frac{K(d_{1})}{U^{1+1/2\mu_{\max}g}} \left\langle \frac{\eta(U, \boldsymbol{a}) A(\eta(U, \boldsymbol{a}), \boldsymbol{a})^{1/2\mu_{\max}g}}{|2g + \partial_{\eta} \ln A(\eta(U, \boldsymbol{a}), \boldsymbol{a})|} \right\rangle_{\boldsymbol{a}}$$
(58)

where  $\langle \cdot \rangle_{\boldsymbol{a}}$  denotes the average over the direction of  $\boldsymbol{a}$ ,  $K(d_1) = [\Gamma(d_1)\mu_{\max}^{d_1}]^{-1}$ , and  $\eta(U, \boldsymbol{a})$  is the solution to  $A(\eta, \boldsymbol{a}) e^{2g\eta} = U$ . It is shown in Appendix C that

$$\lim_{\eta \to +\infty} \frac{1}{\eta} \ln A(\eta, \boldsymbol{a}) = 0,$$
  

$$\lim_{\eta \to +\infty} \partial_{\eta} \ln A(\eta, \boldsymbol{a}) = 0,$$
(59)

for every direction of  $\boldsymbol{a}$ . If  $d_1=1$ ,  $A(\eta,\boldsymbol{a})\equiv A(\eta)$  does not depend on  $\boldsymbol{a}$  and the limits in Eq. (59) are trivially uniform with respect to the direction of  $\boldsymbol{a}$ . If  $d_1>1$ , it is not unreasonable to expect that uniform convergence also applies to non-pathological instantons, like in Eq. (51) (with variables  $\eta$  and  $\boldsymbol{a}$ ), where no particular direction of  $\boldsymbol{a}$  stands out significantly from the others, which could jeopardize uniform convergence in its vicinity. We therefore assume that the limits in Eq. (59) are uniform in  $\boldsymbol{a}$  also for  $d_1>1$ . Proving this conjecture is another problem that we are unable to solve at the present time. Under this assumption, it follows from Eq. (59) that at leading order in the large U limit,  $\eta(U,\boldsymbol{a}) \sim (2g)^{-1} \ln U$  and  $|2g + \partial_{\eta} \ln A(\eta(U,\boldsymbol{a}),\boldsymbol{a})| \sim 2g$  uniformly in  $\boldsymbol{a}$ . Uniform asymptotics makes it possible to interchange asymptotics and average over the direction of  $\boldsymbol{a}$  on the right-hand side of Eq. (58), which yields

$$\ln f(U) = [LT]^{(U \to +\infty)} \ln \left( \frac{K(d_1)}{4g^2} \frac{\ln U}{U^{1+1/2\mu_{\text{max}}g}} \langle A((2g)^{-1} \ln U, \boldsymbol{a})^{1/2\mu_{\text{max}}g} \rangle_{\boldsymbol{a}} \right)$$

$$= -\left( 1 + \frac{1}{2\mu_{\text{max}}g} \right) \ln U, \tag{60}$$

where we have used  $\ln \langle A((2g)^{-1} \ln U, \boldsymbol{a})^{1/2\mu_{\max}g} \rangle_{\boldsymbol{a}} = o(\ln U)$  (see the end of appendix C). Note that the expression of  $\ln f(U)$  in Eq. (60) is independent of i, as announced. Using Eq. (60) on the right-hand side of Eq. (55), one finally obtains the tail of p(U) as

$$\ln p(U) = -\left(1 + \frac{1}{2\mu_{\text{max}}g}\right) \ln U + o(\ln U) \qquad (U \to +\infty), \tag{61}$$

from which it follows that p(U) has a leading algebraic tail  $\propto U^{-\zeta}$  modulated by a slow varying amplitude (slower than algebraic) with exponent  $\zeta = (1 + 1/2\mu_{\text{max}}g)$ . Injecting this result into  $\langle U \rangle = \int_1^{+\infty} U p(U) dU$ , one finds that the critical coupling in the case of single-filament instantons is given by  $g_c(L) = 1/2\mu_{\text{max}}$  (where  $\mu_{\text{max}}$  depends on L), in agreement with the general result of Ref. [5] recalled in Eq. (6).

#### V. NUMERICAL RESULTS

In this section, we report on numerical simulations we have performed to test our analytical results. First of all, we emphasize on the fact that all our predictions are asymptotic results the convergence of which is notoriously slow. The very large values of U corresponding to the instanton dominated regime are too rarely sampled for our analytical results to be observed numerically. What can be observed, however, as a good indication of their

validity is the emergence of a statistical bias of S towards the instanton as the amplification increases within the sampled range.

For definiteness, we have taken

$$S(x,z) = \sum_{n=-50}^{50} s_n \sqrt{\varsigma_n} \exp i \left[ \frac{2\pi n}{\ell} x + \left( \frac{2\pi n}{\ell} \right)^2 \frac{z}{2} \right], \tag{62}$$

where the  $s_n$ s are complex Gaussian random variables with  $\langle s_n \rangle = \langle s_n s_m \rangle = 0$  and  $\langle s_n s_m^* \rangle = \delta_{nm}$ , and the spectral density  $\varsigma_n$  is normalized to  $\sum_{n=-50}^{50} \varsigma_n = 1$ . Equation (62) — which is of the form (40) in which the sum over j reduces to j=1 and  $\varsigma_n = \sigma_{(n,1)}/L\ell$  — is reminiscent of models of spatially smoothed laser beams [6], where S is a solution to the paraxial wave equation

$$\partial_z S(x,z) + \frac{i}{2} \partial_{x^2}^2 S(x,z) = 0, \tag{63}$$

here with boundary condition  $S(x,0) = \sum_{n=-50}^{50} s_n \sqrt{\varsigma_n} \exp(2i\pi nx/\ell)$ . To ensure that the space average  $\ell^{-1} \int_{\Lambda} S(x,z) dx$  is zero for all z and every realization of S, as expected for the electric field of a smoothed laser beam, the mode at n=0 is excluded by taking  $\varsigma_0=0$ . Here we show the results for the Gaussian spectrum

$$\zeta_{n\neq 0} \propto \exp\left[-\left(\frac{\pi n}{\ell}\right)^2\right].$$
(64)

(Other widely used spectra, like top-hat and Cauchy spectra, give similar results.)

For each realization of S on a cylinder of length L=10 and circumference  $\ell=20$ , we have solved Eq. (1) by using a symmetrized z-split method [28] which propagates the diffraction term,  $(i/2m)\partial_{x^2}^2\psi(x,z)$ , in Fourier space and the amplification term,  $g|S(x,z)|^2\psi(x,z)$ , in real space. We have taken m=0.7, and g=0.5. To get a better statistics of large amplification values, we have considered  $U_{\text{max}}=|\psi(x_{\text{max}},L)|^2$  instead of  $U=|\psi(0,L)|^2$ , where  $x_{\text{max}}$  is the value of x maximizing  $|\psi(x,L)|^2$  (i.e., the location of the highest peak of  $|\psi(x,L)|^2$ ). As  $U_{\text{max}}$  increases, S concentrates onto the leading instanton(s) arriving at  $x(L) \simeq x_{\text{max}}$ .

By statistical invariance under x-translation, the leading instanton(s) arriving at x(L) = y is simply given by  $S_{\rm inst}^y(x,z) = S_{\rm inst}(x-y,z)$ , where  $S_{\rm inst}(x,z)$  is the leading instanton(s) arriving at x(L) = 0. We have determined  $S_{\rm inst}$  from Eqs. (49), (62), and (64), with numerically computed eigenvector(s)  $\mathfrak{s}$ . We have found a unique single-filament instanton with  $x_{\rm inst}(\cdot) \equiv 0$ ,  $\mu_{\rm max} = 4.34984$  and  $d_1 = 1$ . The critical coupling is  $g_c(L) = 1/(2\mu_{\rm max}) \simeq$ 

0.11495 and g = 0.5 is in the above critical regime with  $g/g_c(L) \simeq 4.35 > 1$ . Figure 1 shows the contour plots of  $|S_{\rm inst}|^2$  and 'hot spot profile'  $|C|^2$  [6, 8].

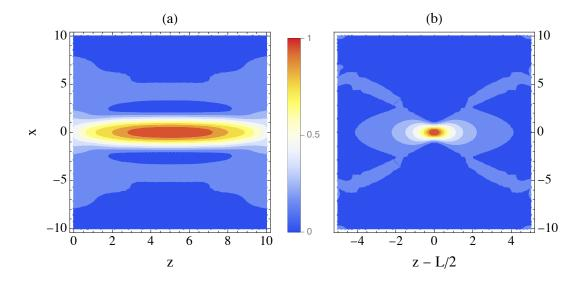


FIG. 1: (a) Contour plot of  $|S_{\text{inst}}(x,z)|^2$  normalized to  $\max_{\Lambda \times [0,L]} |S_{\text{inst}}(x,z)|^2 = 1$ . (b) Contour plot of the 'hot spot profile'  $|C(x,z)|^2$ .

Define  $\hat{S}_{\text{inst}}^y = S_{\text{inst}}^y / \|S_{\text{inst}}^y\|_{2,\Lambda \times [0,L]}$  and  $\hat{S} = S / \|S\|_{2,\Lambda \times [0,L]}$  where  $\|\cdot\|_{2,\Lambda \times [0,L]}$  is the  $L^2$ -norm on  $\Lambda \times [0,L]$ . Write  $S_{\|}^y = \left(\hat{S}_{\text{inst}}^y, \hat{S}\right) \hat{S}_{\text{inst}}^y$  the component of  $\hat{S}$  along  $S_{\text{inst}}^y$ . We have measured the difference between S and the instanton through the minimized  $L^2$ -distance

$$\mathfrak{D} \equiv d_2 \left( \hat{S}, S_{\parallel}^{y_{\min}} \right) = \min_{y \in \Lambda} \| \hat{S} - S_{\parallel}^y \|_{2, \Lambda \times [0, L]}$$
$$= \sqrt{1 - \max_{y \in \Lambda} |(\hat{S}, \hat{S}_{\text{inst}}^y)|^2}, \tag{65}$$

where  $y_{\min}$  is the value of y minimizing  $\|\hat{S} - S_{\|}^y\|_{2,\Lambda \times [0,L]}$ . The smaller  $\mathfrak{D}$ , the closer S to the instanton arriving at  $x(L) = y_{\min}$ . The fact that  $y_{\min}$  can be different from  $x_{\max}$  is due to the fluctuations of S away from the instanton, the relative amplitude of which is measured by  $\mathfrak{D}$ . For  $\mathfrak{D}$  smaller than average,  $y_{\min} \simeq x_{\max}$  with a relatively small dispersion of the data points about  $y_{\min} = x_{\max}$ , as can be seen in Fig. 5. Using the Fourier representations (62) for both S and  $S_{\text{Inst}}^y$  on the right-hand side of Eq. (65), one gets

$$\mathfrak{D} = \sqrt{1 - \frac{\max_{y \in \Lambda} |\sum_{n} \varsigma_{n} \hat{\mathbf{s}}_{n} \hat{\mathbf{s}}_{n}^{*} e^{2i\pi ny/\ell}|^{2}}{(\sum_{n} \varsigma_{n} |s_{n}|^{2}) (\sum_{n} \varsigma_{n} |\mathbf{s}_{n}|^{2})}},$$
(66)

which is the expression we have used in the simulations.

We drew  $10^5$  independent realizations of S denoted in the following by  $\{S\}$ . Figure 2 shows the probability distribution of  $\mathfrak{D}$  estimated from  $\{S\}$  and the realizations in  $\{S\}$  with  $U_{\text{max}}$  above the 90th and 99th percentiles. The last two are conditional probabilities knowing that  $U_{\text{max}} \geq 5 \cdot 10^{12}$  and  $U_{\text{max}} \geq 8.6 \cdot 10^{17}$ , respectively. One can see a clear tendency of  $\mathfrak{D}$  to decrease with increasing  $U_{\text{max}}$ : the subsamples of  $\{S\}$  conditioned on a large  $U_{\text{max}}$  are statistically biased toward the instanton compared with the unconditioned sample  $\{S\}$  itself. This numerical result for large but finite  $U_{\text{max}}$  is consistent with the predicted concentration of S onto the instanton for  $U \to +\infty$ .

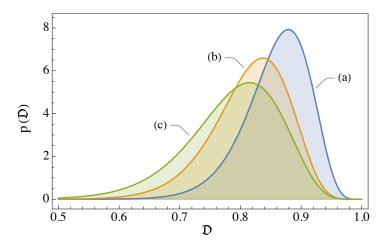


FIG. 2: Probability distribution of  $\mathfrak{D}$  estimated from (a)  $\{S\}$ , (b) the realizations in  $\{S\}$  with  $U_{\text{max}}$  above the 90th percentile, and (c) the realizations in  $\{S\}$  with  $U_{\text{max}}$  above the 99th percentile.

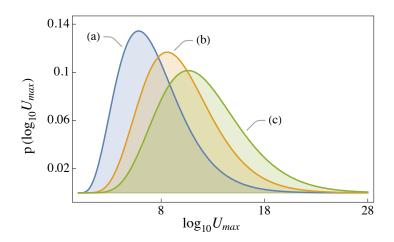


FIG. 3: Probability distribution of  $\log_{10} U_{\text{max}}$  estimated from (a)  $\{S\}$ , (b)  $\{S\}_{10\%}$ , and (c)  $\{S\}_{1\%}$ .

To study this bias phenomenon in more detail, we have used the two samples  $\{S\}_{10\%}$  and  $\{S\}_{1\%}$  respectively defined as the realizations in  $\{S\}$  with  $\mathfrak{D}$  below the 10th and 1st percentiles. These samples correspond to  $\mathfrak{D} \leq 0.8$  for  $\{S\}_{10\%}$  and  $\mathfrak{D} \leq 0.7$  for  $\{S\}_{1\%}$ . Figure 3 shows the probability distribution of  $\log_{10} U_{\text{max}}$  estimated from (a)  $\{S\}$ , (b)  $\{S\}_{10\%}$ , and (c)  $\{S\}_{1\%}$ . The last two are conditional probabilities knowing that  $\mathfrak{D} \leq 0.8$  and  $\mathfrak{D} \leq 0.7$ , respectively. In this figure, the statistical bias of S, already observed in Fig. 2, appears as the clear tendency of  $U_{\text{max}}$  to increase with decreasing  $\mathfrak{D}$ .

The concentration of S onto the instanton implies that for all  $\varepsilon > 0$  and 0 < a < b, one has  $\lim_{a \to +\infty} \operatorname{Prob.}(\mathfrak{D} \leq \varepsilon | a \leq U_{\max} < b) = 1$ . Thus, for a large enough it is not unreasonable to expect  $\operatorname{Prob.}(\mathfrak{D} \leq \varepsilon | a \leq U_{\max} < b)$  to increase with increasing a, which should be possible to check numerically.  $\operatorname{Prob.}(\mathfrak{D} \leq \varepsilon | a \leq U_{\max} < b)$  can be estimated by the percentage of realizations of S with  $\mathfrak{D} \leq \varepsilon$  among the realizations with  $a \leq U_{\max} < b$ . In Figure 4 we show the results for  $\varepsilon = 0.8$  and 0.7 (i.e., S in  $\{S\}_{10\%}$  and  $\{S\}_{1\%}$ , respectively),  $a = 10^n$ , and  $b = 10^{n+2}$ , with n an integer. It can be seen that both curves increase with increasing  $U_{\max}$ , as expected. Note, e.g., that 30% of the realizations with  $U_{\max} \simeq 10^{28}$  are in  $\{S\}_{1\%}$  (i.e., have  $\mathfrak{D} \leq 0.7$ ), when  $\{S\}_{1\%}$  represents only 1% of all the realizations in  $\{S\}$ : the emergence of a statistical bias of S with increasing amplification is clearly visible.

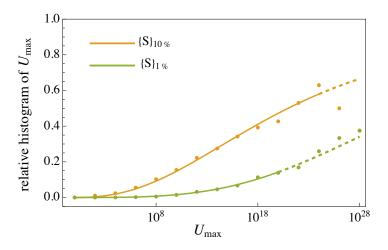


FIG. 4: Percentage of realizations of S in  $\{S\}_{10\%}$  (orange, upper curve) and  $\{S\}_{1\%}$  (green, lower curve) for  $U_{\text{max}}$  in  $[10^n, 10^{n+2})$ , with n varying from 0 to 28. As guides to the eyes, the solid lines are nonlinear fits of the corresponding data points. Dashed lines are continuations of these fits to higher  $U_{\text{max}}$  (disregarding the data points in this domain)

Figure 5 shows a scatter plot of  $x_{\text{max}}$  and  $y_{\text{min}}$  for the  $10^3$  realizations in  $\{S\}$  with the largest  $U_{\text{max}}$  (viz.,  $U_{\text{max}} \geq 8.6 \ 10^{17}$ ). Red circles and gray squares correspond to realizations with  $\mathfrak{D} \leq 0.7$  and  $\mathfrak{D} > 0.7$ , respectively (i.e., realizations in  $\{S\}_{1\%}$  and  $\{S\} \setminus \{S\}_{1\%}$ ). It can be checked that the dispersion of the data points about  $y_{\text{min}} = x_{\text{max}}$  is indeed smaller for smaller  $\mathfrak{D}$ , as announced below Eq. (65). Note that due to the periodic boundary condition in  $\Lambda$ , the distance between  $x_{\text{max}}$  and  $y_{\text{min}}$  is  $\min(|x_{\text{max}} - y_{\text{min}}|, \ell - |x_{\text{max}} - y_{\text{min}}|)$  and the data points in the left-upper and right-lower corners are actually close to the diagonal.

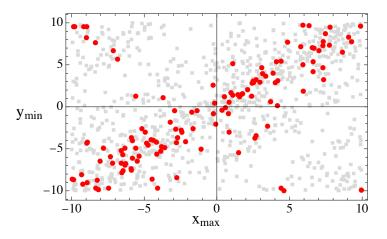


FIG. 5: Scatter plot of  $x_{\text{max}}$  and  $y_{\text{min}}$  for the realizations in  $\{S\}$  with  $U_{\text{max}} \geq 8.6 \ 10^{17}$ . Red circles and gray squares are realizations in  $\{S\}_{1\%}$  ( $\mathfrak{D} \leq 0.7$ ) and  $\{S\} \setminus \{S\}_{1\%}$  ( $\mathfrak{D} > 0.7$ ), respectively.

We have compared the realizations in  $\{S\}_{1\%}$  and  $\{S\}_{1\%}$  near the edge of the sampled domain of  $U_{\text{max}}$ , where  $\{S\}_{1\%}$  becomes statistically significant according to the results in Fig. 4. We have considered realizations with  $U_{\text{max}} \geq 10^{27}$ . There are 15 such realizations in  $\{S\}$  among which 5 in  $\{S\}_{1\%}$  ( $\mathfrak{D} \leq 0.7$ ) and 10 in  $\{S\}_{1\%}$  ( $\mathfrak{D} > 0.7$ ). In Figures 6 and 7 we show two pairs of typical realizations picked in  $\{S\}_{1\%}$  and  $\{S\}_{1\%}$  , respectively (technical details are given in the captions). For each realization, the theoretical instanton arriving at  $x(L) = y_{\min}$  is indicated by a dashed contour, solution to  $|S_{\text{inst}}(x-y_{\min},z)|^2 = 0.75$  with  $|S_{\text{inst}}|^2$  as in Fig. 1. Intense localized hot spots similar to the theoretical one in Fig. 1(b) are clearly visible in both figures. In Fig. 6 ( $\mathfrak{D} \leq 0.7$ ), hot spots occur inside the dashed line, in the instanton region. Note also that the level of  $|S(x,z)|^2$  is significantly higher than average throughout the instanton region ( $\sim$  6, while  $\langle |S(x,z)|^2 \rangle = 1$ ), which seems difficult to explain by generic fluctuations (i.e. independent, small-scale hot spots). On the other hand, in Fig. 7 ( $\mathfrak{D} > 0.7$ ), hot spots occur anywhere and the levels of  $|S(x,z)|^2$  inside and

outside the instanton region are quite comparable (hot spots excluded).

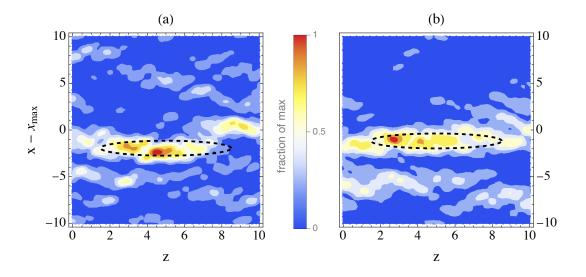


FIG. 6: Contour plots of  $|S(x,z)|^2$  for two realizations in  $\{S\}_{1\%}$  ( $\mathfrak{D} \leq 0.7$ ) with  $U_{\max} \geq 10^{27}$ . The dashed contours indicate the theoretical instanton arriving at  $x(L) = y_{\min}$  for the considered realization. (a):  $U_{\max} = 4.3 \ 10^{29}$ ,  $\mathfrak{D} = 0.68$ , and  $\max_{\Lambda \times [0,L]} |S(x,z)|^2 = 14.83$ . (b):  $U_{\max} = 1.15 \ 10^{27}$ ,  $\mathfrak{D} = 0.537$ , and  $\max_{\Lambda \times [0,L]} |S(x,z)|^2 = 13$ .

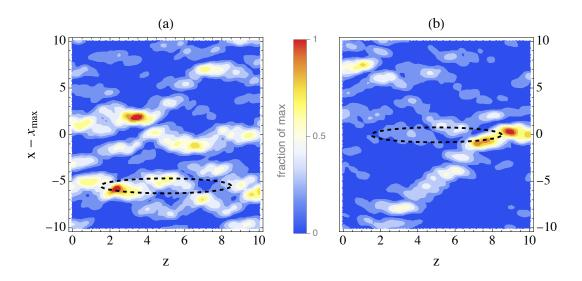


FIG. 7: Plots similar to the ones shown in Figure 6 for two realizations in  $\{S\} \setminus \{S\}_{1\%}$  ( $\mathfrak{D} > 0.7$ ). (a):  $U_{\text{max}} = 6.92 \ 10^{29}$ ,  $\mathfrak{D} = 0.8$ , and  $\max_{\Lambda \times [0,L]} |S(x,z)|^2 = 17.79$ . (b):  $U_{\text{max}} = 4.95 \ 10^{27}$ ,  $\mathfrak{D} = 0.82$ , and  $\max_{\Lambda \times [0,L]} |S(x,z)|^2 = 17.12$ .

The robustness of these observations from one realization to the other can be tested through the sample mean of  $|S(x + x_{\text{max}}, z)|^2$  in which the realizations are translated to align the maxima of  $|\psi(x, L)|^2$  with each other at the same position (here, x = 0).

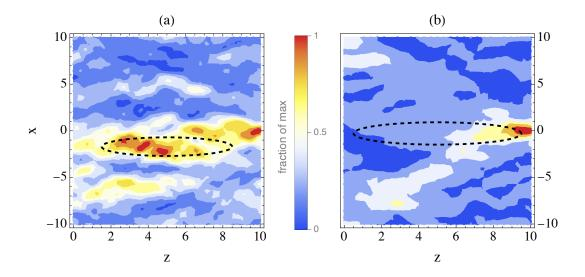


FIG. 8: Contour plots of the sample mean of  $|S(x+x_{\max},z)|^2$  for the realizations in (a)  $\{S\}_{1\%}$  and (b)  $\{S\} \setminus \{S\}_{1\%}$ , with  $U_{\max} \geq 10^{27}$ . The dashed contours indicate the region where the sample mean of  $|S_{\text{inst}}(x+x_{\max}-y_{\min},z)|^2$  is greater than 75% of its maximum value.

In Figure 8, we show the results for the same 15 realizations with  $U_{\rm max} \geq 10^{27}$  as above. The region of the sample mean of  $|S_{\rm inst}(x+x_{\rm max}-y_{\rm min},z)|^2$  is indicated by a dashed contour. The red spot seen in both figures (a) and (b) at x=0 and  $z\simeq L$  is a cumulative effect reflecting the tendency of  $|S(x,z)|^2$  to have a bump — not necessarily high — right behind the maximum of  $|\psi(x,L)|^2$ . Such recurring bumps can be observed in the four realizations shown in Figs. 6 and 7: plots are never blue at  $x=x_{\rm max}$  and  $z\simeq L$ . Figure 8(a) shows the result for the realizations in  $\{S\}_{1\%}$ . In substance, it confirms the observations already made about the Fig. 6; namely, the observed level of  $|S(x,z)|^2$  inside the dashed contour is the superposition of an average elevation of the level (the emerging instanton) and fluctuations of comparable amplitude. The presence of such an average elevation inside the dashed contour results in a larger probability that high maxima of  $|S(x,z)|^2$  occur inside the instanton region. It is a pure statistical effect similar to the well known enhancement of correlations of peaks in Gaussian fields [29, 30], the large-scale instanton playing the same role as the 'signal' and 'background field' in [29] and [30], respectively. As a consequence, one observes

(i) a tendency for the hot spots to cluster in the instanton region and (ii) a level of  $|S(x,z)|^2$  between the hot spots significantly higher than the average level outside the instanton region. These two points (i) and (ii) are strong indications of the presence of the instanton in the realizations of  $\{S\}_{1\%}$ . Hot spot clustering is illustrated in Fig. 9 for the same realizations as in Fig. 6. By contrast, no particular structure is observed in Fig. 8(b) for the realizations in  $\{S\} \setminus \{S\}_{1\%}$  (except the red spot at x = 0 and  $z \simeq L$ ). It means that neither instanton nor clustering of hot spots are significant in those realizations.

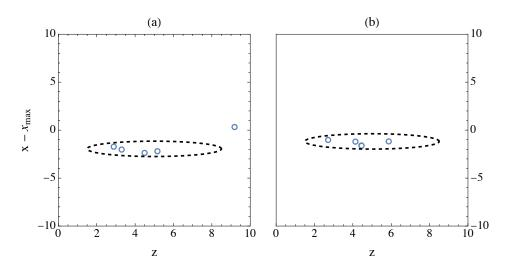


FIG. 9: Positions of the local maxima of  $|S(x,z)|^2$  higher than 75% of the global maximum (blue circles) for the same realizations as in Fig. 6. High maxima cluster in the instanton region indicated by the dashed contour. (See caption of Fig. 6 for details.)

Combining numerical results with analytical predictions, one can now infer what realizations of S(x,z) contribute to p(U). As long as the value of U is in the bulk of p(U), an overwhelming majority of the realizations of S(x,z) contributing to p(U) are generic realizations with hot spots uniformly scattered in  $\Lambda \times [0,L]$  and  $\mathfrak D$  close to its typical value at  $\mathfrak D \simeq 0.86$ . The situation changes gradually as U increases into the tail of p(U). Namely, the larger U the larger the percentage of atypical realizations with  $\mathfrak D$  smaller than, say, its first percentile — like the ones in Fig. 6 — to the detriment of generic realizations — like the ones in Fig. 7. In those atypical realizations, the hot spots cluster in the instanton region instead of being uniformly scattered in  $\Lambda \times [0,L]$  and the level of  $|S(x,z)|^2$  between the hot spots remains abnormally high (see Figs. 6, 8(a), and 9). Letting  $U \to +\infty$ , the percentage of atypical realizations goes up to 100% while  $\mathfrak D$  and the relative fluctuations-to-instanton amatypical realizations goes up to 100% while  $\mathfrak D$  and the relative fluctuations-to-instanton amatypical realizations goes up to 100% while  $\mathfrak D$  and the relative fluctuations-to-instanton amatypical realizations goes up to 100% while  $\mathfrak D$  and the relative fluctuations-to-instanton amatypical realizations.

plitude decrease to zero with probability one. In this limit, the tail of p(U) is asymptotically dominated by the instanton which determines the tre critical coupling  $g_c(L)$ .

#### VI. DISCUSSION AND PERSPECTIVES

In this paper, we have studied the large amplification limit of a linear amplifier driven by the square of a Gaussian random field. We have considered the same model as in Refs. [1] and [5] in which the propagation is that of a free Schrödinger equation. By performing the first instanton analysis of the corresponding MSR action, we have identified the realizations of the Gaussian field most likely to produce a large amplification. We have found that when  $U = |\psi(0, L)|^2$  gets large, for  $\psi$  solution to Eq. (1) with S defined in Sec. IIIB, the realizations of S concentrate onto large-scale filamentary instantons running along the path(s) maximizing the largest eigenvalue of the covariance operator defined in Eq. (43). This result explains the otherwise mysterious presence of this maximized eigenvalue in the expression of  $g_c(L)$  found in [5] (see Eq. (6)). We have then derived the tail of p(U) for large U from the instanton contribution and checked that the resulting critical coupling does coincide with the one in Ref. [5]. From this analysis, it follows in particular that the realizations of S causing the divergence of  $\langle |\psi(0,L)|^2 \rangle$  for  $g > g_c(L)$  are long filamentary structures (the instantons) rather than localized hot-spots, as assumed in hot-spot models [1]. This result extends the conclusions of Ref. [10] to the full problem (1) with diffraction.

Our analytical predictions are supported by numerical simulations that clearly show a statistical bias of S towards the instanton, as U increases. The larger U in the sampled range, the larger the fraction of atypical realizations of S in which a large-scale instanton coexists with fluctuation induced localized hot spots. (See [10] for a quantitative comparison of hot spot and instanton contributions to the amplification in the diffraction-free case.) In those atypical realizations, hot spots are not uniformly distributed in  $\Lambda \times [0, L]$  but tend to cluster in the instanton region. For the parameters used in our simulations we failed to sample values of U large enough that the fluctuations of S away from the instanton could be neglected. Hot spot clustering and nonlinear evolution of the coupled hot spots/instanton system are interesting subjects that would deserve to be dealt with in more depth, especially in laser-plasma interaction physics.

The work presented here is only a first step toward a comprehensive study of Eq. (1) in

the large amplification limit. There are various directions along which investigations could be pushed further. Obviously, trying to lift all or part of the assumptions made in Sec. III B appears as a natural next step, especially the technical restriction (ii), as well as proving the conjecture that the limits in Eq. (59) are uniform also for degenerate  $\mu_{\text{max}}$  ( $d_1 > 1$ ). The second natural next step is to investigate the possibility of multi-filament instantons.

Another challenging line of research is the study of a possible intermittency of  $|\psi(x,L)|^2$  and its connection with our results, as we will now explain. Typically, a unique realization of S is available in a given experimental environment, like, e.g., in a laser-plasma interaction experiment. In this case,  $\langle |\psi(0,L)|^2 \rangle$  is replaced with the space average  $|\Lambda|^{-1} \int_{\Lambda} |\psi(x,L)|^2 dx$  for a generic realization of S. As rare events, instantons are very unlikely to contribute to the latter quantity unless  $|\Lambda|$  is large and the space average is dominated by the contribution of scarce, intense peaks of  $|\psi(x,L)|^2$  the high amplitude of which outbalances their scarcity. The question is then whether such a peak-dominated behavior — called 'intermittency' in the literature on random media [31] — can be observed in the solution to Eq. (1) for  $g > g_c(L)$ . If so, our results imply that S(x,z) in the region of  $\Lambda \times [0,L]$  upstream from a dominant peak of  $|\psi(x,L)|^2$  is a filament instanton arriving at the peak location. Intermittency of  $|\psi(x,L)|^2$  is thus important as connecting our instanton analysis approach with experimental results in the above critical regime  $g > g_c(L)$ . The interested reader will find a detailed introduction to intermittency in random media in Ref. [31].

Finally, it would also be interesting to investigate the small m behavior of the same problem. For  $m \to 0$ , it can be shown that  $\psi(x, z)$  reduces to

$$\psi(x,z) = \exp\left(\frac{g}{|\Lambda|} \|S\|_{2,\Lambda \times [0,L]}^2\right). \tag{67}$$

Thus, in this limit, the realizations of S giving rise to a large U are the ones with a large  $L^2$ -norm, which are known to concentrate onto the fundamental eigenspace of the covariance operator  $T_C$  defined in Eq. (28), as  $U \to +\infty$  [10, 11]. If S is given by the random Fourier sum (40) with, e.g.,  $\sigma_{(n,j)} < \sigma_{(0,0)}$  for all  $(n,j) \neq (0,0)$ , the fundamental eigenspace of  $T_C$  reduces to the functions  $\propto \Phi_{(0,0)}(z)$  independent of x, and the realizations of S in the large U limit are completely delocalized in  $\Lambda$ , in striking contrast to the filamentary instantons we have found for a fixed  $m \neq 0$ . This simple example indicates that the two limits  $U \to +\infty$  and  $m \to 0$  do not commute, which raises the natural question of how precisely the crossover occurs between the limits ' $U \to +\infty$  then  $m \to 0$ ' and ' $m \to 0$  then  $U \to +\infty$ '. Answering

this question will elucidate the intriguing transition suggested by the above example, from filamentary to delocalized instantons, as m goes to zero.

In conclusion, it may be noted that the number of highly non-trivial questions raised by the seemingly simple linear problem (1) is quite remarkable. Following on from the work presented here, we hope that those questions will motivate interesting research in both statistical physics and laser-matter interaction physics where the linear amplifier model (1) first appeared.

#### Acknowledgments

The author warmly thanks Satya N Majumdar, Denis Pesme, and Grégory Schehr for their interest and valuable advice about the manuscript. He also thanks Harvey A Rose and Joel L Lebowitz for the inspiring discussions he had with them on related subjects.

# Appendix A: Paths maximizing $\mu_1[x(\cdot)]$ and ridge paths of $|S_{\mathrm{inst}}(x,z)|^2$

In this appendix we show that  $x_{\text{inst}}(\cdot)$  is a ridge path of  $|S_{\text{inst}}^{x_{\text{inst}}(\cdot)}(x,z)|^2$ . From Eqs. (42) and (49), one gets

$$\int_0^L |S_{\text{inst}}^{x_{\text{inst}}(\cdot)}(x_{\text{inst}}(z), z)|^2 dz = \mathfrak{s}^{\dagger} M[x_{\text{inst}}(\cdot)] \mathfrak{s} = \mu_{\text{max}} \|\mathfrak{s}\|^2, \tag{A1}$$

where  ${\mathfrak s}$  is in the fundamental eigenspace of  $M[x_{\mathrm{inst}}(\cdot)],$  and

$$\int_{0}^{L} |S_{\text{inst}}^{x_{\text{inst}}(\cdot)}(x(z), z)|^{2} dz = \mathbf{s}^{\dagger} M[x(\cdot)] \mathbf{s} \leq \mu_{1}[x(\cdot)] \|\mathbf{s}\|^{2} 
= \frac{\mu_{1}[x(\cdot)]}{\mu_{\text{max}}} \int_{0}^{L} |S_{\text{inst}}^{x_{\text{inst}}(\cdot)}(x_{\text{inst}}(z), z)|^{2} dz \leq \int_{0}^{L} |S_{\text{inst}}^{x_{\text{inst}}(\cdot)}(x_{\text{inst}}(z), z)|^{2} dz,$$
(A2)

yielding

$$\sup_{x(\cdot)\in B(0,L)} \int_0^L |S_{\text{inst}}^{x_{\text{inst}}(\cdot)}(x(z),z)|^2 dz = \int_0^L |S_{\text{inst}}^{x_{\text{inst}}(\cdot)}(x_{\text{inst}}(z),z)|^2 dz.$$
 (A3)

Equation (A3) means that in the path-integral for  $\varphi_{\text{inst}}^{x_{\text{inst}}(\cdot)}(0, L)$ ,  $x_{\text{inst}}(\cdot)$  is a path along which the amplification is maximum. Now, assume that there is  $A \subset [0, L]$  with  $|A| \equiv \int_0^L \mathbf{1}_{z \in A} dz > 0$  such that for all  $z \in A$ , there is  $x \in \Lambda$  with  $|S_{\text{inst}}^{x_{\text{inst}}(\cdot)}(x, z)|^2 > |S_{\text{inst}}^{x_{\text{inst}}(\cdot)}(x_{\text{inst}}(z), z)|^2$ . It follows immediately that

$$\int_{0}^{L} \sup_{x \in \Lambda} |S_{\text{inst}}^{x_{\text{inst}}(\cdot)}(x, z)|^{2} dz > \int_{0}^{L} |S_{\text{inst}}^{x_{\text{inst}}(\cdot)}(x_{\text{inst}}(z), z)|^{2} dz, \tag{A4}$$

and from Eqs. (A3) and (A4) one should have

$$\int_{0}^{L} \sup_{x \in \Lambda} |S_{\text{inst}}^{x_{\text{inst}}(\cdot)}(x,z)|^{2} dz > \sup_{x(\cdot) \in B(0,L)} \int_{0}^{L} |S_{\text{inst}}^{x_{\text{inst}}(\cdot)}(x(z),z)|^{2} dz, \tag{A5}$$

Thus, there is no such A and since every given realization of  $S_{\text{inst}}^{x_{\text{inst}}(\cdot)}(x,z)$  in Eq. (49) is a continuous function of x and z, one has  $|S_{\text{inst}}^{x_{\text{inst}}(\cdot)}(x,z)|^2 \leq |S_{\text{inst}}^{x_{\text{inst}}(\cdot)}(x,z)|^2$  for all  $0 \leq z \leq L$  and  $x \in \Lambda$ . This proves that for all the realizations of  $S_{\text{inst}}^{x_{\text{inst}}(\cdot)}(x,z)$  in Eq. (49) with  $\mathfrak{s}$  in the fundamental eigenspace of  $M[x_{\text{inst}}(\cdot)]$ ,  $x_{\text{inst}}(\cdot)$  is a ridge path of  $|S_{\text{inst}}^{x_{\text{inst}}(\cdot)}(x,z)|^2$  along which the amplification is maximum.

Assume that there is a  $\mathfrak{s}$  in the fundamental eigenspace of  $M[x_{\text{inst}}(\cdot)]$  and  $y_{\text{inst}}(\cdot) \in B(0,L)$  with  $y_{\text{inst}}(\cdot) \neq x_{\text{inst}}(\cdot)$  such that  $y_{\text{inst}}(\cdot)$  is also a ridge path of  $|S_{\text{inst}}^{x_{\text{inst}}(\cdot)}(x,z)|^2$  along which the amplification is maximum. Then,  $y_{\text{inst}}(\cdot)$  maximizes  $\mu_1[x(\cdot)]$  and  $\mathfrak{s}$  belongs to the fundamental eigenspace of  $M[y_{\text{inst}}(\cdot)]$  (otherwise, the amplification along  $y_{\text{inst}}(\cdot)$  would be less than along  $x_{\text{inst}}(\cdot)$ ). Since  $\mathfrak{s}$  belongs to the fundamental eigenspaces of both  $M[x_{\text{inst}}(\cdot)]$  and  $M[y_{\text{inst}}(\cdot)]$ , their intersection is necessarily non trivial. It shows that the number of ridge paths depends on the relative structure of the fundamental eigenspaces of  $M[x(\cdot)]$  for the different paths maximizing  $\mu_1[x(\cdot)]$ . If the fundamental eigenspaces of  $M[x(\cdot)]$  for all the paths maximizing  $\mu_1[x(\cdot)]$  are essentially disjoint,  $\mathfrak{s}$  cannot belong to more than one fundamental eigenspace and each realization of the instanton has only one ridge path. This is the case considered in the paper. On the other hand, if the fundamental eigenspaces of  $M[x(\cdot)]$  for different paths maximizing  $\mu_1[x(\cdot)]$  have a non trivial intersection, then for all the realizations with  $\mathfrak{s}$  in the intersection, the instanton has more than one ridge path. This case corresponds to multi-filament instantons.

#### Appendix B: Equivalence of the Fourier and convolution representations of $S_{\rm inst}$

In this appendix, we prove the equivalence of the expressions of  $S_{\text{inst}}^{x_{\text{inst}}(\cdot)}(x, z)$  in Eqs. (49) and (51). Permuting the sum and the integral on the right-hand side of Eq. (51) and using the Fourier decomposition (41) for  $C(x - x_{\text{inst}}(z'), z, z')$ , one readily finds that the equation (51) can be rewritten as

$$S_{\text{inst}}^{x_{\text{inst}}(\cdot)}(x,z) = \sum_{\nu=1}^{d_1} c_{\nu} \Omega_{\nu}(x,z),$$
 (B1)

with

$$\Omega_{\nu}(x,z) = \sum_{(n,j)\in\mathcal{I}} \mathfrak{e}_{(n,j)}^{(\nu)} \sqrt{\frac{\sigma_{(n,j)}}{\ell \,\mu_{\text{max}}}} \,\mathrm{e}^{2i\pi nx/\ell} \Phi_{(n,j)}(z), \tag{B2}$$

where  $\mathbf{e}^{(\nu)}$  is a vector defined by its components

$$\mathbf{e}_{(n,j)}^{(\nu)} = \sqrt{\frac{\sigma_{(n,j)}}{\ell \,\mu_{\text{max}}}} \, \int_0^L e^{-2i\pi n x_{\text{inst}}(z')/\ell} \Phi_{(n,j)}(z')^* \phi_{\nu}(z') \, dz'. \tag{B3}$$

Showing that the equation (49) can also be written in the form of Eq. (B1) requires a little more work. From Eqs. (41), (42), and (B3) it can be checked that

$$\left(M[x_{\text{inst}}(\cdot)]\boldsymbol{\mathfrak{e}}^{(\nu)}\right)_{(n,j)} = \sum_{(m,k)\in\mathcal{I}} M_{(n,j)(m,k)}[x_{\text{inst}}(\cdot)]\boldsymbol{\mathfrak{e}}_{(m,k)}^{(\nu)}$$

$$= \sqrt{\frac{\sigma_{(n,j)}}{\ell \,\mu_{\text{max}}}} \int_{0}^{L} e^{-2i\pi n x_{\text{inst}}(z)/\ell} \Phi_{(n,j)}(z)^{*} \langle z|T_{x_{\text{inst}}(\cdot)}|\phi_{\nu}\rangle dz$$

$$= \mu_{\text{max}}\boldsymbol{\mathfrak{e}}_{(n,j)}^{(\nu)}, \tag{B4}$$

and

$$\mathbf{e}^{(\mu)*} \cdot \mathbf{e}^{(\nu)} = \sum_{(n,j)\in\mathcal{I}} \mathbf{e}_{(n,j)}^{(\mu)*} \mathbf{e}_{(n,j)}^{(\nu)} = \frac{1}{\mu_{\text{max}}} \langle \phi_{\mu} | T_{x_{\text{inst}}(\cdot)} | \phi_{\nu} \rangle$$

$$= \langle \phi_{\mu} | \phi_{\nu} \rangle = \delta_{\mu\nu}, \tag{B5}$$

which means that  $\{\mathbf{e}^{(1)}, \dots, \mathbf{e}^{(d_1)}\}$  is an orthonormal basis of the fundamental eigenspace of  $M[x_{\text{inst}}(\cdot)]$  on which  $\mathbf{s}$  can be decomposed. Writing

$$\mathfrak{s}_{(n,j)} = \frac{1}{\sqrt{\mu_{\max}}} \sum_{\nu=1}^{d_1} c_{\nu} \mathfrak{e}_{(n,j)}^{(\nu)} \text{ with } c_{\nu} = \sqrt{\mu_{\max}} \sum_{(n,j) \in \mathcal{I}} \mathfrak{s}_{(n,j)} \mathfrak{e}_{(n,j)}^{(\nu)*}, \tag{B6}$$

on the right-hand side of Eq. (49) and permuting the sums over (n, j) and  $\nu$ , one obtains the same equation (B1), as expected, which proves the equivalence of Eqs. (49) and (51) with  $\mathfrak{s}_{(n,j)}$  and  $c_{\nu}$  related to each other by Eq. (B6).

### Appendix C: Limit of $\eta^{-1} \ln A(\eta, a)$ and $\partial_{\eta} \ln A(\eta, a)$ as $\eta \to +\infty$

In this appendix we derive the two limits in Eq. (59). We will use the convolution representation (51). To make the dependence of  $S_{\rm inst}^{x_{\rm inst}(\cdot)}$  on  $\boldsymbol{c}$  explicit we write  $S_{\rm inst}^{x_{\rm inst}(\cdot)}(x,z) \equiv S_{\rm inst}^{x_{\rm inst}(\cdot)}(x,z,\boldsymbol{c}) = \sqrt{\eta} \, S_{\rm inst}^{x_{\rm inst}(\cdot)}(x,z,\boldsymbol{a})$ , with  $\eta = \sum_{\nu=1}^{d_1} |c_{\nu}|^2$  and  $c_{\nu} = a_{\nu}\sqrt{\eta}$ . Deriving the Feynman-Kac path-integral representation of  $\varphi_{\rm inst}^{x_{\rm inst}(\cdot)}(0,L)$ ,

$$\varphi_{\text{inst}}^{x_{\text{inst}}(\cdot)}(0,L) = \int_{x(\cdot)\in B(0,L)} e^{\int_0^L \left[\frac{im}{2}\dot{x}(\tau)^2 + g\eta |S_{\text{inst}}^{x_{\text{inst}}(\cdot)}(x(\tau),\tau,\boldsymbol{a})|^2\right]d\tau} \mathscr{D}x, \tag{C1}$$

with respect to  $\eta$  for fixed  $\boldsymbol{a}$  and using the fact that  $\int_0^L |S_{\text{inst}}^{x_{\text{inst}}(\cdot)}(x_{\text{inst}}(\tau), \tau, \boldsymbol{a})|^2 d\tau = 1$ , one gets

$$\partial_{\eta}\varphi_{\text{inst}}^{x_{\text{inst}}(\cdot)}(0,L) = g \int_{x(\cdot)\in B(0,L)} \left( \int_{0}^{L} |S_{\text{inst}}^{x_{\text{inst}}(\cdot)}(x(\tau),\tau,\boldsymbol{a})|^{2} d\tau \right)$$

$$\times e^{\int_{0}^{L} \left[\frac{im}{2}\dot{x}(\tau)^{2} + g\eta|S_{\text{inst}}^{x_{\text{inst}}(\cdot)}(x(\tau),\tau,\boldsymbol{a})|^{2}\right] d\tau} \mathcal{D}x$$

$$\sim g \int_{x(\cdot)\in B(0,L)} \left( \int_{0}^{L} |S_{\text{inst}}^{x_{\text{inst}}(\cdot)}(x_{\text{inst}}(\tau),\tau,\boldsymbol{a})|^{2} d\tau \right)$$

$$\times e^{\int_{0}^{L} \left[\frac{im}{2}\dot{x}(\tau)^{2} + g\eta|S_{\text{inst}}^{x_{\text{inst}}(\cdot)}(x(\tau),\tau,\boldsymbol{a})|^{2}\right] d\tau} \mathcal{D}x$$

$$= g \int_{x(\cdot)\in B(0,L)} e^{\int_{0}^{L} \left[\frac{im}{2}\dot{x}(\tau)^{2} + g\eta|S_{\text{inst}}^{x_{\text{inst}}(\cdot)}(x(\tau),\tau,\boldsymbol{a})|^{2}\right] d\tau} \mathcal{D}x$$

$$= g \varphi_{\text{inst}}^{x_{\text{inst}}(\cdot)}(0,L) \qquad (\eta \to +\infty),$$
(C2)

from which it follows that

$$\partial_{\eta} \ln |\varphi_{\text{inst}}^{x_{\text{inst}}(\cdot)}(0,L)|^2 = 2 \operatorname{Re} \left( \frac{\partial_{\eta} \varphi_{\text{inst}}^{x_{\text{inst}}(\cdot)}(0,L)}{\varphi_{\text{inst}}^{x_{\text{inst}}(\cdot)}(0,L)} \right) \sim 2g \qquad (\eta \to +\infty).$$
 (C3)

Thus, for all  $\varepsilon > 0$  there is  $\eta_0(\varepsilon, \boldsymbol{a}) > 0$  such that for every  $\eta \ge \eta_0(\varepsilon, \boldsymbol{a})$ ,

$$2g(1-\varepsilon) \le \partial_{\eta} \ln |\varphi_{\text{inst}}^{x_{\text{inst}}(\cdot)}(0,L)|^2 \le 2g(1+\varepsilon). \tag{C4}$$

Writing  $|\varphi_{\text{inst}}^{x_{\text{inst}}(\cdot)}(0,L)|^2 = A(\eta, \boldsymbol{a}) e^{2g\eta}$  in Eq. (C4), one obtains

$$-2g\varepsilon \le \partial_{\eta} \ln A(\eta, \mathbf{a}) \le 2g\varepsilon, \tag{C5}$$

for every  $\eta \geq \eta_0(\varepsilon, \boldsymbol{a})$ , and since  $\varepsilon$  can be taken arbitrarily small, Eq. (C5) reduces to

$$\lim_{n \to +\infty} \partial_{\eta} \ln A(\eta, \boldsymbol{a}) = 0, \tag{C6}$$

which is the second limit in Eq. (59). To get the first limit, we integrate Eq. (C5) from  $\eta_0(\varepsilon, \boldsymbol{a})$  to any  $\eta > \eta_0(\varepsilon, \boldsymbol{a})$ , which yields

$$-2g\varepsilon\eta + K_{+}(\varepsilon, \boldsymbol{a}) \le \ln A(\eta, \boldsymbol{a}) \le 2g\varepsilon\eta + K_{-}(\varepsilon, \boldsymbol{a}), \tag{C7}$$

with  $K_{\pm}(\varepsilon, \boldsymbol{a}) = \ln A(\eta_0(\varepsilon, \boldsymbol{a}), \boldsymbol{a}) \pm 2g\varepsilon\eta_0(\varepsilon, \boldsymbol{a})$ . Note that  $\ln A(\eta_0(\varepsilon, \boldsymbol{a}), \boldsymbol{a})$  exists, otherwise  $\ln A(\eta, \boldsymbol{a})$  would have a vertical asymptote at  $\eta = \eta_0(\varepsilon, \boldsymbol{a})$ , in contradiction with Eq. (C5). It remains to divide Eq. (C7) by  $\eta$ :

$$-2g\varepsilon - \frac{|K_{+}(\varepsilon, \boldsymbol{a})|}{\eta} \le \frac{1}{\eta} \ln A(\eta, \boldsymbol{a}) \le 2g\varepsilon + \frac{|K_{-}(\varepsilon, \boldsymbol{a})|}{\eta}, \tag{C8}$$

where we have used  $K_{+}(\varepsilon, \boldsymbol{a}) \geq -|K_{+}(\varepsilon, \boldsymbol{a})|$  and  $K_{-}(\varepsilon, \boldsymbol{a}) \leq |K_{-}(\varepsilon, \boldsymbol{a})|$ . Now, for  $\eta$  large enough, namely  $\eta \geq \max[\eta_{0}(\varepsilon, \boldsymbol{a}), \varepsilon^{-1}|K_{+}(\varepsilon, \boldsymbol{a})|, \varepsilon^{-1}|K_{-}(\varepsilon, \boldsymbol{a})|]$ , Eq. (C8) gives

$$-3g\varepsilon \le \frac{1}{\eta} \ln A(\eta, \boldsymbol{a}) \le 3g\varepsilon, \tag{C9}$$

and since  $\varepsilon$  can be taken arbitrarily small, one finally obtains

$$\lim_{\eta \to +\infty} \frac{1}{\eta} \ln A(\eta, \boldsymbol{a}) = 0, \tag{C10}$$

which is the first limit in Eq. (59).

We now prove the relation  $\ln \langle A((2g)^{-1} \ln U, \boldsymbol{a})^{1/2\mu_{\max}g} \rangle_{\boldsymbol{a}} = o(\ln U)$  used in Eq. (60). Making the conjecture that Eq. (C10) holds uniformly with respect to the direction of  $\boldsymbol{a}$  (see the discussion below Eq. (59)), one finds that for all  $\varepsilon > 0$  there is  $\eta_0(\varepsilon) > 0$  independent of  $\boldsymbol{a}$  such that for every  $\eta \geq \eta_0(\varepsilon)$ ,

$$\exp(-\varepsilon\eta) \le A(\eta, \mathbf{a}) \le \exp(\varepsilon\eta),\tag{C11}$$

whence,

$$\exp\left(-\frac{\varepsilon\eta}{2\mu_{\max}g}\right) \le A(\eta, \boldsymbol{a})^{1/2\mu_{\max}g} \le \exp\left(\frac{\varepsilon\eta}{2\mu_{\max}g}\right),\tag{C12}$$

and, averaging over a then taking the logarithm,

$$-\frac{\varepsilon\eta}{2\mu_{\max}g} \le \ln\langle A(\eta, \boldsymbol{a})^{1/2\mu_{\max}g} \rangle_{\boldsymbol{a}} \le \frac{\varepsilon\eta}{2\mu_{\max}g},\tag{C13}$$

for every  $\eta \geq \eta_0(\varepsilon)$ . Since  $\varepsilon$  can be taken arbitrarily small, Eq. (C13) reduces to

$$\lim_{\eta \to +\infty} \frac{1}{\eta} \ln \langle A(\eta, \boldsymbol{a})^{1/2\mu_{\text{max}}g} \rangle_{\boldsymbol{a}} = 0, \tag{C14}$$

which means that  $\ln \langle A(\eta, \boldsymbol{a})^{1/2\mu_{\max}g} \rangle_{\boldsymbol{a}} = o(\eta)$ , as announced.

- [1] Rose H A and DuBois D F 1994 Phys. Rev. Lett. **72** 2883
- [2] Akhmanov S A, D'yakov Yu E and Pavlov L I 1974 Sov. Phys. JETP 39 249
- [3] Asselah A, Dai Pra P, Lebowitz J L and Mounaix Ph 2001 J. Stat. Phys. 104 1299
- [4] Mounaix Ph and Lebowitz J L 2004 J. Phys. A: Math. Gen. 37 5289
- [5] Mounaix Ph, Collet P and Lebowitz J L 2006 Commun. Math. Phys. 264 741 and 2008 Commun. Math. Phys. 280 281

- [6] Rose H A and DuBois D F 1993 Phys. Fluids B 5 590
- [7] Adler J 1981 The Geometry of Random Fields. (New York: Wiley)
- [8] Garnier J 1999 Phys. Plasmas **6** 1601
- [9] Mounaix Ph 2001 Phys. Rev. Lett. 87 085006
- [10] Mounaix Ph and Divol L 2004 Phys. Rev. Lett. 93 185003
- [11] Mounaix Ph and Collet P 2011 J. Stat. Phys. 143 139
- [12] Mounaix Ph, Majumdar S N and Banerjee A 2012 J. Phys. A: Math. Theor. 45 115002
- [13] Mounaix Ph 2015 J. Stat. Phys. 160 561
- [14] Mounaix Ph 2019 Statist. Probab. Lett. 148 164
- [15] Janssen H K 1976 Z. Phys. B 23 377
- [16] DeDominicis C 1976 J. Phys. (Paris) Collog. 1 247
- [17] DeDominicis C and Peliti L 1978 Phys. Rev. B 18 353
- [18] Phythian R 1977 J. Phys. A 10 777
- [19] Jouvet B and Phythian R 1979 Phys. Rev. A 19 1350
- [20] Jensen R V 1981 J. Stat. Phys. 25 183
- [21] Martin P C, Siggia E D and Rose H A 1973 Phys. Rev. A 8 423
- [22] Giles M J 1995 Phys. Fluids **7** 2785
- [23] Falkovich G, Kolokolov I, Lebedev V and Migdal A 1996 Phys. Rev. E 54 4896
- [24] Gurarie V and Migdal A 1996 Phys. Rev. E **54** 4908
- [25] Bouchaud J-Ph and Mézard M 1996 Phys. Rev. E 54 5116
- [26] Courant R and Hilbert D 1989 Methods of Mathematical Physics Vol. 1 Chap. 4 (New York: John Wiley & Sons)
- [27] Adler R J and Taylor J E 2007 Random Fields and Geometry Springer Monographs in Mathematics (New York: Springer)
- [28] Strang G 1968 SIAM J. Numer. Anal. 5 (3) 506
- [29] Kaiser N 1984 Ap. J. (Letters) **284** L9
- [30] Bardeen J M, Bond J R, Kaiser N and Szalay A S 1986 Ap. J. **304** 15
- [31] Molchanov S A 1991 Acta. Appl. Math. 22 139 and references therein