Emergent Spectral Form Factors in Sonic Systems

Michael Winer¹ and Brian Swingle²

¹Joint Quantum Institute, Department of Physics, University of Maryland, College Park, Maryland 20742, USA

²Department of Physics, Brandeis University, Waltham, Massachusetts 02453, USA

March 29, 2025

Abstract

We study the spectral form factor (SFF) for hydrodynamic systems with a sound pole, a large class including any fluid with momentum conservation and energy conservation, or any extended system with spontaneously broken continuous symmetry. We study such systems in a finite volume cavity and find that the logarithm of the hydrodynamic enhancement is closely related to the spectral form factor of a quantum particle moving in the selfsame cavity. Depending upon the dimensionality and nature of the effective single-particle physics, these systems exhibit a range of behaviors including an intricate resonance phenomenon, emergent integrability in the SFF, and anomalously large fluctuations of the SFF.

1 Introduction

The statistics of the energy spectrum is one of the most important diagnostics of quantum chaos [1, 2, 3]. There is strong evidence that ensembles of chaotic systems have the same Hamiltonian spectral statistics as ensembles of Gaussian random matrices, with examples including nuclear systems [4, 5], condensed matter systems [6, 7, 8], and holographic models [9, 10]. A central quantity in spectral statistics in the Spectral Form Factor (SFF). This quantity diagnoses whether energy levels repel as they do in random matrices [6], have independent Poissonian statistics[11], or have some more exotic behavior [12, 13, 14]. The SFF can be written as

$$SFF(T, f) = \overline{|Tr[U(T)f(H)]|^2},$$
(1)

where $U(T) = e^{-iHT}$ is the time evolution operator, f is a filter function (perhaps a Gaussian centered on a specific energy band), and overline denotes a disorder average over an ensemble of Hamiltonians. These Hamiltonians can differ either through microscopic disorder or, as we will see, through the overall shape of a cavity. For a discussion of how different the Hamiltonians must be to constitute "sufficient coverage", see [15, 16, 17, 18, 19]. This disorder average is necessary because while the disorder-averaged SFF has smooth behavior as seen below, the SFF of a single Hamiltonian is highly erratic.

In [20, 21], the authors set forth a hydrodynamic theory of the spectral form factor. This effective theory predicts pure random matrix behavior at late time and computes corrections at earlier times due to slow modes. In particular, approximate symmetries enhance the ramp by an amount exponential in system size, consistent with [12, 22, 23]. This enhancement factor was calculated for simple models of a system with conserved modes and with spontaneous symmetry breaking. These calculations included tree-level effects and diagrammatic corrections not seen in traditional hydrodynamics. [20] dealt exclusively with theories first order in time, and [21] dealt with systems with no spatial extent. However, the problem of hydrodynamic systems with sound poles was left unstudied. In this work, we fill in this gap, pointing out that sound pole effects can lead to phenomena such as exponentially increasing SFFs and spectral form factors with sensitive qualitative dependence on the precise shape of the system.

In the case of 1d hydrodynamics, we find that patterns of interference impart an intricate fractal structure on the graph of the spectral form factor, as seen in figure 5. More generally, for cavities in higher dimensions, one sees an enhancement factor that is qualitatively exponential in the single-particle SFF for a billiard of the same shape as the cavity. This means that spectral hydrodynamics for local disordered systems in integrable cavities such as tori or ellipsoids is qualitatively different than in a Buminovich stadium or concave cavity.

The rest of the paper is organized as follows. In the remainder of the introduction, we briefly review the SFF. In Section 2, we review the hydrodynamic theory of [20] and discuss its application to systems with a sound pole. In Section 3, we treat a one-dimensional system where the SFF exhibits an intricate fractal structure. In Section 4, we move to higher dimensions and discuss the case of a sound pole when the system is confined to an integrable cavity. In Section 5, we discuss the analogous problem in a chaotic cavity. In Section 6, we discuss interaction effects, with the preceeding discussion all at the quadratic level. This is followed by a brief discussion of the results; appendix A also contains a comparison to our prior work on SYK2.

1.1 Review of the form factor

Before proceeding to the derivations of these results, we first review the SFF in more detail. The SFF is closely related to the correlation function of the density of states. Formally, the (filtered) density of states is given by

$$\rho(E,f) \equiv \sum_{n} f(E_n)\delta(E-E_n) = \operatorname{Tr} f(H)\delta(E-H), \qquad (2)$$

where n labels the eigenstate of H with eigenvalue E_n , and its correlation function is

$$C(E,\omega,f) \equiv \mathbb{E}\left[\rho\left(E+\frac{\omega}{2},f\right)\rho\left(E-\frac{\omega}{2},f\right)\right].$$
(3)

We have that

$$SFF(T, f) = \mathbb{E} \left[\operatorname{Tr} f(H) e^{-iHT} \operatorname{Tr} f(H) e^{iHT} \right]$$

= $\int dE d\omega \, e^{-i\omega T} \mathbb{E} \left[\operatorname{Tr} f(H) \delta \left(E + \frac{\omega}{2} - H \right) \operatorname{Tr} f(H) \delta \left(E - \frac{\omega}{2} - H \right) \right]$ (4)
= $\int d\omega \, e^{-i\omega T} \int dE \, C(E, \omega, f).$

The SFF is simply the Fourier transform of the correlation function with respect to ω .

The SFF can be split into two contributions:

$$\operatorname{SFF}(T,f) = \left| \mathbb{E}\operatorname{Tr} f(H) e^{-iHT} \right|^2 + \left(\mathbb{E} \left[\left| \operatorname{Tr} f(H) e^{-iHT} \right|^2 \right] - \left| \mathbb{E}\operatorname{Tr} f(H) e^{-iHT} \right|^2 \right).$$
(5)

The first term, the disconnected part of the SFF, comes solely from the average density of states. It is the absolute value square of the density's Fourier Transform.

It is the second term, the connected part of the SFF, that contains interesting information on the correlation between energy densities. "Random matrix universality" [2, 24] is the principle that an ensemble of quantum chaotic Hamiltonians will generically have the same *connected* SFF as the canonical Gaussian ensembles of random matrix theory [3, 25]. This behavior is illustrated in Fig. 1, which plots the disorder-averaged SFF of the Gaussian unitary ensemble (one of the aforementioned canonical ensembles). The graph shows the three regimes of the random matrix theory SFF:

- The "dip", occurring at early times, comes from the disconnected piece of the SFF (and thus its precise shape is non-universal and depends on the details of f and the thermodynamics of the system). Its downward nature reflects a loss of constructive interference the different terms of $\text{Tr}e^{-iHT}$ acquire different phase factors as T increases.
- The "ramp", occurring at intermediate times, is arguably the most interesting regime. In canonical random matrix ensembles, the ramp follows from the result [3]

$$\mathbb{E}\left[\rho\left(E+\frac{\omega}{2}\right)\rho\left(E-\frac{\omega}{2}\right)\right] - \mathbb{E}\left[\rho\left(E+\frac{\omega}{2}\right)\right]\mathbb{E}\left[\rho\left(E-\frac{\omega}{2}\right)\right] \sim -\frac{1}{\mathfrak{b}\pi^{2}\omega^{2}},\tag{6}$$

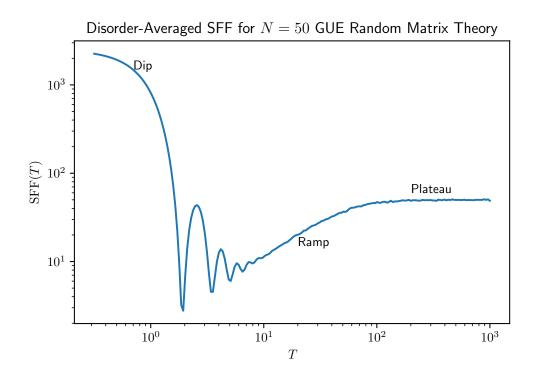


Figure 1: The disorder-averaged SFF for the Gaussian unitary ensemble (GUE). The matrices in this ensemble have dimension N = 50. The SFF was computed numerically by averaging over ten thousand realizations. The three regimes — dip, ramp, plateau — are labeled.

where $\mathfrak{b} = 1, 2, 4$ for the orthogonal, unitary, and symplectic ensembles respectively [3]. The fact that the right hand side is negative is known as level repulsion in quantum chaotic systems [5]. Since the energy levels of a system repel each other, fluctuations in the density of states are suppressed. Long-wavelength (short time) fluctuations are suppressed the most, short-wavelength (long time) fluctuations are suppressed the least. Taking the Fourier transform of equation 6 respect to ω gives a term proportional to T for the connected SFF. Such a linear-in-T ramp is often taken as a defining signature of quantum chaos.

• The "plateau", occurring at late times, is fundamentally a consequence of the discreteness of the spectrum. At times much larger than the inverse level spacing or "Heisenberg time", all off-diagonal terms in the double-trace of the SFF average to zero, meaning that

$$SFF(T,f) \approx \sum_{mn} e^{-i(E_m - E_n)T} f(E_m) f(E_n) \sim \sum_n f(E_n)^2.$$
(7)

For integrable systems, the plateau is reached very quickly with little to no ramp regime [11, 13, 14]. For chaotic systems it isn't reached until a time exponential in system size. Nonetheless, it is the long-term fate of any system without a degenerate spectrum.

This paper will focus on the connected SFF at time scales towards the beginning of the ramp, scaling polynomially in system size instead of exponentially. At this time scale, physical systems do not behave exactly like random matrices, and exciting new phenomena can be observed. The timescale separating these non-universal phenomena from the linear ramp of RMT is known as the Thouless time, see e.g. [26, 27] for recent discussions in the many-body context.

Before we specialize to the case of Hydrodynamics, a word on filter functions f. One common choice of f is $f(E) = e^{-\beta E}$. It is a matter of Fourier analysis to show that this would give a ramp looking like $\int_{E_{\min}}^{E_{\max}} dE e^{-2\beta E} \frac{T}{2\pi}$. This integral would be dominated by the lowest-energy region of the spectrum. Importantly, the region of the spectrum which in thermodynamics corresponds to inverse temperature β is often very heavily suppressed. If we are interested in spectral statistics far from the ground state, we must instead choose an f like $f(E) = e^{-(E-E_0)^2/4\sigma^2}$, which samples around the energy-window of interest.

2 Overview of the Hydrodynamic Spectral Form Factor

Our approach to the problem is to formulate an effective theory of the SFF contour. We do this by comparing two different but related sets of contours and arguing for a relationship between their effective descriptions. We will suppress the time T and filter function f in many of the expressions below.

Case 1: The Schwinger-Keldysh contour (Figure 2), which computes

$$Z_{\rm SK} = \operatorname{tr}(U[A_1]\rho U[A_2]^{\dagger}),\tag{8}$$

where ρ is the initial state and the A_i are backgrounds fields along the forward (A_1) and backward (A_2) legs of the contour. In this case, we have a single trace and an initial state which sets the background value of the energy and other conserved charges.

Case 2: The form factor contour (Figure 3), which computes

$$SFF = tr(f(H)U[A_1]) tr(f(H)U[A_2]^{\dagger}), \qquad (9)$$

where again we allow for different background fields on the forward and backward contours. In this case, we have two traces and no initial state, although we can consider the addition of a filter function f which can be used to select part of the energy spectrum of interest.

It is important to note that the SFF will be an erratic function of time; we must include some implicit averaging, for example, over time or over an ensemble of Hamiltonians, to give a smooth function of time. We can also compute the same ensemble average of the SK contour, but we will here assume that the SK contour computes self-averaging observables that are only weakly affected by the ensemble average. Henceforth, we compare ensemble averaged versions of Case 1 and Case 2. The SK contour (Case 1) computes a generating function that gives access, via derivatives with respect to the background fields, to correlators and response functions. It is typically used as a tool to compute dynamical properties out of equilibrium. For our purposes here, we have in mind the SK contour as a tool to compute the long wavelength hydrodynamic response of the system. As we review below, one can formulate an effective theory using the degrees of freedom on the SK contour which can be used to describe the hydrodynamic response of the system.

The SFF contour (Case 2) computes a generalization of the spectral form factor, with the usual form factor being recovered when the background fields are set to zero on each contour. At late times, our expectation is that the SFF will approach that of an appropriate random matrix, but at early times, especially in a system with slow hydrodynamic modes, one can expect systematic deviations from the random matrix result. We are interested in formulating an effective theory for the SFF contour, analogous to the hydrodynamic effective theory of the SK contour.

In a prior work, we gave a proposal for an effective theory of the SFF contour. We now review that proposal and the arguments in favor of it. The basic observation is that the SK and SFF contours can both be viewed as different ways summing matrix elements of the same unitary operator, $U[A_1] \otimes U[A_2]^*$, defined on two copies of the system. For the SK contour (Case 1), we connect the two copies to each other via a link at the initial time which encodes the initial state and a link at the final time which encodes the single trace. For the SFF contour (Case 2), we connect each copy to itself via a link from the initial time to the final time which encodes the two traces.

Based on this clue, we proposed that an effective theory of the SK contour should also give an effective theory of the SFF contour provided the boundary conditions are modified appropriately. As a reminder, this proposal should be viewed as a statement about the ensemble averaged SK contour and the ensemble averaged SFF contour. For the SK contour, the boundary conditions set the value of the total energy (initial state) and introduce a fine-grained correlation between the final states of the two legs (final trace). For the SFF contour, there is no built in correlation between the fine-grained states of the two legs, but the ensemble average produces such a correlation. The SFF contour also does not have a set value of the total energy (or other conserved quantities), so we must integrate over them.

The final proposal is then as follows. Suppose, for a given total energy E_0 , we have some effective fields $\phi_{1,2}$ which compute Z_{SK} as

$$Z_{\rm SK}[A] = \int \mathcal{D}\phi e^{i\int dt d^d x L_{\rm SK}[\phi, A; E]},\tag{10}$$

where the effective action W_{SK} depends on the background energy E_0 . Then, we can write a similar effective theory to compute the SFF,

$$SFF = \int dE_0 \int \mathcal{D}' \phi e^{i \int dt d^d x L_{SFF}[\phi, A; E_0]},$$
(11)

where

- we now integrate over the total energy E_0 (and other conserved charges),
- we modify the boundary conditions of ϕ to be periodic in time on each contour,
- and we have $L_{\rm SFF} \approx L_{\rm SK}$.

The argument for this final point is that the fast decaying degrees of freedom which have been integrated out to yield L_{SK} are not significantly affected by the change in boundary conditions provided the time duration T is much larger than the lifetime τ_{fast} of any integrated out mode. Performing the same integrating out procedure on the SFF contour thus gives

$$L_{\rm SFF} = L_{\rm SK} + \mathcal{O}(e^{-T/\tau_{\rm fast}}).$$
(12)

In subsection 2.1 we quickly review the closed time path (CTP) formalism which deals with the SK contour. In subsection 2.2 we discuss the doubled periodic time (DPT) effective theory, a cousin of CTP which deals with the SFF contour. Finally in subsection 2.3 we discuss a special modification of the CTP and DPT for systems with oscillatory modes.



Figure 2: The Schwinger-Keldysh contour has a thermal circle of inverse temperature β and forward and backwards time evolution legs.

2.1 Review of CTP Formalism

Hydrodynamics is the program of creating effective field theories (EFTs) for systems based on the principle that long-time and long-range physics is driven primarily by conservation laws and other protected slow modes. One particularly useful formulation is the CTP formalism explained concisely in [28] and in more detail in [29, 30, 31]. Other approaches to fluctuating hydrodyamics can be found in [32, 33, 34, 35].

The CTP formalism lives on the Schwinger-Keldysh contour, pictured in figure 2. Its central object of study is the partition function

$$Z_{\rm SK}[A_1^{\mu}(t,x), A_2^{\mu}(t,x)] = \operatorname{tr}\left(e^{-\beta H} \mathcal{P}e^{i\int dt d^d x A_1^{\mu} j_{1\mu}} \mathcal{P}e^{-i\int dt d^d x A_2^{\mu} j_{2\mu}}\right),\tag{13}$$

where \mathcal{P} is a path ordering on the Schwinger-Keldish contour. The *j* operators are local conserved currents.

For $A_1 = A_2 = 0$, Z_{SK} reduces to thermal partition function at inverse temperature β . Differentiating Z_{SK} with respect to the As generates insertions of the conserved current density j_{μ} along either leg of the Schwinger-Keldysh contour. Thus Z_{SK} is the generating function of all possible contour-ordered correlation functions of current operators. In particular, for systems with a conserved energy, the energy density operator can always be extracted from the hydrodynamic action.

One can write $Z_{\rm SK}$ as

$$Z_{\rm SK}[A_1^{\mu}, A_2^{\mu}] = \int \mathcal{D}\phi_1^i \mathcal{D}\phi_2^i \exp\left(i \int dt d^d x L_{\rm SK}[A_{1\mu}, A_{2\mu}, \phi_1^i, \phi_2^i]\right),\tag{14}$$

for some collection of local fields ϕ s. The fundamental insight of hydrodynamics is that at long times and distances, any massive ϕ s can be integrated out. All that's left over is one ϕ per contour to enforce the conservation law $\partial^{\mu} j_{i\mu} = 0$. Our partition function can be written

$$Z_{\rm SK}[A_1^{\mu}, A_2^{\mu}] = \int \mathcal{D}\phi_1 \mathcal{D}\phi_2 \exp\left(i \int dt d^d x L_{\rm SK}[B_{1\mu}, B_{2\mu}]\right),$$

$$B_{i\mu}(t, x) = \partial_{\mu}\phi_i(t, x) + A_{i\mu}(t, x).$$
(15)

Insertions of the currents are obtained by differentiating $Z_{\rm SK}$ with respect to the background gauge fields $A_{i\mu}$. A single such functional derivative gives a single insertion of the current, and so one presentation of current conservation is the identity $\partial_{\mu} \frac{\delta Z_{\rm SK}}{\delta A_{i\mu}} = 0$.

The effective Lagrangian $L_{\rm SK}$ satisfies a number of constraints. The most important is locality. There are no slow modes besides ϕ , and at long enough distance and time scales integrating out fast modes should yield a local Lagrangian depending on $B_{1,2}$ and their derivatives. There are several additional constraints following from unitarity. They are best expressed in terms of

$$B_{a} = B_{1} - B_{2},$$

$$B_{r} = \frac{B_{1} + B_{2}}{2}.$$
(16)

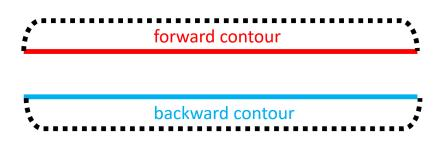


Figure 3: Evaluating the path integral on a forward contour with period T yields tr e^{-iHT} . The backwards contour yields tr e^{iHT} . If we perform a disorder average on this double contour with the same disorder on both contours, we calculate the disorder-averaged SFF. Figure reproduced from [15].

The key constraints, which will not be proven here but are proven in, say, [29], are:

- All terms in L_{SK} have at least one factor of B_a , that is $L_{SK} = 0$ when $B_a = 0$.
- Terms odd (even) in B_a make a real (imaginary) contribution to the action.
- All imaginary contributions to the action are positive imaginary (or zero).
- Any correlator in which the chronologically last variable has *a*-type will evaluate to 0 (known as the last time theorem or LTT).
- A KMS constraint imposing fluctuation-dissipation relations.
- Unless the symmetry is spontaneously broken, all factors of B_r have at least one time derivative. This condition will be lifted in this paper, as we will be considering systems with a spontaneously broken symmetry.

For many applications, including calculating SFFs, one typically sets the external sources A to zero, so the action can be written purely in terms of the derivatives of the ϕ s.

The ϕ s often have a physical interpretation depending on the precise symmetry in question. In the case of time translation, the ϕ s are the physical time corresponding to a given fluid time (and are often denoted σ). In the case of a U(1) internal symmetry, they are local fluid phases. One simple quadratic action which is consistent with the above rules and which describes an energy-conserving system exhibiting diffusive energy transport is (with $\phi_{a,r} \rightarrow \sigma_{a,r}$)

$$L_{\rm SK}^{\rm (diffusion)} = \sigma_a \left(\kappa \beta^{-1} \partial_t^2 \sigma_r - D \kappa \beta^{-1} \nabla^2 \partial_t \sigma_r \right) + i \beta^{-2} \kappa (\nabla \sigma_a)^2.$$
(17)

Here κ and D can all be viewed as functions of the background energy E_0 which is set by the temperature β . Later, it will be convenient to also view the β appearing in (17) as a function of the background energy E_0 .

2.2 Review of the DPT Formalism

We now explain in more detail how our DPT theory [20], which is built from the CTP formalism, can be used to compute SFFs. We focus for concreteness on the diffusive action (17) as an example. The hydro approach to the SFF predicts that the SFF can be obtained by evaluating the following path integral (still with $\phi_{a,r} \rightarrow \sigma_{a,r}$),

$$SFF(T, f) = \int_{\mathcal{C}} \mathcal{D}\sigma_1 \mathcal{D}\sigma_2 f(E_1) f(E_2) e^{i \int dt d^d x L_{SK}(\sigma_1, \sigma_2)}.$$
(18)

Here C represents the SFF contour seen in figure 3. This contour has two disconnected legs each with realtime periodicity T. $\sigma_{1,2}$ represent time reparameterization modes on the two legs of the contour. The contour in equation (18) should be contrasted with the Schwinger-Keldysh contour in figure 2. These contours both have two long legs, but very different boundary conditions. The fact that an action initially written to calculate two-point functions in fluctuating hydrodynamics on the SK contour can—when evaluated with different boundary conditions—calculate the spectral form factor is the surprising result of [20].

The key change is in the boundary conditions of the fields. To see this, we first define

$$\rho = \frac{\partial L_{\rm SK}}{\partial (\partial_t \sigma_a)} = -\kappa \beta^{-1} \partial_t \sigma_r,\tag{19}$$

which can be thought of as the average energy density on the two contours. Consider the spatial- and timezero-modes of ρ and σ_a , ρ_0 and $\sigma_{a,0}$. ρ_0 is nothing but the total energy E_0 while $\sigma_{a,0}$ is the total relative time shift between the two contours. In the SK contour, ρ_0 is set by the initial state, which gives a strongly peaked probability distribution for ρ_0 . Similarly, in the SK contour, $\sigma_{a,0}$ is fixed to be zero since the times on the two contours are fixed to agree in the far future. By contrast, on the SFF contour the overall energy is not constrained by an initial state. The filter functions can select an energy, and they contribute to the path integral as $f(\rho_0)^2$. (Contributions in which the energies on the two contours are substantially different are suppressed.) Similarly, on the SFF contour the overall time shift is not fixed to be zero, so $\sigma_{a,0}$ should now be integrated over. The domain of integration is periodic since time is identified. In this way, the zero modes produce the expected random matrix ramp,

SFF ~
$$\int d\sigma_{a,0} \int dE_0 = T \int dE_0.$$
 (20)

Now we review the calculation in more detail, including both zero- and non-zero-modes. Using the definition of ρ , we can rewrite equation (17)

$$L_{\rm SK}^{\rm (diffusion)} = -\sigma_a \left(\partial_t \rho - D\nabla^2 \rho\right) + i\beta^{-2} \kappa (\nabla \sigma_a)^2.$$
⁽²¹⁾

Since the action is entirely Gaussian, we can evaluate the path integral exactly. We first break into Fourier modes in the spatial directions. The integral becomes

$$\prod_{k} \int \mathcal{D}\epsilon_{k} \mathcal{D}\sigma_{ak} f(E_{1}) f(E_{2}) \exp\left(-i \int dt \sigma_{ak} \partial_{t} \rho_{k} + Dk^{2} \sigma_{ak} \rho_{k} - \beta^{-2} \kappa k^{2} \sigma_{ak}^{2}\right)$$
(22)

For $k \neq 0$, breaking the path integral into time modes gives an infinite product which evalutes [20] to $\frac{1}{1-e^{-Dk^2T}}$ (and there is indeed no explicit κ dependence). For k = 0, we just integrate over the full manifold of possible σ_a s and ρ s to get $\frac{T}{2\pi} \int f^2(E_0) dE_0$, up to an overall factor that depends on the measure. So the full connected SFF for systems with a single diffusive mode is

SFF =
$$\frac{T}{2\pi} \int f^2(E_0) dE_0 \prod_k \frac{1}{1 - e^{-D(E)k^2T}}$$
. (23)

We emphasize again that $D(E_0)$ depends on the background energy E_0 and we are integrating over E_0 .

Let us now suppose we work in the thermodynamic limit and use a Gaussian filter f to select a particular background energy E_0 (up to subextensive fluctuations). In this large-volume limit, the product over non-zero modes can be evaluated by taking the log and then Taylor expanding $\log(1 - e^{-Dk^2T})$. The result is

$$\log \frac{\text{SFF}}{\text{SFF}_{\text{zero-modes}}} \approx V \left(\frac{1}{4\pi DT}\right)^{d/2} \zeta(1+d/2), \tag{24}$$

where $\zeta(s) = \sum_{n=1}^{\infty} \frac{1}{n^s}$ is the famous Riemann zeta function. This approximation breaks down at times near the Thouless time of the system $T = 1/(DL^2)$, where L is the characteristic length. At this point the product over modes in equation (23) can be better approximated as just 1, and the ramp takes on the value one would expect from conventional random matrix theory. The form of (24) agrees with the expression derived in [22] in the limit of large local Hilbert space dimension; the hydro theory predicts (24) just given the diffusive dynamics and it can be used to show that that the leading perturbative correction due to hydrodynamic interactions (non-quadratic terms in $L_{\rm SK}$) is small when the volume is large. That completes our review of the DPT formalism in the context of diffusive dynamics. For a general quadratic hydro theory, the frequencies $\omega = iDk^2$ will be replaced by a more general set of modes $\omega_j(k)$. The parameters specifying this dispersion may also depend on the background energy and the background values of other conserved quantities. The generalized SFF predicted by the DPT formalism is then

$$SFF = \frac{T}{2\pi} \int f^2(E_0) dE_0 \prod_{\text{Slow Modes } \phi_j} \prod_k \frac{1}{1 - e^{i\omega_j(k)T}}.$$
(25)

We again assume for simplicity that f is chosen to select a particular background energy for which the parameters of $\omega_i(k)$ take some particular value. Then in terms of the random matrix form factor,

$$SFF_{GUE} = \frac{T}{2\pi} \int f^2(E) dE,$$
(26)

the ramp is enhanced by a factor of

$$Z_{\text{enhancement}} = \frac{\text{SFF}}{\text{SFF}_{\text{GUE}}} = \prod_{\text{Slow Modes }\phi_j} \prod_k \frac{1}{1 - e^{i\omega_j(k)T}}.$$
(27)

The rest of this paper will focus on the computation the product in (27) for various systems with sound poles.

2.3 DPT Formalism with a Sound Pole

We are finally ready to tackle the problem of sound poles SFF hydrodynamics. To do so, we simple need to specify the frequencies ω_j entering into (27). We use a simple model of sound poles described by the hydro Lagrangian

$$L_{\rm SK}^{\rm (sonic)} = \frac{1}{2}\phi_a \left(\partial_t^2 + \frac{2\Gamma}{c^2}\partial_t^3 - c^2\partial_\mu^2\right)\phi_r + \frac{2i\Gamma}{\beta c^2}\phi_a\partial_t^2\phi_a + \text{higher derivative terms.}$$
(28)

This sort of Lagrangian might arise in a superfluid, where ϕ plays the role of an order parameter. Alternatively this can be taken as a minimal schematic for a system with a more conventional sound pole, such as familiar fluid systems with energy and momentum conservation.

In general this Lagrangian is cubic in frequency, and the equations of motion gives us three solutions for ω . For small k^2 , these solutions are $\omega \approx \pm ck + i\Gamma k^2$, and $\omega \approx i\frac{2\Gamma}{c^2}$. This last mode is fast, and can be ignored in the infrared. Note that the solutions for $i\omega$ are either real or come in complex-conjugate pairs, so the enhancement in (27) is real as it must be.

Ignoring the fast decaying mode, we finally have our formula for the SFF enhancement in the presence of a sound pole,

$$\log Z_{\text{enhancement}} = -\sum_{k^2 \text{ eigenvalue of Laplacian, } \mathfrak{s}=\pm} \log(1 - \exp\{(i\mathfrak{s}ck - \Gamma k^2)T\}).$$
(29)

By Taylor expanding the log on the right, we also have the alternate formula

$$\log Z_{\text{enhancement}} = \sum_{j=1}^{\infty} \sum_{k^2, \mathfrak{s}} \frac{\exp(j(i\mathfrak{s} ck - \Gamma k^2)T)}{j}.$$
(30)

The presence of the complex exponentials in equation (30) leads to qualitatively new behavior not seen in purely diffusive hydro. While systems without sound poles see $Z_{\text{enhancement}}$ decay monotonicly as T increases, in sonic systems we see an intricate interplay between the positive and negative terms in (30).

We will now compute the enhancement in a variety of sonic scenarios. Corrections to the formula (29) arise from higher-derivative terms and non-Gaussian terms not included in $L_{\rm SK}^{\rm (sonic)}$. Corrections can also arise from the finite width of the filter function.

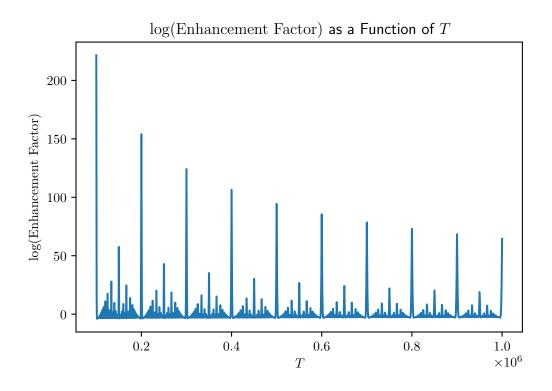


Figure 4: The log of the SFF enhancement factor for a system of length $L = 10^6$ with c = 1, $\Gamma = 1$. The graph cuts off at a lower bound of T = 1,000,000, otherwise the T = 0 divergence would overwhelm the rest of the image.

3 Babylon: The 1D Sound Pole

In this section we will concern ourselves with a very specific problem: the SFF enhancement for a 1D system with periodic boundary conditions. In this case, the ks are just $2\pi n/L$. In order to get our bearings, let's first evaluate equation (29) numerically. For a particular parameter choice, the results are shown in figure 4.

Before we can understand this fascinating picture, we need to discuss the function

$$f(x) = \begin{cases} \frac{1}{n} & \text{if } x = \frac{m}{n} \quad (x \text{ is rational}), \text{ with } m \in \mathbb{Z} \text{ and } n \in \mathbb{N} \text{ coprime} \\ 0 & \text{if } x \text{ is irrational.} \end{cases}$$
(31)

This function is known by many fanciful names including the popcorn function, the raindrop function, the countable cloud function, and, best of all, the Stars over Babylon.

What does this fairytale function have to do the sums in equations (29)? The answer is that there is a huge enhancement whenever the system is in resonance, that is whenever cT/L = m/n. Setting $k = 2\pi q/L$ and imposing the resonance condition, the sum in equation (29) becomes

$$\log Z_{\text{enhancement}} = -2 \sum_{q>0,\mathfrak{s}=\pm} \log \left(1 - \exp\left\{ \left(2\pi i \mathfrak{s} \frac{mq}{n} - \Gamma k^2 \right) T \right\} \right). \tag{32}$$

so every *n*th term in the sum over *q* contributes a term $-\log(1 - \exp(-\Gamma k^2 T))$, which is very close to $-\log 0$ when *k* is small. Since only a 1/n fraction of the modes contribute, and contributions like this swamp out any others, we get a structure like equation (31). A more careful accounting in the next subsection will reveal that the Babylon formula is actually modified to $n^{-3/2}$ from 1/n.

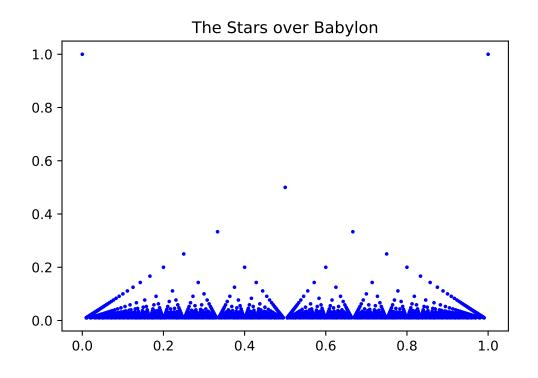


Figure 5: The Stars over Babylon. The Stars over Babylon function in this range corresponds to one period in figure 4.

3.1 Details on the 1D SFF

Not content to observe the Stars over Babylon pattern, let's work out some quantitative details. For instance, how tall should one expect the peaks at full resonance to be? These are the times T satisfying cT/L = m for some integer m. So we have

$$\log Z_{\text{enhancement}}(T = mL/c) = -2\sum_{q \in \mathbb{N}/\{0\}} \log\left(1 - \exp\left(-\Gamma\left(\frac{2\pi q}{L}\right)^2 T\right)\right)$$
(33)

If we replace Γ with D, we see that at these special resonant times, this is also the enhancement factor for normal diffusion. So for times $T \ll L^2/\Gamma$ we can thus use the same methods leading to (24) (namely Taylor expanding the log and approximating the sum over qs with an integral) to get

$$\log Z_{\text{enhancement}} \left(T = \frac{mL}{c} \right) = 2L \left(\frac{1}{4\pi\Gamma T} \right)^{1/2} \zeta(3/2).$$
(34)

For a picture of this envelope versus the actual function, see figure 6. We can also evaluate an envelope for the shorter peaks for n > 1. In these cases it is best to break the sum into sets of n consecutive terms. We can write this exactly as

$$\log Z_{\text{enhancement}}\left(T = \frac{mL}{nc}\right) = -\sum_{q \in \mathbb{N}/\{0\}, \mathfrak{s}=\pm} \sum_{q_2=0}^{n-1} \log \left(1 - \exp\left(-\Gamma\left(\frac{2\pi(nq-q_2)}{L}\right)^2 T + \mathfrak{s}2\pi i q_2/n\right)\right)\right).$$
(35)

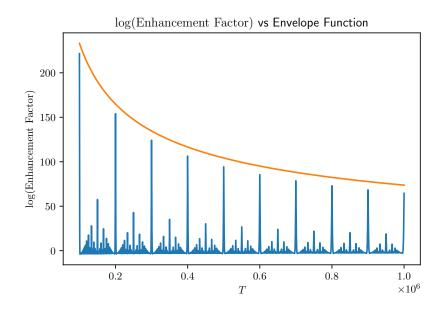


Figure 6: Equation (34) does a good job estimating the envelope for $L = 1,000,000, c = 1, \Gamma = 1$. The source of the discrepancy comes from approximating the sum in equation (33) as an integral. This approximation is valid in the limit $cL \gg \Gamma$ where many terms contribute to the sum.

In the thermodynamic limit $cL \gg \Gamma$ we can treat the Gaussian as constant within each inner sum. We can then use the identity

$$\sum_{q=0}^{n-1} \log(1 - a \exp(2\pi i q/n)) = \log(1 - a^n)$$
(36)

to perform the inner sum. We have

$$\log Z_{\text{enhancement}}\left(T = \frac{mL}{nc}\right) = -\sum_{q \in \mathbb{N}/\{0\}} \sum_{q_2=0}^{n-1} \log\left(1 - \exp\left(-n\Gamma\left(\frac{2\pi nq}{L}\right)^2 T\right)\right).$$
(37)

This is the same sum again but with Γ replaced with $n^3 \Gamma$. This means that we have

$$\log Z_{\text{enhancement}} \left(T = \frac{mL}{nc} \right) = L \frac{1}{n^{3/2}} \left(\frac{1}{4\pi\Gamma T} \right)^{1/2} \zeta(3/2).$$
(38)

This $n^{-3/2}$ is interesting and surprising. Again, in the original Babylon function, there is just an 1/n. We justified this by saying that 1/n of the terms contribute exploding positive contributions to the sum. However, the other n-1 terms can be shown to on average contribute slightly negative suppressing terms. This provides the intuition for the $n^{-3/2}$ in equation (38).

A final word about when these approximations become valid. Based on numerically evaluating equation (29), it seems that the spikes at integers don't become clearly visible until this system size is a thousand relaxation lengths, and the full fractal structure isn't visible until ten thousand. Figures (4) and (6) use a system size of a million. Needless to say, this is quite beyond the realm of any foreseeable exact diagonalization calculation or experimental technology.

3.2 A Fourier Perspective and the Width of the Peaks

The analysis in the above subsection tells us the height of the peaks, but doesn't tell us anything about their breadth or shape. We can extract this information by taking the Taylor expansion of $\log(1-x) = \sum_{i=1}^{\infty} -\frac{1}{i}x^{i}$

$$\log Z_{\text{enhancement}} = 2 \sum_{q>0,\mathfrak{s}=\pm} \sum_{j=1}^{\infty} \frac{1}{j} \exp\left(2\pi i q \mathfrak{s} \frac{cT}{L} j\right) \exp\left(-j \frac{4\pi^2 \Gamma q^2}{L^2} T\right),\tag{39}$$

For each j this is the Fourier series representation of a chain of tight peaks (missing a q = 0 term). The peaks have Gaussian shape, and recur after time $\frac{L}{cj}$. Thus we see that the jth term in this sum corresponds only to the peaks at $T = \frac{mL}{jc}$, or in other words we can identify j with n in the previous section. The total area under the Gaussian from the jth sum is given by the amplitude of the missing q = 0 term

The total area under the Gaussian from the *j*th sum is given by the amplitude of the missing q = 0 term times the period. This is just an amplitude of $\frac{1}{j}$ times a period of $\frac{L}{cj}$ for a total area of $\frac{L}{cj^2}$. Combined with the results of the previous subsection, we know that the width of the Gaussian is something

Combined with the results of the previous subsection, we know that the width of the Gaussian is something like $\#\frac{1}{c}\sqrt{\frac{\Gamma T}{n}}$. This implies that at sufficiently large n, the width of the peaks does become greater than the area between the peaks, which means that the lovely Stars over Babylon structure does not have infinite resolution.

3.3 Star Destroyer

It is also worth wondering how higher derivative-terms and interactions would affect the qualitative result of the Babylon-shaped enhancement factor. In the thermodynamic limit, the higher derivative terms don't substantially affect the pattern. The higher derivative terms only affect larger values of k, which are already suppressed since they have factors of $e^{-\Gamma k^2 T}$.

Interactions, however, can have a more noticeable impact. A full discussion will need to wait until section 6, we will quote the results of that section here. An important point is that while in the CTP formalism the velocity would merely be renormalized by a smooth amount, in DPT the velocity can be renormalized by an amount depending sensitively on frequency. We hypothesize that this irregularity would substantially derange the intricate pattern, likely in favor of a more erratic pattern of spikes.

4 Sound In An Integrable Cavity

We will now make the jump from quadratic hydrodynamics in 1D to something in higher dimensions. Equation (29) depends sensitively on the detailed eigenvalues of the Laplacian in our system. In this section we will examine the case where the Laplacian operator in our cavity has Poissonian spectral statistics. This might occur, for instance, if we are doing hydrodynamics in a torus or an ellipsoid. More generally, Poissonian spectral statistics for the Laplacian is thought to describe the case where the cavity, when viewed as a stadium/billiard, gives rise to integrable dynamics for a particle moving inside the stadium[11]. For this reason, we will call this is the case of an integrable cavity. But it is important to remember that while the emergent dynamics of an individual sound mode may be integrable, our hydrodynamic assumption requires that the full many-body dynamics be chaotic.

For a general hydrodynamic system, equation (29) can be rewritten as

$$Z_{\text{enhancement}} = \prod_{k>0,k^2 \text{ eigenvalue of Laplacian}} \frac{1}{(1 - \exp\{(ick - \Gamma k^2)T\})(1 - \exp\{(-ick - \Gamma k^2)T\})}.$$
 (40)

Using the Poissonian statistics, we can calculate the expected value of this enhancement factor. In any Poissonian system, the density of Laplacian "energy" eigenvalues in the interval $[E_1, E_1 + dE_1]$ is independent of that in region $[E_2, E_2 + dE_2]$ for $E_1 \neq E_2$. This independence implies a similar independence for $k \sim \sqrt{E}$. So we can evaluate the expected value of equation (40) by partitioning the spectrum of k into non-overlapping regions $[k_i, k_i + \delta k]$, finding the expected value of the product over eigenvalues in that region, and then multiplying the results together.

For concreteness, we will treat the values of k as a Poisson process with intensity $\bar{\rho}(k)$. This means that in any given region [k, k + dk] the product is $[(1 - \exp\{(ick - \Gamma k^2)T\})(1 - \exp\{(-ick - \Gamma k^2)T\})]^{-1}$ with

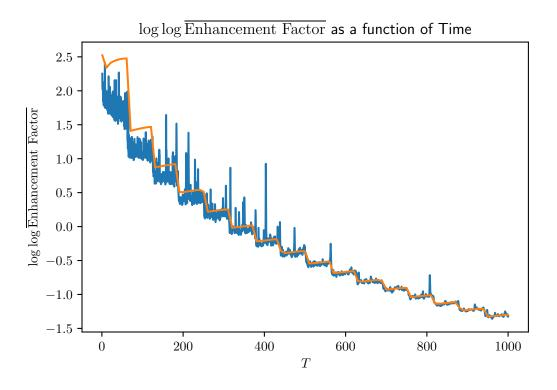


Figure 7: A graph illustrating the agreement of numerical (blue) vs theoretical (orange) predictions for equation (42). We chose $c = 1, \Gamma = 0.1, \bar{\rho}(k) = 1$. Because equation (42) has a divergence at low k we had a cutoff of k = 0.1. This cutoff is responsible for the interesting steplike behavior seen in both functions. The blue line is an average of 1971459 samples.

probability $\bar{\rho}dk$ (eigenvalue present) and 1 with probability $1 - \bar{\rho}dk$ (eigenvalue absent). The expected value is thus

$$1 + \left(\frac{1}{(1 - \exp\{(ick - \Gamma k^2)T\})(1 - \exp\{(-ick - \Gamma k^2)T\})} - 1\right)\bar{\rho}dk.$$
(41)

This means that in expectation we can write

$$\langle Z_{\text{enhancement}} \rangle = \exp\left(\int_0^\infty dk \left(\frac{1}{(1 - \exp\{(ick - \Gamma k^2)T\})(1 - \exp\{(-ick - \Gamma k^2)T\})} - 1\right)\bar{\rho}(k)\right), \quad (42)$$

where the angle brackets represent an average over different cavity configurations.

This formula isn't the result of an expansion, it assumes only a purely Poissonian density for k. Figure 7 shows numerics backing up this prediction. To create figure 7, we used the most Poissonian process possible: independent random numbers. It does not correspond to a Laplacian on any particular cavity shape.

It is worth noting that equation (40) is a product over many terms. As such, depending on context, the mean value might not be a good representation of typical values, for the same reason that log-normal distributions are not well-clustered around their mean. The expected value of the log of the coefficient can be calculated straightforwardly by taking the log of equation (40).

Another caveat is that real billiard systems, even integrable ones, do not have exactly Poissonian spectral statistics. The clearest exhibition of this is in the case of periodic orbits. To explain how this affects the result, consider a torus of dimensions $2\pi \times 4\pi$. The eigenfunctions of the Laplacian are parameterized by a wavevector of the form (n_x, n_y) where n_x is integer valued and n_y can also take half-integer values. For example, one possible Laplacian eigenstate has wavevector $(1, \frac{1}{2})$, which gives $k^2 = \frac{5}{4}$, $k = \frac{\sqrt{5}}{2}$. There is another eigenstate with wavevector (2, 1), which corresponds to $k = \sqrt{5}$. In general, there will be states with

 $k = n \frac{\sqrt{5}}{2}$ for all positive integers n. When we multiply the enhancement factors for all of these states, we get the same intricate pattern seen in figure (4).

We think that this same effect can exist more generally in any cavity in which a classical particle can take a closed periodic path. To show this fact about the eigenvalues of the Laplacian, we imagine that we start a quantum wavepacket moving under a fictitious Hamiltonian $H_{\text{fict}} = -\frac{1}{2m_{\text{fict}}} \nabla^2$ at velocity v around a periodic path of length L. The wavepacket does not have a definite energy, but instead a spread of energies well-centered on $E_{\text{fict}} = \frac{k^2}{2m_{\text{fict}}} = \frac{m_{\text{fict}}v^2}{2}$. If we choose a k very large compared to the inverse system size (well into the semiclassical limit) then all of the energy eigenvalues contributing to this wavepacket are close to E_{fict} .

Because the classical motion is periodic, the wavefunction is going to be approximately periodic in time with period L/v. This means that the wavepacket has overlap with H_{fict} eigenstates with energies that differ by integer multiples of $\frac{2\pi v}{L}$. So there will be values of $k = \sqrt{2m_{\text{fict}}E_{\text{fict}}}$ spaced out, separated by integer multiples of $\frac{2\pi}{L}$. These evenly spaced out modes violate our assumption of Poissonness, and will lead to contributions like in figure (4). These effects rely only on the existence of periodic orbits in the cavity, which are are present in both integrable or chaotic cavities.

It is likely, however that these effects will drown out after a comparatively short time once the wavefunction has time to spread out. For chaotic systems this time is known as the Ehrenfest time, and is on the order of $\frac{\log \frac{\text{Phase Space Volume}}{\lambda^d}}{\lambda}$, where λ is the Lyapunov exponent. For integrable systems the time is given by the same star destroying effects as in subsection (3.3). For a generic integrable system, ω will depend on d commuting quantum numbers. The dependence will be well approximated as linear, but any higher-derivative terms or interactions in the hydro theory will break that perfect interference.

5 Sound in a Chaotic Cavity

In this section we will turn our attention to the case of quadratic hydrodynamic enhancements in a chaotic cavity. As a reminder, the expression for the enhancement from sound poles in a generic cavity is

$$\log Z_{\text{enhancement}} = -\sum_{k^2 \text{ eigenvalue of Laplacian, } \mathfrak{s}=\pm} \log(1 - \exp\{(i\mathfrak{s}ck - \Gamma k^2)T\})$$

$$= \sum_{j=1}^{\infty} \sum_{k^2 \text{ eigenvalue of Laplacian, } \mathfrak{s}=\pm} \frac{1}{j} \exp((i\mathfrak{s}ck - \Gamma k^2)jT)$$
(43)

Let's imagine the shape of the cavity is a Bunimovich stadium. Then the k^2 s become the eigenvalues of a level-repelling chaotic Hamiltonian of the Gaussian Orthogonal Ensemble (GOE) universality class. The ks are stretched eigenvalues, but still exhibit GOE-type level repulsion.

We can view the right hand side of equation (43) as a sum over partition functions with imaginary temperature x associated with the k spectrum,

$$Z(x,f) = \int dk\rho(k)e^{ikx}f(k)$$
(44)

where ρ is the exact density of states and f is a filter function. In particular, we have

$$\log Z_{\text{enhancement}} = \sum_{j=1,\,\mathfrak{s}=\pm}^{\infty} \frac{1}{j} Z \left[j\mathfrak{s} cT, f_j = \exp(-j\Gamma T k^2) \right].$$
(45)

If we fix particular stadium, then we expect that the enhancement factor will be an erratic function of time. To get a smooth result which is calculable, we average over a number of configurations for our stadium (being careful to remain in the GOE universality class) instead of calculating the logarithm of $Z_{\text{enhancement}}$ for a given realization of the stadium. Denoting by W the quantity in equation (45), we have $\log \langle Z_{\text{enhancement}} \rangle = \log \langle e^W \rangle$, which is by definition the sum of the cumulants of W.

Doing a cumulant expansion, we get

$$\log\langle Z_{\text{enhancement}}\rangle = \sum_{\ell} \frac{1}{\ell!} c_{\ell} = \mathbb{E}\left[\sum_{j,\mathfrak{s}} \frac{1}{j} Z(j\mathfrak{s} cT, f_j)\right] + \frac{1}{2} \operatorname{var}\left[\sum_{j,\mathfrak{s}} \frac{1}{j} Z(j\mathfrak{s} cT, f_j)\right] + \dots$$
(46)

For times smaller than the Heisenberg time of the single-particle system, we can safely approximate the cumulant expansion with just the first two terms, knowing all subsequent terms will suppressed by factors of the cavity volume. We will consider these two terms in turn.

The first cumulant is obtained from the average density of states. Our system has some density of states $\rho(k)$ which fluctuates depending on the precise shape of the cavity. Averaging over cavity shapes we get that $\rho(k)$ fluctuates about some $\bar{\rho}(k)$. $\bar{\rho}$ can be calculated in a semiclassical approximation. If the cavity has *d*-dimensional volume *V*, we can expect a density of states

$$\bar{\rho}(k) = \frac{V}{(2\pi)^d} S_{d-1} k^{d-1},\tag{47}$$

where $S_{d-1} = \frac{2\pi^{\frac{d-1}{2}}}{\Gamma(\frac{d-1}{2})}$ is the surface area of a d-1 sphere.

So the expected value of the imaginary-time partition function is

$$\mathbb{E}\left[\frac{1}{j}Z(j\mathfrak{s}cT, f_j = \exp(-j\Gamma Tk^2))\right] = \frac{VS_{d-1}}{(2\pi)^d j} \int_0^\infty dk k^{d-1} \exp(ij\mathfrak{s}cTk) \exp(-j\Gamma Tk^2).$$
(48)

After including the sum over \mathfrak{s} and relabeling $k \to -k$ in the $\mathfrak{s} = -$ term, we have

$$\sum_{\mathfrak{s}} \mathbb{E}\left[\frac{1}{j}Z(j\mathfrak{s}cT, f_j)\right] = \frac{VS_{d-1}}{(2\pi)^d j} \int_{-\infty}^{\infty} dk |k|^{d-1} \exp(ijcTk) \exp\left(-j\Gamma Tk^2\right)$$
(49)

Right away, we notice that the behavior is qualitatively different for even versus odd d. For odd d, we have the Fourier transform of an analytic function, while for even d, there is a non-analyticity at k = 0.

If we evaluate the expression, we get

$$\sum_{\mathfrak{s}} \mathbb{E}\left[\frac{1}{j}Z(j\mathfrak{s}cT, f_j)\right] = \begin{cases} \frac{VS_{d-1}}{(2\pi)^d j} \sqrt{\frac{2\pi}{j\Gamma T}} (jT)^{1-d} \partial_c^{d-1} \exp\left(-j\frac{c^2}{4\Gamma}T\right) & \text{if } d \text{ odd,} \\ \frac{2VS_{d-1}}{(2\pi)^d j} \frac{(d-1)!}{(ijcT)^d} + O(T^{-d-1}) & \text{if } d \text{ even.} \end{cases}$$
(50)

As we see, in odd dimensions this is an exponential decay, while in even dimensions it is a power-law decay. This is related to the fact that sound waves have sharp edges in odd dimensions and soft edges in even dimensions. The terms in (50) can plugged into (46) and the sum over j computed to get

$$\log\langle Z_{\text{enhancement}}\rangle \supset \begin{cases} \frac{VS_{d-1}}{(2\pi)^d} \sqrt{\frac{2\pi}{\Gamma T}} (T)^{1-d} \partial_c^{d-1} \exp\left(-\frac{c^2}{4\Gamma}T\right) & \text{if } d \text{ odd,} \\ \zeta(d+1) \frac{2VS_{d-1}}{(2\pi)^d} \frac{(d-1)!}{(icT)^d} + O(T^{-d-1}) & \text{if } d \text{ even.} \end{cases}$$
(51)

If we stopped here, at the first term in the cumulant expansion, we would be making the approximation $\log \langle Z_{\text{enhancement}} \rangle = \langle \log Z_{\text{enhancement}} \rangle$. By analogy with the glass literature, we refer to $\log \langle Z_{\text{enhancement}} \rangle$ as the annealed average and $\langle \log Z_{\text{enhancement}} \rangle$ as the quenched average. The above approximation is thus analogous to the approximation that quenched equals annealed. Typically, the quenched value of a partition function is the value for a typical realization of disorder, whereas the unquenched or annealed value is dominated by more extreme terms. If one were to take a small number of cavity shapes and evaluate the SFF enhancement coefficients, most of the coefficients would look like equation (51). This is because we have $\log Z_{\text{enhancement}} \sim \rho$ sample by sample, so the quenched average contains only a linear-in- ρ term whereas the annealed average has contributions from higher cumulants. Equation (51) also gives the quenched answer for an integrable system.

Now onto the second cumulant, which is

$$\operatorname{var}\left[\sum_{j,\mathfrak{s}}\frac{1}{j}Z(j\mathfrak{s} cT, f_j)\right] = \sum_{j,j',\mathfrak{s},\mathfrak{s}'}\frac{1}{jj'}\int dkdk' \mathbb{E}(\rho(k)\rho(k'))_{\operatorname{conn}}e^{ijk\mathfrak{s} cT+ij'k'\mathfrak{s}' cT}f_j(k)f_{j'}(k'), \quad (52)$$

where $\mathbb{E}(\rho(k)\rho(k'))_{\text{conn}}$ is the connected pair correlation function. Further progress can be made under the assumption that the connected correlator has only weak dependence on k + k'. In this case, only terms with

j=j' and $\mathfrak{s}=-\mathfrak{s}'$ contribute, giving

$$\operatorname{var}\left[\sum_{j,\mathfrak{s}}\frac{1}{j}Z(j\mathfrak{s} cT, f_j)\right] \approx \frac{1}{j^2}\sum_{j,\mathfrak{s}}\int dkdk' \mathbb{E}(\rho(k)\rho(k'))_{\operatorname{conn}} e^{ij\mathfrak{s}(k-k')cT}f_j(k)f_j(k').$$
(53)

Now, this expression is essentially a sum over single-particle spectral form factors evaluated at the times jcT and with filter function f_j . For each of these we may use the standard GOE result (assuming the single particle SFF is always in the ramp phase) to obtain

$$\operatorname{var}\left[\sum_{j,\mathfrak{s}}\frac{1}{j}Z(j\mathfrak{s} cT, f_j)\right] \approx \sum_{j}\frac{2}{j^2} \int_0^\infty d\bar{k} \left(\frac{jcT}{\pi}\right) \exp\left(-2j\Gamma T\bar{k}^2\right).$$
(54)

The integral is straightforward, and the total variance is thus

$$\operatorname{var}\left[\sum_{j,\mathfrak{s}}\frac{1}{j}Z(j\mathfrak{s}cT,f_j)\right] \approx \sum_{j}\frac{cT}{j\pi}\sqrt{\frac{\pi}{2j\Gamma T}} = \zeta(3/2)\sqrt{\frac{c^2T}{2\pi\Gamma}}.$$
(55)

This answer is earily reminiscent of equation (34). But most interestingly, it is a highly universal contribution to the ramp of a hydrodynamic system with a sound pole. It doesn't depend on any details of the shape of the system, or even its overall size. Just that the sound waves propagating around experience chaotic dynamics.

Equation (55) increases indefinitely, and it is worth knowing when exactly it starts to fail. The answer is that at times on the order of the single-particle Heisenberg time (inverse level spacing of the single-particle system) the second cumulant reaches a plateau, and cumulants after the second stop being negligible. After a few Heisenberg times, there is no longer any residue of the single-particle level repulsion and the enhancement for chaotic billiards should resemble that for integrable billiards. This, in turn, falls to 1 as the various sound modes die down, long before the full many-body Heisenberg time.

In summary, here is a list of important time scales for the connected sound pole SFF in a chaotic cavity:

- Hydrodynamic scattering time of order Γ/c^2 . In odd dimensions, this is the time scale for the connected part of the SFF enhancement factor to decay. Before this time, equation (51) represents the dominant contribution to the SFF enhancement in all numbers of dimensions.
- Single particle Thouless time, on the order of L/c. This is the time scale at which equation (55) becomes a good approximation.
- The single particle Heisenberg scale on the order of $\left(\frac{1}{c}V\Gamma^{-\frac{d-1}{2}}\right)^{\frac{2}{d+1}}$. Equation (55) is dominated by modes with k on the order of $k \sim (\Gamma T)^{-1/2}$. The single particle Heisenberg scale is the time at which T exceeds the density of states in this region. Above this time scale a chaotic billiard should behave like an integrable billiard.
- The lifetime of the slowest sound modes L^2/Γ . This can also be thought of as a many-body Thouless time. After this time the ramp looks like the pure random matrix theory result.
- The many-body Heisenberg time at order e^{S} . This is the time scale at which the SFF of the full many-body system plateaus.

6 Interactions

In this section, we sketch the inclusion of hydrodynamic interactions using a diagrammatic perturbation theory along the lines discussed in [20]. We consider the basic diagrammatic setup and, as an example, evaluate a single diagram. We do not give a comprehensive analysis of interaction effects and we discuss some key open issues at the end of the section.

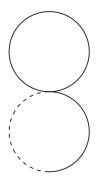


Figure 8: The dashed line represents ϕ_a , the solid line represents ϕ_r .

Let's modify our action in equation (17) to include interactions among the various modes. We now have a Lagrangian that includes a huge number of possible cubic and higher-order interactions. This leads to perturbative corrections to $\log Z_{\text{enhancement}}$. For concreteness, we will choose the Lagrangian

$$L_{\rm SK} = \frac{1}{2} \phi_a \left(\partial_t^2 + \frac{2\Gamma}{c^2} \partial_t^3 - c^2 \partial_\mu^2 \right) \phi_r + \frac{2i\Gamma}{\beta c^2} \phi_a \partial_t^2 \phi_a + \lambda (\partial_\mu \phi_r)^2 \partial_t \phi_r \partial_t \phi_a, \tag{56}$$

though there are other quadratic terms with comparable effects, and the action we wrote isn't even KMS invariant.

We evaluate corrections to $Z_{\text{enhancement}}$ diagrammatically, according to the rules in [20]. The propagators in the CTP formalism are

$$G_{ra}^{CTP}(t,k) = \operatorname{Re} \frac{e^{-\Gamma k^2 t}}{ic|k| - \Gamma k^2} \exp\left(ic|k|t\right) \theta(t),$$

$$G_{rr}^{CTP}(t,k) = \operatorname{Re} \frac{e^{-\Gamma k^2 |t|}}{ic|k| - \Gamma k^2} \exp\left(ic|k||t|\right).$$
(57)

In the DPT formalism, propagators are wrapped around the time circle according to

$$G^{DPT}(t,k) = \sum_{n=-\infty}^{\infty} G^{CTP}(t+nT,k).$$
(58)

Note that the IR divergence for a sound-pole system is much less pronounced than in the case of diffusive hydrodynamics.

With our propagators in hand, it is time to evaluate Feynman diagrams. Since the SFF is a partition function on an unorthodox manifold, the correction to the log of the SFF is given by a sum of bubble diagrams. The leading diagram is given in figure 8. This can be factored to

$$\Delta L = -\lambda \left(\int d^d k_1 k_1^2 G_{rr}^{DPT}(t=0,k_1) \right) \left(\int d^d k_2 \partial_t^2 G_{ra}^{DPT}(t=0,k_2) \right)$$
(59)

The first of the integrals is UV divergent. We will impose a hard cutoff at $k = \Lambda$. In keeping with realistic hydrodynamics, we will chose $\Lambda \ll \frac{c}{\Gamma}$. With this cutoff, the first integral works out to $\frac{S_{d-1}}{d+2} \frac{\Gamma}{c^2} \Lambda^{d+2}$. The

second integral can be evaluated as

$$\int d^{d}k_{2}\partial_{t}^{2}G_{ra}^{DPT}(t=0,k) = \sum_{j=1}^{\infty} \int d^{d}k\partial_{t}^{2}G_{ra}^{CTP}(jT,k) = \operatorname{Re}\sum_{j=1}^{\infty} \int d^{d}k(ic|k| - \Gamma k^{2})e^{-j\Gamma k^{2}T} \exp\left(ijc|k|T\right) = S_{d-1}\operatorname{Re}\sum_{j=1}^{\infty} \int_{0}^{\infty} dk(ick - \Gamma k^{2})|k|^{d-1}e^{-j\Gamma k^{2}T} \exp\left(ijckT\right) = \frac{S_{d-1}}{2}\sum_{j=1}^{\infty} \int_{-\infty}^{\infty} dk(ick - \Gamma k^{2})|k|^{d-1}e^{-j\Gamma k^{2}T} \exp\left(ijckT\right)$$
(60)

Much like equation (50), the integral in equation (60) has long-time behavior if d is even, and a quick decay if d is odd. The integral works out to

$$\int_{-\infty}^{\infty} dk (ick - \Gamma k^2) |k|^{d-1} e^{-j\Gamma k^2 T} \exp\left(ijckT\right) = \begin{cases} \sqrt{\frac{2\pi}{j\Gamma T}} \left(c\frac{1}{(jT)^d} \partial_c^d - \Gamma \frac{1}{(jT)^{d+1}} \partial_c^{d+1}\right) \exp\left(-j\frac{c^2}{4\Gamma}T\right) & \text{if } d \text{ odd} \\ c\frac{(d)!}{(ijcT)^{d+1}} + O(T^{-d-2}) & \text{if } d \text{ even} \end{cases}$$

$$(61)$$

For odd d, the sum in equation (60) is dominated by the j = 1 term, while for even d we extract a value of $c\zeta(d+1)\frac{(d)!}{(icT)^{d+1}} + O(T^{-d-2})$.

Multiplying everything together, we get

$$\Delta(\operatorname{action})/(VT) \approx \begin{cases} -\lambda \frac{S_{d-1}^2}{2(d+2)} \frac{\Gamma}{c^2} \Lambda^{d+2} \sqrt{\frac{2\pi}{\Gamma T}} \left(c \frac{1}{(T)^d} \partial_c^d - \Gamma \frac{1}{(T)^{d+1}} \partial_c^{d+1} \right) \exp\left(-\frac{c^2}{4\Gamma} T\right) & \text{if } d \text{ odd,} \\ -\lambda \frac{S_{d-1}^2}{2(d+2)} \frac{\Gamma}{c} \Lambda^{d+2} \zeta(d+1) \frac{(d)!}{(icT)^{d+1}} & \text{if } d \text{ even.} \end{cases}$$
(62)

This can be interpreted as a renormalization of c in equation (50). More complicated diagrams have less straightforward interpretations, but any individual diagram can be evaluated using these Feynman rules.

There are also more complicated effects with no obvious diagrammatic interpretation. All of the effects in this section are renormalizations to the first cumulant in the exponent. But presumably higher cumulants of the single-particle density of states can also be renormalized by interactions. We do not know how to systematically investigate these effects. For example, in writing equation (59) we are assuming a density of states where the number of Laplacian eigenvalues between k^2 and $(k + \delta k)^2$ is $\frac{V}{(2\pi)^d}S_{d-1}k^{d-1}\delta k$. More realistically, this density would be a fluctuating variable. Would the overlaps between different eigenstates depend on the relative energies and on the density of states? We don't know. The higher-cumulant analogues of the calculation in this section are an open question.

7 Discussion and Conclusion

In this paper, we expanded the theory of the hydrodynamic spectral form factor to the more realistic case of second-order hydrodynamics. This more sophisticated theory and its accompanying sound pole structure allowed a new phenomenon: interference in the emergent hydrodynamic SFF formalism. We discovered a variety of different interference patterns, all connecting intimately with the SFF of a single particle problem in various cavities. The expected spectral form factor depends sensitively on both the dimensionality of the system as well as whether the cavity supports chaotic or integrable billiard dynamics.

This opens the gates for calculations in a wide array of settings, including CFTs (which necessarily have both momentum and energy conservation) and systems with spontaneously broken symmetry. In particular, CFTs on spheres have been shown [36] to have eternal non-decaying hydrodynamic modes. These would lead to strong enhancements in the SFF out to arbitrary times, even into the plateau region.

As our ability to numerically calculate the SFFs of quantum fields theories improves [37], one might look for at least the leading peaks in a numerical spectral form factor. One highly optimistic possibility is that signatures of these results could be found in the original home of Wigner-Dyson statistics: atomic nuclei. These nuclei are hydrodynamic systems with vibrational modes, these modes might have a signature in the spectral form factor.

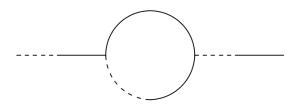


Figure 9: The loop integral in this diagram depends on the second moment of the spectral density.

An important direction for future work is seeing whether this emergent spectral effect can give rise to enhanced 2-point functions in the CTP hydrodynamic theory. Figure (9) shows a diagram which depends on an internal integral over the frequencies of the two legs. If the two-point function of these frequencies is not analytic (as is the case for both integrable and Wigner-Dyson spectral statistics), that leads to a long-time tail (albeit suppressed by a factor of volume).

This work was supported by the Joint Quantum Institute (M.W.) and by the AFOSR under FA9550-19-1-0360 (B.G.S.).

A SYK2 At Finite Temperature

In [13, 14] the authors investigated the many-body SFF in a specific system of free-fermions with random two-body interactions. They find an exponential ramp in the infinite-temperature SFF, in particular with a ramp of the form $SFF \propto N^{\#T}$, where the number depended on the specific model under consideration. This exponential ramp behavior can be argued to come from the same cumulant expansion as equation (55).

In the case of the SYK2 model with no charge/number conservation, we have

$$H = \frac{1}{2}\psi_i M^{ij}\psi_j,\tag{63}$$

where M is an anti-symmetric real matrix. One can show that the eigenvalues of M follow a semicircle law, and obey GUE level repulsion (the reason for this is that even though the matrix is real, the eigenvalues come in pairs $\pm \lambda$, and there is repulsion for both the positive and negative eigenvalues). We can write the full-system SFF at inverse temperature β as

$$\log SFF = \sum_{\lambda>0} 2\operatorname{Re}\log(1 + \exp(-\beta\lambda + iT\lambda)) = \sum_{j\neq0} \frac{(-1)^j}{j} \sum_{\lambda>0} \exp(-\beta j\lambda + ijT\lambda)) = \sum_{j\neq0} \frac{(-1)^j}{j} Z(jT, j\beta)$$
(64)

Note the similarity between this form and equation (43). And while at infinite temperature all terms of the cumulant expansion are needed, we will show that at finite temperature only the first two are important.

For most random matrix ensembles, we can write the probability density as

$$dP(M) = \exp(-N\operatorname{tr} V(M))dM.$$
(65)

In terms of the eigenvalues density $\rho(\lambda) = \frac{1}{N} \sum_{i} \delta(\lambda - \lambda_1)$ and the eigenvalues distribution density as

$$dP(\rho) \propto \exp\left(-\int N^2 V(\lambda)\rho(\lambda)d\lambda + \int N^2\rho(\lambda_1)\rho(\lambda_2)\log|\lambda_1 - \lambda_2|d\lambda_1d\lambda_2 + \int N\rho(\lambda)\log\rho(\lambda)d\lambda\right)\mathcal{D}\rho \quad (66)$$

At large N, this is the quadratic functional

$$dP(\rho) = \exp\left(-\int N^2 V(\lambda)\rho(\lambda)d\lambda + \int N^2\rho(\lambda_1)\rho(\lambda_2)\log|\lambda_1 - \lambda_2|d\lambda_1d\lambda_2\right)\mathcal{D}\rho.$$
(67)

This means that we can analyze quantities related to ρ by linear transformations (including Z(T, f), or the resolvent R) using only the first two cumulants. This breaks down only when ρ gets extremely close to zero. Let us start with $\rho = \bar{\rho}$, the saddle point, and see what temperatures cause trouble.

For instance, the SFF of the SYK2 model can be written

$$SFF = \int dP(\rho) \exp\left(N \int \rho \log(1 + \exp(iT\lambda - \beta\lambda))d\lambda + cc\right)$$
(68)

We can make use of

$$\log(1+e^{ix}) = \sum_{n} \log \frac{x - (2n+1)\pi}{(2n+1)\pi}$$
(69)

This means we can write the SFF as

$$SFF = \int dP(\rho) \exp\left(N \int \rho \sum_{n} \log \frac{x - (2n+1)\pi/(T+i\beta)}{(2n+1)\pi/(T+i\beta)} + \log \frac{x - (2n+1)\pi/(T-i\beta)}{(2n+1)\pi/(T-i\beta)} d\lambda\right)$$
(70)

Combining with the quadratic large N measure in equation (67) we can solve for the new saddle-point value of ρ . We have

$$\delta \rho = \frac{1}{N} \sum_{n} (2n+1) \frac{\beta}{T^2 + \beta^2} \frac{1}{(x - \frac{(2n+1)\pi T}{T^2 + \beta^2})^2 + (2n+1)^2 \pi^2 \frac{\beta^2}{(T^2 + \beta^2)^2}}$$
(71)

In the limit of small β , this is just a train of delta functions of mass $\frac{1}{N}$. The deepest well will be of depth $\frac{T^2+\beta^2}{N\pi^2\beta}$. If this becomes O(1), comparable to ρ_0 , the cumulant expansion breaks down. For any fixed nonzero β this isn't a concern, except at very long times. But if $\beta \sim N^{-1}$, we get the more complicated $N^{\#T}$ behavior.

In the regime where the cumulant expansion works, and where $T \gg \beta$, we can evaluate the first two terms c_1, c_2 in the cumulant expansion. The first is non-universal and dependent on the density of states:

$$c_1 = E \sum_{j \neq 0} \frac{(-1)^j}{j} Z(ijT - j\beta) = \sum_j (-1)^j j \int d\lambda \rho(\lambda) \exp(ijT\lambda - j\beta\lambda)$$
(72)

In the case of the semicircle law, this becomes a sum of Bessel functions.

The next term is

$$c_2 = \operatorname{var}\sum_{j\neq 0} (-1)^j j Z(ijT - j\beta) = \frac{1}{\mathfrak{b}\pi} \sum_{j\neq 0} \frac{1}{j^2} \int d\lambda \exp(-2j\beta\lambda) jT$$
(73)

The sum can be evaluated for any values of the parameters. In the case where $\beta E_{\text{max}} \gg 1$, that sum becomes simple:

$$\operatorname{var}\sum_{j\neq 0} (-1)^{j} j Z(ijT - j\beta) = \frac{1}{\mathfrak{b}\pi} \sum_{j\neq 0} \frac{T}{2\beta j^{2}} = \frac{\pi T}{12\beta}$$
(74)

We can graph $\log(\text{SFF}(T,\beta)) - c_1$ and c_2 as functions of time. We see good alignment in figure 10.

References

- F. Haake, Quantum Signatures of Chaos. Springer Series in Synergetics. Springer Berlin Heidelberg, 2010.
- [2] O. Bohigas, M. J. Giannoni and C. Schmit, Characterization of chaotic quantum spectra and universality of level fluctuation laws, Phys. Rev. Lett. 52 (Jan, 1984) 1–4.
- [3] M. Mehta, Random Matrices. ISSN. Elsevier Science, 2004.
- [4] F. J. Dyson, Statistical theory of the energy levels of complex systems. iii, Journal of Mathematical Physics 3 (1962) 166-175, [https://doi.org/10.1063/1.1703775].

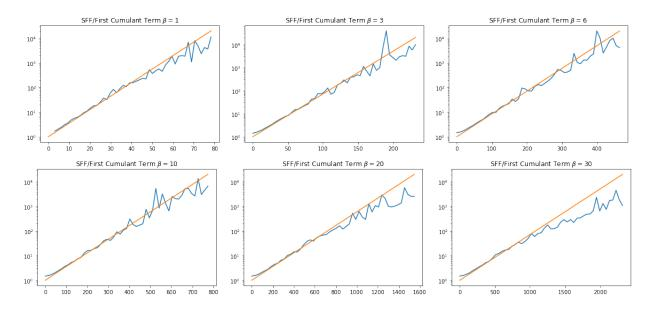


Figure 10: The quantity in blue is a numerical estimate for the SFF divided by the theoretical value from just the first cumulant. The value in orange is the second cumulant term, which seems to explain all the remaining discrepancy. At later times the two curves seem to diverge, suggesting that at sufficiently long times later terms in teh cumulant expansion might be necessary.

- [5] E. Wigner and J. Griffin, Group Theory and Its Application to the Quantum Mechanics of Atomic Spectra. Pure and applied Physics. Academic Press, 1959.
- [6] O. Bohigas and M.-J. Giannoni, Chaotic motion and random matrix theories, in Mathematical and computational methods in nuclear physics, pp. 1–99. Springer, 1984.
- [7] R. Dubertrand and S. Müller, Spectral statistics of chaotic many-body systems, New Journal of Physics 18 (2016) 033009.
- [8] B. Bertini, P. Kos and T. c. v. Prosen, *Exact spectral form factor in a minimal model of many-body quantum chaos, Phys. Rev. Lett.* **121** (Dec, 2018) 264101.
- [9] J. S. Cotler, G. Gur-Ari, M. Hanada, J. Polchinski, P. Saad, S. H. Shenker et al., Black holes and random matrices, Journal of High Energy Physics 2017 (May, 2017).
- [10] P. Saad, S. H. Shenker and D. Stanford, A semiclassical ramp in SYK and in gravity, 1806.06840.
- [11] M. V. Berry and M. Tabor, Level clustering in the regular spectrum, Proceedings of the Royal Society of London. A. Mathematical and Physical Sciences 356 (1977) 375–394.
- [12] D. Roy and T. Prosen, Random matrix spectral form factor in kicked interacting fermionic chains, Physical Review E 102 (Dec, 2020).
- [13] Y. Liao, A. Vikram and V. Galitski, Many-body level statistics of single-particle quantum chaos, Phys. Rev. Lett. 125 (Dec, 2020) 250601.
- [14] M. Winer, S.-K. Jian and B. Swingle, Exponential ramp in the quadratic sachdev-ye-kitaev model, Physical Review Letters 125 (dec, 2020).
- [15] M. Winer and B. Swingle, The loschmidt spectral form factor, Journal of High Energy Physics 2022 (oct, 2022).
- [16] H. A. Weidenmüller, Parametric level correlations in random-matrix models, Journal of Physics: Condensed Matter 17 (may, 2005) S1881–S1887.

- [17] T. Guhr, A. Müller-Groeling and H. A. Weidenmüller, Random-matrix theories in quantum physics: common concepts, Physics Reports 299 (1998) 189–425.
- [18] J. Cotler and K. Jensen, A precision test of averaging in ads/cft, 2022. 10.48550/ARXIV.2205.12968.
- [19] B. D. Simons and B. L. Altshuler, Universal velocity correlations in disordered and chaotic systems, Phys. Rev. Lett. 70 (Jun, 1993) 4063–4066.
- [20] M. Winer and B. Swingle, Hydrodynamic theory of the connected spectral form factor, 2020. 10.48550/ARXIV.2012.01436.
- [21] M. Winer and B. Swingle, Spontaneous symmetry breaking, spectral statistics, and the ramp, Physical Review B 105 (mar, 2022).
- [22] A. J. Friedman, A. Chan, A. De Luca and J. Chalker, Spectral statistics and many-body quantum chaos with conserved charge, Physical Review Letters 123 (Nov, 2019).
- [23] S. Moudgalya, A. Prem, D. A. Huse and A. Chan, Spectral statistics in constrained many-body quantum chaotic systems, 2020.
- [24] A. Altland and M. R. Zirnbauer, Nonstandard symmetry classes in mesoscopic normal-superconducting hybrid structures, Phys. Rev. B 55 (Jan, 1997) 1142–1161.
- [25] T. Tao, Topics in Random Matrix Theory. Graduate studies in mathematics. American Mathematical Society, 2012.
- [26] H. Gharibyan, M. Hanada, S. H. Shenker and M. Tezuka, Onset of random matrix behavior in scrambling systems, Journal of High Energy Physics 2018 (jul, 2018).
- [27] A. Chan, A. D. Luca and J. Chalker, Spectral statistics in spatially extended chaotic quantum many-body systems, Physical Review Letters 121 (aug, 2018).
- [28] H. Liu and P. Glorioso, Lectures on non-equilibrium effective field theories and fluctuating hydrodynamics, PoS TASI2017 (2018) 008, [1805.09331].
- [29] M. Crossley, P. Glorioso and H. Liu, Effective field theory of dissipative fluids, JHEP 09 (2017) 095, [1511.03646].
- [30] P. Glorioso, M. Crossley and H. Liu, Effective field theory of dissipative fluids (ii): classical limit, dynamical kms symmetry and entropy current, Journal of High Energy Physics 2017 (Sep, 2017) 1–44.
- [31] P. Gao, P. Glorioso and H. Liu, Ghostbusters: Unitarity and Causality of Non-equilibrium Effective Field Theories, JHEP 03 (2020) 040, [1803.10778].
- [32] S. Grozdanov and J. Polonyi, Viscosity and dissipative hydrodynamics from effective field theory, Physical Review D 91 (May, 2015).
- [33] P. Kovtun, Lectures on hydrodynamic fluctuations in relativistic theories, Journal of Physics A: Mathematical and Theoretical 45 (Nov, 2012) 473001.
- [34] S. Dubovsky, L. Hui, A. Nicolis and D. T. Son, Effective field theory for hydrodynamics: Thermodynamics, and the derivative expansion, Physical Review D 85 (Apr, 2012).
- [35] S. Endlich, A. Nicolis, R. A. Porto and J. Wang, Dissipation in the effective field theory for hydrodynamics: First-order effects, Physical Review D 88 (Nov, 2013).
- [36] B. Freivogel, J. McGreevy and S. J. Suh, Exactly stable collective oscillations in conformal field theory, Physical Review D 85 (may, 2012).
- [37] L. V. Delacretaz, A. L. Fitzpatrick, E. Katz and M. T. Walters, Thermalization and chaos in a 1+1d qft, 2022. 10.48550/ARXIV.2207.11261.