Realization of an atomic quantum Hall system in four dimensions

Jean-Baptiste Bouhiron, Aurélien Fabre, Qi Liu, Quentin Redon,

Nehal Mittal, Tanish Satoor, Raphael Lopes, and Sylvain Nascimbene^{*}

Laboratoire Kastler Brossel, Collège de France, CNRS, ENS-PSL University,

Sorbonne Université, 11 Place Marcelin Berthelot, 75005 Paris, France

(Dated: May 14, 2024)

Modern condensed matter physics relies on the concept of topology to classify matter, from quantum Hall systems to topological insulators. Engineered systems, benefiting from synthetic dimensions, can potentially give access to novel topological states predicted in dimensions D > 3. We report the realization of an atomic quantum Hall system evolving in four dimensions (4D), with two spatial dimensions and two synthetic ones encoded in the large spin of dysprosium atoms. The non-trivial topology is evidenced by measuring a quantized electromagnetic non-linear response and observing anisotropic hyperedge modes. We also excite non-planar cyclotron motion, contrasting with its circular equivalents in $D \leq 3$. Our work opens to the investigation of strongly-correlated topological liquids in 4D generalizing fractional quantum Hall states.

Topological order plays a central role in the classification of states of matter beyond Landau's paradigm of symmetry breaking. It was originally introduced to explain the Hall conductance of two-dimensional (2D) quantum Hall systems, quantized by the first Chern number [1, 2]. Since then, various forms of topological systems, such as 3D topological insulators [3] and Weyl semimetals [4, 5], have been explored in condensed matter [6]. A larger variety of topological systems have been predicted, and organized in a ten-fold-way classification scheme according to the system symmetries and dimensionality [7]. In particular, higher-dimensional systems, which can be explored in engineered systems with synthetic dimensions [8, 9], can host special classes of topological matter [7], in particular a generalization of the quantum Hall effect in 4D [10–12]. Different protocols have been proposed [13–15] to realize 4D Hall insulators, both for time-reversal invariant systems (classes AI and AII) and in the absence of discrete symmetry (class A). In those systems, the non-trivial topology leads to specific behaviour, such as the quantization of the non-linear response to both electric and magnetic perturbations, characterized by the second Chern number C_2 [11, 14, 16] – a topological invariant also relevant for tensor monopoles in high dimensions [17–20]. The topology of a 4D quantum Hall insulator (class A) also gives rise to anisotropic motion close to a 3D hyperedge of the system, ballistic along a given orientation, and still prohibited along the two remaining directions of the hyperedge [21, 22].

So far, topological properties linked with the 4D Hall effect have been revealed via geometrical charge pump experiments in 2D systems [23, 24]. A truly 4D Hall system has also been realized using electronic circuits – however, no direct evidence of topological quantization has been reported [25]. Here, we engineer an atomic quantum Hall system evolving in 4D, by coupling with light fields two spatial dimensions x and z and two synthetic ones encoded in the electronic spin J = 8 of dysprosium atoms

а atom motion spin J = 8spatial dimensions x, zsynthetic dimensions n.m ω_{z} atom mс \mathbf{b} 10 energy $E [E_r]$ 4 -3 -2 -1 0 1 2 3 À magnetic projection m-10 Δm $M\Delta \mathbf{v}$ Δn $-2k\hat{\mathbf{x}}$ 1 1 $-\overline{12}$.4 0 8 $\overline{12}$ -8 4 -2 $-2k\hat{z}$ $p\left[k\right]$

FIG. 1. Scheme of the 4D atomic system. (A) The atomic motion in the xz plane is coupled to the internal spin J = 8 using two-photon optical transitions along x and z (blue and red arrows, respectively). The spin encodes two synthetic dimensions given by the magnetic projection m and its remainder $n = m \pmod{3}$ of its Euclidian division by 3, leading to a synthetic space of cylindrical geometry [28]. (B) Scheme of the light-induced spin transitions, of first- and second-order along x and z, respectively. They induce correlated spin-orbit dynamics, with distinct hopping along n and m according to the rules given in the table. (C) Dispersion relation plotted as a function of the momentum p, for 6 values of the quasi-momentum q uniformly spanning the Brillouin zone. The ground band is pictured as blue lines.

[8, 26, 27] (Fig. 1A). As a signature of non-trivial topology, we measure a quantized electromagnetic non-linear response and observe anisotropic hyperedge modes. We also probe low-lying excitations, revealing complex cyclotron orbits beyond the planar circular paradigm occurring in lower dimensions $D \leq 3$.

The coupling between motion and spin degrees of free-

^{*} sylvain.nascimbene@lkb.ens.fr

dom is generated by a pair of lasers counter-propagating along x (resp. z) and resonantly driving spin transitions $m \to m + 1$ (resp. $m \to m - 2$), while imparting a momentum kick $-2k\hat{\mathbf{x}}$ (resp. $-2k\hat{\mathbf{z}}$) [29] (Fig. 1B). Here, mis the spin projection along z ($-J \leq m \leq J$, m integer), $k = 2\pi/\lambda$ is the light momentum for a wavelength $\lambda = 626.1$ nm, and we assume a unit reduced Planck constant $\hbar = 1$. The atom dynamics is described by the Hamiltonian

$$H = \frac{Mv^2}{2} - \left(t_x e^{i\phi_x} \frac{J_+}{J} + t_z e^{i\phi_z} \frac{J_-^2}{J^2} + hc\right) + \beta \frac{J_z^2}{J^2}, \quad (1)$$

where **v** is the atom velocity and $\phi_{\alpha} = -2k\alpha$ is the relative phase of the two laser beams involved in each Raman process $\alpha = x, z$. The laser intensities and polarisations control the amplitudes t_{α} and the quadratic Zeeman shift $\beta = -2t_z$ [30].

The laser-induced spin transitions can be interpreted as hopping processes in a two-dimensional synthetic space (m, n) involving the spin projection m and the remainder $n = m \pmod{3}$ of its Euclidian division by 3 (with n = 0, 1, 2) [28]. While the first-order spin coupling J_+ acts on these two dimensions in a similar manner (hopping $\Delta n^{(x)} = \Delta m^{(x)} = 1$), the second-order coupling J_-^2 induces hoppings $\Delta n^{(z)} = 1$ and $\Delta m^{(z)} = -2$ leading to differential dynamics along m and n. The complex phases ϕ_{α} (with $\alpha = x, z$) can be interpreted as Peierls phases upon the hopping of a charged particle on a lattice subjected to a magnetic field. Assuming unit charge, we write $\phi_{\alpha} = \int A_{\beta} dr^{\beta} = A_n \Delta n^{(\alpha)} + A_m \Delta m^{(\alpha)}$, leading to the explicit expression for the vector potential

$$\mathbf{A} = \frac{1}{3} (0, 0, 2\phi_x + \phi_z, \phi_x - \phi_z)_{x, z, n, m}.$$
 (2)

The magnetic field is then defined by the anti-symmetric tensor $B_{\alpha\beta} = \partial_{\alpha}A_{\beta} - \partial_{\beta}A_{\alpha}$, as

$$\mathbf{B} = \frac{2k}{3} \begin{pmatrix} 0 & 0 & -2 & -1 \\ 0 & 0 & -1 & 1 \\ 2 & 1 & 0 & 0 \\ 1 & -1 & 0 & 0 \end{pmatrix}.$$
 (3)

Similarly to the 2D quantum Hall effect, this magnetic field gives rise to an energy separation between quasiflat magnetic Bloch bands. Within each band, motion becomes effectively two-dimensional, with the guiding center coordinate along n canonically conjugated to the position along $\hat{\boldsymbol{\nu}} = (2\hat{\mathbf{x}} + \hat{\mathbf{z}})/\sqrt{5}$, while m is conjugated to the projection on $\hat{\boldsymbol{\mu}} = (\hat{\mathbf{x}} - \hat{\mathbf{z}})/\sqrt{2}$. The energy levels are indexed by the canonical momentum $\mathbf{p} = M\mathbf{v} + 2km\hat{\mathbf{x}} \pmod{\mathbf{K}}$, which is conserved in the absence of external force. Here, the reciprocal lattice vector $\mathbf{K} = 2k(2\hat{\mathbf{x}} + \hat{\mathbf{z}}) \parallel \hat{\boldsymbol{\nu}}$ corresponds to the momentum kick imparted on a non-trivial cycle $m \stackrel{z}{\rightarrow} m + 2 \stackrel{x}{\rightarrow} m + 1 \stackrel{x}{\rightarrow} m$ involving one transition along z and two along x. In the following, we decompose the momentum as $\mathbf{p} = p\hat{\boldsymbol{\xi}} + q\hat{\boldsymbol{\nu}}$, with $\hat{\boldsymbol{\xi}} = (\hat{\mathbf{x}} - 2\hat{\mathbf{z}})/\sqrt{5} \perp \hat{\boldsymbol{\nu}}$, such that the first Brillouin

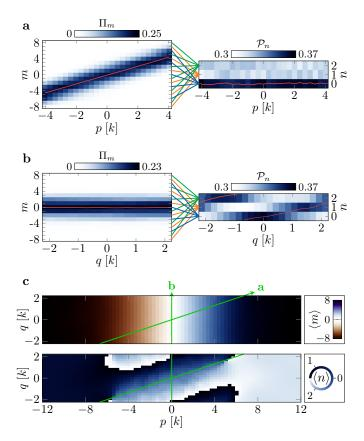


FIG. 2. Hall drift along the synthetic dimensions. (A) Evolution of the measured spin projections Π_m and \mathcal{P}_n as a function of p upon adiabatic driving along $\hat{\mu}$ – the spatial direction conjugated with m. The mean values $\langle m \rangle$ and $\langle n \rangle$ (computed as $\frac{3}{2\pi} \arg \langle e^{i2\pi m/3} \rangle$) are shown as red lines. (B) Same quantities plotted for a driving along $\hat{\nu}$ – the spatial direction conjugated with n. (C) Measurements of the mean values $\langle m \rangle$ and $\langle n \rangle$ in the Brillouin zone. The green arrows represent the driving directions considered in **A** and **B**.

zone is defined for |q| < K/2 and arbitrary p. The energy levels of the Hamiltonian (1) organize in Bloch bands shown in Fig.1d. We focus here on the ground band, which is quasi-flat in the bulk mode region $|p| \leq 7k$ [30].

Our experiments use ultracold dilute samples of \simeq $3.0(3) \times 10^4$ atoms of 162 Dy, prepared in an optical dipole trap at a temperature T = 260(10) nK. The atoms are subjected to a magnetic field B = 221(1) mG along z, and initially spin-polarized in the magnetic sublevel m = -J. We adiabatically ramp up the laser intensities to generate the spin couplings described in (1) with $t_x = 5.69(6) E_{\rm rec}$ and $t_z = 5.1(1) E_{\rm rec}$, where $E_{\rm rec} = k^2/(2M)$ is the recoil energy. Starting in the m = -J edge mode region with p < 7k, we prepare arbitrary momentum states of the ground energy band by applying a weak force on a typical 1 ms timescale [30]. At the end of the experiments, we probe the velocity distribution by imaging the atomic sample after free expansion in the presence of a magnetic field gradient, such that the different m states are spatially separated.

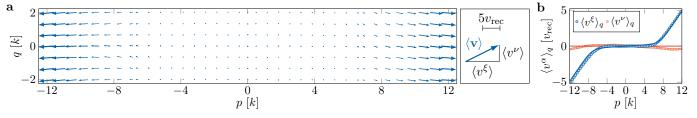


FIG. 3. Frustration of motion in the bulk and anisotropic ballistic edge modes. (A) Evolution of the mean velocity $\langle \mathbf{v} \rangle$ versus momentum. The arrow is scaled according the mean velocity modulus. (B) Measurements of the *q*-average velocity components versus *p*. The solid lines are the expected variations for the ground band of the Hamiltonian (1).

We first investigate the anomalous Hall drift in spin space upon the application of a weak force in the xzplane. For a force oriented along $\hat{\mu}$ (spatial direction conjugated to m), the spin projection probabilities Π_m reveal a drift of the mean spin projection $\langle m \rangle$, while the mean remainder $\langle n \rangle$ remain approximately constant (Fig. 2a). An opposite behavior is observed when applying a force along $\hat{\nu}$ (direction conjugated to n), with a quasi-linear variation of $\langle n \rangle$ while $\langle m \rangle$ remains constant (Fig. 2b). More generally, in the bulk of the system, where the band dispersion can be neglected, the variation with momentum of the mean values $\langle n \rangle$ and $\langle m \rangle$ can be expressed as an anomalous Hall drift governed by the antisymmetric Berry curvature tensor Ω_{bulk} , as [31, 32]

$$d\langle r^{\alpha} \rangle = \Omega_{\text{bulk}}^{\alpha\beta} dp_{\beta}, \qquad (4)$$

$$\mathbf{\Omega}_{\text{bulk}} = \mathbf{B}^{-1} = \frac{1}{2k} \begin{pmatrix} 0 & 0 & 1 & -2 \\ -1 & -1 & 0 & 0 \\ -1 & 2 & 0 & 0 \end{pmatrix}, \quad (5)$$

where **r** is the position vector and d**p** is the momentum variation due to the external force. We confront this prediction to our measurements of the mean positions $\langle m \rangle$ and $\langle n \rangle$ as a function of **p** (Fig. 2c). In the center of the Brillouin zone $|p| \leq 4k$ (bulk mode region), we fit the measured Hall drift with the linear function (4), yielding $\{\Omega^{nx}, \Omega^{nz}, \Omega^{mx}, \Omega^{mz}\} =$ $\{-1.00(2), -0.98(2), -0.98(2), 1.96(2)\}/(2k)$, consistent with (5). We do not measure any significant spatial drift upon the application of a force in the xz plane, consistent with $\Omega^{xz} = 0$. Similarly, no Hall current along n is measured when applying a force along m (corresponding to a perturbative Zeeman field), compatible with $\Omega^{nm} = 0$ [30].

Further insight on the ground band properties is provided by the mean velocity $\langle \mathbf{v} \rangle$ (Fig. 3), which reveals distinct behaviours between bulk and the edge modes.

In the bulk $|p| \leq 7k$, the mean velocity remains much smaller than the recoil velocity $v_{\text{rec}} = k/M$ (Fig. 3b). Since $\langle \mathbf{v} \rangle = \nabla_{\mathbf{p}} E_0$, it confirms that the ground band energy E_0 is quasi-flat in the bulk (Fig. 1d). This measurement illustrates the frustration of motion induced by the magnetic field, similarly to flat Landau levels in 2D electron gases.

For $p \gtrsim 7k$, the atoms mostly occupy the edge $\mathbf{r}^{\text{edge}} = J\hat{\mathbf{m}}$ of the synthetic dimension m. We measure a non-

zero mean velocity, whose ξ component increases with p, while the ν projection remains small (Fig. 3b). This observation is characteristic of an anisotropic edge mode of a 4D quantum Hall system, which corresponds to a collection of 1D conduction channels oriented along the direction $\mathbf{w}_{\text{motion}}$, with $w^{\alpha}_{\text{motion}} \propto \Omega^{\alpha\beta}_{\text{bulk}} r^{\text{edge}}_{\beta}$, here corresponding to the direction $\hat{\boldsymbol{\xi}}$ [21]. Within the edge, the motion in the plane orthogonal to $\mathbf{w}_{\text{motion}}$ remains inhibited, in agreement with the measured ν velocity. A similar behaviour is found on the edge $-J\hat{\mathbf{m}}$, albeit with opposite orientation of velocity.

A hallmark of 4D quantum Hall physics is the peculiar nature of excitations above the ground band, which can be linked to classical cyclotron trajectories. While cyclotron motion in 2D and 3D always corresponds to planar circular orbits, we expect more complex trajectories in 4D, involving two planar rotations occurring at different rates. In our system, each of these two elementary excitations is generated by the Raman coupling along xor z, of corresponding frequencies ω_x and ω_z independently set by the amplitudes t_x and t_z . We excite the atoms by applying a diabatic velocity kick, and measure the subsequent time evolution of the center of mass. We show in Fig. 4a the orbit measured for $\omega_z/\omega_x \simeq 2$, revealing a non-planar trajectory. For this integer frequency ratio, the orbit is almost closed, and is reminiscent of a Lissajous orbit (Fig. 4b). We also studied the case of degenerate frequencies $\omega_z \simeq \omega_x$, which correspond to the coupling amplitudes used for our study of the ground band. In this 'isoclinic' case, we recover a planar cyclotron motion akin to lower-dimensional cyclotron orbits (Fig. 4c,d).

The non-trivial topology of a quantum Hall system manifests in the quantization of its electromagnetic response. While involving the linear Hall conductance in 2D, it requires in 4D considering the non-linear response to both an electric force \mathbf{f} and a magnetic field \mathbf{b} . These two perturbations induce a current

$$j_{\text{non-linear}}^{\alpha} = \frac{\mathcal{C}_2}{4\pi^2} \epsilon^{\alpha\beta\gamma\delta} f_{\delta} b_{\beta\gamma},$$

where $\epsilon^{\alpha\beta\gamma\delta}$ is the 4D Levi-Civita symbol and C_2 is the integer second Chern number [14]. In other words, the magnetic field $b_{\beta\gamma}$ induces a Hall effect in the perpendicular plane.

We first demonstrate the quantization of the non-linear

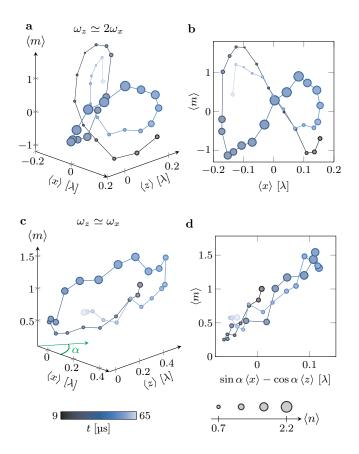


FIG. 4. Cyclotron dynamics. (A) Evolution of the centerof-mass position following a velocity kick, for $\omega_z \simeq 2\omega_x$. The cartesian coordinates correspond to (x, z, m), while *n* is given by the mark size. The mark color indicates the evolution time subsequent to the kick. (B) Projection in the *xm* plane corresponding to a quasi-closed Lissajouss curve. (C) Cyclotron orbit measured for $\omega_z \simeq \omega_x$. The green arrow shows the viewpoint for the planar projection shown in **D**. (**D**) Twodimensional projection revealing the planar nature of the orbit viewed from the side.

response by reconstructing the second Chern number in terms of a non-linear combination of Berry curvatures. For an infinite lattice system, it can be expressed as an integral over the Brillouin zone $C_2 = \int \rho_2 d^4 q / (8\pi^2)$, where $\rho_2 = \frac{1}{8} \epsilon_{\alpha\beta\gamma\delta} \Omega^{\alpha\beta} \Omega^{\gamma\delta}$ is the second Chern character (see Fig. 5a and [30]). Since our system exhibits edges along m, the full band spectrum is gapless (Fig. 1d), preventing a truly topological character for the system as a whole. To recover quantization, we compute from our data the local second Chern marker, which quantifies the non-linear response resolved in m, as [30]

$$C_2(m) = \frac{1}{3} \int_{|p| < p^*} \rho_2(p, q) \Pi_m(p, q) \mathrm{d}p \,\mathrm{d}q,$$

where $p^* = 7k$ is a momentum cutoff delimiting the bulk mode region (Fig. 5b). In the central region $-5 \le m \le 5$, we measure an almost constant marker $C_2(m) = 0.97(6)$, compatible with the second Chern number $C_2 = 1$, demonstrating topological quantization.

In order to directly probe the non-linear response, we implement a magnetic perturbation b_{nm} , expecting the appearance of a Hall effect in the xz plane. For this, we modified the polarization of the laser beam propagating along x, such that the spin transition amplitude becomes [30]

$$J_+ \to J_+ + \mathrm{i}\epsilon \frac{\{J_+, J_z\}}{2},$$

with $\epsilon \simeq 0.1$, leading to a complex phase amplitude $\phi'_x \simeq \epsilon m$. According to (2), this phase corresponds to an additional vector potential $\mathbf{A}' = (0, 0, 2\epsilon m, \epsilon m)/3$, hence the magnetic field component $b_{nm} = -\partial_m A_n = -2\epsilon/3$. We investigate its effect on the xz dynamics subsequent to a kick along x, using laser couplings such that $\omega_x \simeq \omega_z \equiv \omega$ in the absence of magnetic perturbation. The xz dynamics shown in Fig. 5c,d,e are reminiscent of those of a Foucault pendulum, namely a harmonic oscillation at ω , with a slower precession governed by the b_{nm} field. We show in [30] that, in the bulk, the precession rate

$$\omega_{\rm p} = \frac{1}{2} M \omega^2 \rho_2^{\rm bulk} b_{nm} \tag{6}$$

gives access to the second Chern character ρ_2^{bulk} . Our measurements yield $\rho_2^{\text{bulk}} \simeq 0.65(2)/k^2$, close to the theoretical expectation $\rho_2^{\text{bulk}} = \frac{1}{8} \epsilon_{\alpha\beta\gamma\delta} \Omega_{\text{bulk}}^{\alpha\beta} \Omega_{\text{bulk}}^{\gamma\delta} = 3/(4k^2)$ and to the value $0.75(7)/k^2$ computed from the Berry curvature measurements.

Other specific properties of the 4D quantum Hall effect could be addressed in future work, such as the complex edge mode trajectories expected for compact boundaries [32]. Our protocol could also be generalized to engineer other classes of topological systems, such as 5D Weyl semimetals [33] and 6D quantum Hall systems [34, 35].

Furthermore, our work paves a way towards the study of interacting quantum many-body physics in highdimensional topological structures. Interactions between atoms should drive a redistribution of momentum across the ground band, leading to a many-body ground state involving the entire spin manifold. For bosonic atomic gases in the regime of large filling of the ground-band orbitals, we expect the formation of a Bose-condensed superfluid exhibiting quantized vortices [36]. For small fillings, the system should form strongly-correlated liquids generalizing fractional quantum Hall states [11, 37, 38]. A prerequisite to these studies would be to enlarge further the size of the synthetic dimensions, such that localized excitations can be properly defined and manipulated.

ACKNOWLEDGMENTS

We thank B. Estienne and N. Goldman for discussions, and J. Dalibard for insightful comments on the manuscript. Funding: This work is supported by European Union (grant TOPODY 756722 from the European

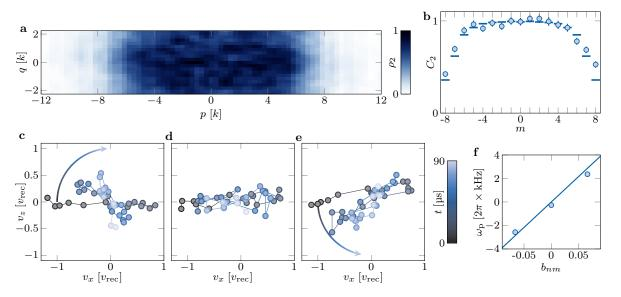


FIG. 5. Topological structure of the ground band. (A) Second Chern character ρ_2 computed from the product of measured Berry curvatures. (B) Local second Chern marker inferred from A. (C), (D), (E) Velocity dynamics in the xz plane for three different values of the magnetic perturbation $b_{nm} = -0.066, 0, 0.066$, respectively. (F) Precession rate ω_p as a function of the b_{nm} field. The solid line is the prediction of (6) for the bulk second Chern character $\rho_2^{\text{bulk}} = 3/(4k^2)$.

Research Council) and Institut Universitaire de France. N.M. acknowledges support from DIM Quantip of région Île de France. Source data, software codes for the figures of the main text and supplementary materials, and other datasets generated and analyzed during the current study are available at https://zenodo.org/records/10606567.

- K. v. Klitzing, G. Dorda, and M. Pepper, New Method for High-Accuracy Determination of the Fine-Structure Constant Based on Quantized Hall Resistance, Phys. Rev. Lett. 45, 494 (1980).
- [2] D. J. Thouless, M. Kohmoto, M. P. Nightingale, and M. den Nijs, Quantized Hall Conductance in a Two-Dimensional Periodic Potential, Phys. Rev. Lett. 49, 405 (1982).
- [3] D. Hsieh, D. Qian, L. Wray, Y. Xia, Y. S. Hor, R. J. Cava, and M. Z. Hasan, A topological Dirac insulator in a quantum spin Hall phase, Nature 452, 970 (2008).
- [4] L. Lu, Z. Wang, D. Ye, L. Ran, L. Fu, J. D. Joannopoulos, and M. Soljačić, Experimental observation of Weyl points, Science **349**, 622 (2015).
- [5] S.-Y. Xu, I. Belopolski, N. Alidoust, M. Neupane, G. Bian, C. Zhang, R. Sankar, G. Chang, Z. Yuan, C.-C. Lee, S.-M. Huang, H. Zheng, J. Ma, D. S. Sanchez, B. Wang, A. Bansil, F. Chou, P. P. Shibayev, H. Lin, S. Jia, and M. Z. Hasan, Discovery of a Weyl fermion semimetal and topological Fermi arcs, Science **349**, 613 (2015).
- [6] A. Bansil, H. Lin, and T. Das, *Colloquium*: Topological band theory, Rev. Mod. Phys. 88, 10.1103/RevMod-Phys.88.021004 (2016).
- [7] S. Ryu, A. P. Schnyder, A. Furusaki, and A. W. W. Ludwig, Topological insulators and superconductors: Tenfold way and dimensional hierarchy, New J. Phys. **12**, 065010 (2010).
- [8] A. Celi, P. Massignan, J. Ruseckas, N. Goldman, I. B. Spielman, G. Juzeliūnas, and M. Lewenstein, Synthetic

Gauge Fields in Synthetic Dimensions, Phys. Rev. Lett. **112**, 043001 (2014).

- [9] T. Ozawa and H. M. Price, Topological quantum matter in synthetic dimensions, Nat. Rev. Phys. 1, 349 (2019).
- [10] J. Fröhlich and B. Pedrini, New applications of the chiral anomaly, in *Mathematical Physics 2000* (World Scientific, 2000) pp. 9–47.
- [11] S.-C. Zhang and J. Hu, A Four-Dimensional Generalization of the Quantum Hall Effect, Science 294, 823 (2001).
- [12] D. Karabali and V. P. Nair, Quantum Hall effect in higher dimensions, Nuclear Physics B 641, 533 (2002).
- [13] Y. E. Kraus, Z. Ringel, and O. Zilberberg, Four-Dimensional Quantum Hall Effect in a Two-Dimensional Quasicrystal, Phys. Rev. Lett. **111**, 226401 (2013).
- [14] H. M. Price, O. Zilberberg, T. Ozawa, I. Carusotto, and N. Goldman, Four-Dimensional Quantum Hall Effect with Ultracold Atoms, Phys. Rev. Lett. 115, 195303 (2015).
- [15] T. Ozawa, H. M. Price, N. Goldman, O. Zilberberg, and I. Carusotto, Synthetic dimensions in integrated photonics: From optical isolation to four-dimensional quantum Hall physics, Phys. Rev. A 93, 043827 (2016).
- [16] X.-L. Qi, T. L. Hughes, and S.-C. Zhang, Topological field theory of time-reversal invariant insulators, Phys. Rev. B 78, 195424 (2008).
- [17] C. N. Yang, Generalization of Dirac's monopole to SU2 gauge fields, J. Math. Phys. 19, 320 (1978).
- [18] S. Sugawa, F. Salces-Carcoba, A. R. Perry, Y. Yue, and I. B. Spielman, Second Chern number of a quantumsimulated non-Abelian Yang monopole, Science 360,

1429 (2018).

- [19] X. Tan, D.-W. Zhang, W. Zheng, X. Yang, S. Song, Z. Han, Y. Dong, Z. Wang, D. Lan, H. Yan, S.-L. Zhu, and Y. Yu, Experimental Observation of Tensor Monopoles with a Superconducting Qudit, Phys. Rev. Lett. **126**, 017702 (2021).
- [20] M. Chen, C. Li, G. Palumbo, Y.-Q. Zhu, N. Goldman, and P. Cappellaro, A synthetic monopole source of Kalb-Ramond field in diamond, Science **375**, 1017 (2022).
- [21] H. Elvang and J. Polchinski, The quantum Hall effect on R4, Comptes Rendus Physique 4, 405 (2003).
- [22] D. Karabali and V. P. Nair, The effective action for edge states in higher-dimensional quantum Hall systems, Nuclear Physics B 679, 427 (2004).
- [23] M. Lohse, C. Schweizer, H. M. Price, O. Zilberberg, and I. Bloch, Exploring 4D quantum Hall physics with a 2D topological charge pump, Nature 553, 55 (2018).
- [24] O. Zilberberg, S. Huang, J. Guglielmon, M. Wang, K. P. Chen, Y. E. Kraus, and M. C. Rechtsman, Photonic topological boundary pumping as a probe of 4D quantum Hall physics, Nature 553, 59 (2018).
- [25] Y. Wang, H. M. Price, B. Zhang, and Y. D. Chong, Circuit implementation of a four-dimensional topological insulator, Nat Commun 11, 2356 (2020).
- [26] M. Mancini, G. Pagano, G. Cappellini, L. Livi, M. Rider, J. Catani, C. Sias, P. Zoller, M. Inguscio, M. Dalmonte, and L. Fallani, Observation of chiral edge states with neutral fermions in synthetic Hall ribbons, Science 349, 1510 (2015).
- [27] B. K. Stuhl, H.-I. Lu, L. M. Aycock, D. Genkina, and I. B. Spielman, Visualizing edge states with an atomic Bose gas in the quantum Hall regime, Science **349**, 1514 (2015).
- [28] A. Fabre, J.-B. Bouhiron, T. Satoor, R. Lopes, and S. Nascimbene, Simulating two-dimensional dynamics within a large-size atomic spin, Phys. Rev. A 105, 013301 (2022).
- [29] Y.-J. Lin, R. L. Compton, K. Jiménez-García, J. V. Porto, and I. B. Spielman, Synthetic magnetic fields for ultracold neutral atoms, Nature 462, 628 (2009).
- [30] See supplementary materials,.
- [31] H. M. Price, O. Zilberberg, T. Ozawa, I. Carusotto, and N. Goldman, Measurement of Chern numbers through center-of-mass responses, Phys. Rev. B 93, 245113 (2016).
- [32] B. Estienne, B. Oblak, and J.-M. Stéphan, Ergodic edge modes in the 4D quantum Hall effect, SciPost Phys. 11, 016 (2021).
- [33] B. Lian and S.-C. Zhang, Five-dimensional generalization of the topological Weyl semimetal, Phys. Rev. B 94, 041105 (2016).
- [34] C. H. Lee, Y. Wang, Y. Chen, and X. Zhang, Electromagnetic response of quantum Hall systems in dimensions five and six and beyond, Phys. Rev. B 98, 094434 (2018).
- [35] I. Petrides, H. M. Price, and O. Zilberberg, Sixdimensional quantum Hall effect and three-dimensional topological pumps, Phys. Rev. B 98, 125431 (2018).
- [36] B. McCanna and H. M. Price, Superfluid vortices in four spatial dimensions, Phys. Rev. Research 3, 023105 (2021).
- [37] C. Nayak, S. H. Simon, A. Stern, M. Freedman, and S. Das Sarma, Non-Abelian anyons and topological quantum computation, Rev. Mod. Phys. 80, 1083 (2008).

- [38] B. A. Bernevig, C.-H. Chern, J.-P. Hu, N. Toumbas, and S.-C. Zhang, Effective Field Theory Description of the Higher Dimensional Quantum Hall Liquid, Annals of Physics **300**, 185 (2002).
- [39] R. Lynch, The quantum phase problem: A critical review, Physics Reports 256, 367 (1995).
- [40] R. B. Laughlin, Quantized Hall conductivity in two dimensions, Phys. Rev. B 23, 5632 (1981).
- [41] R. Bianco and R. Resta, Mapping topological order in coordinate space, Phys. Rev. B 84, 241106 (2011).
- [42] J. Sykes and R. Barnett, Local topological markers in odd dimensions, Phys. Rev. B 103, 155134 (2021).
- [43] T. Chalopin, T. Satoor, A. Evrard, V. Makhalov, J. Dalibard, R. Lopes, and S. Nascimbene, Probing chiral edge dynamics and bulk topology of a synthetic Hall system, Nat. Phys. 16, 1017 (2020).

Supplementary materials for

Realization of an atomic quantum Hall system in four dimensions

Jean-Baptiste Bouhiron, Aurélien Fabre, Qi Liu, Quentin Redon, Nehal Mittal, Tanish Satoor, Raphael Lopes, Sylvain Nascimbene

Correspondence to sylvain.nascimbene@lkb.ens.fr

Laboratoire Kastler Brossel, Collège de France, CNRS, ENS-PSL University, Sorbonne Université, 11 Place Marcelin Berthelot, 75005 Paris, France

Materials and Methods

All error bars are the $1 - \sigma$ statistical uncertainty computed from a bootstrap random sampling of experimental data.

Algebra of light-induced spin transitions

The Raman beams are produced by a laser whose frequency is close to the 626.1 nm optical transition of atomic ¹⁶²Dy (line width $\Gamma \simeq 0.85 \,\mu s^{-1}$). The detuning from resonance $\Delta = -2\pi \times 7.0(1)$ GHz is large enough for incoherent Rayleigh scattering to be negligible on the experiment timescale.

For most experiments except those reported in Fig. 5cf, (those with no magnetic perturbation $b_{nm} = 0$), the x-Raman beams are linearly polarized along $\cos \theta \hat{\mathbf{y}} \pm \sin \theta \hat{\mathbf{z}}$, with $\theta \simeq \alpha \cos(1/\sqrt{3})$ thus cancelling the rank-2 tensor light shift J_z^2 . Denoting $\omega_{\rm Z} + \delta_x$ the frequency difference between both beams, the spin-dependent light shift produced by the x-Raman beams writes, within the rotating wave approximation,

$$V_x = -t_x \left(e^{i(-2kx+\delta_x t)} \frac{J_+}{J} + hc \right),$$

$$t_x = \frac{4\sqrt{2}(2J+3)}{3(J+1)(2J+1)} \frac{3\pi c^2}{2\omega_0^3} \frac{\Gamma}{\Delta} I_x,$$

where I_x is the intensity of each Raman laser beam and ω_0 is the optical resonance frequency. The z-Raman beams are circularly polarized σ_{\pm} , and differ in frequency by $2\omega_Z + \delta_z$, leading to the light shift

$$\begin{aligned} V_z &= -t_z \left(e^{i(-2kz+\delta_z t)} \frac{J_-^2}{J^2} + hc \right) + \beta \frac{J_z^2}{J^2} \\ t_z &= -\frac{J^2}{2(J+1)(2J+1)} \frac{3\pi c^2}{2\omega_0^3} \frac{\Gamma}{\Delta} I_z, \\ \beta &= -2t_z, \end{aligned}$$

where I_z is the intensity of each beam. The timedependency associated to the detunings δ_x and δ_z can be suppressed by considering the system in the reference frame moving at velocity $\mathbf{v}_{\text{frame}} = (\delta_x \hat{\mathbf{x}} + \delta_z \hat{\mathbf{z}})/(2k)$, leading to the static Hamiltonian given by eq. (1). We interpret all our experiments in this moving frame, and use time-dependent frequency detunings $\delta_x(t)$ and $\delta_z(t)$ to exert an inertial force to the atoms, as described in the next section.

The bandstructure of the Hamiltonian (1), shown in Fig. 1C of the main text, is computed using standard techniques, using a finite basis of momentum states with momentum cutoff $p_{\star} = 20\hbar k$. The mean velocity of ground-band momentum states, shown in Fig. 3B, is obtained as the derivative of the ground-band energy $\langle \mathbf{v} \rangle = \partial_{\mathbf{p}} E_0$.

The laser beam waists $w \simeq 40 \,\mu\text{m}$ for each Raman beam give rise to a confinement transverse to the beam propagation axis. We measured confinement frequencies $\omega_x^{\text{trap}} = 2\pi \times 78(3) \,\text{Hz}$ and $\omega_z^{\text{trap}} = 2\pi \times 122(2) \,\text{Hz}$ for atoms polarized in m = -J. The corresponding oscillations periods being much longer than the experiment timescale of 1 ms, we neglect the effect of this confinement in our analysis.

The magnetic perturbation b_{nm} is produced by changing the polarization of one Raman laser propagating along x to a circular polarization σ_{\pm} , leading to a spindependent light shift (written in the moving frame)

$$V'_x = -t'_x \mathrm{e}^{-\mathrm{i}2kx} \frac{J_+ + (\gamma + \mathrm{i}\epsilon) \{J_+, J_z\}/2}{J} + \mathrm{hc} + \beta' \frac{J_z^2}{J^2},$$

where $t'_x = 3t_x/4$, $\beta' = J^2 t'_x/4\sqrt{2}(2J+3)$, $\epsilon = \pm 4\sqrt{2}/3(2J+3)$ and $\gamma = |\epsilon|/\sqrt{8}$. The parameter ϵ is directly linked to the magnetic perturbation

$$b_{nm} = -\frac{2\epsilon}{3} = \mp \frac{8\sqrt{2}}{9(2J+3)} \simeq \mp 0.0661$$

We compensate the decrease of t_x by increasing the intensities of the x-Raman beams by a factor 4/3 compared to the case $b_{nm} = 0$. The parameters β' and γ induce a small deformation of the band structure, without significantly modifying the non-linear transverse response of the system, which is globally topologically protected.

Preparation of arbitrary momentum states

The atomic gas is initially prepared in a crossed optical dipole trap (oscillation frequencies $\omega_x = 2\pi \times 263(5)$ Hz and $\omega_z = 2\pi \times 140(6)$ Hz), at a sub-recoil temperature T = 260(10) nK using standard cooling techniques. The atoms are subjected to a magnetic field B = 221(1) mG along z, producing a linear Zeeman splitting between the magnetic sub-levels m of frequency $\omega_z = 2\pi \times 385(3)$ kHz.

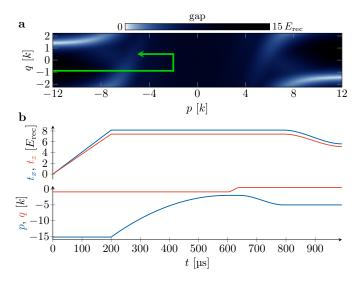


FIG. S1. Momentum state preparation. a. Theoretical variation of the energy gap with momentum, and sketch of the momentum ramp used to prepare an arbitrary state (green arrow). It avoids crossing the lines of small energy gaps (in white) occurring in the edge mode region. b. Time evolution of the light couplings t_x , t_z and momentum components p, q for the adiabatic preparation of a given momentum state.

At this stage, the atoms are fully-polarized in the ground state m = -J.

The preparation of a given momentum state dressed by the Raman lasers proceeds as follows. We switch off the optical dipole trap, and increase the Raman laser intensities to $t_x = 8.2(1) E_{rec}$ and $t_z = 7.4(1) E_{rec}$ in 200 µs. During this process, the Raman lasers are off-resonant, with frequency detunings $\delta_x = -\delta_z/2 = 14.9(2) E_{\rm rec}$ corresponding to momentum components p = -15.5(1) kand $q = -2k/\sqrt{5} \simeq -0.89 k$. For this momentum, the ground state matches the initial spin polarization in m = -J. We then ramp the detunings towards resonance, leading to an inertial force when considering the atoms in the moving frame as discussed above. The preparation of given **p** states is based on momentum trajectories as pictured in Fig. S1a. We first increase the momentum to p = -2k in the bulk mode region, then ramp the quasi-momentum q, followed by a variation of p to the final value. We finally decrease the spin coupling amplitudes to $t_x = 5.69(6) E_{rec}$ and $t_z = 5.1(1) E_{rec}$. This protocol minimizes the crossing of small energy gaps separating the ground and first excited bands in the edge mode region. The duration of detuning ramps, displayed in Fig. S1b, is chosen as a compromise between the adiabaticity requirement and the effect of dipolar relaxation, which leads to heating of the sample and atom loss on a $10 \,\mathrm{ms}$ timescale.

We show in Fig. S2 a comparison between measured and targeted momenta across the Brillouin zone. The small discrepancy between theory and experiment can be attributed to the confinement induced by the Raman lasers and gravity, which provide an additional small con-

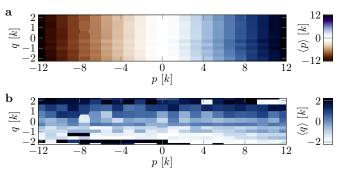


FIG. S2. Momentum projections. Measurement of the mean momentum components $\langle p \rangle$ (a) and $\langle q \rangle$ (b) of a thermal gas as a function of the targeted momentum.




FIG. S3. **Typical absorption image.** Absorption image of an atomic sample of mean momentum $\langle \mathbf{p} \rangle \simeq 0$ and thermal width $\sigma_p = 1.4(1)k$. The sample is split between the 2J + 1 magnetic sub-levels by a magnetic field gradient. For each magnetic projection, the density profile, taken after time-of-flight, provides the velocity distribution in the xz plane.

tribution to the momentum dynamics. This effect does not play a role in our data analysis, as explained in the next section.

Atom imaging and data analysis

At the end of the experimental sequence, the light beams are switched off and the atoms are let to expand for a duration of 2.4 ms before an absorption image is taken. During expansion, a magnetic field gradient is applied, leading to a spatial separation of the different magnetic sub-levels m along z. The measured atom density thus gives access to the velocity distribution $\mathcal{D}_{\mathbf{p}}(m, \mathbf{v})$, resolved in magnetic projection m, for the prepared momentum state \mathbf{p} . An example of an absorption image is shown in Fig. S3.

The thermal momentum width $\sigma_p = 1.4(1)k$ after loading in the ground band ($\sigma_p = 0.9(1)k$ prior to loading) leads to an averaging of the measured spin-resolved velocity distribution around a mean value $\langle \mathbf{p} \rangle$. However, a given momentum state expands on a discrete set of velocities as $M\mathbf{v} = \mathbf{p} - 2km\hat{\mathbf{x}} + \ell\mathbf{K}$, with ℓ integer. Different momentum states thus contribute to separate components of the velocity distribution, which allows us to deconvolve the thermal broadening and reconstruct the velocity distribution for each momentum value. In order to treat all momenta on equal footing, we sum the spin-resolved velocity distributions measured for a dense sample of momenta $\langle \mathbf{p} \rangle$ within the Brillouin zone, before performing the momentum deconvolution. Averaging all

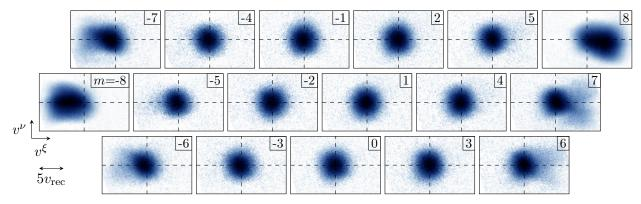


FIG. S4. **Density of states.** Density of states $\mathcal{D}(m, \mathbf{v})$ of the ground band as a function of the magnetic projection m and the velocity \mathbf{v} . Each panel corresponds to a given m component. The density of states is obtained by integrating the spin-resolved velocity distributions over the momentum interval $|p| \leq 12k$. The dashed lines indicate $v^{\xi} = 0$ and $v^{\nu} = 0$. This data is used for the generation of Fig. 2 and 3.

momenta before deconvolution also suppresses the effect of residual forces, such as gravity and laser beam confinement, occurring during the state preparation. The integrated distribution $\mathcal{D}(m, \mathbf{v}) = \int d\mathbf{p} \mathcal{D}_{\mathbf{p}}(m, \mathbf{v})$, plotted in Fig. S4, physically corresponds to the spin-velocity density of states of the ground band.

The spin-resolved velocity distributions $\mathcal{D}_{\mathbf{p}}(m, \mathbf{v})$ give direct access to the spin projection probabilities Π_m and mean velocities $\langle \mathbf{v} \rangle$, plotted in Fig. 2. The mean spin projection is then given by

$$\langle m \rangle \equiv \sum_m \Pi_m m.$$

The mean value of the cyclic variable n is a priori illdefined [39]. However, since we observe a peaked probability distribution in n, we track the dynamics along nfrom the following estimate of the mean position

$$\langle n \rangle \equiv \frac{2}{3\pi} \arg \left\langle \exp\left(\mathrm{i}\frac{2\pi}{3}m\right) \right\rangle.$$

Response to a force along m

The measurement of the bulk Berry curvature presented in the main text relies on the application of a force in the xz plane, leading to a Hall drift along n and m. In order to access the Berry curvature component $\Omega_{nm}^{\text{bulk}}$ we consider a force applied along m, which is equivalent to a perturbative Zeeman field $\hbar \Delta J_z$. This field can be produced by additional detunings of the Raman transitions $\delta_x = -\Delta$ and $\delta_z = 2\Delta$. The gauge transform $U = \exp(i\Delta t J_z)$ suppresses the time-dependency while adding the desired Zeeman field $\hbar \Delta J_z$. As explained earlier, shifts in detuning can also be interpreted as a shift in momentum **p**. A perturbative Zeeman energy is thus equivalent to a variation of momentum within the ground band. Since all momentum states of the ground band are characterized by static spin distributions, we conclude the absence of velocity along n induced by the force along m, hence $\Omega_{nm}^{\text{bulk}} = 0$.

Berry curvature measurements

The second Chern character plotted in Fig. 5a is obtained as a non-linear combination of Berry curvatures. In this section we show that the latter can be expressed in terms of **p**-variations of the measured group velocity $\langle \mathbf{v} \rangle (\mathbf{p})$ (Fig. 3a).

We consider an atom initially prepared in a wavepacket of the ground band, centered on a momentum state **p**. Following Laughlin'argument of a charge pump [40], the Berry curvature $\Omega^{\alpha\beta}(\mathbf{p})$ quantifies the linear response in position $\delta \langle r^{\alpha} \rangle$ induced by an adiabatic increase of a gauge field δA_{β} , as

$$\Omega^{\alpha\beta} = -\frac{\delta \langle r^{\alpha} \rangle}{\delta A_{\beta}}$$

An equivalent relation links time-dependent gauge fields to the response in velocity $\delta \langle v^{\alpha} \rangle$, which is directly accessible in our experiments. More precisely, considering gauge field variations linear in time, as $\delta A_{\beta} = \delta \Gamma_{\beta} t$, we

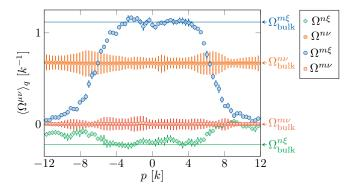


FIG. S5. **Berry curvature.** Berry curvature components $\Omega^{\alpha\beta}$ computed from the measurements of the mean velocity. The measured values are independent on the quasimomentum q within error bars, and we show the q-averaged value $\langle \Omega^{\alpha\beta} \rangle_q$ as a function of the momentum p. The solid line are the components of the bulk Berry curvature Ω_{bulk} given by (5).

express the Berry curvature as

$$\Omega^{\alpha\beta} = -\frac{\delta \langle v^{\alpha} \rangle}{\delta \Gamma_{\beta}}.$$
 (S1)

We now focus on gauge field variations along the synthetic dimensions m and n, which induces velocities along spatial dimensions x and z. The perturbative gauge fields correspond to additional Peierls phases in the two-photon Raman processes, as

$$\phi_x = -2kx + (\delta\Gamma_n + \delta\Gamma_m)t,$$

$$\phi_z = -2kz + (\delta\Gamma_n - 2\delta\Gamma_m)t.$$

The time dependency can be eliminated by considering the atom in a reference frame moving at velocity

$$\delta \mathbf{u} = \frac{\delta \Gamma_n(\hat{\mathbf{x}} + \hat{\mathbf{z}}) + \delta \Gamma_m(\hat{\mathbf{x}} - 2\hat{\mathbf{z}})}{2k}$$
$$= \frac{\delta \Gamma_n}{2\sqrt{5}k} (-\hat{\boldsymbol{\xi}} + 3\hat{\boldsymbol{\nu}}) + \frac{\sqrt{5}\delta \Gamma_m}{2k} \hat{\boldsymbol{\xi}}.$$

In that frame, the atom occupies the state of momentum $\mathbf{p} - M\delta \mathbf{u}$ and velocity $\langle \mathbf{v} \rangle (\mathbf{p} - M\delta \mathbf{u})$. Coming back to the original reference frame, the change of mean velocity due to the gauge field variation writes

$$\delta \langle \mathbf{v} \rangle = \langle \mathbf{v} \rangle (\mathbf{p} - M \delta \mathbf{u}) + \delta \mathbf{u}$$

= $\frac{\delta \Gamma_n}{2\sqrt{5}k} \left(-\hat{\boldsymbol{\xi}} + 3\hat{\boldsymbol{\nu}} + M \frac{\partial \langle \mathbf{v} \rangle}{\partial p} - 3M \frac{\partial \langle \mathbf{v} \rangle}{\partial q} \right)$
+ $\frac{\sqrt{5}\delta \Gamma_m}{2k} \left(\hat{\boldsymbol{\xi}} - M \frac{\partial \langle \mathbf{v} \rangle}{\partial p} \right).$ (S2)

This provides a linear relation between velocities along xand m and perturbative gauge fields along m and n, from which the Berry curvature components can be deduced according to (S1). Taking the ξ - and ν -projections of (S2) yields the Berry curvature components

$$\begin{split} \Omega^{\xi n} &= \frac{1}{2\sqrt{5}k} \left(1 - M \frac{\partial \langle v^{\xi} \rangle}{\partial p} + 3M \frac{\partial \langle v^{\xi} \rangle}{\partial q} \right), \\ \Omega^{\nu n} &= \frac{1}{2\sqrt{5}k} \left(-3 - M \frac{\partial \langle v^{\nu} \rangle}{\partial p} + 3M \frac{\partial \langle v^{\nu} \rangle}{\partial q} \right) \\ \Omega^{\xi m} &= \frac{\sqrt{5}}{2k} \left(-1 + M \frac{\partial \langle v^{\xi} \rangle}{\partial p} \right), \\ \Omega^{\nu m} &= \frac{\sqrt{5}}{2k} M \frac{\partial \langle v^{\nu} \rangle}{\partial p}. \end{split}$$

We use these expressions to compute the Berry curvature tensor from the measurements of the mean velocity $\langle \mathbf{v} \rangle (\mathbf{p})$. Our data, shown in Fig. S5, is consistent with the expected Berry curvature Ω_{bulk} in the bulk mode region of the Brillouin zone.

Effective continuous model in the bulk

Derivation of the continuous model

The cyclotron dynamics in the bulk of our system can

be modeled using a simple effective model of a charged particles evolving in 4D and subjected to a magnetic field. In the Hamiltonian (1), we replace spin ladder operators by translation operators along m and n, expressed in terms of momentum operators p_m and p_n as

$$J_{+} = \exp[-i(p_{m} + p_{n})]\sqrt{J(J+1) - m(m+1)}$$

\$\approx (J - m^{2}/2J) \exp[-i(p_{n} + p_{m})],

where we assume $|m| \ll J$, and only kept the lowest order in 1/J. Similarly, we obtain for the second-order spin transition

$$J_{-}^{2} \simeq (J^{2} - m^{2}) \exp[-i(p_{n} - 2p_{m})].$$

The Hamiltonian then writes

$$\begin{split} H &= \frac{Mv^2}{2} - \left(t_x \mathrm{e}^{\mathrm{i}\phi_x} \frac{J_+}{J} + t_z \mathrm{e}^{\mathrm{i}\phi_z} \frac{J_-^2}{J^2} + \mathrm{hc} \right) + \beta \frac{J_z^2}{J^2} \\ &\simeq \frac{p_x^2 + p_z^2}{2M} - \left[t_x \left(1 - \frac{1}{2} \left(\frac{m}{J} \right)^2 \right) \mathrm{e}^{-\mathrm{i}(p_n + p_m - 2kx)} \\ &+ t_z \left(1 - \left(\frac{m}{J} \right)^2 \right) \mathrm{e}^{-\mathrm{i}(p_n - 2p_m - 2kz)} + \mathrm{hc} \right] + \beta \left(\frac{m}{J} \right)^2 . \end{split}$$

Expanding it up to quadratic order in all dynamical variables, we obtain

$$H \simeq \epsilon_0 + H_{\rm kin} + \beta' \left(\frac{m}{J}\right)^2,$$

$$\epsilon_0 = -2t_x - 2t_z,$$

$$H_{\rm kin} = \frac{p_x^2 + p_z^2}{2M} + t_x (p_n + p_m - 2kx)^2 + t_z (p_n - 2p_m - 2kz)^2,$$

$$\beta' = \beta + t_x + 2t_z.$$
(S3)

The energy ϵ_0 is a mere energy shift playing no role in the atom dynamics. Reminding that $\beta = -2t_z$, we are left with a residual Zeeman shift $\beta' = t_x$ that explains the residual positive energy curvature in the bulk of the dispersion relation (Fig. 1d).

Generalized Landau levels

The kinetic energy can be recast as

$$H_{\rm kin} = \frac{1}{2} \left(\frac{1}{M}\right)^{\alpha\beta} (p_{\alpha} - A_{\alpha})(p_{\beta} - A_{\beta}), \qquad (S4)$$

where the vector potential

$$\mathbf{A} = \frac{-2k}{3}(0,0,2x+z,x-z)$$

and its associated magnetic field

$$\mathbf{B} = \frac{2k}{3} \begin{pmatrix} 0 & 0 & -2 & -1 \\ 0 & 0 & -1 & 1 \\ 2 & 1 & 0 & 0 \\ 1 & -1 & 0 & 0 \end{pmatrix}$$

were already introduced in the main text. The inverse mass tensor is given by

$$\frac{1}{\mathbf{M}} = \begin{pmatrix} 1/M & 0 & 0 & 0\\ 0 & 1/M & 0 & 0\\ 0 & 0 & 2t_x + 2t_z & 2t_x - 4t_z\\ 0 & 0 & 2t_x - 4t_z & 2t_x + 8t_z \end{pmatrix}.$$

Considered alone, the kinetic Hamiltonian $H_{\rm kin}$ describes the motion of a charged particle of anisotropic mass and subjected to a magnetic field in 4D. The momenta p_m and p_n are conserved quantities and the x and z motions map to independent harmonic oscillators of frequencies

$$\omega_x = 4\sqrt{E_{\rm rec}t_x}, \quad \omega_z = 4\sqrt{E_{\rm rec}t_z}.$$
 (S5)

The harmonic energy spectrum $E_{n_x,n_z} = \omega_x(n_x + \frac{1}{2}) + \omega_z(n_z + \frac{1}{2})$ corresponds to the direct sum of Landau levels with macroscopic degeneracy indexed by p_m and p_n . For the couplings $t_x = 5.69(6) E_{\rm rec}$ and $t_z = 5.1(1) E_{\rm rec}$ used in our experiments, the expressions (S5) yield $\omega_x = 2\pi \times 30.2(2)$ kHz and $\omega_z = 2\pi \times 28.4(3)$ kHz, close to the frequencies computed from the actual Hamiltonian (1), namely $\omega_x = 2\pi \times 27.4(2)$ kHz and $\omega_z = 2\pi \times 26.5(3)$ kHz.

Band dispersion due to the quadratic Zeeman shift When including the quadratic Zeeman shift $\beta'(m/J)^2$, the momentum p_m is no longer conserved. To retrieve the energy spectrum in a simple manner, we perform a gauge transform of unitary

$$U = \exp\left(\frac{2k}{3}\left[(2x+z)n + (x-z)m\right]\right),\,$$

leading to a new Hamiltonian

$$H = \epsilon_0 + \frac{1}{2M} \left(p_x - \frac{2k}{3} (2n+m) \right)^2 + \frac{1}{2M} \left(p_z - \frac{2k}{3} (n-m) \right)^2 + t_x (p_n + p_m)^2 + t_z (p_n - 2p_m)^2 + \beta' \left(\frac{m}{J} \right)^2.$$
 (S6)

This Hamiltonian conserves the momenta p_x and p_z . The m and n dynamics is quadratic, such as it is straightforward to compute the energy spectrum, as

$$E_{n_x,n_z}(p) = \epsilon_0 + \omega_x(n_x + \frac{1}{2}) + \omega_z(n_z + \frac{1}{2}) + \frac{5\beta'}{4J^2} \left(\frac{p}{k}\right)^2.$$

where p is the momentum component along $\hat{\xi}$ and we assumed $\beta' \ll J^2 E_{\rm rec}$ for simplicity. This expression explains the p curvature of the ground band shown in Fig. 1d, while the bulk spectrum is essentially flat along q.

Equations of motion

The continuous model can also be used to compute the

cyclotron dynamics. For simplicity, we restrict the dynamics to the kinetic Hamiltonian (S6), and obtain the equations of motion

$$\partial_t v^{\alpha} = \left(\frac{1}{M}\right)^{\alpha\beta} B_{\beta\gamma} v^{\gamma},$$

explicitely given by

$$\partial_t \begin{pmatrix} v_x \\ v_z \\ v_n \\ v_m \end{pmatrix} = \begin{pmatrix} 0 & 0 & -4v_{\rm rec}/3 & -2v_{\rm rec}/3 \\ 0 & 0 & -2v_{\rm rec}/3 & 2v_{\rm rec}/3 \\ 4kt_x & 4kt_z & 0 & 0 \\ 4kt_x & -8kt_z & 0 & 0 \end{pmatrix} \begin{pmatrix} v_x \\ v_z \\ v_n \\ v_m \end{pmatrix}.$$

The dynamics in the xz plane can be expressed in a closed manner as

$$\partial_t^2 \begin{pmatrix} v_x \\ v_z \end{pmatrix} = \begin{pmatrix} -4v_{\rm rec}/3 & -2v_{\rm rec}/3 \\ -2v_{\rm rec}/3 & 2v_{\rm rec}/3 \end{pmatrix} \begin{pmatrix} 4kt_x & 4kt_z \\ 4kt_x & -8kt_z \end{pmatrix} \begin{pmatrix} v_x \\ v_z \end{pmatrix}$$
$$= -\begin{pmatrix} \omega_x^2 & 0 \\ 0 & \omega_z^2 \end{pmatrix} \begin{pmatrix} v_x \\ v_z \end{pmatrix},$$

describing harmonic motion along x and z of frequencies ω_x and ω_z given by (S5).

Domain of validity of the continuous model

The continuous model provides an accurate description of our system as long as the discrete nature of the synthetic dimensions can be neglected. This is the case when the ground-band orbitals are sufficiently delocalized in spin space. For the laser couplings used in our experiments, the characteristic rms widths of orbitals, $\sigma_m = 1.9(1)$ and $\sigma_n = 1.2(1)$ along m and n, exceed unity, such that the discreteness of the synthetic dimension has only a weak effect. Thus, we expect the continuous model to be valid to a good approximation, which implies that the system can be expressed as a direct sum of a pair of 2D Landau levels. In particular, we expect the mean spin projections $\langle m \rangle$ and $\langle n \rangle$ to be coupled to a single spatial direction, along $2\hat{\mathbf{x}} + \hat{\mathbf{z}}$ and $\hat{\mathbf{x}} + \hat{\mathbf{z}}$, respectively (see Fig. S6a).

This simple behavior breaks down for smaller light couplings due to the reduction of the orbital width in spin space. As shown in Fig. S6b, for coupling strengths $t_x = 2.85 E_{\rm rec}$ and $t_z = 2.55 E_{\rm rec}$ (half of the values used in our experiments), the mean spin projection $\langle n \rangle$ shows a more complex dependency on the momentum **p**. This shows that the system can no longer be decomposed as the direct sum of two Landau levels. Nevertheless, the ground band remains gapped in the bulk (Fig. S6d), such that the non-trivial topology persists with a local Chern marker $C_2 = 1$.

Another illustration of the validity of the continuous model is shown in Fig. S7, which shows the variation of the second Chern character along a line p = 0, q arbitrary, for the two coupling strengths considered above. We find that ρ_2 is almost constant for the largest coupling strength, in agreement with the continuous model, while it is strongly modulated for the smallest couplings.

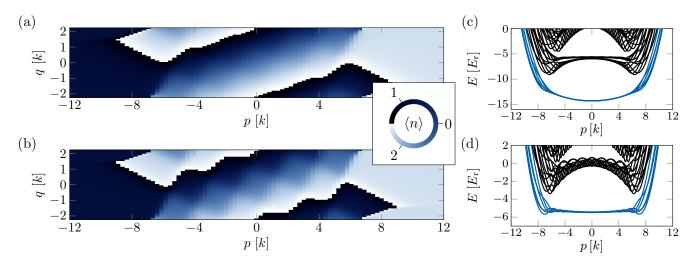


FIG. S6. Validity regime of the continuous model. (a) Evolution of the mean value $\langle n \rangle$ as a function of momentum throughout the ground band, calculated for the parameters $t_x = 5.7 E_{\text{rec}}$ and $t_z = 5.1 E_{\text{rec}}$ as used in our experiments. (b) Same for smaller couplings $t_x = 2.85 E_{\text{rec}}$ and $t_z = 2.55 E_{\text{rec}}$. (c,d) Dispersion relations corresponding to the couplings used in (a,b).

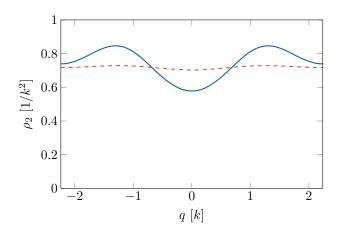


FIG. S7. Variation of the second Chern character ρ_2 with q, for a fixed p = 0, and for two different couplings $t_x = 5.7 E_{\rm rec}$ and $t_z = 5.1 E_{\rm rec}$ (red dashed line) and $t_x = 2.85 E_{\rm rec}$ and $t_z = 2.55 E_{\rm rec}$ (blue solid line).

Foucault pendulum precession from a b_{nm} field

We investigate the effect of a magnetic perturbation b_{nm} in the nm plane within the frame of the continuous model described above. The b_{nm} field is induced by an additional phase factor in the *x*-Raman transitions $\phi'_x = -\frac{3}{2}b_{nm}m$, such that the vector potential becomes

$$\mathbf{A} = \left(0, 0, \frac{-2k}{3}(2x+z) - b_{nm}m, \frac{-2k}{3}(x-z) - \frac{1}{2}b_{nm}m\right),$$

yielding a magnetic field

$$\mathbf{B} = \begin{pmatrix} 0 & 0 & -\frac{4k}{3} & -\frac{2k}{3} \\ 0 & 0 & -\frac{2k}{3} & \frac{2k}{3} \\ \frac{4k}{3} & \frac{2k}{3} & 0 & b_{nm} \\ \frac{2k}{3} & -\frac{2k}{3} & -b_{nm} & 0 \end{pmatrix}$$

and equations of motion

$$\partial_{t} \begin{pmatrix} v_{x} \\ v_{z} \\ v_{n} \\ v_{m} \end{pmatrix} = \\ \begin{pmatrix} 0 & 0 & -4v_{\rm rec}/3 & -2v_{\rm rec}/3 \\ 0 & 0 & -2v_{\rm rec}/3 & 2v_{\rm rec}/3 \\ 4kt_{x} & 4kt_{z} & -2b_{nm}(t_{x} - 2t_{z}) & -2b_{nm}(t_{x} + t_{z}) \\ 4kt_{x} & -8kt_{z} & 2b_{nm}(t_{x} + 4t_{z}) & 2b_{nm}(t_{x} - 2t_{z}) \end{pmatrix} \begin{pmatrix} v_{x} \\ v_{z} \\ v_{n} \\ v_{m} \end{pmatrix}$$

In order to obtain a closed equation for the dynamics in the xz plane, we invert the relation

 $\partial_t \begin{pmatrix} v_x \\ v_z \end{pmatrix} = \frac{2v_{\rm rec}}{3} \begin{pmatrix} -2 & -1 \\ -1 & 1 \end{pmatrix} \begin{pmatrix} v_n \\ v_m \end{pmatrix}$

as

$$\begin{pmatrix} v_n \\ v_m \end{pmatrix} = \frac{1}{2v_{\rm rec}} \begin{pmatrix} -1 & -1 \\ -1 & 2 \end{pmatrix} \partial_t \begin{pmatrix} v_x \\ v_z \end{pmatrix}$$

This allows us to eliminate the m and n velocities and obtain closed dynamics equations along x and z, as

$$\begin{aligned} \partial_t^2 v_x &= -\omega_x^2 (v_x + M \rho_2^{\text{bulk}} \partial_t v_z), \\ \partial_t^2 v_z &= -\omega_z^2 (v_z - M \rho_2^{\text{bulk}} \partial_t v_x), \end{aligned}$$

involving the bulk second Chern character $\rho_2^{\text{bulk}} = 3/4k^2$.

The Foucault pendulum precession occurs for equal frequencies $\omega_x = \omega_z = \omega$, leading to an xz dynamics

$$\partial_t^2 \mathbf{v} = -\omega^2 \mathbf{v} + 2\omega_{\rm p} \hat{\mathbf{n}} \times \mathbf{v},$$

 $\hat{\mathbf{n}} = \hat{\mathbf{x}} \times \hat{\mathbf{z}}$ is normal to the xz plane. We recognize the equation of motion of a Foucault pendulum of harmonic frequency ω and precession rate $\omega_{\rm p}$ given by (6) in the main text.

This connection between the precession rate $\omega_{\rm p}$ and the second Chern character $\rho_2^{\rm bulk}$ is not specific to the precise algebra of our setting, and would apply for arbitrary implementations of a 4D quantum Hall system using an artificial magnetic field.

The non-linear electromagnetic response could in principle be measured more directly, from the geometrical drift induced by both a force f_x along x and a magnetic perturbation b_{nm} , as

$$\langle z \rangle_{\text{non-linear}}(t) = -\rho_2 b_{nm} f_x t.$$
 (S7)

For the b_{nm} field accessible in our setting, we expect a displacement $\delta z \simeq 5 \,\mathrm{nm}$ for an experiment duration $t = k/f_x$ such that the force f_x changes the momentum by k. This displacement is too small to be accessible in our setting. We note that the b_{nm} field used in our experiments is already at the limit of validity of the linear response given by (S7).

Local second Chern marker

The occurrence of edge states in our system implies the absence of a gap in the energy spectrum, such that the system as a whole is not topological (Fig. 1d). Nevertheless, the lowest band features a weak dispersion and a bulk energy gap, such that non-trivial topological properties are expected when probing the bulk only. To access it, we consider the local second Chern marker, defined as [41, 42]

$$C_2(\mathbf{r}) = 2\pi^2 \epsilon_{\alpha\beta\delta\gamma} \langle \mathbf{r} | P r^{\alpha} P r^{\beta} P r^{\delta} P r^{\gamma} P | \mathbf{r} \rangle,$$

where P projects on the lowest Bloch band. For an infinite and homogeneous system, it coincides with the integer second Chern number C_2 . In a finite system with open boundaries, we expect $C_2(\mathbf{r})$ to match C_2 for positions \mathbf{r} within the bulk only [41].

For our system, this marker can be rewritten in terms of accessible observables as follows [43]. We decompose the band projector $P = \int dp \, dq \, |\psi_{pq}\rangle \langle \psi_{pq}|$ on magnetic Bloch states $|\psi_{pq}\rangle$, such that the Chern marker writes

$$C_{2}(\mathbf{r}) = 2\pi^{2} \epsilon_{\alpha\beta\delta\gamma} \int dp_{1} dq_{1} dp_{2} dq_{2} dp_{3} dq_{3}$$
$$\psi^{*}_{p_{1}q_{1}}(\mathbf{r})\psi_{p_{2}q_{2}}(\mathbf{r})c^{\alpha\beta}_{p_{1}q_{1}p_{3}q_{3}}c^{\delta\gamma}_{p_{3}q_{3}p_{2}q_{2}}, \quad (S8)$$
$$c^{\alpha\beta}_{p_{1}q_{1}p_{2}q_{2}} \equiv \langle \psi_{p_{1},q_{1}} | r^{\alpha}Pr^{\beta} | \psi_{p_{2},q_{2}} \rangle.$$

The coefficient involving ξ and m directions reads

$$c_{p_1q_1p_2q_2}^{\xi m} = i \langle m \rangle_{p_2q_2} \langle \psi_{p_1q_1} | \psi_{p_2q_2} \rangle \delta'(p_1 - p_2) \delta(q_1 - q_2),$$

and similar expressions can be written for other coefficients $c_{p_1q_1p_2q_2}^{\alpha\beta}$. Injecting these expressions in (S8), we obtain

$$C_2(\mathbf{r}) = 4\pi^2 \int \mathrm{d}p \,\mathrm{d}q \,|\psi_{pq}(\mathbf{r})|^2 (\partial_p \langle m \rangle \partial_q \langle n \rangle - \partial_q \langle m \rangle \partial_p \langle n \rangle).$$

We recognize the Berry curvature components, e.g. $\Omega^{m\xi} = \partial_p \langle m \rangle$, such that their non-linear combination matches the second Chern character ρ_2 , leading to

$$C_2(\mathbf{r}) = 4\pi^2 \int \mathrm{d}p \,\mathrm{d}q \,|\psi_{pq}(\mathbf{r})|^2 \rho_2(p,q).$$

The system is transitionally invariant along ξ , and exhibits a discrete translation symmetry along ν of reciprocal lattice vector **K**. We thus expect the local second Chern character to depend on ν and m only. Since the ν modulation occurs on a small length scale 1/K only, we define the ν coarse average $\langle C_2 \rangle_{\nu}(m)$, involving the m-projection probability Π_m only, as

$$\langle C_2 \rangle_{\nu}(m) = \frac{1}{3} \int \mathrm{d}p \,\mathrm{d}q \,\Pi_m(p,q) \rho_2(p,q).$$

The integration should be performed on bulk modes only, defined by the interval $|p| < p^*$. The momentum cutoff $p^* = 7k$ is chosen such that the ground band energy approximately reaches at p^* the middle of the bulk gap between the ground and first excited bands (Fig. S8a). The precise choice of p^* does not significantly influence the values of $\langle C_2 \rangle_{\nu}(m)$ in the bulk of the system.

We show in Fig. S8b the local second Chern marker $C_2(\nu, m)$, numerically computed for the coupling parameters used in the experiment. Its ν -average $\langle C_2 \rangle_{\nu}(m)$ is very close to the second Chern number $C_2 = 1$ in the bulk $|m| \leq 5$, and agrees well with our measurements (Fig. S8c).

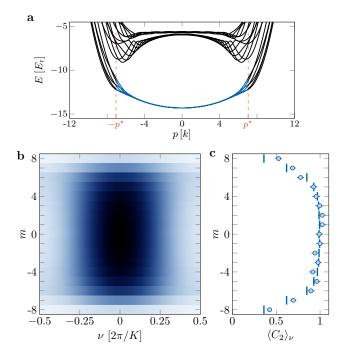


FIG. S8. Local second Chern marker. a. Dispersion relation computed for the parameters used in the experiment. The calculation of $C_2(\nu, m)$ involves all states of the ground band in the interval $(-p^*, p^*)$, with $p^* = 7k$, discarding strongly dispersive edge modes. b. Local second Chern marker C_2 plotted as a function of ν and m. c. ν -average of C_2 as a function of m, compared to the experimental data (dots).