

Nucleon transverse quark spin densities

Constantia Alexandrou, a,b,* Simone Bacchio, b Martha Constantinou, c Petros Dimopoulos, d Jacob Finkenrath, b Roberto Frezzotti, e Kyriakos Hadjiyiannakou, a,b Karl Jansen, f Bartosz Kostrzewa, g Giannis Koutsou, b Gregoris Spanoudes b and Carsten Urbach h,i

E-mail: alexand@ucy.ac.cy

We present a calculation of the Mellin moments of the nucleon transverse quark spin densities extracted from the unpolarized and transversity generalized form factors. We use three $N_F = 2+1+1$ ensembles of twisted mass fermions with quark masses tuned to their physical values and lattice spacings $a \sim 0.08$ fm, $a \sim 0.07$ fm and $a \sim 0.06$ fm and extrapolate the form factors to the continuum limit. Besides isovector densities we also include results for the tensor charge for each quark flavor using the ensemble with $a \sim 0.08$ fm for which we include the disconnected contributions.

The 39th International Symposium on Lattice Field Theory, LATTICE2022 8th-13th August, 2022, University of Bonn, Germany

^aDepartment of Physics, University of Cyprus, P.O. Box 20537, 1678 Nicosia, Cyprus

^bComputation-based Science and Technology Research Center, The Cyprus Institute, 20 Kavafi Street, Nicosia 2121, Cyprus

^cDepartment of Physics, Temple University, Philadelphia, PA 19122 - 1801, USA

^dDipartimento di Scienze Matematiche, Fisiche e Informatiche, Università di Parma and INFN, Gruppo Collegato di Parma Parco Area delle Scienze 7/a (Campus), 43124 Parma, Italy

^eDipartimento di Fisica and INFN, Universitá di Roma Tor Vergata, Via della Ricerca Scientifica 1, I-00133 Roma, Italy

f NIC, DESY Zeuthen, Germany

^g High Performance Computing and Analytics Lab, Rheinische Friedrich-Wilhelms-Universität Bonn, Friedrich-Hirzebruch-Allee 8, 53115 Bonn, Germany

^hBethe Center for Theoretical Physics, University of Bonn, Germany

ⁱHelmholtz-Institut für Strahlen- und Kernphysik, University of Bonn, Germany

^{*}Speaker

1. Introduction

Understanding the 3D-structure of the nucleon from its fundamental constituents, the quarks and the gluons is a major goal of nuclear physics and a key aim of current and future major experiments. Significant progress has been made in revealing the longitudinal spin structure of the proton. However, the transverse spin structure is much less known and will be the focus of the experimental programs of Jefferson Lab and the future Electron Ion Collider(EIC) being built at Brookhaven [1]. Although recently techniques to compute the generalized parton distributions (GPDs) using lattice QCD are being developed, computation of moments of GPDs is at a more mature stage. In particular, lower moments are readily accessible from lattice QCD by computing matrix elements of local operators. Although the computation of the low Mellin moments has a long history [2], it is only recently that results directly at the physical point are emerging (i.e. using ensembles generated with pion mass at the physical point defined as $m_{\pi} = 135 \pm 10$ MeV). To determine the transverse spin densities, one needs to compute the twist-two chiral-even unpolarized and chiral-odd transversity GPDs.

2. Nucleon matrix elements

The transverse spin density is defined as [3]

$$\rho(x, \mathbf{b}_{\perp}, \mathbf{s}_{\perp}, \mathbf{S}_{\perp}) = \frac{1}{2} \left[H(x, b_{\perp}^2) + \frac{\mathbf{b}_{\perp}^j \epsilon^{ji}}{m_N} \left(\mathbf{S}_{\perp}^i E'(x, b_{\perp}^2) + \mathbf{s}_{\perp}^i \bar{E}_T'(x, b_{\perp}^2) \right) + \mathbf{s}_{\perp}^i \mathbf{S}_T^i \left(H_T(x, b_{\perp}^2) - \frac{\Delta_{b_{\perp}} \widetilde{H}_T(x, b_{\perp}^2)}{4m_N^2} \right) + \mathbf{s}_{\perp}^i (2\mathbf{b}_{\perp}^i \mathbf{b}_{\perp}^j - \delta^{ij} b_{\perp}^2) \mathbf{S}_{\perp}^j \frac{\widetilde{H}_T''(x, b_{\perp}^2)}{m_N^2},$$

$$(1)$$

where the generalized parton distributions H, E, H_T, E_T and \widetilde{H}_T in Eq. (1) are given in impact parameter space for zero skewness. They are obtained by a Fourier transformation, $\Delta_{\perp} \to \mathbf{b}_{\perp}$, Δ_{\perp} is the transverse momentum transfer and $-Q^2 \equiv \Delta^2$. m_N is the nucleon mass, x is the longitudinal momentum fraction, \mathbf{s}_{\perp} is the transverse quark spin, \mathbf{b}_{\perp} the transverse vector from the center of momentum of the nucleon, and \mathbf{S}_{\perp} the transverse spin of the nucleon, ϵ_{ij} is the antisymmetric tensor, the derivatives are denoted as $F' \equiv \frac{\partial F}{\partial b_{\perp}^2}$ and $\Delta_{b_{\perp}}F \equiv 4\frac{\partial}{\partial b^2}\left(\mathbf{b}_{\perp}^2\frac{\partial}{\partial b^2}\right)F$ and the GPD $\bar{E}_T = E_T + 2\bar{H}_T$. The moments of ρ given by

$$\langle x^{n-1} \rangle_{\rho} (\mathbf{b}_{\perp}, \mathbf{s}_{\perp}, \mathbf{S}_{\perp}) \equiv \int_{-1}^{1} dx \, x^{n-1} \rho(x, \mathbf{b}_{\perp}, \mathbf{s}_{\perp}, \mathbf{S}_{\perp}), \tag{2}$$

are related to generalized form factors (GFFs), e.g. $A_{Tn0} = \int_{-1}^{1} dx \, x^{n-1} H_T$, $B_{Tn0} = \int_{-1}^{1} dx \, x^{n-1} E_T$, $\widetilde{A}_{Tn0} = \int_{-1}^{1} dx \, x^{n-1} \widetilde{H}_T$. The relevant GFFs are determined from the two lowest Mellin moments by considering the nucleon matrix elements of the following operators:

• Tensor operator, yielding the first Mellin tensor GFFs

$$\langle N(p',s')|\bar{q}\sigma^{\mu\nu}q|N(p,s)\rangle = \bar{u}_N(p',s')\left[\sigma^{\mu\nu}A_{T10}^q(Q^2) + i\frac{\gamma^{[\mu}\Delta^{\nu]}}{2m_N} B_{T10}^q(Q^2) + \frac{\overline{P}^{[\mu}\Delta^{\nu]}}{m_N^2} \widetilde{A}_{T10}^q(Q^2)\right] u_N(p,s),$$
(3)

Table 1: The first column gives the ensemble name, the second the lattice volume, the third the lattice spacing, the fourth the value of the pion mass m_{π} , the fifth the spatial length in fm and the last $m_{\pi}L$.

ensemble name	$(L/a)^3.T/a$	a (fm)	m_{π} (MeV)	L (fm)	$m_{\pi}L$
cB211.072.64	$64^3 \cdot 128$	0.07961 (13)	140.2 (2)	5.09	3.62
cC211.060.80	$80^3 \cdot 160$	0.06821 (12)	136.7 (2)	5.46	3.78
cD211.054.96	$96^3 \cdot 192$	0.05692 (10)	140.8 (2)	5.46	3.90

where with [...] we denote antisymmetrization over the indices and $\bar{P}^{\mu} = \frac{p'^{\mu} + p^{\mu}}{2}$. In the forward limit, $A_{T10}(0)$ gives the tensor charge g_T , while $\bar{B}_{T10}^q(0) \equiv B_{T10}^q(0) + 2\tilde{A}_{T10}^q(0)$ is the anomalous tensor magnetic moment κ_T , which is related to the Boer-Mulders function $h^{\perp} \sim -\kappa_T$.

• Vector one-derivative operator $O_{\rm V}^{\mu\nu}=\bar{q}\gamma^{\{\mu}iD^{\nu\}}q$, yielding the unpolarized second Mellin GFFs

$$\langle N(p',s')|O_{V}^{\mu\nu}|N(p,s)\rangle = \bar{u}_{N}(p',s') \Big[A_{20}(Q^{2})\gamma^{\{\mu}\overline{P}^{\nu\}} + B_{20}(Q^{2}) \frac{i\sigma^{\{\mu\alpha}q_{\alpha}\overline{P}^{\nu\}}}{2m_{N}} + C_{20}(Q^{2}) \frac{q^{\{\mu}q^{\nu\}}}{m_{N}} \Big] u_{N}(p,s), \tag{4}$$

where with $\{...\}$ we denote symmetrization over the indices and subtraction of the trace. In the forward limit, $A_{20}(0)$ gives the quark momentum fraction $\langle x \rangle_q$ and the total quark spin is $J_q = \frac{1}{2} \left[A_{20}(0) + B_{20}(0) \right]$.

• Tensor one-derivative operator $O_T^{\mu\nu\rho} = i \,\bar{q} \sigma^{[\mu\{\nu]} \,i\,D^{\rho\}} \,q$, yielding the second Mellin tensor GFFs with the transversity moment $\langle x \rangle_{\delta q} = A_{T20}^q(0)$.

$$\langle N(p',s')|O_{T}^{\mu\nu\rho}|N(p,s)\rangle = u_{N}(p',s') \left[i\sigma^{\mu\nu}\overline{P}^{\rho} A_{T20}(Q^{2}) + \frac{\gamma^{[\mu}\Delta^{\nu]}}{2m_{N}} \overline{P}^{\rho} B_{T20}(Q^{2}) + i \frac{\overline{P}^{[\mu}\Delta^{\nu]}}{m_{N}^{2}} \overline{P}^{\rho} \widetilde{A}_{T20}(Q^{2}) + \frac{\gamma^{[\mu}\overline{P}^{\nu]}}{m_{N}} \Delta^{\rho} \widetilde{B}_{T21}(Q^{2}) \right] u_{N}(p,s).$$
 (5)

3. Results

We illustrate our analysis by considering the extraction of g_T for the three $N_f=2+1+1$ twisted mass clover-improved fermion ensembles simulated by the Extended Twisted Mass Collaboration (ETMC) using physical values of the two light, the strange and the charm quark masses. The parameters of the ensembles are listed in Table 1. In Fig. 1, we show the extraction of the isovector g_T^{u-d} using three physical listed in Table 1. As can be seen, there are large excited state contributions that would require $t_s > 2$ fm to eliminate in the ratio [4]. However, including a the first excited state, the results converge rapidly yielding the nucleon matrix element. This is confirmed by including the second excited state in the fit. Note that having approximately the same statistical error as we increase t_s is important for identifying clearly the nucleon matrix element. The summation method, on the other hand, shows slow convergence, but eventually converges to the chosen value from the two-state fit. In Table 2 we give the statistics used.

Using the results for the three physical mass point ensembles we extrapolate to the continuum limit avoiding any chiral extrapolations that may introduce unquantified systematic errors. We

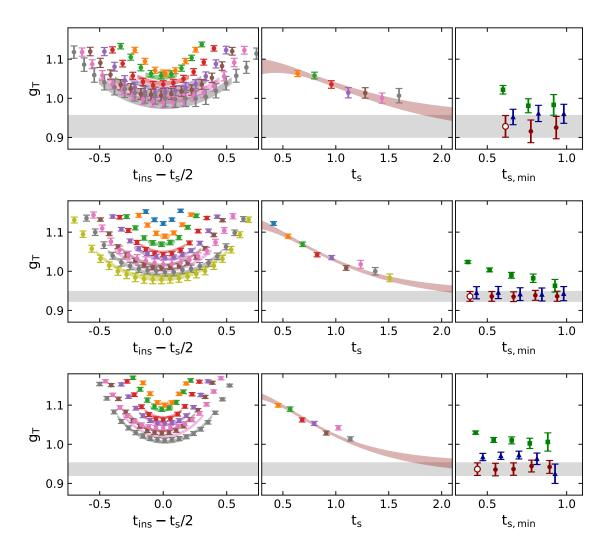


Figure 1: We show the analysis of the ratio from which we extract g_T^{u-d} . The left panels show the ratio versus the insertion time t_{ins} shifted by half the source-sink time $t_s/2$. The middle panels show the values extracted when fitting the ratio on the left with a constant leaving 8a time separation from the source and sink, or the value of the central point when not enough values of t_s are available. In the right panel, we show the values obtained when we perform a two state-fit (red circles), a three-state fit (blue triangles) and the summation method (green circles), as we vary the lower fit range, $t_{s,min}$ used in the fits. The open symbol shows the value we take and the red band in the middle panels shows the prediction of the plateau values for a given t_s value using the selected parameters determined by the open symbols. Results are shown for the cB211.072.64 (top), cC211.060.80 (middle) and cD211.054.96 (bottom) ensemble. For the latter, we are still increasing statistics for the three largest values of t_s , see Table. 2.

obtain a value of $g_T^{u-d} = 0.924(54)$ [5]. In Fig. 2, we compare our result with those from other lattice QCD collaborations, all of which have used ensembles simulated with larger than physical pion mass and chirally extrapolated the results to the physical point. As can be seen, the lattice QCD results are in agreement and more accurate than the values extracted from phenomenology, demonstrating that lattice QCD can provide a precise determination.

For the cB211.072.64 ensemble, we also calculate the tensor charge for the each quark flavor. This requires the computation of disconnected contributions. We use hierarchical probing to improve

cB211.072.64			
750 configurations			
t_s/a	$t_s[\mathrm{fm}]$	n_{src}	
8	0.64	1	
10	0.80	2	
12	0.96	4	
14	1.12	6	
16	1.28	16	
18	1.44	48	
20	1.60	64	
Nucleon 2pt		264	

cC211.060.80			
400 configurations			
t_s/a	$t_s[\mathrm{fm}]$	n_{src}	
6	0.41	1	
8	0.55	2	
10	0.69	4	
12	0.82	10	
14	0.96	22	
16	1.10	48	
18	1.24	45	
20	1.37	116	
22	1.51	246	
Nucleon 2pt		650	

cD211.054.96			
500 configurations			
t_s/a	$t_s[fm]$	n_{src}	
8	0.46	1	
10	0.57	2	
12	0.68	4	
14	0.80	8	
16	0.91	16	
18	1.03	32	
20	1.14	64	
22	1.25	16	
24	1.37	32	
26	1.48	64	
Nucleon 2pt		368	

Table 2: Statistics for computing the isovector matrix element of the tensor charge for the cB211.072.64 (top), the cC211.060.80 (middle) and the cD211.054.96 (bottom) ensemble. The third column gives the number of source positions used. For the cD211.054.96 ensemble, we are increasing statistics for $t_s/a = 22$, 24 and 26.

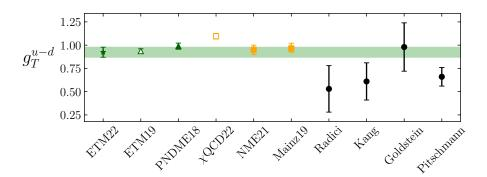


Figure 2: We show lattice QCD results (green symbols for $N_f = 2 + 1 + 1$ and yellow for $N_f = 2 + 1$ ensembles) for g_T^{u-d} from ETMC [5, 6] using only physical mass point ensembles; PNDME [7]; χ QCD [8]; NME [9]; and CLS-Mainz [10]. Open green and yellow symbols denote lattice QCD results without continuum extrapolation. Results from phenomenology are shown with the black circles [11–14].

the signal and 600 thousand two-point functions. For the light quark loops we use, in addition, deflation of the 200 lowest modes. The resulting values are given in Table 3.

The second Mellin GFFs are extracted by performing a similar analysis. As an example, we show in Fig. 3 the extraction of the isovector tensor moment $\langle x \rangle_{\delta u - \delta d} = A_{T20}^{u-d}(0)$ for the cC211.060.80 ensemble. Having results for the three ensembles with different lattice spacings, we can perform a continuum extrapolation linearly in a^2 . For the GFFs the continuum extrapolation is done at a fixed value of Q^2 interpolating the Q^2 of two of the ensembles to match the third one. The continuum extrapolations are shown in Fig. 4. We fit the Q^2 -dependence of the isovector GFFs after taking the continuum limit using the form $F(Q^2) = \frac{F(Q)}{1+Q^2/m^2)^p}$, where F(0), m and p are fit

	u-d	и	d	S	\overline{c}
g_T	0.936(25)	0.729(22)	-0.207(75)	-0.00268(58)	-0.00024(16)

Table 3: We give our values for g_T extracted using the cB211.072.64 ensemble: first column for g_T^{u-d} and the 2^{nd} to 5^{th} for g_T^u , g_T^d , g_T^s , g_T^c , respectively [6]. The values are given in the $\overline{\text{MS}}$ scheme at 2 GeV.

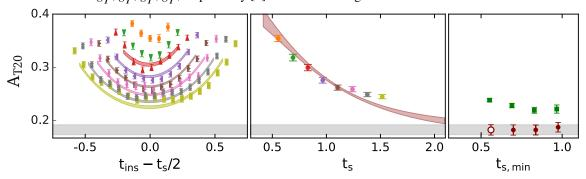


Figure 3: Excited states analysis of the ratio to extract A_{T20} for the cC211.060.80 ensemble. The notation is the same as that of Fig. 1

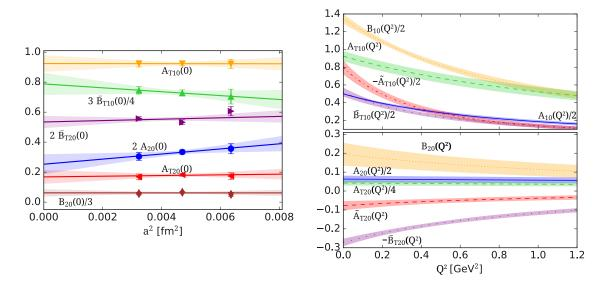


Figure 4: Left: We show the continuum extrapolation of the isovector GFFs for $Q^2 = 0$. Right: We show the fits of the Q^2 -dependence of the GFFs after extrapolated to the continuum limit. $A_{T10}(0) = g_T^{u-d}$, $A_{20}(0)$ is the isovector momentum fraction and $A_{T20} = \langle x \rangle_{\delta u - \delta d}$.

parameters. We Fourier transform into impact parameter with the function [3]

$$F(b_{\perp}^{2}) = \frac{m^{2}F(0)}{2^{p}\pi\Gamma(p)}(mb_{\perp})^{p-1}K_{p-1}(mb_{\perp}), \tag{6}$$

where $\Gamma(x)$ is the Euler gamma function, $K_n(x) = K_{-n}(x)$ the modified Bessel functions and $b_{\perp} = \sqrt{b_{\perp}^2}$. This then allows us to compute the first and second moments of the transverse density distributions, shown in Figs. 5 and 6.

We observe a sizeable deformation for the first moment. We consider four cases: i) Transversely polarized quarks in an unpolarized nucleon, where we observe a mild distortion because in the

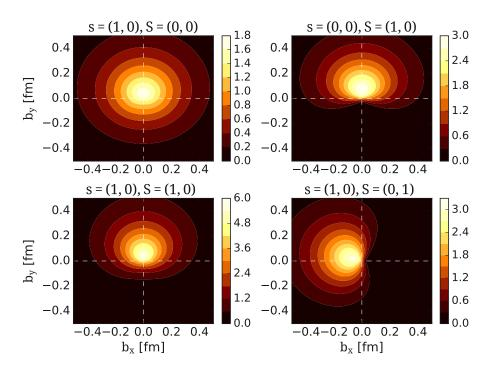


Figure 5: Contours of $\int_{-1}^{1} \rho(x, \mathbf{b}_{\perp}, \mathbf{s}_{\perp}, \mathbf{S}_{\perp}) = \langle 1 \rangle_{\rho}$ [fm⁻²] as a function of b_x and b_y . Top-left: transversely polarized quarks in an unpolarized nucleon; top-right: unpolarized quarks in a transversely polarized nucleon; bottom-left: transversely polarized quarks in a transversely polarized nucleon; and bottom-right: transversely polarized quarks in a perpendicularly polarized nucleon.

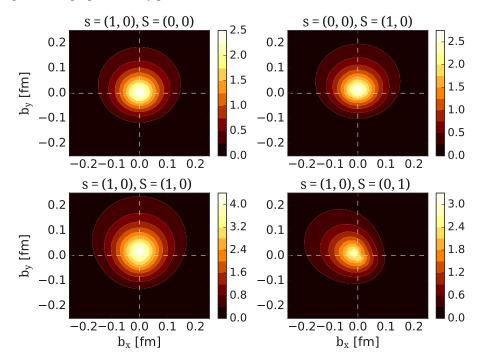


Figure 6: We show $\int_{-1}^{1} dx x \rho(x, \mathbf{b}_{\perp}, \mathbf{s}_{\perp}, \mathbf{S}_{\perp}) = \langle x \rangle_{\rho}$ [fm⁻²]. The notation is the same as in Fig. 5.

isovector combination the $\bar{B}_{T10}(b_{\perp}^2)$ term has a milder Q^2 -dependence; ii) Unpolarized quarks in a transversely polarized nucleon, where we observe a large distortion towards the positive b_y direction. This can be traced back to the GFF B_{10} , contributing to the term for E' that, as seen in Fig. 4, is rapidly decreasing resulting in a large distortion. The origin of this behavior is related to the Sivers effect [16], a connection that was made in Ref. [15]; iii) Transversely polarized quarks in a transversely polarized nucleon, where all the terms in Eq. (1) contribute leading to a significant deformation of the density; and iv) Transversely polarized quarks in a perpendicularly polarized nucleon, where the third term in Eq. (1) drops out and the fourth one creates a significant impact, leading to a large distortion in the b_x direction. For the second moment $\langle x \rangle_{\rho}$ the distortion in all cases is reduced.

4. Conclusions

We show that the moments of PDFs can be extracted precisely and directly at the physical pion mass. Taking the continuum limit at fixed physical pion mass removes any uncontrolled errors due to the chiral extrapolation. The value of the isovector tensor charge of the nucleon provides valuable input to phenomenological analysis, as demonstrated e.g. by the the recent analysis by the JAM collaboration [17], which with lattice input can improve their determination of transverse spin asymmetries. The calculation of sea quark contributions is feasible using physical pion mass ensembles providing, as demonstrated in this work, the tensor charge for each quark flavor. Although the disconnected contributions are small, they are non-zero for the light, strange and charm quark flavors. Using the computation of the unpolarized and transversity GFFs in the continuum limit, one can determine the moments of the transverse quark spin density. We find large deformation for the first moment showing a sizeable Sivers effect. We determine the anomalous magnetic moment $\kappa_T \equiv \bar{B}_{T10}(0) = 1.051(94)$, a fundamental quantity that describe the deformation of the transverse polarized quark distribution in an unpolarized nucleon. First lattice results on κ_T were presented by the QCDSF/UKQCD collaboration [18]. Since $\kappa_T \sim -h_1^{\perp}$ [19], our value confirms that the Boer-Mulders function, h_1^{\perp} , is negative and sizeable and corroborates the result found in the lattice QCD study of Ref. [20] for the transverse momentum dependent PDFs.

Acknowledgments

We would like to thank all members of the Extended Twisted Mass Collaboration for a very constructive and enjoyable collaboration. M.C. acknowledges financial support by the U.S. Department of Energy Early Career Award under Grant No. DE-SC0020405. K.H. is supported by the Cyprus Research and Innovation foundation under contract number POST-DOC/0718/0100 and CULTURE-AWARD-YR/0220/0012. S.B., J.F., K.H. and G. S. are partly supported by the EuroCC project (GA No. 951732) and by the H2020 project PRACE 6-IP (GA No. 823767). The project acknowledges support from the European Joint Doctorate projects HPC-LEAP and STIMULATE funded by the European Union's Horizon 2020 research and innovation programme under grant agreement No 642069 and 765048, respectively. P.D. acknowledges support from the European Union's Horizon 2020 research and innovation programme under the Marie Sklodowska-Curie grant agreement No. 813942 (EuroPLEx) and from INFN under the research project INFN-QCDLAT.

The authors gratefully acknowledge computing time allocated on Piz Daint by CSCS via the projects with ids s702, s954 and pr79 and on JUWELS at Jülich Supercomputing Centre (JSC) through the projects FSSH, PR74YO and CECY00, CHCH02. Part of the results have been produced within the EA program of JUWELS Booster also with the help of the JUWELS Booster Project Team (JSC, Atos, ParTec, NVIDIA). We acknowledge the CINECA award under the ISCRA initiative, for the availability of high performance computing resources and support and PRACE for awarding us access to Marconi100 at CINECA (Italy), Piz-Daint at CSCS (Switzerland) and Hawk at HLRS (Germany). We acknowledge the Gauss Centre for Supercomputing e.V. for project pr74yo providing computing time on SuperMUC at LRZ and Juwels Booster at JSC. The authors acknowledge the Texas Advanced Computing Center (TACC) at The University of Texas at Austin for providing HPC resources (Project ID PHY21001).

References

- [1] A. Accardi, J. L. Albacete, M. Anselmino, N. Armesto, E. C. Aschenauer, A. Bacchetta, D. Boer, W. K. Brooks, T. Burton and N. B. Chang, *et al.* Eur. Phys. J. A **52**, no.9, 268 (2016) arXiv:1212.1701.
- [2] G. Martinelli and C. T. Sachrajda, Phys. Lett. B 217, 319-324 (1989).
- [3] M. Diehl and P. Hagler, Eur. Phys. J. C 44, 87-101 (2005) arXiv:hep-ph/0504175.
- [4] O. Bär, Phys. Rev. D 94, no.5, 054505 (2016) arXiv:1606.09385.
- [5] C. Alexandrou, S. Bacchio, M. Constantinou, P. Dimopoulos, J. Finkenrath, R. Frezzotti, K. Hadjiyiannakou, K. Jansen, B. Kostrzewa and G. Koutsou, *et al.* arXiv:2202.09871.
- [6] C. Alexandrou, S. Bacchio, M. Constantinou, J. Finkenrath, K. Hadjiyiannakou, K. Jansen, G. Koutsou and A. Vaquero Aviles-Casco, Phys. Rev. D 102, no.5, 054517 (2020) arXiv:1909.00485.
- [7] R. Gupta, Y. C. Jang, B. Yoon, H. W. Lin, V. Cirigliano and T. Bhattacharya, Phys. Rev. D 98, 034503 (2018) arXiv:1806.09006.
- [8] D. Horkel *et al.* [χQCD], Phys. Rev. D **101**, no.9, 094501 (2020) arXiv:2002.06699.
- [9] S. Park *et al.* [Nucleon Matrix Elements (NME)], Phys. Rev. D **105**, no.5, 054505 (2022) arXiv:2103.05599.
- [10] T. Harris, G. von Hippel, P. Junnarkar, H. B. Meyer, K. Ottnad, J. Wilhelm, H. Wittig and L. Wrang, Phys. Rev. D 100, no.3, 034513 (2019), arXiv:1905.01291.
- [11] M. Radici and A. Bacchetta, Phys. Rev. Lett. 120, no.19, 192001 (2018) arXiv:1802.05212.
- [12] Z. B. Kang, A. Prokudin, P. Sun and F. Yuan, Phys. Rev. D 93, no.1, 014009 (2016) arXiv:1505.05589.
- [13] G. R. Goldstein, J. O. Gonzalez Hernandez and S. Liuti, arXiv:1401.0438. [14]
- [14] M. Pitschmann, C. Y. Seng, C. D. Roberts and S. M. Schmidt, Phys. Rev. D 91, 074004 (2015) arXiv:1411.2052.
- [15] M. Burkardt, Nucl. Phys. A **735**, 185-199 (2004) arXiv:hep-ph/0302144.
- [16] M. Bury, A. Prokudin and A. Vladimirov, JHEP 05, 151 (2021) arXiv:2103.03270.
- [17] L. Gamberg *et al.* [Jefferson Lab Angular Momentum (JAM) and Jefferson Lab Angular Momentum], Phys. Rev. D **106**, no.3, 034014 (2022) arXiv:2205.00999.
- [18] M. Göckeler et al. [QCDSF and UKQCD], Phys. Rev. Lett. 98, 222001 (2007) arXiv:hep-lat/0612032.
- [19] M. Burkardt, Phys. Rev. D 72, 094020 (2005) arXiv:hep-ph/0505189.
- [20] B. U. Musch, P. Hagler, M. Engelhardt, J. W. Negele and A. Schafer, Phys. Rev. D 85, 094510 (2012) arXiv:1111.4249.