FedorAS: Federated Architecture Search under system heterogeneity

Lukasz Dudziak* Samsung AI Center Cambridge, UK

1.dudziak@samsung.com

Stefanos Laskaridis* Samsung AI Center Cambridge, UK mail@stefanos.cc

Javier Fernandez Marquez* Samsung AI Center Cambridge, UK j1.fernandez@samsung.com

Abstract

Federated learning (FL) has recently gained considerable attention due to its ability to use decentralised data while preserving privacy. However, it also poses additional challenges related to the heterogeneity of the participating devices, both in terms of their computational capabilities and contributed data. Meanwhile, Neural Architecture Search (NAS) has been successfully used with centralised datasets, producing state-of-the-art results in constrained (hardware-aware) and unconstrained settings. However, even the most recent work laying at the intersection of NAS and FL assumes homogeneous compute environment with datacenter-grade hardware and does not address the issues of working with constrained, heterogeneous devices. As a result, practical usage of NAS in a federated setting remains an open problem that we address in our work. We design our system, FedorAS, to discover and train promising architectures when dealing with devices of varying capabilities holding non-IID distributed data, and present empirical evidence of its effectiveness across different settings. Specifically, we evaluate FedorAS across datasets spanning three different modalities (vision, speech, text) and show its better performance compared to state-of-the-art federated solutions, while maintaining resource efficiency.

Introduction

As smart devices become omnipresent where we live, work and socialise, the ML-powered services that these provide grow in sophistication. This ambient intelligence has undoubtedly been sustained by recent advances in Deep Learning (DL) across a multitude of tasks and modalities. Parallelly to this race for state-of-the-art performance in various in DL benchmarks, mobile and embedded devices also became more capable to accommodate new DNN designs [36], some even integrating accelerators to their SoCs (e.g. NPUs) to efficiently run DL workloads [3]. These often come in various configurations in terms of their compute/memory capabilities and power envelopes [4] and co-exist in the wild as a rich multi-generational ecosystem (system heterogeneity) [74]. These devices bring intelligence through users' interactions, also innately heterogeneous amongst them, leading to non-independent or identically distributed (non-IID) data in the wild (data heterogeneity).

Powered by the recent advances in SoCs' capabilities and motivated by privacy concerns [70] over the custody of data, Federated Learning (FL) [57] has emerged as a way of training on-device on user data without it ever directly leaving the device premises. However, FL training has largely been focused on the weights of a static global model architecture, assumed to be runnable by every participating client [39]. Not only may this not be the case, but it also can lead to subpar performance of the overall training process in the presence of stragglers or biases in the case of consistently dropping certain low-powered devices. On the opposite end, more capable devices might not fully take advantage of their data if the deployed model is of reduced capacity to ensure all devices can participate [50].

^{*}Indicates equal contribution.

Parallel to these trends, Neural architecture search (NAS) has become the *de facto* mechanism to automate the design on DNNs that can meet the requirements (e.g. latency, model size) for these to run on resource-constrained devices. The success of NAS can be partly attributed to the fact that these frameworks are commonly run in datacenters, where high-performing hardware and/or large curated datasets [42, 24, 21, 38, 60, 60] are available. However, this also imposes two major limitations on the current NAS approaches: i) privacy, i.e. these methods were often not designed to work in situations when user's data must remain on-device; and, consequently, ii) tail data non-discoverability, i.e. they might never be exposed to infrequent or time/user-specific data that exist in the wild but not necessarily in centralized datasets. On top of these, the whole cost is born by the provider and separate on-device modelling/profiling needs to be done in the case of hardware-aware NAS [26, 69, 44], which has mainly focused on inference performance hitherto.

Motivated by the aforementioned phenomena and limitations of the existing NAS methods, we propose FedorAS, a system that performs NAS over heterogeneous devices holding heterogeneous data in a resource-aware and federated manner. To this direction, we leverage Single Path One-Shot (SPOS) NAS [28] to facilitate lightweight on-device NAS. This way, networks in a given search space are not only deployed in a resource-aware manner, but also trained as such, by tuning the downstream communication (i.e. the subspace explored by each client) and computation (i.e. FLOPs) to meet the device's training budget. Last, but not least, our system allows for knowledge sharing between clients through a supernet, without the clients explicitly sharing their sampled paths, and without the need of a proxy dataset on the server. Once federated training of the supernetwork has completed, usable pretrained networks can be extracted even before performing fine-tuning or personalising per device, thus minimising the number of extra on-device training rounds to achieve competitive performance.

In summary, in this work we make the following contributions:

- We propose a system for resource efficient federated NAS that can be applied in cross-device settings, where partial device participation, device and data heterogeneity are innate characteristics.
- We implement a system called FedorAS that leverages a server-resident supernet enabling
 weight sharing for efficient knowledge exchange between clients, without directly sharing
 common model architectures with one another.
- We propose a novel aggregation method named OPA (OPerator Aggregation) for weighing updates from multiple "single-path one-shot" client updates in a frequency-aware manner.
- We empirically evaluate the performance and convergence of our system under IID and non-IID settings across different datasets, tasks and modalities, spanning different device distributions and compare our system's behaviour against state-of-the-art techniques from the cross-silo NAS and heterogeneous FL settings.

2 Background & Motivation

Federated Learning. A typical FL pipeline is comprised of three distinct stages: given a *global* model initialised on a central server, $\omega_g^{(t=0)}$, (1) the server randomly samples k clients out of the available K, ($k \ll K$ for *cross-device* setting [11], k = K for *cross-silo* setting), and sends them the current state of the global model; (2) those k clients perform training on-device using their own data partition, D_i , for a number of epochs and send the updated models, $\omega_i^{(t)}$, back to the server after local training is completed; finally, (3) the server aggregates these models and a new *global* model, $\omega_g^{(t+1)}$, is obtained. This aggregation can be implemented in multiple ways [57, 66, 51]. For example, in FedAvg [57] each update is weighted by the relative amount of data on each client: $\omega_g^{(t+1)} = \sum_{i \in K}^k \frac{|D_i|}{\sum_{\forall j \in [0,k-1]} |D_j|} \omega_i^{(t)}$. Stages (2) and (3) repeat until convergence. The quality of the *global* model ω_g can be assessed: on the *global* test set; by evaluating the fit of the ω_g to each participating client's data (D_i) and derive fairness metrics [52]; or, by evaluating the adaptability of the ω_g to each client's data or new data these might generate over time, this is commonly referred to as *personalised FL* [27, 49].

Contrary to traditional distributed learning, cross-device FL performs the bulk of the compute on a highly heterogeneous [39] set of devices in terms of their compute capabilities, availability and data distribution. In such scenarios, a trade-off between model capacity and client participation arises: larger architectures might result in more accurate models which may only be trained on a fraction of the available devices; on the other hand, deploying smaller footprint networks could target more devices – and thus more data – for training, but these might be of inferior quality.

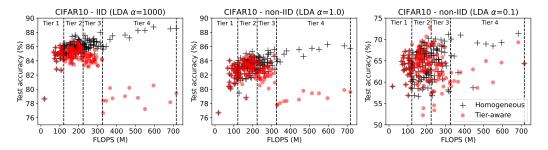


Figure 1: In the presence of sufficient data, model performance tends to improve as its footprint (FLOPS) increases (black crosses). A total of 160 architectures randomly sampled from a ResNet-like search space are trained end-to-end on a CIFAR-10 FL setup with 100 clients under three data partitioning settings. Clients are uniformly assigned to a tier, resulting in 25 clients per tier. When models are restricted to only run on clients that support them, the lack of data severely restricts the performance of more capable models (red dots).

Neural Architecture Search. NAS is usually defined as a bi-level optimisation problem:

$$a^* = \underset{a \in \mathbb{A}}{\operatorname{arg \, min}} \mathcal{L}(\omega_a^*(D_t), D_v), \quad \text{where } \ \omega_a^*(D_t) = \underset{\omega_a}{\operatorname{arg \, min}} \mathcal{L}(\omega_a, D_t)$$
 (1)

where \mathbb{A} is a finite (discrete) set of architectures to search from (a search space), \mathcal{L} is a loss function, ω_a are weights of a model with architecture a, and $D_{\{v,t\}}$ are validation and training datasets, respectively. The main challenge of NAS comes directly from the fact that in order to assess quality of different architectures (outer optimisation), we have to obtain their optimal weights which entitles conducting full training (inner optimisation).

There exist multiple approaches to speed up NAS [62, 55, 25, 17, 26, 80, 1, 56, 67, 28, 58]. More relevant to our work are those utilising the concept of a supernet [16, 8]; where a single model that encapsulates all possible architectures from the search space is created and trained. Specifically, a supernet is constructed by defining an operator that incorporates all candidate operations (the set of which we denote by \mathbb{O}_l) for each searchable layer l. A common choice is to define it as a weighted sum of candidates' individual outputs $y_l = \sum_{o \in \mathbb{O}_l} \alpha_l^{(o)} * o(y_{l-1})$, where factors $\{\alpha_l^{(o)}\}_{o \in \mathbb{O}_l}$ of each layer l can be defined differently for different methods (e.g, continues parameters [55, 17, 25] or random one-hot vectors [28]). Importantly for us, methods that use sparse weighting factors can avoid executing operations associated with zero weights, saving both memory and compute [17, 28].

After a supernet has been constructed and trained, searching for a^* is usually performed by either investigating architectural parameters [55, 25, 17], or using zero-th order optimisation methods to directly solve the outer loop of Eq. 1 while approximating ω_a^* with weights taken from the supernet (thus avoiding the costly inner optimisation) [46, 28]. The final model can then be retrained in isolation using either random initialisation or weights from the supernet as a starting point.

Challenges of Federated NAS. As highlighted before, devices in the wild exhibit different compute capabilities and can hold non-IID distributed data, resulting in system and data heterogeneity. In the context of NAS, system heterogeneity has a particularly significant effects, as we might no longer be able to guarantee that any model from our search space can be efficiently trained on all devices. This inability can be attributed to insufficient compute power, limited network bandwidth or unavailability of the client at hand. Consequently, some of the models might be deemed worse than others not because of their worse ability to generalise, but because they might not be exposed to the same subsets of data as others – as shown in Fig. 1, where we show models of different footprint trained across client of varying capabilities under constrained and full participation.

3 The FedorAS Framework

Motivated by the aforementioned challenges, we designed FedorAS, a resource-aware Federated NAS framework that combines the best of both worlds: learning from clients across all tiers and yield models tailored to each tier that benefit from this collective knowledge.

FedorAS (Fig. 2) consists of three stages: (i) *supernet training*, (ii) *model search and validation* and (iii) *model fine-tuning*. First, we train the supernet in a resource-aware and federated manner (**Stage 1**, Sec. 3.1). We then search for models from the supernet with the goal of finding the best architecture

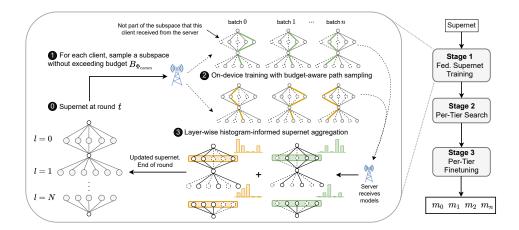


Figure 2: Training process workflow with FedorAS.

per tier (**Stage 2**, Sec. 3.2). Models are effectively sampled, validated on a global validation set and ranked per tier. These architectures and their associated weights act as initialisation to the next phase, where each model is fine-tuned in a per-tier manner (**Stage 3**. Sec. 3.3). The end goal of our system is to have the best possible model per each cluster of devices.

Rationalization. We build our system around the concept of a supernet in order to facilitate weight sharing between architectures and thus allow larger models, that we might not be able to run efficiently on all devices, to indirectly benefit from under-performing clients (despite the fact that those devices never train those large architectures directly). In order to ensure efficient training of a supernet, we chose to base our approach on SPOS method [28] as its training procedure is one of the most lightweight, introducing very little overhead in terms of memory consumption and/or required floating-point operations. Furthermore, we chose to cluster devices of similar capabilities into "tiers" and search for the best model per tier, rather than a single model [30], to better fit different client resource dynamics, thus avoiding stragglers while not limiting ourselves to only consider DNNs suitable for the least capable device [37]. At the same time, while possible to allow for a different model per client [59], this approach does not scale well during Stage 3 as training many resulting models would either require conducting a full training process K times (worst case) or introduce other non-negligible overhead in an attempt to avoid doing so [31].

3.1 SuperNet Training

O Search space & models. First, we define the search space in terms of a range of operators options per layer in the network that are valid choices to form a network. This search space resides as a whole on the server and is only partially communicated to participating clients of a training round to keep communication overheads minimal. Specific models (i.e. paths) consist of selections of one operator option per layer, sampled in a single-path-one-shot manner [28] on-device per local iteration.

① Subspace sampling. It is obvious that communicating the whole space of operators along with the associated weights to each device becomes quickly intractable, especially bearing in mind that communication is usually a primary bottleneck in Federated Learning [39, 50]. To this direction, FedorAS adopts a uniform parameter size budget, $B_{\Phi_{\text{comm}}}$, and samples² the search space for operators until this limit is hit (Eq. 2). Setting the limit to half the size of a typical network deployed for a task worked sufficiently well in our experiments and in fact accelerated convergence (Sec. 4.4).

$$\sum_{l=0}^{L} \sum_{o \in \mathbb{O}_{l}} \mathbb{1}_{\hat{\mathbb{O}}_{l}}(o) \Phi_{\text{comm}}(o) < B_{\Phi_{\text{comm}}}, \hat{\mathbb{O}}_{l} \subseteq \mathbb{O}_{l}$$
 (2)

where L is the number of layer in the supernet, \mathbb{O}_l the candidate and \mathbb{O}_l the selected operations in layer l, \mathbb{I} a unit vector of valid operations and Φ_{comm} a measure of DNN size (e.g. #parameters).

²Non-parametric operations are always sent downstream and layers without non-parametric options are prioritised to guarantee a valid network.

In terms of sampling strategies, we experimented with uniform operator sampling, which we found to work sufficiently well and provide uniform coverage over the search space. Different strategies that prioritise the sampling of certain operations is left as future work. Last, it is worth noting that a different subspace (not necessarily mutex) is selected for each participating client in each round.

2 Client-side sampling & local training. Participating clients receive the subspace sampled on the server, $\{\hat{\mathbb{O}}_l\}_{l\in[0;L]}$, from which they sample a single operator on every layer. This constitutes a path along the supernet (p_L) representing a single model. For every batch, clients sample paths that do not surpass the assigned training budget $B_{\Phi_{\text{train}}}^{\text{Tier}}$. Throughout this work, we consider $\Phi_{\text{train}}(\cdot)$ to be a cost function that counts the FLOPs of a given operator. This FLOPs limit is defined per tier so that a network does not exceed the capabilities of the target device. Path sampling is performed randomly across the valid (locally available) operations of each layer to ensure uniform coverage of the search space (Eq. 3). Alternative strategies, such as probabilistic sampling are left as future work.

$$p_L = \bigcup_{l \in [0;L]} o_l \sim \mathcal{U}\{\hat{\mathbb{O}}_l\} \quad \text{s.t.} \quad \sum_{l=0}^L \Phi_{\text{train}}(o_l) < B_{\Phi_{\text{train}}}^{\text{Tier}}$$
(3)

After having sampled the path, a model is created and gets a forward and backward pass from the input sample at hand, in a single-path one-shot manner [28]. The number of samples passing through each operator are kept and communicated back to the server, along with the updates, for properly weighting updated parameters upon aggregation, as we will see next. Operator updates coming from single clients are dropped for privacy reasons. Last but not least, both the batch size and the number of local epochs are hyperparameters that alter the amount of local exploration happening at each client. A utility-overhead balance needs to be met, however, to ensure the overhead is kept minimal.

3 Aggregation with OPA. An operator gets stochastically exposed to clients data. This stems from subspace sampling and client-side path sampling. As such, naively aggregating updates in an equi-weighed manner (Plain-Avg) or total samples residing a client (FedAvg [57]) would not reflect the training experience during a round. For this reason, we propose OPA, OPerator Aggregation, an aggregation method that weighs updates based on the relative experience of an operator across all clients that have updated that operator. Concretely, for each operation we track the number of examples updating its weights for each client. Then, upon aggregation, for searchable operation o_l , we normalise over all the updates of that specific operator across clients. Formally put:

$$\omega_g^{(t+1)}(o_l) = \sum_{i \in K}^{|k|} \frac{|D_{(i,o_l,t)}|}{\sum_{\forall j \in [0,k-1]} |D_{(j,o_l,t)}|} \omega_i^{(t)}(o_l)$$
(4)

where $\omega_g^{(t)}(\cdot)$ are global weights, $\omega_i^{(t)}(\cdot)$ are local weights of client i at global step t and $|D(i,o_l,t)|$ is the number of samples having backpropagated through an operator o_l for client i in round t.

3.2 Model Search & Validation

After training the supernet, a search phase is implemented to discover the best trained architecture per device tier. Models are sampled with NSGA-II [23] and evaluated on a global validation set.

NSGA-II is an evolutionary multi-objective genetic search algorithm that combines the elitist principle with diversity perservation (crowding distance) for candidate selection that are crossed via tournament selection for subsequent mutation generation. Our rationale behind selecting NSGA-II algorithm for our search is the fact that it is multi-objective and allows us for efficient space exploration with the goal of optimising for model size in a specific tier and accuracy. Other search algorithms can be used in place of NSGA-II, based on the objective at hand. At the end of this stage, we have a model architecture per tier, already encompassing knowledge across devices of different tiers, which serves as initialisation for further training.

3.3 Fine-tuning Phase

Subsequently, we move to train each of the previously produced models in a federated manner across all eligible clients. This means that architectures falling in a specific tier in terms of footprint can be trained across clients belonging to that tier and above. Our hypothesis here is that compared to regular FL where one needs to trade off capacity of participation, FedorAS allows for better generalisation

due to knowledge sharing through its supernet structure. Here we use conventional FedAvg and partial client participation per round (see Section 2), again with the goal of training a single network per tier, but without the nuisance of stragglers.

4 Evaluation

This section provides a thorough evaluation of FedorAS across different tasks to show its performance and generality. Extra results and complete details over the experimental setup are in the Appendix.

4.1 Experimental Setup

Datasets. Datasets are summarised in Tab. 1. We partition CIFAR-10/100 following the Latent Dirichlet Allocation (LDA) partitioning [35], with each client receiving approximately equisized training sets. For CIFAR-10, we consider $\alpha \in \{1000, 1.0, 0.1\}$ configurations, while for CIFAR-100, we adopt $\alpha = 0.1$ as in [66]. The remaining datasets come naturally partitioned.

Dataset	Search Space	Number Clients	Number Examples	Target Task
CIFAR10	CNN-L	100	50K	Image classification
CIFAR100	CNN-L	500	50K	Image classification
Speech Commands	CNN-S	2,112	105.8K	Keyword Spotting
Shakespeare	RNN	715	38K	Next char. prediction

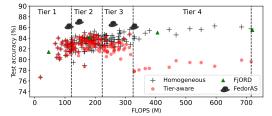


Table 1: High level overview of the datasets considered for evaluating FedorAS. More details about datasets and search spaces in the Appendix.

Figure 3: FedorAS surpasses the performance of models across tiers, even for unrestricted settings. CIFAR-10 (non-IID, α =1.0)

Search space. The adopted search spaces are specific to the dataset and task at hand, both in terms of size and type of operators. In general, we assume our highest tier of model sizes to coincide with a typical network footprint used for that task in the FL literature (e.g. ResNet-18 for CIFAR-10). Nevertheless, there may be operators in the space that cannot be sampled in some tiers due to their footprint. FedorAS sets the communication budget $B_{\Phi_{\text{comm}}}$ to be half the size of the supernet.

Clusters definition. In our experiments, we cluster clients based on the amount of operations they can sustain per round of training (#FLOPs), for simplicity. Other resources (e.g. #parameters, energy consumption) can be used in place or in conjunction with FLOPs. Unless otherwise stated, clusters are equisized in terms of #devices associated with each. We assume that the largest model in the search space is the maximal size that any of the clients can handle. The minimum cost is set to the fixed cost of the network (i.e. cost of non-searchable components). Given this range, and number of clusters C, we define the first and last clusters at $prct_l, prct_r$ percentiles of a randomly sampled set of models from the search space and linearly scale the C-2 clusters in-between.

Implementation. FedorAS was implemented on top of the Flower (v0.18) [10] framework and PyTorch (v1.11.0) [61]. We run all our experiments on a private cloud cluster in a simulated manner, across four iterations each and report averages and standard deviations.

4.2 Performance evaluation

We start the evaluation by painting the landscape of performance in the cross-silo and cross-device FL settings and place FedorAS in the context of resource-efficient federated NAS in the latter setting. Specifically, we draw from the results of several baselines [33, 30, 59, 66, 47, 43] and annotate their evaluation settings and reported results in Tab. 2 across tasks. It can be seen that, in general, cross-silo settings are imposing less restrictive requirements³ in training. Concretely, they operate under full client participation and are not restricted by the capabilities of the clients (non-heterogeneous), be it in the form of computation, memory or communication bandwidth resources. Moreover, their scalability in terms of number of total participating clients is significantly lower compared to the cross-device setting, spanning for example 8 [59] or 20 clients [30]. Under these settings, one expectedly witnesses higher accuracies (e.g. rows 4-7).

³Works assume that all models can (non-heterogeneous) and do (full-participation) run everywhere.

Table 2: Comparison of selected models obtained with FedorAS with relevant state-of-the-art models from the literature. Perf. – performance, S. – searching, T. – training.

	Method	Perf.	FLOPs (M)	Param. (M)	S. Cost [†]	T. Cost [†]	Setting	Notes
CIFA	AR-10							
1	FjORD $p = 1.0[33]$	84.69	264.4±191.87	11.4		1×10×500	c.device	non-LDA
2	FiORD $p = 1.0 \text{ (KD)}[33]$	85.56	264.4 ± 191.87	11.4	-	$1\times10\times500$	c.device	non-LDA
3	$FjORD_p = 0.4 \text{ (KD)}[33]$	84.11	57.0 ± 34.0	2.0	-	$1\times10\times500$	c.device	non-LDA
4	SPIDER [59]	92.00 ± 2.00	$62.0\pm?$	0.3	$? \times 8 \times (60 + 260)$	$? \times 8 \times 680$	c.silo	$\alpha = 0.2, 8 \text{ clients}$
5	FedNAS [30]	90.70 ± 2.40	-	4.0	$5\times20\times50$?	c.silo	$\alpha = 0.5, 20 \text{ clients}$
6	FedorAS best	86.88 ± 0.32	148.0	2.74	50×10×500	$1 \times 6 \times 100$	c.device	a - 1.0. 100 aliants
7	FedorAS avg.	86.30 ± 0.41	183.0 ± 25.2	2.81 ± 0.32	30×10×300	1×0×100	c.aevice	$\alpha = 1.0$, 100 clients
CIFA	R-100 (500 clients, $\alpha =$	0.1)						
9	ResNet-18 FedAvg[66]	44.70	1,112	11.4		1×10×4000		GroupNorm [75]
10	ResNet-18 FedAdam[66]	52.50	1,112	11.4	-	$1 \times 10 \times 4000$		GroupNorm [75]
11	FedorAS End2End	63.93	89.4	1.62	-	$1 \times 10 \times 4000$	c.device	FedAvg aggr.
12	FedorAS best	46.02	162.0	2.27	25 10 750	1		2 22
13	FedorAS avg.	45.84 ± 0.18	214 ± 7.6	2.32 ± 0.34	$25 \times 10 \times 750$	$1\times6\times100$		
Spee	ch Commands							
14	Oort [43]	62.20	4,761 [‡]	21.29		>50h		ResNet34, FedYoGi[66]
15	PyramidFL [47]	63.84	4,761 [‡]	21.29	-	10.3h	c.device	ResNet34, FedProx[66]
16	FedorAS best	70.10	10.0	0.63	50 21 750	1 21 100	c.aevice	,
17	FedorAS avg.	68.49 ± 1.47	11.87 ± 0.66	0.71 ± 0.06	$50 \times 21 \times 750$	$1\times21\times100$		_
Shak	espeare							
18	$RNN_p = 1.0[33]$	3.98	34.6	0.214		1×10×500		
19	RNN $p = 1.0 \text{ (KD)}[33]$	3.87	34.6	0.214	-	$1\times10\times500$		_
20	RNN $p = 0.4 \text{ (KD)}[33]$	3.91	6.4	0.040	-	$1\times10\times500$	c.device	_
21	FedorAS best	3.34	13.4	0.167	5×16×500	1×16×100		
22	FedorAS avg.	3.38 ± 0.04	11.75 ± 0.43	0.146 ± 0.005	3×10×300	1×10×100		_

[†] Reported as local_epochs × clients_per_round × rounds or as wall time (hrs), ‡Assumed 40×51 input MFCC features[79]

On the other hand, compared to systems that come from heterogeneous FL [33], we see that the more degrees of freedom exposed in our setting result in better results, for Shakespeare and even under non-IID settings for CIFAR-10 (rows 1-3 vs. 6-7). The same is witnessed with client selection baselines [43, 47] (rows 14-17). Last, compared normal FL baselines, Fedoras performs on par with FedAvg (rows 9, 13-14) and when the architectures are trained end-to-end in a federated manner, it surpasses even the FedAdam baseline (rows 9-12).

4.3 Supernet weight-sharing with FedorAS

In this section, we evaluate the impact of weight sharing through FedorAS' supernet. To this end, we compare the performance of FedorAS' models to the same architectures models, but trained end-to-end in a federated manner, across all four datasets. Results are presented in Tab. 3.

Training on the same task. The standard setting across datasets is that we first train with FedorAS across the three stages described in Sec. 3. Subsequently, we take the output architectures from our system, randomly initialise them and train end-to-end in a federated manner, where each model trains across all eligible clients (tier and above). With this comparison, we aim to showcase that FedorAS not only comes up with better architectures, but it also effectively transfers knowledge between tiers through its supernet structure and OPA aggregation scheme. Indeed, we can see in all cases models belonging to the most restricted tiers (least amount of capable clients) benefit from being initialised from a supernet. The improvement is further magnified as non-IID-ness increases, leading to increases of up to 15 p.p. over random initialisation. Interestingly, we also see that in many cases low-tier models seem to benefit – we attribute this to the fact that, by being a part of the supernet, their weights are also updated in a context of much larger models which allows them to eventually reach better minima. Regardless of what initialisation is used, we can see that models found by FedorAS present state-of-the-art performance, as already shown in Table 2.

Training on different tasks. Specifically for CIFAR-100 and SpeechCommands, we also create a second scenario, where not all clients train in the same domain of labels. For CIFAR-100, there are 20 superclasses that are coarse-grained categories of the 100 standard labels. In contrast, for SpeechCommands, there are 12 and 35-class label sets, with the latter annotating the "other" class more specifically. In both cases, we assume a non-uniform distribution of clients to clusters, assuming that most data (75-80%) reside on lower-tier devices, whereas the two higher tier-devices (holding 20-25% of data) can train on the fine-grained label set. Our aim is to test whether few data allocation on the high tier devices can benefit from the knowledge and feature extraction learned from the coarse-grained label set. We adopt two different setups. For CIFAR-100, we train both tasks

Table 3: Models discovered by FedorAS benefit from weight sharing across tiers compared to models using the same architecture but trained end-to-end on clients that support them. Models derived from a FedorAS supernet outperform their baselines by large margins in most cases. First part: accuracy, second part: perplexity.

Dataset	Clients	Setting	Partitioning	Mode	Class	es	Tie	r 1	Tier 2		Tier 3	Tier 4
			${\rm IID}_{\alpha=1000}$	FedorAS End2End	10		89.40 89.05		89.60±0.1 87.84±0.3			89.24±0.29 81.27±0.81
CIFAR-10	100	Standard	non-IID $_{\alpha=1.0}$	FedorAS End2End	10		85.99 87.12		86.30±0.4 86.29±0.8			85.58±0.55 80.10±1.92
			non-IID $_{\alpha=0.1}$	FedorAS End2End	10		81.01 70.61		81.53±0.2 70.30±1.9			80.85±0.28 64.87±1.48
	500	Standard	non-IID $_{\alpha=0.1}$	FedorAS End2End	100		45.25 36.30		45.84±0.1 39.26±1.2			45.07±0.71 36.77±1.32
CIFAR-100		Multi-task	non-IID $_{\alpha=0.1}$	FedorAS End2End	.701>	100	57.93 41.64		57.86±0.7 42.45±0.5			37.68±0.73 21.28±1.26
Speech		Standard	given	FedorAS End2End	12		80.19 81.92	_	80.47±1.6 79.94±0.8		—	80.56±0.40 79.36±1.67
Commands	2112	Transfer	given	FedorAS End2End	1.7>	35	67.06 64.99		66.87±1.85		—	68.49±1.47 66.84±0.87
Dataset	Clients	Setting 1	Partitioning	Mode	Classes	Tie	er 1	Tier	2 Tie	r 3	Tier 4	Tier 5
Shakespeare	715	Standard	given	FedorAS End2End	90		±0.01 ±0.03	3.39±0 3.50±0			$3.40 \pm 0.01 \atop 3.52 \pm 0.07$	$\substack{3.42 \pm 0.01 \\ 3.60 \pm 0.04}$

[†] Trained only on clients belonging to Tier 3 and 4.

simultaneously, having essentially two distinct linear layers across tiers (1,2) and (3,4). We call this setup multi-task. On the other hand, for SpeechCommands, we train all clients on the same coarse domain and subsequently transfer learn a fine-grained 35 classes linear layer for the client of tiers (3,4). We fine-tune the linear layer keeping the rest of the network frozen for 25 epochs and then allow for finetuning of the whole network for another 100.

In both cases FedorAS learns better models and transfer knowledge from the low-tiers to high-tiers and vice-versa through weight sharing of the supernet. Indicatively, for CIFAR-100 we are able to achieve +14.91 p.p (percentage points) of accuracy compared to training the same architectures end-to-end on eligible devices. Similarly, we achieve +1.6 p.p higher accuracy for SpeechCommands.

4.4 Ablation study

Here we measure the contribution of specific components of FedorAS to the quality and performance of these models. To this direction, we firstly compare the performance of our system's aggregation compared to naive averaging. Subsequently, we measure the impact of sending smaller subspaces to clients for supernet training. We provide indicative results CIFAR-10 (non-IID, α =1.0).

OPA vs. naive averaging. OPA compared to naive FedAvg leeds to increased accuracy by +1.2, +0.9, +1.01 and +0.9 p.p. for tiers 1-4, respectively.

Subspace sampling size. FedorAS samples the supernet before communicating it to a client. For CIFAR-10 ($\alpha=1.0$) and when $B_{\Phi_{\text{comm}}}$ is set to 22.3M parameters (i.e. allowing sending whole supernet), FedorAS yields 85.475%, 86.725%, 86.5% average accuracies across tiers for full, 1/2 and 1/4 of the size of the search space, respectively. Thus, not only is the overhead of communication reduced with FedorAS, but convergence to the same level of accuracy is faster. We hypothesise that this is due a better balance in the exploration vs. exploitation trade-off.

5 Related Work

Data and system heterogeneity. Traditionally, works on heterogeneous FL have been focused on tackling the statistical data heterogeneity [68, 48, 34, 27, 53] or minimising the upstream communication cost [45, 41, 72, 29, 5] of sending updates from client to servers, as the primary bottleneck in the federated training process. However, it has become apparent that computational disparity becomes an equally important barrier for contributing knowledge in FL. As such, lately, there has been a line of work focusing on this very problem, where the discrepancy between the dynamics of different clients affects the convergence rate or fairness of the deployed system. Specifically, such solutions draw from efficient ML and attempt to dynamically alter the footprint of local models my means of structured (PruneFL [37]), unstructured (Adaptive Federated Dropout [13]) or importance-based pruning

(FjORD [33]), quantisation (AQFL [2]), low-rank factorisation (FedHM [76]), sparsity-inducing training (ZeroFL [63]) or distillation (GKT [31]). However, each approach has limitations, either because they involve extra training overhead [31] and residence of multiple DNN copies in memory [2], or because they require specialised hardware for performance gains ([63, 13]). Last, some of the architectural changes proposed may not offer the degrees of freedom that NAS exposes [33, 76].

Federated NAS. The concept of performing NAS in a federated setting has been visited before in the literature [30, 59, 77, 78, 54]. However, current solutions vary greatly in their approaches and goals, with most of them being applied and applicable to the cross-silo setting, where full participation and small number of participants are expected. Specifically, one of the first works in the area was FedNAS [30], which adopts a DARTS-based approach and aims to find a globally good model for all clients, to be personalised at a later stage. This approach requires the whole supernet to be transmitted and kept in memory for architectural updates, which leads to excessive requirements that make it largely inapplicable for cross-device setups spanning many clients of limited capabilities partially participating in training. To mitigate this requirement, [77] proposes an RL-based approach for FL-based NAS, where they sample a series of models to be trained on each round on clients Despite the intention, their three-phase process (pre-train, search, train) still incurs significant overheads. A somewhat different approach is adopted by HAFL [54], which leverages graph hypernetworks as a means to generate outputs of a model. While interesting, performance and scalability are not on par with current state-of-the-art. On the front of personalisation, FedPNAS [6] searches for architectures with a shared based component across clients and a personalised component. However, this work is only aimed at IID vision tasks and involves a meta-step for personalisation, which increases training overheads significantly. At the other extreme for cross-silo personalised FL, SPIDER [59] aims at finding personalised architectures per client. It requires the whole space on-device and federation is accomplished through a second static on-device network. These non-negligible overheads make porting this approach to the cross-device setting non-trivial.

In contrast, FedorAS brings Federated NAS to the cross-device setting and is designed with resource efficiency and system heterogeneity in mind. This way, communication and computation cost is kept within the defined limits, respecting the runtime on constrained devices. Crucially, our system does not assume full participation of clients and is able to efficiently exchange knowledge through the supernet weight sharing and generalise across different modalities and granularity of tasks.

6 Conclusion

In this work, we have presented FedorAS, a system that performs resource-efficient federated NAS in the cross-device setting. We have shown that our techniques leads to better results across modalities and tasks. We hope that this work will act as a first step towards bridging the communities of FL and NAS, leading to better model architectures that respect users' privacy.

References

- [1] Mohamed S Abdelfattah, Abhinav Mehrotra, Łukasz Dudziak, and Nicholas Donald Lane. Zero-cost proxies for lightweight NAS. In *International Conference on Learning Representations (ICLR)*, 2021.
- [2] Ahmed M Abdelmoniem and Marco Canini. Towards mitigating device heterogeneity in federated learning via adaptive model quantization. In *Proceedings of the 1st Workshop on Machine Learning and Systems*, EuroMLSys '21, pages 96–103, New York, NY, USA, April 2021. Association for Computing Machinery.
- [3] Mario Almeida, Stefanos Laskaridis, Ilias Leontiadis, Stylianos I Venieris, and Nicholas D Lane. EmBench: Quantifying Performance Variations of Deep Neural Networks across Modern Commodity Devices. In The 3rd International Workshop on Deep Learning for Mobile Systems and Applications (EMDL), pages 1–6, 2019.
- [4] Mario Almeida, Stefanos Laskaridis, Abhinav Mehrotra, Lukasz Dudziak, Ilias Leontiadis, and Nicholas D. Lane. Smart at what cost? characterising mobile deep neural networks in the wild. In *Proceedings of the 21st ACM Internet Measurement Conference*, IMC '21, page 658–672, New York, NY, USA, 2021. Association for Computing Machinery.
- [5] Mohammad Mohammadi Amiri, Deniz Gunduz, Sanjeev R Kulkarni, and H Vincent Poor. Federated Learning with Quantized Global Model Updates. *arXiv preprint arXiv:2006.10672*, 2020.
- [6] Anonymous. Personalised neural architecture search for federated learning.
- [7] James Henry Bell, Kallista A Bonawitz, Adrià Gascón, Tancrède Lepoint, and Mariana Raykova. Secure Single-Server aggregation with (Poly)Logarithmic overhead. In Proceedings of the 2020 ACM SIGSAC

- Conference on Computer and Communications Security, pages 1253–1269. Association for Computing Machinery, New York, NY, USA, October 2020.
- [8] Gabriel Bender, Pieter-Jan Kindermans, Barret Zoph, Vijay Vasudevan, and Quoc V. Le. Understanding and simplifying one-shot architecture search. In *International Conference on Machine Learning (ICML)*, 2018.
- [9] Axel Berg, Mark O'Connor, and Miguel Tairum Cruz. Keyword Transformer: A Self-Attention Model for Keyword Spotting. In *Proc. Interspeech* 2021, pages 4249–4253, 2021.
- [10] Daniel J. Beutel, Taner Topal, Akhil Mathur, Xinchi Qiu, Titouan Parcollet, and Nicholas D. Lane. Flower: A friendly federated learning research framework, 2020.
- [11] Keith Bonawitz et al. Towards Federated Learning at Scale: System Design. In *Proceedings of Machine Learning and Systems (MLSys)*, 2019.
- [12] Keith Bonawitz, Vladimir Ivanov, Ben Kreuter, Antonio Marcedone, H Brendan McMahan, Sarvar Patel, Daniel Ramage, Aaron Segal, and Karn Seth. Practical secure aggregation for Privacy-Preserving machine learning. In *Proceedings of the 2017 ACM SIGSAC Conference on Computer and Communications Security*, CCS '17, pages 1175–1191, New York, NY, USA, October 2017. Association for Computing Machinery.
- [13] Nader Bouacida, Jiahui Hou, Hui Zang, and Xin Liu. Adaptive federated dropout: Improving communication efficiency and generalization for federated learning. In *IEEE INFOCOM 2021 IEEE Conference on Computer Communications Workshops (INFOCOM WKSHPS)*, pages 1–6, 2021.
- [14] James Bradbury, Stephen Merity, Caiming Xiong, and Richard Socher. Quasi-recurrent neural networks. In *International Conference on Learning Representations (ICLR)*, 2017.
- [15] H Brendan McMahan, Daniel Ramage, Kunal Talwar, and Li Zhang. Learning differentially private recurrent language models. October 2017.
- [16] Andrew Brock, Theo Lim, James M. Ritchie, and Nick Weston. SMASH: One-shot model architecture search through hypernetworks. In *International Conference on Learning Representations (ICLR)*, 2018.
- [17] Han Cai, Ligeng Zhu, and Song Han. ProxylessNAS: Direct neural architecture search on target task and hardware. In *International Conference on Learning Representations (ICLR)*, 2019.
- [18] Sebastian Caldas, Sai Meher Karthik Duddu, Peter Wu, Tian Li, Jakub Konečný, H Brendan McMahan, Virginia Smith, and Ameet Talwalkar. Leaf: A benchmark for federated settings. arXiv preprint arXiv:1812.01097, 2018.
- [19] Kyunghyun Cho, Bart van Merrienboer, Dzmitry Bahdanau, and Yoshua Bengio. On the properties of neural machine translation: Encoder-decoder approaches, 2014.
- [20] D. Coimbra de Andrade, S. Leo, M. Loesener Da Silva Viana, and C. Bernkopf. A neural attention model for speech command recognition. ArXiv e-prints, August 2018.
- [21] Marius Cordts, Mohamed Omran, Sebastian Ramos, Timo Scharwächter, Markus Enzweiler, Rodrigo Benenson, Uwe Franke, Stefan Roth, and Bernt Schiele. The cityscapes dataset. In CVPR Workshop on The Future of Datasets in Vision, 2015.
- [22] S. Davis and P. Mermelstein. Comparison of parametric representations for monosyllabic word recognition in continuously spoken sentences. *IEEE Transactions on Acoustics, Speech, and Signal Processing*, 28(4):357–366, 1980.
- [23] K. Deb, A. Pratap, S. Agarwal, and T. Meyarivan. A fast and elitist multiobjective genetic algorithm: Nsga-ii. *IEEE Transactions on Evolutionary Computation*, 6(2):182–197, 2002.
- [24] Jia Deng, Wei Dong, Richard Socher, Li-Jia Li, Kai Li, and Li Fei-Fei. Imagenet: A large-scale hierarchical image database. In 2009 IEEE Conference on Computer Vision and Pattern Recognition, pages 248–255, 2009.
- [25] Xuanyi Dong and Yi Yang. Searching for a robust neural architecture in four gpu hours. In Proceedings of the IEEE Conference on Computer Vision and Pattern Recognition (CVPR), pages 1761–1770, 2019.
- [26] Łukasz Dudziak, Thomas Chau, Mohamed Abdelfattah, Royson Lee, Hyeji Kim, and Nicholas Lane. Brp-nas: Prediction-based nas using gcns. In H. Larochelle, M. Ranzato, R. Hadsell, M. F. Balcan, and H. Lin, editors, Advances in Neural Information Processing Systems, volume 33, pages 10480–10490. Curran Associates, Inc., 2020.
- [27] Alireza Fallah, Aryan Mokhtari, and Asuman Ozdaglar. Personalized Federated Learning with Theoretical Guarantees: A Model-Agnostic Meta-Learning Approach. Advances in Neural Information Processing Systems (NeurIPS), 2020.
- [28] Zichao Guo, Xiangyu Zhang, Haoyuan Mu, Wen Heng, Zechun Liu, Yichen Wei, and Jian Sun. Single path one-shot neural architecture search with uniform sampling. In *European Conference on Computer Vision*, pages 544–560. Springer, 2020.

- [29] Pengchao Han, Shiqiang Wang, and Kin K Leung. Adaptive Gradient Sparsification for Efficient Federated Learning: An Online Learning Approach. In *IEEE International Conference on Distributed Computing Systems (ICDCS)*, 2020.
- [30] C He, M Annavaram, and S Avestimehr. Fednas: Federated deep learning via neural architecture search. *arXiv e-prints*, 2020.
- [31] Chaoyang He, Murali Annavaram, and Salman Avestimehr. Group knowledge transfer: Federated learning of large cnns at the edge. Advances in Neural Information Processing Systems, 33:14068–14080, 2020.
- [32] Sepp Hochreiter and Jürgen Schmidhuber. Long short-term memory. Neural Comput., 9(8):1735–1780, nov 1997.
- [33] Samuel Horvath, Stefanos Laskaridis, Mario Almeida, Ilias Leontiadis, Stylianos I Venieris, and Nicholas D Lane. Fjord: Fair and accurate federated learning under heterogeneous targets with ordered dropout. *arXiv* preprint arXiv:2102.13451, 2021.
- [34] Kevin Hsieh, Amar Phanishayee, Onur Mutlu, and Phillip Gibbons. The Non-IID Data Quagmire of Decentralized Machine Learning. In *International Conference on Machine Learning (ICML)*, 2020.
- [35] Tzu-Ming Harry Hsu, Hang Qi, and Matthew Brown. Measuring the effects of non-identical data distribution for federated visual classification. *arXiv* preprint arXiv:1909.06335, 2019.
- [36] Andrey Ignatov, Radu Timofte, Andrei Kulik, Seungsoo Yang, Ke Wang, Felix Baum, Max Wu, Lirong Xu, and Luc Van Gool. Ai benchmark: All about deep learning on smartphones in 2019. In *International Conference on Computer Vision (ICCV) Workshops*, 2019.
- [37] Yuang Jiang, Shiqiang Wang, Víctor Valls, Bong Jun Ko, Wei-Han Lee, Kin K. Leung, and Leandros Tassiulas. Model pruning enables efficient federated learning on edge devices. *IEEE Transactions on Neural Networks and Learning Systems*, pages 1–13, 2022.
- [38] William M. Fisher John S. Garofolo, Lori F. Lamel et al. Timit acoustic-phonetic continuous speech corpus. 1983.
- [39] Peter Kairouz, H Brendan McMahan, Brendan Avent, Aurélien Bellet, Mehdi Bennis, Arjun Nitin Bhagoji, Keith Bonawitz, Zachary Charles, Graham Cormode, Rachel Cummings, et al. Advances and open problems in federated learning. arXiv preprint arXiv:1912.04977, 2019.
- [40] Jiawen Kang, Zehui Xiong, Dusit Niyato, Shengli Xie, and Junshan Zhang. Incentive mechanism for reliable federated learning: A joint optimization approach to combining reputation and contract theory. *IEEE Internet of Things Journal*, 6(6):10700–10714, 2019.
- [41] Jakub Konečný, H. Brendan McMahan, Felix X. Yu, Peter Richtarik, Ananda Theertha Suresh, and Dave Bacon. Federated Learning: Strategies for Improving Communication Efficiency. In *NeurIPS Workshop on Private Multi-Party Machine Learning*, 2016.
- [42] Alex Krizhevsky. Learning multiple layers of features from tiny images. Technical report, 2009.
- [43] Fan Lai, Xiangfeng Zhu, Harsha V. Madhyastha, and Mosharaf Chowdhury. Oort: Efficient federated learning via guided participant selection. In 15th USENIX Symposium on Operating Systems Design and Implementation (OSDI 21), pages 19–35. USENIX Association, July 2021.
- [44] Hayeon Lee, Sewoong Lee, Song Chong, and Sung Ju Hwang. Help: Hardware-adaptive efficient latency prediction for nas via meta-learning. In Advances in Neural Information Processing Systems (NeurIPS), 2021.
- [45] Ang Li, Jingwei Sun, Pengcheng Li, Yu Pu, Hai Li, and Yiran Chen. Hermes: an efficient federated learning framework for heterogeneous mobile clients. In *Proceedings of the 27th Annual International Conference on Mobile Computing and Networking*, MobiCom '21, pages 420–437, New York, NY, USA, October 2021. Association for Computing Machinery.
- [46] Changlin Li, Jiefeng Peng, Liuchun Yuan, Guangrun Wang, Xiaodan Liang, Liang Lin, and Xiaojun Chang. Blockwisely supervised neural architecture search with knowledge distillation. In *Proceedings of the IEEE/CVF Conference on Computer Vision and Pattern Recognition (CVPR)*, 2020.
- [47] Chenning Li, Xiao Zeng, Mi Zhang, and Zhichao Cao. Pyramidfl: A fine-grained client selection framework for efficient federated learning.
- [48] Daliang Li and Junpu Wang. FedMD: Heterogenous Federated Learning via Model Distillation. In *NeurIPS* 2019 Workshop on Federated Learning for Data Privacy and Confidentiality, 2019.
- [49] Tian Li, Shengyuan Hu, Ahmad Beirami, and Virginia Smith. Ditto: Fair and robust federated learning through personalization. In *International Conference on Machine Learning*, pages 6357–6368. PMLR, 2021.
- [50] Tian Li, Anit Kumar Sahu, Ameet Talwalkar, and Virginia Smith. Federated Learning: Challenges, Methods, and Future Directions. *IEEE Signal Processing Magazine*, 2020.

- [51] Tian Li, Anit Kumar Sahu, Manzil Zaheer, Maziar Sanjabi, Ameet Talwalkar, and Virginia Smith. Federated optimization in heterogeneous networks. *arXiv preprint arXiv:1812.06127*, 2018.
- [52] Tian Li, Maziar Sanjabi, Ahmad Beirami, and Virginia Smith. Fair resource allocation in federated learning. In *International Conference on Learning Representations*, 2020.
- [53] Tian Li, Maziar Sanjabi, Ahmad Beirami, and Virginia Smith. Fair Resource Allocation in Federated Learning. In *International Conference on Learning Representations (ICLR)*, 2020.
- [54] Or Litany, Haggai Maron, David Acuna, Jan Kautz, Gal Chechik, and Sanja Fidler. Federated learning with heterogeneous architectures using graph hypernetworks, 2022.
- [55] Hanxiao Liu, Karen Simonyan, and Yiming Yang. DARTS: Differentiable architecture search. In *International Conference on Learning Representations (ICLR)*, 2019.
- [56] Renqian Luo, Fei Tian, Tao Qin, Enhong Chen, and Tie-Yan Liu. Neural architecture optimization. In Proceedings of the 32nd International Conference on Neural Information Processing Systems, NIPS'18, page 7827–7838, Red Hook, NY, USA, 2018. Curran Associates Inc.
- [57] Brendan McMahan, Eider Moore, Daniel Ramage, Seth Hampson, and Blaise Aguera y Arcas. Communication-efficient learning of deep networks from decentralized data. In *Artificial intelligence and statistics*, pages 1273–1282. PMLR, 2017.
- [58] Bert Moons, Parham Noorzad, Andrii Skliar, Giovanni Mariani, Dushyant Mehta, Chris Lott, and Tijmen Blankevoort. Distilling optimal neural networks: Rapid search in diverse spaces. arXiv:2012.08859, 2020.
- [59] Erum Mushtaq, Chaoyang He, Jie Ding, and Salman Avestimehr. SPIDER: Searching personalized neural architecture for federated learning. December 2021.
- [60] Vassil Panayotov, Guoguo Chen, Daniel Povey, and Sanjeev Khudanpur. Librispeech: an asr corpus based on public domain audio books. In Acoustics, Speech and Signal Processing (ICASSP), 2015 IEEE International Conference on, pages 5206–5210. IEEE, 2015.
- [61] Adam Paszke, Sam Gross, Francisco Massa, Adam Lerer, James Bradbury, Gregory Chanan, Trevor Killeen, Zeming Lin, Natalia Gimelshein, Luca Antiga, Alban Desmaison, Andreas Kopf, Edward Yang, Zachary DeVito, Martin Raison, Alykhan Tejani, Sasank Chilamkurthy, Benoit Steiner, Lu Fang, Junjie Bai, and Soumith Chintala. PyTorch: An Imperative Style, High-Performance Deep Learning Library. In Advances in Neural Information Processing Systems (NeurIPS), pages 8026–8037, 2019.
- [62] Hieu Pham, Melody Guan, Barret Zoph, Quoc Le, and Jeff Dean. Efficient neural architecture search via parameters sharing. In *International Conference on Machine Learning (ICML)*, pages 4095–4104, 2018.
- [63] Xinchi Qiu, Titouan Parcollet, Javier Fernandez-Marques, Pedro Porto Buarque de Gusmao, Daniel J Beutel, Taner Topal, Akhil Mathur, and Nicholas D Lane. A first look into the carbon footprint of federated learning. arXiv preprint arXiv:2102.07627, 2021.
- [64] Mirco Ravanelli, Philemon Brakel, Maurizio Omologo, and Yoshua Bengio. Light gated recurrent units for speech recognition. *IEEE Transactions on Emerging Topics in Computational Intelligence*, 2(2):92–102, apr 2018.
- [65] Mirco Ravanelli, Titouan Parcollet, Peter Plantinga, Aku Rouhe, Samuele Cornell, Loren Lugosch, Cem Subakan, Nauman Dawalatabad, Abdelwahab Heba, Jianyuan Zhong, Ju-Chieh Chou, Sung-Lin Yeh, Szu-Wei Fu, Chien-Feng Liao, Elena Rastorgueva, François Grondin, William Aris, Hwidong Na, Yan Gao, Renato De Mori, and Yoshua Bengio. SpeechBrain: A general-purpose speech toolkit, 2021. arXiv:2106.04624.
- [66] Sashank J. Reddi, Zachary Charles, Manzil Zaheer, Zachary Garrett, Keith Rush, Jakub Konečný, Sanjiv Kumar, and Hugh Brendan McMahan. Adaptive federated optimization. In *International Conference on Learning Representations*, 2021.
- [67] Han Shi, Renjie Pi, Hang Xu, Zhenguo Li, James Kwok, and Tong Zhang. Bridging the gap between sample-based and one-shot neural architecture search with bonas. In H. Larochelle, M. Ranzato, R. Hadsell, M. F. Balcan, and H. Lin, editors, *Advances in Neural Information Processing Systems*, volume 33, pages 1808–1819. Curran Associates, Inc., 2020.
- [68] Virginia Smith, Chao-Kai Chiang, Maziar Sanjabi, and Ameet S Talwalkar. Federated Multi-Task Learning. In Advances in Neural Information Processing Systems (NeurIPS), 2017.
- [69] Mingxing Tan, Bo Chen, Ruoming Pang, Vijay Vasudevan, Mark Sandler, Andrew Howard, and Quoc V. Le. MnasNet: Platform-aware neural architecture search for mobile. In *The IEEE Conference on Computer Vision and Pattern Recognition (CVPR)*, 2019.
- [70] Nguyen Truong, Kai Sun, Siyao Wang, Florian Guitton, and YiKe Guo. Privacy preservation in federated learning: An insightful survey from the gdpr perspective. *Computers & Security*, page 102402, 2021.
- [71] Roman Vygon and Nikolay Mikhaylovskiy. Learning efficient representations for keyword spotting with triplet loss. In *Speech and Computer*, pages 773–785. Springer International Publishing, 2021.

- [72] Hongyi Wang, Scott Sievert, Shengchao Liu, Zachary Charles, Dimitris Papailiopoulos, and Stephen Wright. ATOMO: Communication-Efficient Learning via Atomic Sparsification. Advances in Neural Information Processing Systems (NeurIPS), 2018.
- [73] Pete Warden. Speech commands: A dataset for limited-vocabulary speech recognition. arXiv preprint arXiv:1804.03209, 2018.
- [74] C. Wu, D. Brooks, K. Chen, D. Chen, S. Choudhury, M. Dukhan, K. Hazelwood, E. Isaac, Y. Jia, B. Jia, T. Leyvand, H. Lu, Y. Lu, L. Qiao, B. Reagen, J. Spisak, F. Sun, A. Tulloch, P. Vajda, X. Wang, Y. Wang, B. Wasti, Y. Wu, R. Xian, S. Yoo, and P. Zhang. Machine Learning at Facebook: Understanding Inference at the Edge. In 2019 IEEE International Symposium on High Performance Computer Architecture (HPCA), pages 331–344, 2019.
- [75] Yuxin Wu and Kaiming He. Group normalization. In *Proceedings of the European Conference on Computer Vision (ECCV)*, September 2018.
- [76] Dezhong Yao, Wanning Pan, Yao Wan, Hai Jin, and Lichao Sun. Fedhm: Efficient federated learning for heterogeneous models via low-rank factorization. *arXiv* preprint arXiv:2111.14655, 2021.
- [77] Dixi Yao, Lingdong Wang, Jiayu Xu, Liyao Xiang, Shuo Shao, Yingqi Chen, and Yanjun Tong. Federated model search via reinforcement learning. In 2021 IEEE 41st International Conference on Distributed Computing Systems (ICDCS), pages 830–840, July 2021.
- [78] Chunhui Zhang, Xiaoming Yuan, Qianyun Zhang, Guangxu Zhu, Lei Cheng, and Ning Zhang. Towards tailored models on private AIoT devices: Federated direct neural architecture search. February 2022.
- [79] Yundong Zhang, Naveen Suda, Liangzhen Lai, and Vikas Chandra. Hello edge: Keyword spotting on microcontrollers, 2018.
- [80] Dongzhan Zhou, Xinchi Zhou, Wenwei Zhang, Chen Change Loy, Shuai Yi, Xuesen Zhang, and Wanli Ouyang. Econas: Finding proxies for economical neural architecture search. In Proceedings of the IEEE/CVF Conference on Computer Vision and Pattern Recognition (CVPR), 2020.

A Broader Impact

Our system, FedorAS, performs federated and resource-aware NAS in the cross-device setting. Despite the benefits illustrated compared to centralised NAS and cross-silo FL solutions, running Neural Architecture Search is still a resource-demanding process, in terms of compute, memory and network bandwidth. While FedorAS's target devices can be of significantly lower TDP (i.e. smartphones and IoT devices vs. server-grade GPUs) – with consequences on the overall energy consumption of training [63] – they are resources not directly owned by the operator. As such, special care needs to be taken with respect to how many device resources are leveraged at any point in, so as not hinder the usability of the device or invoke monetary costs to the user [40].

B Limitations & Future Work

Despite the challenges address by FedorAS, our prototype has certain limitations. First and foremost, we have opted to cluster devices (i.e. in tiers) based on their FLOPS. While it is perfectly normal to divide clusters based on other criteria (e.g. memory, latency, energy) or in a multi-objective manner, we have kept it simple. Moreover, one can opt for biased sampling of i) clients participating in a round, ii) the subspace they get communicated and iii) the paths sampled from that subspace, we opted for uniform sampling for all of the above for simplicity, uniform coverage of the search space and fairness in participation. We leave the exploration of such strategies as future work. Last but not least, we have considered privacy-enhancing techniques, such as Differential Privacy [15] or Secure Aggregation [12, 7], as orthogonal to our scheme. Combining Federated NAS with such strategies can expose interesting trade-offs of exploration-exploitation-privacy budgets that could be explored in the future.

C Detailed Experimental Setup

C.1 Datasets

CIFAR-10/100. The CIFAR-10 datasets contains 10k and 50k 32x32 RGB images in its test and training sets respectively comprising ten classes. The goal is to classify these images correctly. Similarly, CIFAR-100 follows an identical partitioning but this time across 100 classes (*fine* lebels) or 20 superclasses (*coarse* labels). Both CIFAR datasets have a uniform coverage across their classes.

SpeechCommands. The Speech Commands datasets [73] is comprised of 105,829, 16KHz 1-second long audio clips of a spoken word (e.g. "yes", "up", "stop") and the task is to classify these in a 12 or 35 classes setting. The datasets comes pre-partitioned into 35 classes and in order to obtain the 12-classes version, the standard approach [9, 20, 71] is to keep 10 classes of interest (i.e. "yes", "no", "up", "down", "left", "right", "on", "off", "stop", "go"), place the remaining 25 under the "unknown" class and, introduce a new class "silence" where no spoken word appear is the audio clip. In this work we consider SpeechCommandsV2, the most recent version of this dataset. The dataset spans three disjoint set of speakers: 2112 form the training set, 256 for validation and, 250 for testing. In FedorAS, the supernet training phase makes uses of the 2112 clients in the training partition only. The results are obtained by measuring the performance of the discovered models on the data of the 250 clients comprising the test set. Data is not uniformly distributed and some clients have more data than others. This dataset is processed by first extracting MFCC [22] features from each audio clip [79, 9]. Across our experiments we extract 40 MFCC features from a MelSpectrogram where each audio signal is first sub-sampled down to 8KHz and then sampled using 40ms wide time windows strided 20ms appart. This results in 1-second audio clip being transformed into a $1\times40\times51$ input that can be passed to a CNN.

Shakespeare. This dataset is built [18, 57] from *The Complete Works of Willilam Shakespeare* and partitioned in such a way data that from each role in the play is assigned to a client. This results in a total of 1,129 partitions where the average number of samples per device is 3.7K and the standard deviation 6.2K samples. This makes Shakespeare a relatively imbalanced dataset. The task is to correctly predict the next character in a dialog given the previously seen characters in the sentence. The vocabulary considered has 86 English characters as well as four special tokens: start and end of sentence, padding and out-of-vocabulary tokens.

C.2 Search Spaces

CIFAR-10 and CIFAR-100. We use a ResNet-like search space similar to the one used in, for example, Cai et al. [17]. Specifically, our model is a feedforward model with a fixed (*i.e.* non-searchable) stem layer followed by a sequence of 3 searchable blocks, each followed by a fixed reduction block. A standard block consists of 4 searchable layers organized again in a simple feedforward manner. Operations within a standard block preserve shape of their inputs, but are allowed to change dimensions of intermediate results. On the other hand, the goal of reduction blocks is to reduce spatial resolution ($2\times$ in each dimension) and increase number of channels ($1.5\times$). Reduction blocks are fixed throughout and consists of a depthwise separable convolution 3×3 , with the first part performing spatial reduction and the second increasing the number of channels, and a standard 2×2 convolution applied to a residual link. The sequence of blocks is finished with a global average pooling per-channel and a classification layer outputting either 10 or 20/100 logits, which is the only difference between the two models. Each convolution operation is followed by a batch normalization (BN) and ReLU.

In our experiments we considered the following candidate operations:

- standard convolution 1 × 1 with BN and ReLU
- depthwise separable convolution 3×3 with expansion ratio (controlling the number of intermediate channels) set to $\{0.5,1,2\}$, with each expansion ratio being an independent choice in our search space
- MobileNet-like block consisting of a convolution with kernel size k and expansion ratio e, followed by a Squeeze-and-Excitation layer, followed by a 1×1 convolution reverting the channels expansion, we considered $\{(k=1,e=2),(k=3,e=0.5),(k=3,e=1),(k=3,e=2)\}$
- · identity operation

The stem layer was set to a 3×3 convolution outputting 64 channels.

Speech Commands. The model follows the one used for the CIFAR datasets but is made more lightweight – to roughly match what can be found in the literature – by reducing stem channels to 16 and including only 1 (resp. 2) searchable operations in the first (resp. last) two blocks. Additionally, reduction block only includes a single 1×1 convolution, that changes the number of channels, followed by a 3×3 average pooling that reduces spatial dimensions. We also include additional candidate operations:

- standard convolution 3×3
- depthwise separable convolution with kernel size 1 and expansion ratio 2

All other operations from the CIFAR model are also included.

Shakespeare. We base our design on the model used by Horvath et al. [33]. Specifically, the model is a recurrent network that begins with a fixed embedding layer outputting 8-dimensional feature vector per each input character. This is then followed by a searchable operation #1 that increases dimensionality from 8 to 128; in parallel, we have a searchable skip connection #1 operation whose output is added to the output of the operation #1. Later there is another searchable operation #2 with its own skip connection #2, both keeping the hidden dimension at 128. Again, their outputs are added and passed to the final classification layer.

Candidate operations for each of the four searchable layers are mainly the same, with minor adjustments made to make sure a valid model is always constructed. These include:

- an LSTM layer [32],
- a GRU layer [19],
- a LiGRU layer with tanh activation [64],
- a QuasiRNN layer [14],
- a simple Linear layer (no recurrent connection) followed by a sigmoid activation,
- a 1D convolution with kernel 5 spanning time dimension (looking at the current character and 4 previous ones), followed by a sigmoid activation (no normalisation),

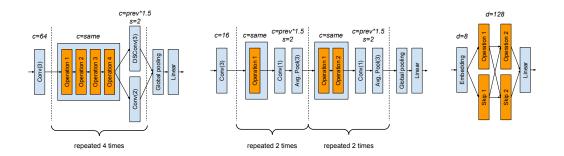


Figure 4: Summary of models used in our experiments: *left*) CIFAR-10 and CIFAR-100, *middle*) Speech Commands, *right*) Shakespeare. Blocks highlighted in blue are fixed, orange blocks represent searchable layers – see section C.2 for details. c – output channels, s – stride, d – output feature dimension, DSConv – depthwise separable convolution. Whenever a layer has more than one input they are added. All convolutions are followed by BN and ReLU. For convolution and pooling operations, numbers in parentheses represent window sizes.

- identity operation (only included in later operation, after feature dimension has been increased to 128),
- zero operation, outputting zeros of the correct shape (only included in skip connection layers).

For LiGRU and QuasiRNN we used implementations provided by the Speechbrain project [65], after minor modifications. For others, we used standard operations from PyTorch. All operations were used as unidirectional. We did not use any normalisation throughout the model.

C.3 Tiers: definition and client assignment

With FedorAS the discovery and training of architectures happens in a tier-aware fashion as a federated process. In this work we considered splitting each search space along the FLOPs dimensions (but other splits are possible, e.g. energy, peak-memory usage, etc – or a combination of these). Figure 5 illustrates the span in terms of model parameters and FLOPs of each search space presented in C.2 and the split along the FLOPs dimensions for each of them. These search spaces vary considerably in terms of size and span, which motivated us to use different number of tiers or client-to-tier assignment strategies. Table 4 shows the the FLOPs ranges considered for each tier, the number of models in those sub-spaces exposed to FedorAS as well as the ratio of models in the entire search space that fall onto each tier.

Identifying FLOPs ranges for each tier. Regardless of the dataset, we follow a common approach to divide the FLOPs dimension that each dataset spans. The main aim is to finely control how many models fall onto the smallest/largest tier, given that these are considerably sparse regions of the entire search space. If we were to evenly split the FLOPs dimension, almost no architecture would fall onto the largest tier. To simplify the process of defining where each tier's boundaries lie, we follow these steps which require two hyperparameters: (1) we construct a long array of FLOPs from models sampled from the search space and this array is then sorted from lowest to highest; then, (2) we normalise this array of FLOPs and compute the cumulative sum of such normalised array; finally, (3) we identify the lower limit of the highest tier as maximum FLOPs value found in the first $\rho N, \rho \in [0, 1]$, elements of the array where N is the number of samples taken (we found 100K to work well). Essentially, we find the FLOPs for which the approximated PDF over the FLOPS of a given search space doesn't surpass ρ . Once that FLOPs value is identified, the FLOPs range is evenly split for the tiers below and the higher limit for the largest tier becomes the maximum FLOPs a model in the search space can have. This is the approach for CIFAR-10 and CIFAR-100 as illustrated in Figure 5 (a) and (b). For SpeechCommands and Shakespeare we introduce a similar approach to give a wider range to the smallest tier. We refer to ρ_L and ρ_H as the PDF ratios to identify the boundaries splitting Tier1&2 and Tier3&4 respectively. The concrete values for each dataset as well as the FLOPs values for each tier boundary are shown in Table 4.

Table 4: This table summarises how each search space is split into tiers. Parameters ρ_L and ρ_H are used to conveniently split the FLOPs axis for each dataset and present challenging scenarios for FedorAS. The last column refers to the percentage of the total clients that are assigned to each tier.

Dataset	$[ho_L, ho_H]$	Tier	FLOPs range	# Models	Portion(%)	Clients (%)
		T1	[0, 120.9M]	$239.4 \cdot 10^{12}$	12.92%	25%
CIFAR-10	[0.0, 0.95]	T2	(120.9M, 223.2M]	$1089.4 \cdot 10^{12}$	58.80%	25%
CIFAR-10	[0.0, 0.93]	T3	(223.2M, 325.4M]	$477.2 \cdot 10^{12}$	25.75%	25%
		T4	(325.4M, 716.0M]	$46.9 \cdot 10^{12}$	2.53%	25%
		T1	[0, 111.5M]	$168.4 \cdot 10^{12}$	9.09%	25%
CIFAR-100	[0.0, 0.9]	T2	(111.5M, 204.3M]	$975.4 \cdot 10^{12}$	52.64%	25%
CIFAR-100	[0.0, 0.9]	T3	(204.3M, 297.1M]	$609.5 \cdot 10^{12}$	32.89%	25%
		T4	(297.1M, 716.0M]	$99.7 \cdot 10^{12}$	5.38%	25%
	[0.0, 0.9]	T1	[0, 111.5M]	$168.4 \cdot 10^{12}$	9.09%	50%
CIFAR-100 [†]		T2	(111.5M, 204.3M]	$975.4 \cdot 10^{12}$	52.64%	25%
CIFAR-100		T3	(204.3M, 297.1M]	$609.5 \cdot 10^{12}$	32.89%	12.5%
		T4	(297.1M, 716.0M]	$99.7 \cdot 10^{12}$	5.38%	12.5%
		T1	[0, 5.0M]	$827.5 \cdot 10^3$	46.71%	80%
SpeechCommands	[0.3, 0.925]	T2	(5.0M, 7.5M]	$617.4 \cdot 10^3$	34.85%	1.25%
Specenconmands	[0.5, 0.525]	T3	(7.5M, 10.1M]	$260.2 \cdot 10^3$	14.69%	1.25%
		T4	(10.1M, 20.0M]	$66.4 \cdot 10^3$	3.75%	17.5%
		T1	[0, 7.8M]	316	13.48%	20%
		T2	(7.8M, 12.8M]	577	24.54%	20%
Shakespeare	[0.1, 0.77]	T3	(12.8M, 17.8M]	787	33.48%	20%
		T4	(17.8M, 22.8M]	473	20.14%	20%
I Frank Lie La		T5	(22.8M, 33.8M]	196	8.37%	20%

[†] For the multitask setup.

Clients to tiers assignment. For CIFAR-10/100 clients are uniformly assigned to a cluster of devices or tier. For these datasets we consider four tiers, so each ends up containing 25% the clients resulting in 25 clients for CIFAR-10 and 125 clients for CIFAR-100. Similarly, for Shakespeare clients are also uniformly assigned to a tier, resulting in 143 clients per tier. For SpeechCommands, we designed a more challenging setup and divide the clients into tiers as follows: 80% of clients are assigned to be tier-1 devices, 17.5% are Tier-4 devices and the rest is evenly split into Tier-2 and Tier-3. This distribution better represents the the types of systems in the wild that perform keyword-spotting [79], where the majority of the commercially deployed systems run these applications on low end CPUs or microcontrollers due to their *always-on* nature. Across datasets, the client-to-tier assignments was done irrespective of the amount of data these contained or distribution over the labels.

C.4 Hyperparameters

Here we present the hyperparameters used across all datasets and tasks to generate the results presented in 4. In Table 5 we show the hyperparameters utilised for the first stage in the FedorAS framework: federated training of the supernet. After this stage, the best model for each tier is extracted from the supernet and then, they get finetuned in a per-tier aware manner (i.e. clients in tier T and above can finetune a model that belong to tier T). The hyperparameters of these two consecutive stages are shown in Table 6.

Regarding the End2End results (i.e. models discovered by FedorAS but trained from scratch – discarding the weights given by the supernet) we present the hyperparameters in Table 7. These hyperparameters were the ones used to generate the results in Table 3 as well as Figure 1. In Table 2 we present a CIFAR-100 result that largely outperforms existing baselines. This was achieved by a model discovered byFedorAS but trained in End2End setting following the setup as in [66]: 10 clients per round for 4k rounds using batch 20, starting learning rate of 0.1 decaying to 0.01 following a *cosine* scheduling.

D Comparison against random search

In the main paper we compare our FedorAS to the state-of-the-art models from the literature (Sec. 4.2) and also investigate the impact of initializing models with weights from a supernet (Sec. 4.3). Here

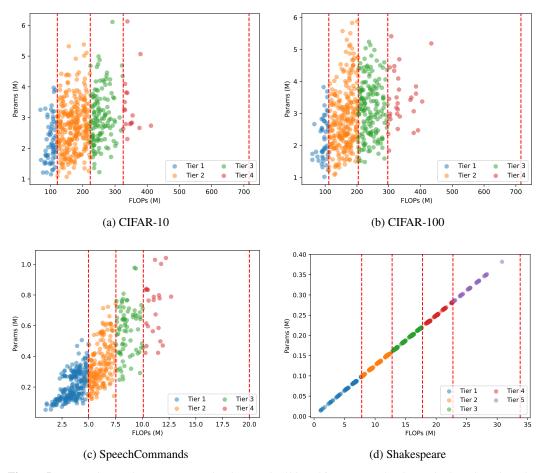


Figure 5: For each search space, we randomly sample 500 architectures and color code them based on the tier they belong to. Vertical dashed lines represent the boundaries between device tiers. For Shakespeare, the majority of the candidate operators in the searchspace include just linear layers or no-op layers, as a results the number of FLOPs grows almost linearly with the model of parameters.

Table 5: Hyperparameters used for the Federated supernet training stage in FedorAS, as described in 3.1. The learning rate is kept fixed during this stage. In all datasets, the aggregation strategy followed the proposed histogram-informed methodology OPA, first presented in 3.1.

Dataset	# Federated Rounds	# Clients per round	# Local Epochs	Local Optimizer	Batch Size	LR	Momentum	Gradient Clipping
CIFAR-10	500	10	50	SGD	128	0.1	0.9	N
CIFAR-100	500/750	10	25	SGD	64	0.1	0.9	N
SpeechCommands	750	21	25	SGD	64	0.1	0.9	N
Shakespeare	500	16	5	SGD	4	1.0	0.0	Y

we present one more important baseline for any NAS algorithm - comparison to a random search. Specifically, while we have already shown that models found by FedorAS in most cases benefit from supernet training, this does constitute a conclusive argument justifying the necessity of the entire process in a broader context. Perhaps there exist models that do not need to be initialized from a supernet but, since the focus of our work is on supernet training, we missed them due to biased conditioning? In order to check this hypothesis we run a simple random search algorithm, to get an estimate of the expected *best case* performance of models from our search spaces when trained following standard FL procedure. This simple baseline was allowed to train random models until the total training cost exceeded the cost of running FedorAS – this turned out to be equivalent to roughly 40 fully-trained models. After we run out of the training budget, we simply get the best model for each tier as our solution to NAS. We repeated the entire process 3 times for each search

Table 6: Hyperparameters used by FedorAS to search for the best model in the supernet and finetune them in a tier-aware fashion as described in 3.2 and 3.3 respectively. Searching iterations shown are allocated per-tier (i.e. CIFAR-10 has 4 tiers so a total of 4K valid models would be considered during the search). *Cosine* LR scheduling gradually reduces the initial LR (shown in the table) by an order of magnitude over the span of the the finetuning process. For Shakespeare, *step* LR decay worked best. This is applied at rounds 50 and 75, each decreasing the LR by a factor of 10×. SpeechCommands assigns different search iterations based on the ratio of clients assigned to each tier. FedorAS scales the amount of search for valid models within the tier accordingly. For Shakespeare, the sub-searchspaces that yield Tier-1 and Tier-5 models are smaller than for the other tiers, we therefore consider fewer search iterations.

Dataset	# Tiers	# Search Iterations	# Finetune Rounds	# Clients per round	Local Epochs	Batch Size	LR	LR Scheduling	Other Hyperparams
CIFAR-10	4	1000	100	6	1	32	0.01	cosine	momentum=0.9
CIFAR-100	4	1000	100	6	1	32	0.01	cosine	momentum=0.9
SpeechCommands	4	500/2000	100	21	1	32	0.01	cosine	momentum=0.9
Shakespeare	5	100/150	100	16	1	4	1.0	step	g.clipping=5

Table 7: The architectures discovered by FedorAS can also be trained from scratch. This table contains the hyperparameters utilised to generate the End2End results shown in table 2 and table 3. Training of these baselines is also performed in a tier-aware fashion. *Cosine* LR scheduling gradually reduces the initial LR (shown in the table) by an order of magnitude over the span of the the finetuning process. For Shakespeare, *step* LR decay worked best. This is applied at rounds 250 and 375, each decreasing the LR by a factor of 10×.

Dataset	# Federated Rounds	# Clients per round	Local Epochs	Batch Size	LR	LR Scheduling	Other Hyperparams
CIFAR-10	500	10	1	32	0.1	cosine	momentum=0.9
CIFAR-100	500	10	1	32	0.1	cosine	momentum=0.9
SpeechCommands	500	21	1	32	0.1	cosine	momentum=0.9
Shakespeare	500	16	1	4	1.0	step	g.clipping=5

space and report average and standard deviation compared to the average performance of models found by FedorAS in Tab. 8. Additionally, we also plot detailed performance of each model trained during this process in Fig. 6 for the sake of completeness.

E Convergence and Impact of Supernet Sampling

The proposed OPA aggregation scheme converges faster than an alternative aggregation method that does FedAvg of the updated supernets. We show this in Figure 7. When supernets from each client participating in the round get aggregated with OPA, the resulting supernet is consistently better in terms of validation accuracy than when aggregation is done with FedAvg. This difference becomes more evident as $B_{\Phi_{\text{comm}}}$ is reduced, i.e., as smaller portions of the supernet are sent to the clients. In Figure 7 (d) we asses the feasibility of reducing the number of rounds and end the federated supernet training stage when validation accuracy reaches approximately 70%. Those points correspond to 250 rounds and 150 rounds for the setting when 50% and 25% of the supernet is sent to the clients, respectively. The results that these settings yield show a significant loss (compared to their respective settings but over 500 rounds) and we therefore also run the same settings but when allowing for 50 additional runs. We observe a significant jump in per-tier model performance. We leave as future work investigating alternative metrics to more accurately (but without incurring into heavy

Table 8: Comparison of performance of models found with FedorAS and with a simple random search.

Dataset			FedorAS			Random search				
	T1	T2	T3	T4	T5	T1	T2	Т3	T4	T5
CIFAR-10 ($\alpha = 1000$)	89.40±0.19	89.60±0.15	89.64±0.22	89.24±0.29	-	86.03±0.13	86.39±0.28	85.18±0.26	79.84±0.75	-
CIFAR-10 ($\alpha = 1.0$)	85.99 ± 0.13	86.30 ± 0.41	86.34 ± 0.19	85.58 ± 0.55	-	83.68 ± 0.25	84.50 ± 0.31	84.30 ± 0.38	79.65 ± 0.18	-
CIFAR-10 ($\alpha = 0.1$)	81.01 ± 0.46	81.53 ± 0.29	80.64 ± 0.66	80.85 ± 0.28	-	66.75 ± 0.74	70.85 ± 1.53	69.00 ± 0.18	66.08 ± 2.29	-
CIFAR-100	45.25 ± 0.13	45.84 ± 0.18	45.42 ± 0.39	45.07 ± 0.71	-	34.41 ± 0.90	37.64 ± 0.46	36.98 ± 0.64	35.45 ± 0.90	-
SpeechCommands	80.19 ± 1.78	80.47 ± 1.69	81.00 ± 1.58	80.56 ± 0.40	-	82.84 ± 1.08	81.17 ± 0.26	81.10 ± 0.74	80.61 ± 0.61	-
Shakespeare	3.43 ± 0.01	3.39 ± 0.04	3.38 ± 0.03	3.40 ± 0.01	3.42 ± 0.01	3.86 ± 0.33	3.54 ± 0.28	3.45 ± 0.32	3.80 ± 0.30	3.60 ± 0.39

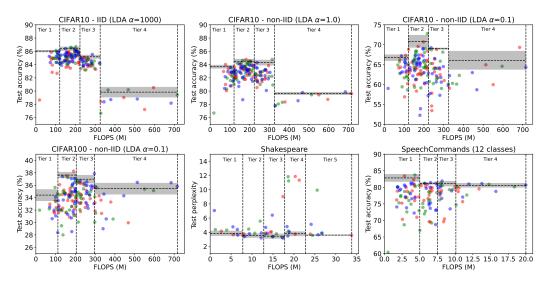


Figure 6: For each dataset, we randomly sample their search space and train these models end-to-end. We repeat this process (with new samples) three times, and overlap the scatter plots of different runs (i.e. red, green, blue). Then, for each tier we average the best performing models across each of the three runs and plot the result as a dashed horizontal line with grey area representing \pm standard deviation. The compute budget allocated to generate the data for each plot is equivalent to the cost of running FedorAS, which also yields one model per tier.

computational costs) measure the quality of the supernet at any given training iteration and leverage this to better inform an early stopping mechanism to further reduce communication costs.

F Fairness

Up to this point, we have reported on the global test accuracy, which is a union over the test sets of the clients for all datasets but SpeechCommands, which defines a separate set of clients mutually exclusive to the ones participating in federated training. In this section we want to measure how the ability of our system to aggregate knowledge across tiers during supernet training affects the fairness in participation. We quantify this through variance and worst-case statistical measures of client performance on their respective test set. These test sets are considered to be following the same distribution (LDA or pre-split) of their train and validation sets.

Results are shown on Tab. 9 for the different datasets offering per-client test data splits for all clients. It can be seen that FedorAS leads consistently to better performance compared to end-to-end FL trained networks of the same architectures, where only eligible clients can train models. With respect to the standard deviation of per client performance, we witness FedorAS offering lower variance, except for the case of CIFAR-100. We consider this to be a consequence of our significantly higher accuracy. Similar behaviour, is also witnessed when we measure variance per tier of devices. Last, we also showcase the worst-case result of a clients performance in the last column of the table.

Table 9: Quantification of fairness with per client accuracy statistics, comparing end-to-end with FedorAS's performance. We report on the mean, standard deviation per tier and across tiers and minimum performance (min accuracy or max perplexity) across datasets with per-tier client test sets. Lower standard deviation is better.

Dataset	Mode	# Total Clients	Perf. (across tiers)	Perf. (per tier)	Worst Perf.
CIFAR-10 (Acc. (%) ↑ is better)	Fedoras End2End	100	81.36±8.58 65.70 ±13.11	(82.43±7.87, 81.41±9.34, 81.78±8.49, 79.80±8.42) (67.43±12.29, 66.10±14.05, 66.14±13.02, 63.12±12.76)	47.00 11.00
CIFAR-100 (Acc. (%) ↑ is better)	Fedoras End2End	500	45.61±13.15 31.08±12.12	$\begin{array}{c} (44.46 \pm 13.81, 45.51 \pm 12.28, 45.19 \pm 13.15, 47.29 \pm 13.15) \\ (30.72 \pm 13.16, 30.65 \pm 11.27, 30.43 \pm 11.25, 32.52 \pm 12.59) \end{array}$	5.00 0.00
Shakespeare (Perplexity ↓ is better)	Fedoras End2End	715	2.93±1.01 3.07±1.10	$\begin{array}{c} (2.93 \pm 0.97, 2.94 \pm 0.99, 2.88 \pm 1.03, 2.98 \pm 1.04, 2.94 \pm 1.01) \\ (3.07 \pm 1.05, 3.08 \pm 1.10, 3.02 \pm 1.13, 3.11 \pm 1.13, 3.07 \pm 1.10) \end{array}$	8.43 8.36

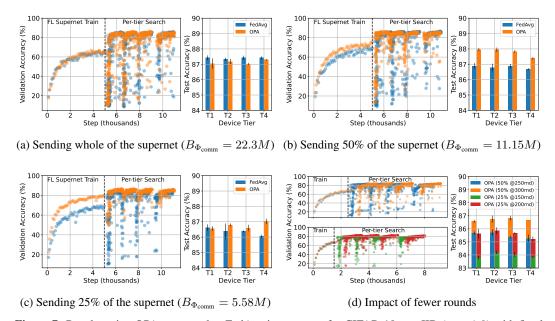


Figure 7: Results using OPA compared to FedAvg in FedorAS for CIFAR-10 non-IID ($\alpha=1.0$) with fixed hyperparameters. Each sub-plot contains two plots: first a scatter plot that visualises the federated supernet training (Sec. 3.1) in the first 5k steps and the per-tier search stage (Sec. 3.2) the remaining steps; and, a bar plot that shows the average test accuracies of each tier after federated finetuning (Sec. 3.3). For (a)-(c), the training setups are identical with the exception of using either OPA or FedAvg. Both settings perform 500 rounds of federated supernet training using 10 clients per round (i.e. 5k steps). Every 10 rounds, the supernet is evaluated on the global validation set by randomly sampling paths and a dot is added to the plot. In the context of reduced communication budget, OPA largely outperforms FedAvg, requiring fewer federated rounds to reach the same validation accuracy. This difference is more noticeable when sending 50% of the supernet (roughly corresponding to the size of a ResNet18 model). In (d) we measure the quality of the models found when the supernet training phase ends once 70% validation accuracy is reached – the highest reached by FedAvg in (a)-(c) – and show competitive performance of models derived from OPA-aggregated supernets. By extending the training phase by 50 rounds, we observe large improvements in the quality of the final models.

An in-depth view of how each client behaves is depicted in Fig. 8 for CIFAR-10, where we show performance of Fedoras vs. end-to-end FL-trained models per client.

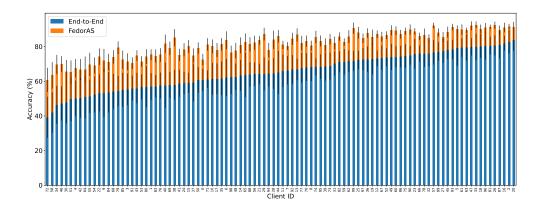


Figure 8: Accuracy per client of FedorAS vs. end-to-end FL-trained models (same architecture) on CIFAR-10. Accuracy is quantified on each client's dataset from the model associated with that device's tier and error bars represent the standard deviation of accuracy between different runs. Across runs, the allocation of data to clients does not change. Ordered by ascending end-to-end accuracy.