Suffix tree-based linear algorithms for multiple prefixes, single suffix counting and listing problems^{*}

Laurentius Leonard^{1,*} and Ken Tanaka¹

¹Department of Information Sciences, Faculty of Science, Kanagawa University ^{*}email: r201803452eb@jindai.jp

April 19, 2022

Abstract

Given two strings T and S and a set of strings P, for each string $p \in P$, consider the unique substrings of T that have p as their prefix and S as their suffix. Two problems then come to mind; the first problem being the counting of such substrings, and the second problem being the problem of listing all such substrings. In this paper, we describe linear-time, linear-space suffix tree-based algorithms for both problems. More specifically, we describe an O(|T| + |P|)time algorithm for the counting problem, and an O(|T| + |P| + #(ans)) time algorithm for the listing problem, where #(ans) refers to the number of strings being listed in total, and |P| refers to the total length of the strings in P. We also consider the reversed version of the problems, where one prefix condition string and multiple suffix condition strings are given instead, and similarly describe linear-time, linear-space algorithms to solve them.

Keywords: String algorithms, linear-time algorithms, suffix trees, prefixes, suffixes

1 Introduction

Algorithms and data structures for string processing have long been an important topic of research, with applications in fields not limited to computer science, such as in computational molecular biology.^[4] In this paper, we give linear-time, linear-space algorithms for the problems described as follows. Given two strings T and S and a set of strings P, for each string $p \in P$, consider the unique substrings of T that have p as their prefix and S as their suffix. Two problems then come to mind; the first problem being the counting of such substrings, and the second problem being the problem of listing all such substrings. We give an O(|T|+|P|) time algorithm for the counting problem, and an O(|T|+|P|+#(ans)) time algorithm for the listing problem, where #(ans) refers to the number of strings being listed in total, and |P| refers to the total length of the strings in P. We also consider the reversed version of the problem; given two strings T and P and a set of strings S, count and list for each $s \in S$ the unique substrings of T that have P as their prefix and s as their suffix, and show that the counting and listing problems can be solved in O(|T|+|S|) and O(|T|+|S|+#(ans)) time respectively.

Various related problems have been studied in the past. For instance, Manber and Baeza-Yates presented a suffix array-based algorithm^{[8][9]} for the following problem: given strings T, P, and Q and an integer k, find all occurrences of $P\Sigma^i Q$ in T for $0 \le i \le k$, where Σ^i represents i arbitrary symbols. Their algorithm finds the number of occurrences in $O(\log n)$ time, and lists all the occurrences in $O(n^{1/4} + R)$ time. Their problem is similar to ours, as both are problems to count and list substrings in a text that meet prefix and suffix conditions specified by the input strings. The main differences are the existence of an upper limit on length k for the matched strings and the lack of uniqueness condition on matched occurrences. In addition, while their algorithm is very efficient in regard to running time, it requires a quadratic O(n(k+m)) space.

Another related problem is the matching problem where, given a set of patterns that may include multiple variable length don't care symbols, we must determine whether at least one of the patterns occurs in a given text. An $O((|t| + |P|) \log |P|)$ time algorithm for this problem was proposed by Kucherov and Rusinowitch.^[7] Note that by simply putting a variable length don't care symbol between a pair of prefix and suffix strings, we can cover most of the occurrences that we look for in the problem of this paper, hence the relation.

As these examples demonstrate, problems similar to the ones in this paper have been studied in the past, but they may not be in linear order for both time and space complexity. Our main contribution in this research is therefore in identifying and solving a new problem in both linear time and space complexity.

^{*}This research did not receive any specific grant from funding agencies in the public, commercial, or not-for-profit sectors.

2 Definitions and notations

2.1 Strings and sets

Let Σ be an alphabet of finite size. Then, we say that an element of the set Σ^* is a *string*. For a string of length n, $a_0a_1 \cdots a_{n-1}$ $(a_0, \cdots, a_{n-1} \in \Sigma)$, we call a_i its index *i* character.

In this paper, we consider indices to start from 0, meaning the first character of a string is its index 0 character, the index 1 character refers to the second character, and the last character of a string of length n is the index n-1 character. Given a string S, we denote its length by |S|. Whenever we attach a terminal symbol (\$) to its end, the string's length includes that symbol as well. Given a set of strings *set*, we denote the sum of the length of its elements by |set|, while the number of its elements is written as #(set).

For a string T, we denote its index i character by T_i , and its substring that starts from index s and ends at index e inclusive by $T_s \cdots T_e$. Thus, string T can also be expressed as $T_0 \cdots T_{|T|-1}$.

In addition, for two strings a, b, we define the following boolean functions.

$$pre(a,b) = \begin{cases} true & \text{if } a \text{ has } b \text{ as its prefix,} \\ false & \text{if } a \text{ does not have } b \text{ as its prefix.} \end{cases}$$
(1)

$$suf(a,b) = \begin{cases} true & \text{if } a \text{ has } b \text{ as its suffix,} \\ false & \text{if } a \text{ does not have } b \text{ as its suffix.} \end{cases}$$
(2)

$$sub(a,b) = \begin{cases} true & \text{if } a \text{ is a substring of } b, \\ false & \text{if } a \text{ is not a substring of } b. \end{cases}$$
(3)

2.2 The problems

We define the problems being considered in this paper below.

Definition 2.1 (Multiple prefixes, single suffix counting and listing problem). Given 2 strings T and S, and a set of n strings $P = \{p_0, \dots, p_{n-1}\}$, let ans_i denote the set of unique substrings of T that have p_i as their prefix and S as their suffix.

Mutiple prefixes, single suffix counting problem. For each $0 \le i \le n-1$, find $\#(ans_i)$.

Mutiple prefixes, single suffix listing problem. For each $0 \le i \le n-1$, find and list the elements of ans_i .

Similarly, we define the reversed version of the problems, where a single prefix and multiple suffixes are given, as follows.

Definition 2.2 (Single prefix, multiple suffixes counting and listing problem). Given 2 strings T and P, and a set of n strings $S = \{s_0, \dots, s_{n-1}\}$, let *ans*_i denote the set of unique substrings of T that have P as their prefix and s_i as their suffix.

Single prefix, multiple suffixes counting problem. For each $0 \le i \le n-1$, find $\#(ans_i)$.

Single prefix, multiple suffixes listing problem. For each $0 \le i \le n-1$ find and list the elements of ans_i .

This paper excludes the empty string from the solution, which would otherwise only appear in the solution when both the prefix and suffix strings are empty strings.

2.3 Suffix trees

Suffix tree is a data structure for string processing proposed by Weiner.^[14] Ukkonen's algorithm^[13] constructs suffix trees in linear time, with suffix links added as auxiliary data. In addition, for the suffix tree of a string T constructed with Ukkonen's algorithm, a *pair of indices* [s, e] is added to each edge of the suffix tree, which represents the label of the edge, $T_s \cdots T_e$.

Definition 2.3 (Suffix tree). We define the suffix tree of a string $T \in \Sigma^*$ as the data structure obtained by inserting all the suffixes of T^{\$} into an initially empty compressed trie, where T^{\$} denotes the string T concatenated with the terminal symbol \$, where $\notin \Sigma$.

In this paper we consider the suffix trees constructed by a linear-memory construction algorithm, in particular Ukkonen's algorithm, which means the edges have pairs of indices that represent the label of the edge, as mentioned above. Throughout this paper, we refer to such a pair of indices on an edge as the *index-pair* of that edge.

A compressed trie is a trie where, whenever a node has only one child node, the two nodes are merged, consequently allowing for edges with labels of length greater than 1. Compressed tries are also known by other names, such as radix tries, Patricia trees, as well as Patricia tries.^[11] Suffix trees are known to have many applications in the field of string algorithms,^{[3][4][10]} and we note that other than suffix trees for single strings as defined above, suffix trees for multiple strings^{[5][12]} and single tries^{[2][6]} have also been studied.

While technically T itself does not end with the terminal symbol, and only its depiction in the suffix tree does, throughout this paper we will treat the input string T as T\$, i.e. as having a terminal symbol added to its end. Note that for any string $x \in \Sigma^* \cup \{\$\}$, $sub(x,T) \wedge pre(x,p) \wedge suf(x,s) \Leftrightarrow sub(x,T\$) \wedge pre(x,p) \wedge suf(x,s)$ given $T, p, s \in \Sigma^*$, meaning the substrings of T that have p as its prefix and s as its suffix will always be the same as the substrings of T\$ that meet the same condition, as substrings of T\$ that are not substrings of T i.e. the substrings ending with the terminal symbol can never meet the condition since s does not contain the terminal symbol. Therefore, it is safe to treat T and T\$ synonymously in the context of this paper's problems. The only exception is when s is the empty string, in which case all substrings of T\$ including the extra substrings not in T, i.e. the ones that end with \$\$ will have s as suffix. To prevent this corner case becoming a problem, we decided to make our auxiliary array, which we describe in a later subsection, treat these extra substrings as not having s as suffix even when s is the empty string.

Example 2.1. Figure 1 shows the suffix tree for the string T = barbarian\$. One can see that, for example, since $T_3 \cdots T_9 = barian$ \$, the three edges with the index-pair [3,9] has barian\$ as the label of their edges.

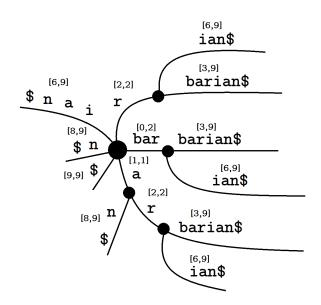


Figure 1: The suffix tree for T = barbarian.

2.4 Positions in suffix trees

We denote by the *position* of a string X in the suffix tree of T as the position reached by traversing X from the root. Similarly, the string of a given position is the label of the path from the root to that position.

Example 2.2. Figure 2 shows two positions in the suffix tree of T = barbarian. Here, (1) is the position of *barba*, and (2) is the position of *bar*. Notice that a position may be in the middle of an edge as with the case of (1), or it may be on a node as shown with (2). Furthermore, note that although *bar* occurs twice in T, it only has exactly one position in the suffix tree.

The lemmas below, that summarize well-known qualities of the suffix tree, immediately follow.

Lemma 2.1. The position of a string X exists in the suffix tree of string T if and only if X is a substring of T.

Proof. By Definition 2.3, the suffix tree of T is a compressed trie with all of suffixes of T inserted. Therefore, any position in a suffix tree is either a position of a suffix of T, or a position in a path towards the position of a suffix of T, which in other words is the position of a prefix of a suffix of T, i.e. a substring of T. Conversely, since all suffixes of T are inserted into the tree, the positions of all suffixes of T and all their prefixes must exist in the suffix tree. square

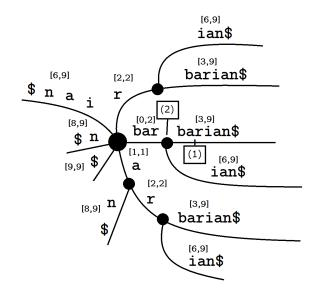


Figure 2: Two positions in the suffix tree for *barbarian*.

Lemma 2.2. The positions in the suffix tree of T are in a one-to-one correspondence to the unique substrings of T.

Proof. By Lemma 2.1, there exists a position in the suffix tree for each of T's substrings. And since the suffix tree is a trie, exactly one position exists for each of T's unique substrings. This implies a function that maps the set of unique substrings to the set of positions. Furthermore, since the suffix tree is a tree structure, there is exactly one path from the root to any one position, meaning each position is only associated with exactly one of the unique substrings, that is, the path's label. Therefore, the function is a bijection. square

Definition 2.4 (Depth of edges and nodes in a suffix tree). The *depth* of a *node* in a suffix tree is the length of the path from the root to that node. In other words, the depth of a node is the length of the string associated with that node's position. The *depth* of an *edge* in a suffix tree is the depth of the edge's source node.

For an edge edge, consider the set of strings corresponding to the positions in the path from edge's source node to the destination node, including the position of the destination node but not that of the source node. We call this set of strings *the strings associated with edge*, and we say that the strings in the set *belong to edge*. Depending on the context, we will directly treat edges as the sets of strings associated with them. For example, we denote the string x belonging to *edge* by $x \in edge$. A formal definition is given below.

Definition 2.5 (Strings associated with edges). Let *edge* be an edge of depth *dep*, and [s, e] be its index-pair. Then, the set $\{T_{s-dep} \cdots T_i \mid s \leq i \leq e\}$ is the set of strings associated with *edge*.

The above definition allows us to partition all the unique substrings of T (except for the empty string) into different edges, such that each unique substring belongs to exactly one edge. For a string x, we denote by edge(x) the edge to which x belongs.

2.5 The SO array

In solving the multiple prefixes, single suffix problems, we propose the suffix occurrence array, abbreviated as the SO array, an auxiliary array of integers that will help determine whether a given substring of T has S as its suffix. This array is only dependent on the T and S input strings, and will be of great use in both the counting and listing problem.

SO is an array of length |T|, where for each occurrence of S in T, we set the SO value at the end-index of the occurrence in T as 1, while for each index in T that is not an end-index of some occurrence of S, we set the SO value of that index to 0. Additionally, as mentioned before, we will treat substrings that end with the terminal symbol \$ as not having S as suffix, even in the case that it would be, i.e. when S is the empty string.

A formal definition is given as follows.

Definition 2.6 (The SO array). SO is an array of integers of length |T|, where the value for the element of index i $(0 \le i \le |T| - 1)$ is given by the following equation.

$$SO[i] = \begin{cases} 1 & \text{if } i - |S| + 1 \ge 0 \text{ and } T_{i-|S|+1} \cdots T_i = S \text{ and } i \ne |T| - 1, \\ 0 & \text{otherwise.} \end{cases}$$
(4)

Lemma 2.3. Any substring of T, $T_s \cdots T_e$ has S as its suffix if and only if the length of $T_s \cdots T_e$ is at least |S| and SO[e]=1. Formally, $suf(T_s \cdots T_e, S) \Leftrightarrow |T_s \cdots T_e| \ge |S| \land SO[e] = 1$.

Proof. The substrings that end with the terminal symbol \$ are treated as not having S as their suffix for convenience as discussed before, and thus will have SO value of 0. This is realized by the condition $i \neq |T| - 1$ in Equation 4.

For any substring of T that do not end with the terminal symbol, $sub = T_s \cdots T_e$, when |sub| < |S|, sub clearly cannot have S as its suffix since sub is shorter than S.

Consider the case where $|sub| \ge |S|$. Let *pre* denote the prefix of *T* that ends at *e*, i.e. $pre = T_0 \cdots T_e$. Note that *pre* has *sub* as its suffix. This implies that both *pre* and *sub* share the same last |sub| letters. Furthermore, since $|sub| \ge |S|$, both *pre* and *sub* share the last |S| letters. Therefore, when either of *pre* or *sub* has *S* as its suffix, so does the other, and when one does not has *S* as its suffix, neither does the other.

pre has S as its suffix if and only if there is an occurrence of S in T that ends at index e. By Definition 2.6, this is also the necessary and sufficient condition for SO[e] = 1. Therefore, sub has S as its suffix if and only if $|sub| \ge |S|$ and SO[e] = 1. square

3 The algorithms

3.1 The counting algorithms

In this subsection, we describe our linear-time, linear-space algorithm that solves the **multiple prefixes**, single suffix counting problem defined in Definition 2.1. We will further show that the reversed version of the problem, the single prefix, multiple suffixes counting problem can be similarly solved in linear order by applying reversal on the input strings.

Since for any $p_i \in P$, the unique substrings of T that have p_i as their prefix directly corresponds to the positions on the suffix tree reachable from p_i 's position as well as p_i 's position itself, we can compute $\#(ans_i)$ by counting the positions reachable from p_i whose strings have S as their suffix. Therefore, the key to solving the problem efficiently lies in the methodology of counting, for a segment of the suffix tree consisting of positions, how many of the positions have S as their suffix.

Our algorithm first partitions the suffix tree into segments before evaluating each of the segments. To this end, we first define the keyword *segment*, with which we express the parts of the suffix tree we partition it into.

Definition 3.1 (Segments and their values). The (a, s, e)-segment denotes the set of unique substrings of T given by $\{T_a \cdots T_i \mid s \leq i \leq e\}$. The value of a segment seg is given by $\#(\{x \mid x \in seg \land suf(x, S)\})$.

For any edge *edge* of depth *dep* and index-pair [s, e], the set of strings associated with that edge can be expressed as the (s - dep, s, e)-segment, while any contiguous part of *edge* consisting of the strings in *edge* but with the shortest x strings and the longest y strings removed can be expressed as the (s - dep, s + x, e - y)-segment.

Therefore, our definition of *segment* allows us to express any edge of the suffix tree, or any contiguous part of it, as a *segment*.

Consequently, for any subtree of the suffix tree, whether its root position is within an edge or on a node, its positions can be partitioned into a set of *segments*, which each consist of positions belonging to different edges.

We further define the value of an edge as the value of the segment that expresses that edge, and the value of a node as given below.

Definition 3.2 (Value of a node). The *value* of a node *node* is the sum of the values of edges that are reachable from *node*.

In order to compute these values efficiently, we prepare two auxiliary arrays; the aforementioned SO array and its cumulative sum array CSO, whose name is short for *cumulative sum of suffix occurrences*.

Definition 3.3 (The CSO array). *CSO* is an array of integers of length |T| whose values are the cumulative sum of the SO array. Formally, for each index i ($0 \le i \le |T| - 1$), $CSO[i] = SO[0] + SO[1] + \cdots + SO[i]$.

Example 3.1. Let T = barbarian, S = ba. Then, S = ba has exactly two occurrences on T; on indices 0 and 3. As the two occurrences end at 1 and 4 respectively, we have SO[1] = SO[4] = 1, while for all the other indices the values of SO are 0. Therefore, $SO = \{0, 1, 0, 0, 1, 0, 0, 0, 0, 0\}$ and $CSO = \{0, 1, 1, 1, 2, 2, 2, 2, 2, 2\}$. Figure 3 shows the computation of these values.

Using the CSO array allows us to compute the sum of SO values within a range of indices in constant time via the function CountSO given below.

S=ba T=b<u>a</u>rb<u>a</u>rian\$ i=0123456789 SO = 0100100000

$$CSO = 01112222222$$

Figure 3: Computation for SO and CSO values with T = barbarian and S = ba.

Definition 3.4 (CountSO).

$$CountSO(s, e) = \begin{cases} 0 & \text{if } s < e, \\ CSO[e] - CSO[s - 1] & \text{if } s > 0, \\ CSO[e] & \text{if } s = 0. \end{cases}$$
(5)

Next, we show that the use of *CountSO* allows for efficient computation of the values of *segments* and nodes.

Lemma 3.1. Given the CSO array, the value of any segment denoted by the (a, s, e)-segment is evaluated by CountSO(max(s, |S| + a - 1), e) in constant time.

Proof. By definition, the value of the (a, s, e)-segment is given by $\#(\{x = T_a \cdots T_i \mid s \le i \le e \land suf(x, S)\})$. This can be rewritten this using Lemma 2.3 as follows.

$$\begin{aligned} &\#(\{x = T_a \cdots T_i \mid s \le i \le e \land suf(x, S)\} \\ &= \#(\{x = T_a \cdots T_i \mid s \le i \le e \land |x| \ge |S| \land SO[i] = 1\}) \\ &= \#(\{x = T_a \cdots T_i \mid s \le i \le e \land i - a + 1 \ge |S| \land SO[i] = 1\}) \\ &= \#(\{x = T_a \cdots T_i \mid s \le i \le e \land i \ge |S| + a - 1 \land SO[i] = 1\}) \\ &= \#(\{x = T_a \cdots T_i \mid max(s, |S| + a - 1) \le i \le e \land SO[i] = 1\}) \end{aligned}$$
(6)

Since SO only take values of 0 or 1,

$$= \sum_{i=max(s,|S|+a-1)}^{e} SO[i] \tag{7}$$

Furthermore, since we assume the CSO array is given, the sum of any given range of indices in SO can be computed with CountSO. Therefore, the value of the (a, s, e)-segment can be computed by the function EvaluateSegment(a, s, e) defined below.

$$EvaluateSegment(a, s, e) = CountSO(max(s, |S| + a - 1), e)$$
(8)

Thus, CountSO(max(s, |S| + a - 1), e) returns the value of any segment written as the (a, s, e)-segment. Since CountSO takes constant time provided the CSO array is given, the value of any segment can be computed in constant time when the CSO array is computed in advance. square

Lemma 3.2. Given the CSO array and the input string T, all the values of nodes in the suffix tree of T can be computed in O(|T|) time.

Proof. The number of nodes and edges in the suffix tree of T is in the order of O(|T|).^[4] Therefore, depth-first traversal of the suffix tree can be done in O(|T|) time. Since computing the value of any edge only takes constant time each, and the value of each node can be computed by summing the values of its outgoing edges and the values of destination nodes of these outgoing edges, computing all the values only requires traversal of and constant time computation for each node and edge, which adds up to O(|T|). A pseudocode for this computation is given by Algorithm 1 below, which takes the root of the suffix tree as its argument, and assigns the computed node values on the variable *eval* of each node.

Algorithm	1: Eva	luateNo	ode(Noo	de n)
-----------	--------	---------	---------	-------

Input: Node n
Result: For each node in <i>n</i> 's subtree, their value is assigned to their <i>eval</i> variable's value.
Output: n's value
1 n.eval := 0;
2 foreach $Edge \ edge \in \ outgoing \ edges \ of \ n \ do$
$\mathbf{a} \mid \text{n.eval} += \text{EvaluateEdge}(\text{edge});$
4 $n.eval += EvaluateNode(edge's destination node);$
5 end

6 return subTreeValue;

Here EvaluateEdge(edge) is a function that returns the value of the edge edge. Since any edge of depth dep and index-pair [s, e] can be expressed as the (s - dep, s, e)-segment, by Lemma 3.1, we can define the function as below, which evaluates the edge value in constant time.

$$EvaluateEdge(edge) = CountSO(max(s, |S| + s - dep - 1), e)$$
(9)

EvaluateNode with the root as the argument starts a depth-first traversal done by recursively calling EvaluateNode with each node as the argument exactly once throughout, during which the value for the node is computed by summing the values of outgoing edges and their destination nodes. Since each edge only has one source node and each node only has up to one parent node, and each node is only visited once, the value of each edge and node are only used in summing at most once throughout the whole algorithm. Therefore, the algorithm ends in O(|T|) time. square

Next, we show that after computing the node values in O(|T|) time using the algorithm above, the solution for each of $p \in P$ in the **multiple prefixes, single suffix counting problem** can be computed in O(|p|) time.

Lemma 3.3. Given the CSO array and the values of all the nodes in T's suffix tree, for any given string p, the number of unique substrings of T which have p as their prefix and S and their suffix can be computed in O(|p|) time.

Proof. Denote by reachable(x) the set of strings of positions reachable by the position of the argument string x. Let [s, e] be the index-pair of edge(p), dep the depth of edge(p) and destSubTree(edge(p)) the subtree rooted at the destination node of edge(p).¹ Since the unique substrings of T correspond to the positions reachable from p as well as the position of p itself, the solution is the number of strings that have S as their suffix in the set $\{p\} \cup reachable(p)$.

Partitioning the elements of $\{p\} \cup reachable(p)$ by separating those who belong to edge(p) and those who do not, we obtain the following two sets:

$$Set_1 = \{x \in edge(p) \mid |x| \ge |p|\}$$

$$Set_2 = destSubTree(edge(p))$$
(10)

 Set_1 can further be written as follows:

$$Set_{1} = \{x \in edge(p) \mid |x| \geq |P|\}$$

= $\{T_{s-dep}, \dots, T_{i} \mid s \leq i \leq e \land i - s + dep + 1 \geq |P|\}$
= $\{T_{s-dep}, \dots, T_{i} \mid max(s, |P| + s - dep - 1) \leq i \leq e\}$
= $(s - dep, max(s, |P| + s - dep - 1), e)$ -segment (11)

Thus, we can express Set_1 as a segment. The number of unique strings in Set_1 that have S as their suffix can then be obtained by evaluating the value of this segment, which by Lemma 3.1 is obtained by the following:

$$CountSO(max(s, |P| + s - dep - 1, |S| + s - dep - 1), e)$$
(12)

On the other hand, since destSubTree(edge(p)) is a set of positions consisting of the union of all the edges reachable by the destination node of edge(p), the number of unique strings in Set_2 that have S as their suffix is exactly the value of the destination node of edge(p).

Thus, denoting the destination node of edge(p) as dest(edge(p)), the number of unique substrings of T that have p as their prefix and S as their suffix is given by the following when edge(p) exists.

$$CountSO(max(s, |p|+s-dep-1, |S|+s-dep-1), e) + dest(edge(p)).eval$$

$$(13)$$

Here, traversal from the root to p is required in order to find edge(p) or determine that it does not exist. This takes O(|p|) time. When edge(p) does not exist, we can safely conclude that there is no non-empty substring of T that has p as its prefix. Otherwise, upon finding edge(p), we immediately obtain s and e from its index-pair. Since we assume that the CSO is given, CountSO takes constant time, and since the values of nodes are also given, dest(edge(p)).eval also takes constant time. Hence, given CSO and the values of nodes, the value of Expression 13 can be found in O(|p|) time. square

Combining the fact that we can obtain the solution for any of $p \in P$ in O(|p|) time with the fact that the preprocessing takes O(|T|) time, we obtain the following theorem.

Theorem 3.4. The solution for the multiple prefixes, single suffix counting problem can be found in O(|T| + |P|) time.

Proof. The solution for the **multiple prefixes**, **single suffix counting problem** is computed by the following steps.

¹As with edges, here we consider subtrees as sets of positions reachable by their root, but excluding the position of the root.

- 1. Construct the suffix tree of T, using Ukkonen's algorithm.
- 2. Construct the SO and CSO arrays.
- 3. Do the function call EvaluateNode(root). Here, root refers to the root node of the suffix tree of T.
- 4. For each P's element $p_i (0 \le i \le n-1)$, traverse p_i . When the $edge(p_i)$ exists, compute $\#(ans_i)$ by evaluating Expression 13, otherwise conclude that $\#(ans_i) = 0$.

We show below that the total computation time for the above steps is in linear order.

Step 1: It is a known and proven fact that Ukkonen's algorithm constructs T's suffix tree in O(|T|) time.^[13]

Step 2: The construction of the SO array starts with initializing it into an array of length |T| where all the values are 0. After this, find all the occurrences of S in T using any pattern matching algorithm, and for each of the occurrences whose end-index is not |T| - 1, set the SO value at the occurrence's end-index into 1. Whether we use classic algorithms such as the KMP or Boyer-Moore algorithm or by using the suffix tree,^[4] finding all the occurrences can be done in O(|T|) time. As the construction of CSO is simply taking the cumulative sum of SO in ascending order of index, CSO construction can clearly also be done in O(|T|) time.

Step 3: By Lemma 3.2, Step 3 can be done in O(|T|) time.

Step 4: By Lemma 3.3, the value of Expression 13 is the solution $\#(ans_i)$, and can be evaluated in O(|p|) time. Therefore, Step 4 can be done in O(|P|) time and finds all the solutions.

Therefore, the solution for the multiple prefixes, single suffix counting problem can be found in O(|T| + |P|) time. square

Example 3.2. Let T = barbarian, P's elements $p_0 = ba$, $p_1 = bar$, $p_2 = rb$, and S = a. Then, the SO and CSO arrays and the value for each node is as shown on Figure 4.

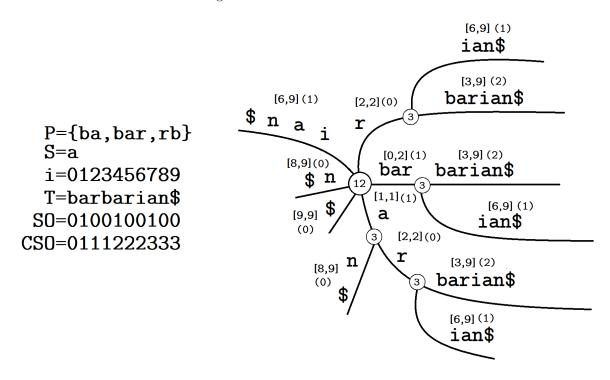


Figure 4: The suffix tree, SO and CSO arrays, and node values in the case of Example 3.2.

For example, since the edge edge(barba) has a depth of 3 and index-pair s = 3, e = 9, the value of edge(barba) can be evaluated by Equation 9 as EvaluateEdge(edge(barba)) = CountSO(3,9) = CSO[9] - CSO[2] = 3 - 1 = 2.

Let us try evaluating $\#(ans_0)$ using Expression 13. From the problem input we know that $|p_0| = 2, |S| = 1$, and for the edge-dependent variables we simply look at the edge of p_0 , $edge(p_0) = edge(ba)$, and from its index-pair and depth values we get s = 0, e = 2, dep = 0. As for $dest(edge(p_0)).eval$, since all node values are already computed and stored at each node, we look at the stored variable value and get $dest(edge(p_0)).eval = 3$. Substituting these values into Expression 13, we get $\#(ans_0) = CountSO(max(0,1,0),2) + 3 = CountSO(1,2) + 3 = 4$. In actuality, $\#(ans_0) = \#(\{ba, barba, barbaria, baria\}) = 4$.

Similarly, in order to compute $\#(ans_1)$, since edge(bar) is the same edge as edge(ba), we get the same values for the variables that are dependent on the edge; $s = 0, e = 2, dep = 0, dest(edge(p_1)).eval = 3$. The only difference from the

previous example is the length of the P element string, which is $|p_1| = 3$. Thus, substituting these values to Expression 13 we get $\#(ans_1) = CountSO(max(0,2,0),2) + 3 = CountSO(2,2) + 3 = 3$. In actuality, $\#(ans_1) = \#(\{barba, barbaria, baria\}) = 3$.

Next, we try computing $\#(ans_2)$. The variable values in this case are $s = 3, e = 9, dep = 1, |p_2| = 2$. Since the destination node of $edge(p_2)$ is a leaf node, the destination node value in this case is 0. Therefore, by substitution into Expression 13 we get $\#(ans_2) = CountSO(max(3,3,2),9) + 0 = CountSO(3,9) = 2$. In actuality, $\#(ans_2) = \#(\{rba, rbaria\}) = 2$.

Next, we show that the algorithm above can also be applied to solve the **single prefix**, **multiple suffixes counting problem** if we apply reversal on the input strings beforehand.

Let us denote the string obtained by reversing the string x by x^{-1} . For example, given T = abc, $T^{-1} = cba$. Furthermore, for a set of strings X, we denote the set of strings consisting of the reversed strings of X's elements by X^{-1} . For example, given $X = \{ab, bc, cb\}$, we get $X^{-1} = \{ba, cb, bc\}$.

Given strings T and S, and a set of strings $P = \{p_0, \dots, p_{n-1}\}$ as the input for the **multiple prefixes, single suffix** counting problem, let Ans1(T, P, S) be a function that returns the solution of the problem arranged in an array in the form of $\{\#(ans_0), \#(ans_1), \dots, \#(ans_{n-1})\}$. In other words, for any index *i*, the array's element of index *i* is the solution for *P*'s element p_i .

Thus, the value of the index *i* element of Ans1(T, P, S) is as expressed below.

$$Ans1(T, P, S)[i] = \{x \in \Sigma^* \mid sub(x, T) \land pre(x, p_i) \land suf(x, S)\}$$

$$(14)$$

Conversely, given strings T and P, and a set of strings $S = \{s_0, \dots, s_{n-1}\}$ as the input for the **single prefix, multiple** suffixes counting problem, let Ans2(T, P, S) be a function that returns the solution of the problem arranged in an array in the form of $\{ans_0, \dots, ans_{n-1}\}$.

The value of the elements of Ans2(T, P, S) thus follows the equation below.

$$Ans2(T, P, S)[i] = \{x \in \Sigma^* \mid sub(x, T) \land pre(x, P) \land suf(x, s_i)\}$$
(15)

Theorem 3.5. The solution for the single prefix, multiple suffixes counting problem can be found in O(|T| + |S|) time.

Proof. In general, for any strings x, T, P, S, the statement below holds.

$$sub(x,T) \wedge pre(x,P) \wedge suf(x,S) \Leftrightarrow sub(x^{-1},T^{-1}), suf(x^{-1},P^{-1}), pre(x^{-1},S^{-1})$$
 (16)

Therefore, Ans2(T, P, S)[i] can be rewritten as follows.

$$Ans2(T, P, S)[i] = \{x \in \Sigma^* \mid sub(x, T) \land pre(x, P) \land suf(x, s_i)\}$$

= $\{x \in \Sigma^x \mid sub(x^{-1}, T^{-1}), pre(x^{-1}, s_i^{-1}), suf(x^{-1}, P^{-1})\}$
= $\{x \in \Sigma^x \mid x^{-1} \in Ans1(T^{-1}, S^{-1}, P^{-1})[i])\}$ (17)

Thus, $Ans2(T, P, S)[i] = Ans1(T^{-1}, S^{-1}, P^{-1})[i]^{-1}$, which implies $\#(Ans2(T, P, S)[i]) = \#(Ans1(T^{-1}, S^{-1}, P^{-1})[i])$.

Therefore, the solution for the single prefix, multiple suffixes counting problem for input T, P, S is equal to the solution for the multiple prefixes, single suffix counting problem for input T^{-1} , S^{-1} , P^{-1} .

 T^{-1}, S^{-1}, P^{-1} can be found in O(|T|+|S|) time by reversing their original strings.² Combining this with the fact that, by Theorem 3.4, the solution for the **multiple prefixes, single suffix counting problem** for input T^{-1}, S^{-1}, P^{-1} can be found in $O(|T^{-1}|+|S^{-1}|) = O(|T|+|S|)$ time, we obtain the conclusion that the solution for **single prefix, multiple suffixes counting problem** can be found in O(|T|+|S|) time. square

3.2 The listing algorithms

In this subsection, we describe the linear-time algorithms for the **multiple prefixes**, single suffix listing problem and the single prefix, multiple suffixes listing problem.

Similarly to how we constructed the CSO array in the preprocessing phase to help us efficiently compute the number of strings in a segment that have S as their suffix, here we construct an array we call the NextSO array as part of the preprocessing to help us find all the strings in a segment that have S as their suffix.

Definition 3.5 (The NextSO array). The NextSO array is an array of integers of length |T|, where the value for the element of index *i* is given by Equation 18 below, where RemSO is a function that takes an integer and returns a set of strings, given by RemSO(*i*) = { $j \in \mathbb{Z} | i < j \leq |T| - 1 \land SO[j] = 1$ }.

$$NextSO[i] = \begin{cases} min(RemSO(i)) & (\#(RemSO(i)) > 0) \\ -1 & (\#(RemSO(i)) = 0) \end{cases}$$
(18)

²We only consider the case where $|P| \leq |T|$, since when |P| > |T| all the solutions clearly become 0.

NextSO can be obtained easily by the following algorithm.

```
Algorithm 2: GetNextSO(int[] SO)

Input: int[] SO

Output: NextSO

1 int[] NextSO := new int[|T|];

2 int j := -1;

3 for (int i := |T-1|; i \geq 0; i--) do

4 | NextSO[i] := j;

5 | if SO[i] = 1 then

6 | | j := i;

7 end

8 return ans;
```

By making use of the NextSO array, we can find the strings that have S as their suffix in any given *segment*, as done by the algorithm below.

Algorithm 3: $GetSO(a, s, e)$
Input: Three integers a, s, e that express the <i>segment</i> given as the (a, s, e) -segment
Output: The strings in the (a, s, e) -segment that have S as their suffix
1 int $i := max(s, a + S - 1);$
2 if $i \ge T $ then
3 return;
4 if $SO[i] = 0$ then
$5 \mid \mathbf{i} := NextSO[i];$
6 while $i \leq e$ and $i \neq -1$ do
7 Output the string $T_a \cdots T_i$;
$\mathbf{s} i := NextSO[i];$
9 end

Lemma 3.6. Assume that the arrays SO and NextSO are already constructed, and let occ denote the set of strings in (a, s, e)-segment that have S as their suffix. Then, GetSO(a, s, e) outputs all the elements of occ in O(#(occ) + 1) time.

Proof. The set *occ* can be written as $occ = \{T_a \cdots T_i \mid s \leq i \leq e \land suf(T_a \cdots T_i, S)\}$. Using Lemma 2.3, we can further rewrite the equation above as follows.

$$occ = \{T_a \cdots T_i \mid s \le i \le e \land i - a + 1 \ge |S| \land SO[i] = 1\}$$

= $\{T_a \cdots T_i \mid s \le i \le e \land i \ge a + |S| - 1 \land SO[i] = 1\}$
= $\{T_a \cdots T_i \mid max(s, a + |S| - 1) \le i \le e \land SO[i] = 1\}$ (19)

Note that for all *occ*'s elements, the start-index a is the same. The elements of *occ* only differs in their end-index determined by the iterator i, implying a one-to-one correspondence between the elements of *occ* and their i values. Therefore, in order to find the elements of *occ*, it suffices to find all the indices i that satisfy the condition $max(s, a + |S| - 1) \le i \le e \land SO[i] = 1$.

In Algorithm 3, the variable *i* iterates through all the indices that satisfy the condition in increasing order. First, *i* is initialized to the lower bound, i.e. the minimum index value that may satisfy the condition, max(s, a + |S| - 1) in line 1. If this index happens to be |T| or greater, then there may be no indices within range that satisfies the condition, so the algorithm terminates. This is done in lines 2-3. Next, the algorithm checks whether this initial value of *i* satisfies SO[i] = 1 in line 4, if not, then line 5 of the algorithm assigns to *i* the value of NextSO[i], which by definition is the smallest index *i'* greater than the current value of *i* when such *i'* exists, or -1 otherwise. On the other hand, if the initial value of *i* already satisfies SO[i] = 1, the algorithm simply proceeds without changing the value of *i*.

Consequently, on the first time the algorithm reaches line 6, the value of i is the minimum index that is at least max(s, a + |S| - 1) and satisfies SO[i] = 1. To list all the indices that satisfy our condition, it thus suffices to list them in increasing order by using NextSO[i] in each iteration to identify the next minimum index i' that satisfies SO[i'] = 1 and assigning this new value to i, only halting (possibly before the first iteration) when i is no longer within the condition's range (i > e) or it has been determined that there are no more indices i' that satisfy SO[i'] = 1, which is when i's value has been assigned -1 from the previous NextSO[i] value during line 5 or 8.

Thus, the algorithm iterates in increasing order all the indices *i* that satisfy $max(s, a + |S| - 1) \le i \le e \land SO[i] = 1$, n line 1 the value of exactly the end-indices of the elements of *occ*. For all these indices, the corresponding element of *occ* is outputted in line 7, consequently outputting all of *occ*'s elements in increasing order of their end-index throughout the algorithm.

Lines 1-5 clearly take constant time. Line 6 is done exactly #(occ) + 1 times, as lines 7-8 are done exactly #(occ) times, or once for every *occ*'s element to iterate through and output them, and line 6 must be done exactly one more time than lines 7-8. Note that the outputting of $T_a \cdots T_i$ in line 7 can be done in constant time, as it suffices to output the index-pair [a, i] to express the substring, rather than the whole substring which would take linear time and space. Therefore, Algorithm 3 outputs all the elements of #(occ) in O(#(occ) + 1) time. square

Example 3.3. Consider the suffix tree for T = barbarian as shown in Figure 1.

(1) Let S = ba, $SO = \{0, 1, 0, 0, 1, 0, 0, 0, 0, 0\}$, and $NextSO = \{1, 4, 4, 4, -1, -1, -1, -1, -1, -1\}$.

Below we show the process of listing all the strings in edge(ba) i.e. the edge in the direction of b from the root, that have S as their suffix, using GetSO.

As the edge edge(ba) is expressed by the (0, 0, 2)-segment, make the function call GetSO(0, 0, 2). In line 1, the value of i is initialized to max(0, 1) = 1. Since SO[i] = 1, line 5 is not executed. In line 7, $T_a \cdots T_1 = ba$ is outputted. Afterwards, in line 8 i's value becomes 4, after which the while loop terminates because of i > e. The algorithm then ends, and we obtain just ba as the output, reflecting the fact that among the strings that belong to edge(ba), $\{b, ba, bar\}$, only ba has S = ba as its suffix.

(2) Let S = a, $SO = \{0, 1, 0, 0, 1, 0, 0, 1, 0, 0\}$, and $NextSO = \{1, 4, 4, 4, 7, 7, 7, -1, -1, -1\}$.

Below we show the process of listing all the strings in edge(rba) that have S as their suffix. As edge(rba) is expressed by the (2,3,9)-segment, we make the function call GetSO(2,3,9). In line 1 the value of i is initialized to max(3,2) = 3. Since SO[i] = 0, line 5 gets executed, setting i's value to 4. Thus, during the first execution of line 7, $T_2 \cdots T_4 = rba$ is outputted. Then in line 8, i's value becomes 7, so during the next execution of line 7 the string $T_2 \cdots T_8 = rbaria$ is outputted. The next execution of line 8 sets i's value to -1, ending the while loop. The resulting output is thus $\{rba, rbaria\}$.

Next, we discuss how to deal with the multiple elements of P in order to achieve an overall O(|T| + |P|) time. For each $p_i \in P$, let us partition the substrings of T that have p_i as their prefix into two sets, $p_i.Set_1$ and $p_i.Set_2$, based on whether they belong to $edge(p_i)$ or not, similarly to what was done in Equation 10.

$$p_i.Set_1 = \{x \in edge(p_i) \mid |x| \ge |p_i|\}$$

$$p_i.Set_2 = destSubTree(edge(p_i))$$
(20)

As $p_i.Set_1$ can be expressed as a *segment*, the elements that further have S as their suffix can be listed with the GetSO function in $O(\#(p_i.Set_1 \cap ans_i) + 1)$ time.

On the other hand, using the GetSO function on $p_i.Set_2$ requires us the first partition the set based on the edges they belong to in order to obtain the segments that make up $p_i.Set_2$. Since the number of edges is in O(|T|) order, a total of $O(\#(p_i.Set_2 \cap ans_i) + |T|)$ time would be required to list all the ans_i elements in $p_i.Set_2$, which raises the total time of finding all the elements of ans_i to $O(\#(ans_i) + |T|)$. This would mean that the algorithm would take a quadratic total time of O(n|T| + |P| + #(ans)) across all of P's elements.

This rise of computation time is caused by the fact that in the evaluation of $p_i.Set_2$, all the edges that make up the subtree is evaluated, regardless of whether these edges actually contain any string that has S as its suffix. Below, we describe a scheme that takes away the need of taking O(|T|) time to evaluate every $p_i.Set_2$. by traversing each of the edge only once across the whole algorithm to bring down the total running time to O(|T| + |P| + #(ans)).

For every node u in the suffix tree, assign a list of integers u.prefixIds. This list contains the integer i if and only if $p_i.Set_2$ consists of the subtree rooted at u. Therefore, for each edge edge in the suffix tree, edge is included in $p_i.Set_2$ if and only if i is included in the prefixIds of edge's source node or any of its ancestors. This is to help keep track which edges are included in the Set_2 of which P elements.

Outputting $p_i.Set_2 \cap ans_i$, or in other words the solutions of each p_i that belong in their Set_2 , into their respective output list ans[i] can then be done by the following method: Do a depth-first traversal starting at the root of the suffix tree. During this, maintain a stack of integers idStack, such that idStack contains i if and only if $p_i.Set_2$ contains the edge being traversed.

Then, when traversing edge edge of index-pair [s, e] and depth dep, since this edge is included in $p_i.Set_2$ for all $i \in idStack$, store the elements of the output of GetSO(s - dep, s, e) to a temporary list if idStack is not empty. Afterwards, if the list is not empty, add each element of this list to ans[i] for all $i \in idStack$. If idStack is empty, we do not call GetSO so as to not waste computation time, as the output does not belong in any ans_i . If the list is empty, we do not attempt to add its elements to ans[i] for all $i \in idStack$ so as to not wastefully iterate through idStack.

Since all edges are eventually traversed, for all $p_i \in P$, the output of GetSO for edges that make up $p_i.Set_2$, and those edges only, are added to ans[i], accomplishing our goal of adding $p_i.Set_2 \cap ans_i$ into ans[i] for each p_i .

idStack can be maintained by first initializing it to an empty stack, then whenever the traversal reaches a node u, add all the elements of u.prefixIds to idStack, and after traversal of the node (along with its subtree) is finished, or in other words during backtrack of the node, pop idStack exactly #(u.prefixIds) times, effectively removing the elements of u.prefixIds from idStack.

Using all the ideas described above, we describe the linear-time algorithm for the **multiple prefixes**, single suffix listing problem. The pseudocode for the algorithm is given below.

Algorithm 4: GetMultiPSingleS(string T, string[] P, string S)

Input: string T, string[] P, string S Output: List[] ans 1 Preprocessing(); // Construction of the suffix tree, SO and NextSO arrays **2** for (*int* i := 0; i < n; i++) do 3 Set1 := GetSet1(P[i]);ans[i] := new List(); $\mathbf{4}$ ans[i].add(GetSO(Set1)); 5 // add the strings outputted in the GetSO call into ans[i] destNode.prefixIds.add(i); 6 7 end **s** Stack<int> idStack := {}; **9** GetSet2(root); 10 return ans;

Algorithm 5: GetSet2(Node node)

Input: Node node **Result:** For all $p_i \in P$, all the elements of $p_i.Set_2 \cap ans_i$ is added to ans[i]1 foreach int $i \in node.prefixIds$ do idStack.add(i); $\mathbf{2}$ 3 end 4 foreach $Edge \ edge \in node.edges$ do if *idStack* is not empty then 5 // Make a list consisting of the substrings outputted by GetSO against edge. List edgeSO := GetSO(the segment that expresses edge);6 if *edgeSO* is not empty then 7 foreach *int* $i \in idStack$ do 8 // Add all elements of edgeSO into ans[i]. ans[i].addAll(edgeSO); 9 \mathbf{end} 10 end 11 12end GetSet2(edge.dest); 13 14 end 15 foreach int $i \in node.prefixIds$ do idStack.pop(); $\mathbf{16}$ 17 end

We start by describing the function GetMultiPSingleS shown in Algorithm 4. GetMultiPSingleS is, as the name implies, a function that returns the solution to the **multiple prefixes**, single suffix listing problem. The algorithm takes the input for the problem; strings T, S and an array of strings P, and returns an array of list of strings ans as the output, where the list ans[i] corresponds to ans_i in Definition 2.1, meaning by the end of the algorithm ans[i] will have the exact same elements as ans_i .

In line 1, a preprocessing function is called that constructs the suffix tree using Ukkonen's algorithm, and also constructs the arrays SO and NextSO.

In lines 2-7, for each $p_i \in P$, the solution strings that belong in Set_1 , that is, $p_i.Set_1 \cap ans_i$ are added to ans[i], and i is added to the *prefixIds* list of the root node of the subtree that makes up $p_i.Set_2$.

Firstly, in line 3, GetSet1(P[i]) is called to obtain the segment that expresses $p_i.Set_1$. Next, in line 4, the algorithm initializes ans[i] to an empty list, after which in line 5 the elements of $p_i.Set_1 \cap ans_i$ are obtained using GetSO, which are then added to ans[i]. Then, in line 6, i is added to the prefixIds list of $edge(p_i)$'s destination node, which is the root node of the subtree.

Here, GetSet1(P[i]) is a function that returns the segment that expresses $p_i.Set_1$, and also finds the destination node of $edge(p_i)$, and assigns it to destNode, which is used in line 6. Both the segment that expresses $p_i.Set_1$ and the destination node of $edge(p_i)$ are found by traversing p_i . Refer to Equation 11 for how to express Set_1 as a segment.

In line 8, the stack of integers idStack is initialized, before GetSet2 is called, after which the algorithm terminates.

Next, we describe the function GetSet2 as shown in Algorithm 5. The purpose of this function is to add the elements of $p_i.Set_2 \cap ans_i$ to ans[i] for each p_i , which takes care of the Set_2 partition, whereas the Set_1 partition was taken care of in lines 2-7 of Algorithm 4. This is done, as discussed before, by making use of the stack *idStack* and the *prefixIds* list of each node in depth-first traversal.

The argument *node* is the node being traversed in the depth-first traversal. Upon visiting the node, the elements of *node.prefixIds* is first added in lines 1-3. These exact elements are removed upon backtracking *node*, which is done in lines 15-17 after recursively traversing and backtracking *node*'s descendants in lines 4-14.

Note that because of the traversal order, the elements of *node.prefixIds* must be at the top of the stack during backtracking, as any elements that might have been added on top of these elements during subsequent recursive calls must have been popped during the backtrack phases of the same function calls where they were added, meaning to remove the elements added in lines 1-3, we only need to pop the stack as many times as the number of elements that were added in lines 1-3 of the same function call.

The core part of the function, lines 4-14, traverses each of the outgoing edges of node, edge, by iterating through them. Before the recursive call in line 13 is performed, if $p_i.Set_2$ includes edge for some $p_i \in P$, or in other words if idStack is not empty, we need to add the strings in the segment that have S as their suffix to all such p_i . The algorithm does this by first checking whether idStack is not empty in line 5, then in case that it is not, line 6 makes a list edgeSO that contains all the strings in edge that have S as suffix, obtained by calling GetSO against the edge as a segment. The elements of edgeSO is then added to every ans[i] for each $i \in idStack$ through lines 8-10, but line 7 of the algorithm will skip this if edgeSO happens to be empty, in which case iterating through the elements idStack would be a waste of computation time. Doing this with all edges assures that the elements of $p_i.Set_2 \cap ans_i$ across all edges are all added to ans[i] for all $p_i \in P$.

Lemma 3.7. GetMultiPSingleS returns the solution for the multiple prefixes, single suffix listing problem.

Proof. In lines 2-7 of *GetMultiPSingleS*, for each p_i , the elements of $p_i.Set_1 \cap ans_i$ are added to ans[i]. In addition, i is added to the *prefixIds* of the root node of the subtree that makes up $p_i.Set_2$.

In the function GetSet2, since the elements of prefixIds of each node is added to idStack upon visited and removed from idStack upon backtracking, during traversal of edge edge, idStack will contain exactly the integers i where $p_i.Set_2$ includes edge. Let (a, s, e)-segment be the segment that expresses edge. Then, adding the output of GetSO(a, s, e) to ans[i] for each of idStack's element i as done in lines 5-12 means to add the elements of $ans_i \cap edge \cap p_i.Set_2$ to ans[i]for each i. Since this is done for all the edges, the elements of $ans_i \cap p_i.Set_2$ are added to ans[i] for each $0 \le i \le n-1$.

Thus, for all p_i , both the elements of ans_i in $p_i.Set_1$ and $p_i.Set_2$ are added into ans[i]. The output array of lists ans is therefore the solution to the problem. square

Example 3.4. Below, we describe the execution of Algorithm 4 against the input T = barbarian, P's elements $p_0 = ba$, $p_1 = bar$, $p_2 = a$, $p_3 = ar$, and S = ar.

The algorithm starts with the preprocessing in line 1. First, the suffix tree as shown in Figure 5 is constructed using Ukkonen's algorithm. Next, the SO array in regard to T and S is constructed. Since the three occurrences of S = a in T has end-indices 1, 4, 7, $SO = \{0, 1, 0, 0, 1, 0, 0, 1, 0, 0\}$ is obtained. Afterwards, the NextSO array is constructed as done in Algorithm 2, which gives us NextSO = $\{1, 4, 4, 4, 7, 7, 7, -1, -1, -1\}$.

Next, we enter the for loop in lines 2-7. For convenience, we will refer to the node reached by traversing the string x as the x-node.

• During the i = 0 iteration, the algorithm first finds the *segment* that expresses $p_0.Set_1$ in line 3. Since $p_0 = ba$, the algorithm does traversal from the root to the position of ba and finds edge(ba), and computes that the *segment* that expresses $p_0.Set_1$ is the (0, 1, 2)-segment, and also finds the destination of edge(ba), the bar-node, and assigns it to destNode. Moving on to line 4-5, ans[0] is initialized to an empty list, to which the output of GetSO(0, 1, 2), which is $\{T_0 \cdots T_1\} = \{ba\}$, is added. Finally, in line 6, 0 is added to the prefixIds of the bar-node.

The same procedure is then executed for the iterations i = 1, 2, 3, which we briefly describe below.

- For the i = 1 iteration, we obtain $p_1.Set_1 = (0, 2, 2)$ -segment. The GetSO execution for this segment outputs nothing, so ans[1] remains empty. As the destination node of edge(bar) is the bar-node, 1 is added to its prefixIds, which becomes $\{0, 1\}$.
- For the i = 2 iteration, we obtain $p_2.Set_1 = (1, 1, 1)$ -segment. GetSO outputs $\{a\}$ which is then added to ans[2]. As the destination node of edge(a) is the *a*-node, 2 is added to its *prefixIds*.

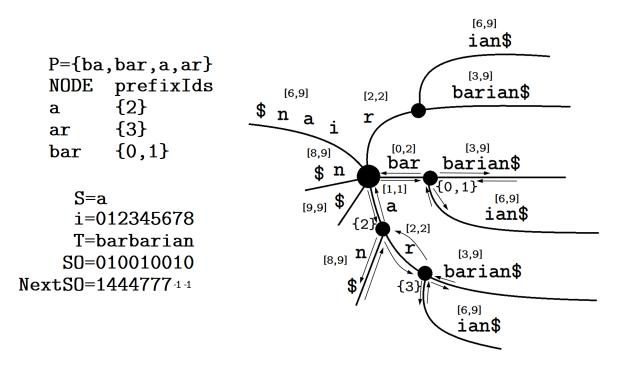


Figure 5: Execution of Algorithm 4 in Example 3.4

• For the i = 3 iteration, we obtain $p_3.Set_1 = (1, 2, 2)$ -segment. GetSO gives no output, so ans[3] remains empty. As the destination node of edge(ar) is the ar-node, 3 is added to its prefixIds.

At this point, for all $p_i \in P$, the elements of $p_i.Set_1 \cap ans_i$ have been added to each of ans[i], and the necessary insertions of elements into prefixIds lists have finished. In order to also add the elements of $p_i.Set_2 \cap ans_i$ to each of ans[i], the algorithm continues with the function call $GetSet_2(root)$, which is done in line 9.

For the GetSet2(root) call, nothing is done in lines 1-3 as the prefixIds of the root node is empty. In line 4, the algorithm iterates through the outgoing edges of the root. Let's assume the algorithm does this in dictionary order, starting from the *a*-edge. Lines 5-12 is skipped since idStack is empty, and the algorithm proceeds to calling GetSet2(a-node) in line 13.

In the GetSet2(a-node) call, since the *a-node*'s prefixIds contains the element 2, lines 1-3 adds this to idStack, resulting in $idStack = \{2\}$. This reflects the fact that the edges in *a-node*'s subtree is included in $p_2.Set_2$ and no other Set_2 's. Then we enter the for loop in lines 4-14, and iterate through all the outgoing edges of *a*-node, starting with the *n*-edge which is expressed by the (7, 8, 9)-segment. As idStack is not empty, GetSO(7, 8, 9) is executed, but since its output is empty, edgeSO is empty and lines 8-10 are skipped; there is nothing to be added to ans[2]. Since the destination node is a leaf node, there is no need to make a further call GetSet2 in line 13.³

The for loop in lines 4-14 continues with the iteration for the *r*-edge, which also does nothing since the output of GetSO(1,2,2) is also empty. Line 13 makes the call GetSet2(ar-node).

At lines 1-3 of the GetSet2(ar-node) call, 3 is appended to idStack, resulting in $idStack = \{2,3\}$. Lines 4-14 first iterate through the *b*-edge, expressed by the (1,3,9)-segment. As GetSO(1,3,9) outputs $\{arba, arbaria\}$, these are added to ans[2] and ans[3] in lines 6-11. Next we enter the *i*-edge iteration, the edge expressed by the (4,6,9)-segment. The output of GetSO(4,6,9), $\{aria\}$, is added to ans[2] and ans[3] in lines 6-11. This ends the traversal of the subtree rooted at the *ar*-node, and the algorithm proceeds to lines 15-17 where the idStack element 3 that was added in this function call is removed, simply by popping *idStack* as many times as the elements added in lines 1-3, in this case once.

The algorithm then continues the loop at line 4 of GetSet2(a-node) call, with $idStack = \{2\}$. As there are no more outgoing edges to iterate, the traversal of the *a*-node subtree is finished, and the element 2 is removed from idStack courtesy of lines 15-17, which brings us back to line 4 of GetSet2(root) with idStack empty.

Line 4 of GetSet2(root) then proceeds to iterate the *b*-edge. Lines 5-12 is skipped as idStack is empty, and in line 13 GetSet2(bar-node) is called.

In lines 1-3 of GetSet2(bar-node), 0 and 1 are added to idStack. Afterwards, lines 4-14 first iterate through the b-edge, expressed by the (0,3,9)-segment, and the output of GetSO(0,3,9), {barba, barbaria} is added to ans[0] and

 $^{{}^{3}}$ It's only a matter of implementation whether or not to also make *GetSet2* call against leaf nodes, such calls would terminate without causing any side effect as there would be no outgoing edges to iterate through in line 4. For this example we will skip the recursive call in line 13 when the destination node is a leaf node.

ans[1]. Next, we move to the iteration for the *i*-edge which is expressed by the (0, 6, 9)-segment, and the output of GetSO(0, 6, 9), {baria} is added to ans[0] and ans[1]. Lines 15-17 then removes 0 and 1 from *idStack* by popping it twice, after which we once again return to the GetSet2(root) call with the *idStack* empty.

After which, lines 4-14 of GetSet2(root) iterates through the remaining outgoing edges, the *i*, *n*, *r* edges, and traverses through all of them as well. We skip these calls in this description, as the fact that there are no nodes with prefixIds reachable through these edges mean that there are clearly no more elements to add into the solution arrays, as idStack will remain empty throughout their traversal. Thus, we obtain the final solution: $ans[0] = \{ba, barba, barbaria, baria\}, ans[1] = \{barba, barbaria, baria\}, ans[2] = \{a, arba, arbaria, aria\}, ans[3] = \{arba, arbaria, aria\}.$

Theorem 3.8. GetMultiPSingleS computes and outputs the solution to the multiple prefixes, single suffix listing problem in $O(|T| + |P| + \#(ans_i))$ time.

Proof. By Lemma 3.7, GetMultiPSingleS outputs the solution to the multiple prefixes, single suffix listing problem. We show below that this is accomplished in O(|T| + |P| + #(ans)) time.

First, we consider the running time for the preprocessing done in line 1 of Algorithm 4. The suffix tree construction by Ukkonen's algorithm takes O(|T|) time.^[13] Construction for the SO array takes O(|T|) time, as shown in the proof for Theorem 3.4. Constructing NextSO can be done in linear time by iterating through each index only once as shown in Algorithm 2. Thus, the preprocessing takes O(|T|) time in total.

Next, we consider the running time for lines 2-7. In line 3, we traverse from root to p_i 's position, which takes O(|P|) time across all elements of P. In line 5 GetSO is called with the segment that expresses $p_i.Set_1$ as the argument, which takes $O(\#(p_i.Set_1 \cap ans_i) + 1)$ running time according to Lemma 3.6. Across all $p_i \in P$, lines 2-7 thus takes $O(|P| + \sum_{i=0}^{n-1} \#(p_i.Set_1 \cap ans_i))$ time.

Next, we consider the running time for line 9, that is, the time complexity of GetSet2(root). Because lines 4-14 in Algorithm 5 iterates through all the outgoing edges and recursively calls GetSet2 against the destination nodes, GetSet2 is called against all the nodes in the suffix tree in depth-first order, for a total of O(|T|) calls.

Since for each $p_i \in P$, only one node may contain *i* in their *prefixIds*, the total number of *prefixIds* elements across all nodes is at most #(P). Therefore, the total running time for lines 1-3 and 15-17 across all *GetSet2* calls is O(#(P)).

Lines 5-14 are done exactly once per edge in the suffix tree. Recall that idStack contain exactly the indices i such that $edge \subseteq p_i.Set_2$, and GetSO in line 6 outputs $X = \{x \in edge \mid suf(x, S)\}$, which is also equal to $p_i.Set_2 \cap ans_i \cap edge$ for any $i \in idStack$.

In the case where $\#(idStack) > 0 \land \#(X) > 0$, the conditions in lines 5 and 7 are both met, and all of $x \in X$ are added to p_i for all $i \in idStack$. The adding of elements themselves takes constant time per elements added, which takes $O(\sum_{i=0}^{n-1} \#(\{p_i.Set_2 \cap ans_i \cap edge\})) = O(\#(X)\#(idStack))$ time. Since this case assumes $\#(idStack) > 0 \land \#(X) > 0$, the O(#(X) + 1) running time of GetSO in line 6 and the O(#(idStack)) time required to iterate through idStack in line 8 does not raise this time complexity further for the total running time of lines 5-12.

In case where $\#(idStack) = 0 \lor \#(X) = 0$, when #(idStack) = 0, the condition in line 5 is not met and lines 5-12 thus takes O(1) time, and when #(X) = 0, GetSO only takes O(#(X) + 1) = O(1) time, outputs nothing which causes edgeSO to be empty and thus skips lines 7-11, causing lines 5-12 to also only take O(1) time. In either case, lines 5-13 terminates in $O(\sum_{i=0}^{n-1} \#(p_i.Set_2 \cap ans_i \cap edge) + 1)$ time, which across all edges adds up to $O(\sum_{i=0}^{n-1} \#(p_i.Set_2 \cap ans_i) + |T|)$ time as there are O(|T|) edges.

GetSet2(root) therefore takes $O(\sum_{i=0}^{n-1} \#(p_i.Set_2 \cap ans_i) + |T| + \#(P))$ time in total. Adding all the time complexity calculated above together, we obtain the total time complexity for GetMultiPSingleS as follows.

$$O(|T| + |P| + \sum_{i=0}^{n-1} \#(p_i.Set_1 \cap ans_i) + \sum_{i=0}^{n-1} \#(p_i.Set_2 \cap ans_i))$$

= $O(|T| + |P| + \sum_{i=0}^{n-1} \#(ans_i))$
= $O(|T| + |P| + \#(ans))$ (21)

Thus, we obtain the stated linear time complexity. square

Next, we show that the same algorithm can be applied to the **single prefix**, **multiple suffixes problem** with the use of string reversals.

Theorem 3.9. The solution to the single prefix, multiple suffixes problem can be found in O(|T| + |S| + #(ans)) time.

Proof. Let us consider a function GetSinglePMultiS(T, P, S) that returns the solution to the single prefix, multiple suffixes listing problem as an array of list of strings, similarly to GetMultiPSingleS. Then, by Equation 16, $Sol_1[i] = Sol_2[i]^{-1}$, the following equation holds for $0 \le i \le n - 1$.

$$GetSinglePMultiS(T, P, S)[i] = GetMultiPSingleS(T^{-1}, S^{-1}, P^{-1})[i]^{-1}$$

$$(22)$$

Therefore, the solution for the **single prefix, multiple suffixes listing problem** can be obtained by reversing the strings in $GetMultiPSingleS(T^{-1}, S^{-1}, P^{-1})$. Computing $GetMultiPSingleS(T^{-1}, S^{-1}, P^{-1})^{-1}$ takes O(|T| + |S| + #(ans)) by Theorem 3.8, and reversing the strings in it takes O(#(ans)) time assuming these substrings are expressed as pairs of indices. Thus, the solution for the **single prefix, multiple suffixes problem** can be found in O(|T| + |S| + #(ans)) time. square

4 Conclusion

In this paper, we proposed problems where multiple strings for prefix conditions and a single string for the suffix condition is given along with a text, and showed linear-time algorithms to count and list the unique substrings of the text that match the conditions for each prefix-suffix condition pair. In future work, we will consider related string processing problems and how data structures such as the suffix tree and the $DAWG^{[1]}$ may be used to solve them efficiently. One possible direction would be consider different versions of the current problem, such as when both the prefix and suffix strings are multiple, or when multiple texts are given.

References

- BLUMER, A., BLUMER, J., HAUSSLER, D., EHRENFEUCHT, A., CHEN, M., AND SEIFERAS, J. The smallest automation recognizing the subwords of a text. *Theoretical Computer Science* 40 (1985), 31–55. Eleventh International Colloquium on Automata, Languages and Programming.
- BRESLAUER, D. The suffix tree of a tree and minimizing sequential transducers. Theoretical Computer Science 191, 1 (1998), 131–144.
- [3] GROSSI, R., AND ITALIANO, G. F. Suffix trees and their applications in string algorithms. In Proceedings of the 1st South American Workshop on String Processing (1993), pp. 57–76.
- [4] GUSFIELD, D. Algorithms on Strings, Trees, and Sequences Computer Science and Computational Biology. Cambridge University Press, 1997.
- [5] INENAGA, S. Pointer-machine algorithms for fully-online construction of suffix trees and dawgs on multiple strings. In Stringology (2020).
- [6] INENAGA, S. Towards a complete perspective on labeled tree indexing: New size bounds, efficient constructions, and beyond. Journal of Information Processing 29 (01 2021), 1–13.
- [7] KUCHEROV, G., AND RUSINOWITCH, M. Matching a set of strings with variable length don't cares. *Theoretical Computer Science* 178, 1 (1997), 129–154.
- [8] MANBER, U., AND BAEZA-YATES, R. An algorithm for string matching with a sequence of don't cares. Information Processing Letters 37, 3 (1991), 133–136.
- [9] MANBER, U., AND MYERS, G. Suffix arrays: A new method for on-line string searches. SIAM Journal on Computing 22, 5 (1993), 935–948.
- [10] PAMPAPATHI, R., MIRKIN, B., AND LEVENE, M. A suffix tree approach to anti-spam email filtering. Machine Learning 65, 1 (2006), 309–338.
- [11] SZPANKOWSKI, W. Patricia tries again revisited. J. ACM 37, 4 (Oct. 1990), 691–711.
- [12] TAKAGI, T., INENAGA, S., ARIMURA, H., BRESLAUER, D., AND HENDRIAN, D. Fully-online suffix tree and directed acyclic word graph construction for multiple texts. *Algorithmica* 82, 5 (Oct. 2019), 1346–1377.
- [13] UKKONEN, E. On-line construction of suffix trees. Algorithmica 14, 3 (Sept. 1995), 249–260.
- [14] WEINER, P. Linear pattern matching algorithms. In SWAT (1973).