The cosmic optical background excess, dark matter, and line-intensity mapping

José Luis Bernal, ¹ Gabriela Sato-Polito, ¹ and Marc Kamionkowski ¹ William H. Miller III Department of Physics and Astronomy, Johns Hopkins University, 3400 North Charles Street, Baltimore, MD 21218, United States

Recent studies using New Horizons LORRI images have returned the most precise measurement of the cosmic optical background to date, yielding a flux that exceeds that expected from deep galaxy counts by roughly a factor of two. We investigate whether this excess, detected at $\sim 4\sigma$ significance, is due to dark matter that decays to a monoenergetic photon with a rest-frame energy in the range 0.5-10 eV. We derive the spectral energy distribution from such decays and the contribution to the flux measured by LORRI. The parameter space that explains the measured excess with decays to photons with energies $E\gtrsim 4$ eV is unconstrained to date. If the excess arises from dark-matter decay to a photon line, there will be a significant signal in forthcoming line-intensity mapping measurements. Moreover, the ultraviolet instrument aboard New Horizons (which will have better sensitivity and probe a different range of the spectrum) and future studies of very high-energy γ -ray attenuation will also test this hypothesis and expand the search for dark matter to a wider range of frequencies.

The cosmic optical background (COB), the integrated flux of optical light, allows us to test whether our census of known galaxies is complete [1]. Measuring the COB is challenging due to the overwhelming presence of foregrounds—especially zodiacal light (sunlight scattered by interplanetary dust)—which requires very accurate and precise calibration and modeling to be subtracted from the observations. Foreground removal can be achieved at the expense of large uncertainties in the COB measurement, which hinders detection from Earth or from Earth-orbiting satellites. There are $\sim 2\sigma$ hints of the COB, including the 0.40 μ m 'dark cloud' measurement [2], the 0.80 μ m CIBER flux [3], and the Pioneer 10 and 11 observations [4] taken at 3-5 AU from the Sun (but challenged by Ref. [5]). Nonetheless, contamination from zodiacal light is negligible in the outer solar system [6, 7]. This makes NASA's New Horizons spacecraft an extraordinary platform to measure the COB, as demonstrated by analyses using archival images of the New Horizons' Long Range Reconnaisance Imager (LORRI) [8, 9]. The New Horizons' LORRI has recently provided, using targeted observations taken at 51.3 AU from the Sun, the first high signal-to-noise detection of the COB, yielding a flux of photons with wavelengths $\sim 0.4 - 0.9 \ \mu \text{m} \ (\sim 1.3 - 3 \ \text{eV}) \ \text{of} \ 16.37 \pm 1.47 \ \text{nW/m}^2/\text{sr}$ [10]. This measurement, obtained after subtracting contributions from diffuse Galactic light, scattered light from stars and galaxies outside the LORRI field, faint stars below the detection limit, hydrogen and ionized helium twophoton continua, and foregrounds from the spacecraft, exceeds the flux expected from deep Hubble Space Telescope galaxy counts by $8.06 \pm 1.92 \text{ nW/m}^2/\text{sr}$ [10]; this is roughly a factor-of-two excess, with $\gtrsim 4\sigma$ significance. Possible astrophysical explanations include a faint population of galaxies not accounted for in the prediction from deep counts of HST [11], light from stars tidally removed from galaxies, a population of faint sources within extended halos (intrahalo light) [12–14], or direct-collapse

black holes at very high redshift [15].

Another, more exotic, possibility is that the excess is due to dark-matter decay. Although dark matter is a cornerstone of the standard cosmological model, there is currently no satisfactory microscopic model for dark matter. In many models, dark matter may decay to photons through some weak coupling to Standard Model particles; examples include the axion [16–22] and sterile neutrinos [23]. There are ongoing efforts to constrain this possibility with cosmological and astrophysical observations over a vast mass range(see e.g., Refs. [24–43]).

Here we show that if the COB excess is due to dark-matter decay to a monoenergetic photon, this decay line will be detected with high significance with forthcoming line-intensity mapping (LIM) experiments [44–47]. LIM experiments infer the three-dimensional distribution of mass by mapping the cosmic luminosity density of some specific atomic/molecular emission line; e.g., the 21-cm transition of neutral hydrogen, rotational lines of carbon monoxide, a bright infrared line of singly-ionized carbon, or the Lyman- and Balmer-series of neutral hydrogen. If dark matter decays to a photon line, it will show up in LIM experiments as an unidentified line [48, 49].

To be concrete, we focus on the two-photon decay of an axion that makes up all the dark matter. In this case, the energy density in the COB excess, which is $\sim 10^{-6}$ of the dark-matter density, implies an axion lifetime $\sim 10^6$ times the age $t_{\rm U}$ of the Universe, and so we assume the decay lifetime is long compared with $t_{\rm U}$ and neglect any variation of the dark matter density with time due to decays. As we show, such a possibility is fully consistent with all existing constraints to the axion parameter space. Our results also apply, however, to a broad range of other (possibly subdominant) dark-matter candidates that decay to a photon line.

The photons produced in two-body dark-matter decays have a rest-frame frequency $\nu = m_{\chi}c^2/2h$, where m_{χ} is the dark matter particle mass and h is the Planck con-

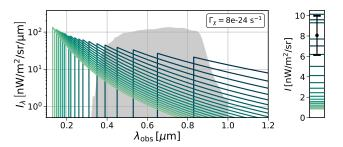
stant. The profile of the emission coming from a given redshift has a width dependent on the dark matter velocity dispersion, which is negligible for the frequencies of interest [26]; hence, we consider a Dirac delta function profile. The specific intensity I_{λ} per observed wavelength $\lambda_{\rm obs}$ in units of power per area per steradian for the dark matter radiative decay is given by

$$I_{\lambda} = \frac{c}{4\pi} \frac{f(z)\Omega_{\rm dm}\rho_c c^2 \Gamma_{\chi}}{\lambda_{\rm obs}(1+z)H(z)},\tag{1}$$

where $\Omega_{\rm dm}$ and ρ_c are the dark matter density parameter and the critical density today, respectively, Γ_{χ} is the dark matter decay rate, and H is the Hubble expansion rate at the redshift $z \equiv z(m_{\chi}, \lambda_{\rm obs})$ at which the decay occurs, which in turns depends on the dark matter mass and the observed wavelength. Assuming all the dark matter has the same mass, the spectral energy distribution at each observed wavelength only receives contribution from a single redshift. The numerator of the second factor is the mean specific luminosity density per comoving volume produced by dark matter decays [50–52], to which we add a fraction f — that may include redshift dependence — accounting for the possibility that not all the dark matter decays, that it may decay into particles other than photons, and that not all the photons may reach us; hereinafter we assume this fraction to be unity, but our results can be reinterpreted by linearly rescaling Γ_{γ} to account for any combination of these scenarios. We have also neglected the contribution from stimulated decays due to background light [24, 25], since it does not affect the result for the energies considered in this work [49]. We transform the luminosity density into flux (volume) density dividing by $4\pi D_L^2$, where D_L is the luminosity distance, and convert it to specific intensity by transforming the comoving volume element to solid angle and observed wavelength elements as $dA/d\Omega = D_M^2$ and $d\chi/d\lambda_{\rm obs} = c(1+z)/H\lambda_{\rm obs}$, respectively, where D_M and χ are the comoving angular diameter distance and the comoving radial distance, respectively.

We show the specific intensity per observed wavelength for different dark matter masses over the interval of interest in Fig. 1. The hard cut off at the low wavelength end of each curve corresponds to the rest-frame wavelength of the products for each dark matter mass, i.e., to the radiation at z=0. For a fixed decay rate, the flux decays with the dark matter mass, which also implies that it decays as the radiation comes from higher redshift at the same $\lambda_{\rm obs}$. This is due to the fact that the flux density decreases with distance: accounting for all redshift-dependent factors, $I_{\lambda} \propto (1+z)^{-5/2}$ (roughly approximating $H \propto (1+z)^{3/2}$).

LORRI is an unfiltered CCD imager with sensitivity from the blue to the near infrared — $0.4\,\mu\mathrm{m} \lesssim \lambda_{\mathrm{obs}} \lesssim 0.9\,\mu\mathrm{m}$ — with pivot wavelength $\lambda_{\mathrm{piv}} = 0.608\,\mu\mathrm{m}$, which is operated with 4×4 pixel binning for deep observations [53, 54]. We use Eq. (1) and the specifications of



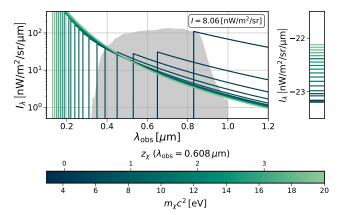


FIG. 1. Specific intensity per observed wavelength from dark matter radiative decays (left panels), as dark matter mass varies (color coded following the colorbar). We show predictions for a fixed decay rate of $8\times 10^{-24}~{\rm s}^{-1}$ with the corresponding contributions to measured intensities along with the COB excess (top panels), and for a fixed contribution to the measured intensity equal to the measured excess, with the corresponding required decay rate (bottom panels). We also indicate in the colorbar the redshift at which the decay occurs at the LORRI pivot wavelength $\lambda_{\rm obs} = 0.608\,\mu{\rm m}$ for each mass. The gray shaded region corresponds to the unnormalized shape of the LORRI responsivity as function of wavelength.

the LORRI camera in its 4×4 operating mode to obtain the predicted contribution from dark matter decays to the COB measurement. We compute the data number DN per second and pixel using the responsivity R of LORRI [54] as

$$DN/pix/s = \int d\lambda_{obs} R(\lambda_{obs}) I_{\lambda},$$
 (2)

which we convert into measured intensity at λ_{piv} using the sensitivity corresponding to the diffuse photometry keyword for targets with Solar-like spectral energy distributions (RSOLAR in Table 2 of Ref. [54], transformed to the correct units):

$$I = \frac{\lambda_{\text{piv}}}{\text{RSOLAR}} \times (\text{DN/pix/s}) . \tag{3}$$

We show the predicted contributions to the measured flux by LORRI in the right panel of Fig. 1, along with the COB excess measured, which could be explained by the correct combination of dark matter mass and decay rate. In the bottom panels we show the specific intensities for each mass normalized to yield the correct contribution to the measured flux to explain the COB excess, indicating the corresponding decay rate in the right panel.

Although we have modeled this decay in terms of the decay rate without loss of generality, we can frame it in the context of axions to compare the required dark matter properties with existing constraints in the mass range of interest. We calculate the required decay rates to explain the COB excess as function of mass from Eq. (3). The required decay rates at 95% confidence level are shown in Fig. 2, along with existing constraints and forecasted sensitivities. We include the most competitive existing bounds on this mass range, namely the spectroscopic observations of the dwarf spheroidal galaxy Leo T with MUSE [55] and optical searches using VIMOS spectra for line emission in the galaxy clusters Abell 2667 and 2390 [56], and limits derived from the study of the cooling of horizontal branch stars in globular clusters [57]. We also include the tentative 68% confidence level favored regions on the axion parameter space from the study of the blazar 1ES 1218+304 γ -ray spectrum [58], which requires a bump in the extragalactic background light (EBL) to fit the attenuation of the spectrum at high energies [59]. For $m_{\chi}c^2 \gtrsim 8$ eV, the required decay rates are currently unconstrained, and interestingly overlap with the favored region from Ref. [58]. Thus, it is possible that the COB excess is indeed produced by dark matter decays. Additional, independent observations will be required to confirm or reject this candidate.

Radiative decays of axion-like particles have been considered to explain the anomalous excesses in the power spectrum of the near-infrared background measured by HST [60], CIBER [61] and *Spitzer* [12, 62]. The predicted axion parameters that provide a good fit to the measurements [26, 27] roughly coincide with those that would explain the COB excess in the low-mass end of the mass range considered in this work; however, this part of the parameter space is ruled out by independent probes [55, 57].

The region of the parameter space of axion properties that could explain the COB excess has proved difficult to explore with current strategies. The specific intensities for some of the masses required to explain the COB excess also predict contributions in the ultraviolet (UV) range (see Fig. 1). New Horizons also includes a UV spectrograph that, if pointed to dark fields as the LORRI camera was, could measure the cosmic UV background and shed light on whether the COB excess is produced by dark matter decays. In addition, the results from Ref. [58] show promise and warrant a more detailed study of dark matter radiative decay constraints from γ -ray attenuation.

Here, however, we emphasize the prospects to test this

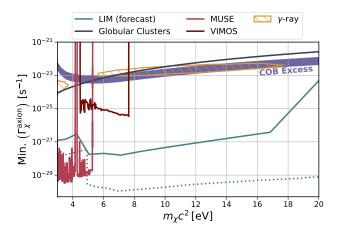


FIG. 2. Comparison between the required decay rates to explain the cosmic optical background and existing bounds in the context of axion decay into two photons from spectroscopic searches and the cooling of horizontal branch stars in globular clusters, as well as forecasted sensitivities for optical LIM experiments (solid and dotted lines show the forecasts using the LIM power spectrum and voxel intensity distribution, respectively). All values correspond to 95% confidence level, except for the 68% confidence level favored regions from the analysis of γ -ray attenuation.

dark-matter-decay scenario with forthcoming LIM experiments. The principle underlying LIM searches for radiative dark matter decays is similar to that for a background excess, with the exception of the spectral resolution embedded in LIM experiments. In this case, the emission line produced via dark-matter decay redshifts into the telescope spectral band from a different redshift than the targeted astrophysical lines, acting as what is known as a line interloper. The dark matter line can therefore be detected using standard data analysis techniques (see e.g., Refs. [63–66]). The most prominent features decaying dark matter imparts on LIM observables are an increase in the power spectrum anisotropy due to projection effects and a voxel intensity distribution that is narrower and shifted towards higher temperatures. In particular, LIM experiments in the optical such as HET-DEX [45] and SPHEREx [44] will improve current sensitivities by several orders of magnitude, being able to detect the contributions from dark matter decays required to explain the COB excess with very high significance. We show the forecasted 95% combined sensitivities [49] from LIM power spectrum (solid) and voxel intensity distribution (dotted) measurements by these experiments; the measurements of these two observables can be combined to further improve these sensitivities [67, 68]. The dark matter line can also be isolated by cross-correlating the line intensity maps with galaxy surveys [48, 69].

¹ Since LIM experiments target spectral lines that can be well distinguished from the continuum, their sensitivity lowers as the emission line or the dark matter mass distribution widens.

Current measurements of blazar high-energy spectrum attenuation via photon-photon electron-positron pair production [70–72] can be used to reconstruct the EBL at ultraviolet, optical and infrared wavelengths as function of redshift. When a tighter parametrization of this flux is assumed, the reconstructed background emission [71–73] agrees with the predicted integrated galaxy light from galaxy counts [9, 74, 75]. The uncertainties, once more freedom is given to the shape of the reconstructed specific intensity of the background radiation [76, 77], are large enough to agree with predictions from number counts and the measured COB excess. As discussed in Ref. [58], a higher COB from high-redshift sources will contribute to the γ -ray attenuation, which can be used to look for axion decays. Preliminary results from the study of the blazar 1ES 1218+304 show preference for a bump in the EBL that may be produced by axions with properties that would also explain the measured COB excess. This hint, in addition to the promising prospects of forthcoming high-energy observations, warrants further investigation [78].

We have considered a very specific case for dark matter sourced radiation, but our results can be easily interpreted for the case of dark matter decaying into a photon and another massive daughter particle by rescaling the mass of the dark matter and its decay rate as discussed in Section III.A of Ref. [49]. Furthermore, photons can be produced from particle cascades of other decay products, but in that case the mapping between their energy and the dark matter mass is less direct. This scenario can be accounted for by considering a given dark matter model and modeling the final photon energy distribution

and branching ratio for each decay channel; hence, our results and calculations can be extrapolated to each specific case. Similarly, dark matter annihilation includes the dark matter velocity distribution and boost factor, which adds uncertainty to the computation. Nonetheless, only fermionic dark matter can involve efficient annihilation, and dark matter with masses below $\sim 100~{\rm eV}$ can only be bosonic due to the Pauli exclusion principle. Thus, if we consider the dark matter is a single species, it cannot annihilate producing photons in the frequency band of interest. We leave the study of a small fraction of light fermionic annihilating dark matter for future work. Another dark-matter related potential explanation for the COB excess involves dark-matter powered stars [79].

The results of this work provide a potential explanation for the COB excess that is allowed by independent observational constraints and that may answer one of the most long-standing unknown in cosmology: the nature of dark matter. We provide additional motivation for follow up studies with forthcoming observations, especially with optical LIM surveys such as HETDEX or SPHEREx, with the UV instrument aboard the New Horizons spacecraft, and very high-energy γ -ray attenuation, that will confirm or reject this hypothesis.

Acknowledgments — The authors thank Marc Postman for help with the LORRI responsivity and useful discussions. JLB is supported by the Allan C. and Dorothy H. Davis Fellowship. GSP was supported by the National Science Foundation Graduate Research Fellowship under Grant No. DGE1746891. MK was supported by NSF Grant No. 1818899 and the Simons Foundation.

^[1] A. Cooray, "Extragalactic background light measurements and applications," <u>Royal Society Open</u> <u>Science</u> 3 no. 3, (Mar., 2016) 150555, <u>arXiv:1602.03512</u> [astro-ph.CO].

^[2] K. Mattila, P. Väisänen, K. Lehtinen, G. von Appen-Schnur, and C. Leinert, "Extragalactic background light: a measurement at 400 nm using dark cloud shadow - II. Spectroscopic separation of the dark cloud's light, and results*," Mon. Not. R. Astron. Soc. 470 no. 2, (Sept., 2017) 2152–2169, arXiv:1705.10790 [astro-ph.GA].

^[3] S. Matsuura, T. Arai, J. J. Bock, A. Cooray, P. M. Korngut, M. G. Kim, et al., "New Spectral Evidence of an Unaccounted Component of the Near-infrared Extragalactic Background Light from the CIBER," <u>Astrophys. J.</u> 839 no. 1, (Apr., 2017) 7, arXiv:1704.07166 [astro-ph.GA].

^[4] Y. Matsuoka, N. Ienaka, K. Kawara, and S. Oyabu, "Cosmic Optical Background: The View from Pioneer 10/11," <u>Astrophys. J.</u> 736 no. 2, (Aug., 2011) 119, arXiv:1106.4413 [astro-ph.CO].

^[5] T. Matsumoto, K. Tsumura, Y. Matsuoka, and J. Pyo,

[&]quot;Zodiacal Light Beyond Earth Orbit Observed with Pioneer 10," <u>Astron. J.</u> **156** no. 3, (Sept., 2018) 86, arXiv:1808.03759 [astro-ph.EP].

^[6] M. Zemcov, I. Arcavi, R. Arendt, E. Bachelet, R. Ram Chary, A. Cooray, et al., "Astrophysics with New Horizons: Making the Most of a Generational Opportunity," Publ. Astron. Soc. Pacific (Nov., 2018) 115001, arXiv:1802.09536 [astro-ph.IM].

^[7] A. R. Poppe, C. M. Lisse, M. Piquette, M. Zemcov, M. Horányi, D. James, et al., "Constraining the Solar System's Debris Disk with In Situ New Horizons Measurements from the Edgeworth-Kuiper Belt," <u>Astrophys. J. Lett.</u> 881 no. 1, (Aug., 2019) L12.

^[8] M. Zemcov, P. Immel, C. Nguyen, A. Cooray, C. M. Lisse, and A. R. Poppe, "Measurement of the cosmic optical background using the long range reconnaissance imager on New Horizons," <u>Nature Communications</u> 8 (Apr., 2017) 15003, arXiv:1704.02989 [astro-ph.IM].

^[9] T. R. Lauer, M. Postman, H. A. Weaver, J. R. Spencer, S. A. Stern, M. W. Buie, et al., "New Horizons Observations of the Cosmic Optical Background,"

- <u>Astrophys. J.</u> **906** no. 2, (Jan., 2021) 77, arXiv:2011.03052 [astro-ph.GA].
- [10] T. R. Lauer, M. Postman, J. R. Spencer, H. A. Weaver, S. A. Stern, G. R. Gladstone, et al., "Anomalous Flux in the Cosmic Optical Background Detected With New Horizons Observations," arXiv e-prints (Feb., 2022) arXiv:2202.04273, arXiv:2202.04273 [astro-ph.GA].
- [11] C. J. Conselice, A. Wilkinson, K. Duncan, and A. Mortlock, "The Evolution of Galaxy Number Density at z; 8 and Its Implications," <u>Astrophys. J.</u> 830 no. 2, (Oct., 2016) 83, arXiv:1607.03909 [astro-ph.GA].
- [12] A. Cooray, J. Smidt, F. de Bernardis, Y. Gong, D. Stern, M. L. N. Ashby, et al., "Near-infrared background anisotropies from diffuse intrahalo light of galaxies," <u>Nature (London)</u> 490 no. 7421, (Oct., 2012) 514–516.
- [13] M. Zemcov, J. Smidt, T. Arai, J. Bock, A. Cooray, Y. Gong, et al., "On the origin of near-infrared extragalactic background light anisotropy," <u>Science</u> 346 no. 6210, (Nov., 2014) 732-735, arXiv:1411.1411 [astro-ph.CO].
- [14] T. Matsumoto and K. Tsumura, "Fluctuation of the background sky in the Hubble Extremely Deep Field (XDF) and its origin," <u>Publ. Astron. Soc. Japan</u> 71 no. 5, (Oct., 2019) 88, arXiv:1906.01443 [astro-ph.GA].
- [15] B. Yue, A. Ferrara, R. Salvaterra, Y. Xu, and X. Chen, "Infrared background signatures of the first black holes," Mon. Not. R. Astron. Soc. 433 no. 2, (Aug., 2013) 1556-1566, arXiv:1305.5177 [astro-ph.CO].
- [16] L. Abbott and P. Sikivie, "A Cosmological Bound on the Invisible Axion," Phys. Lett. B 120 (1983) 133–136.
- [17] M. Dine and W. Fischler, "The Not So Harmless Axion," Phys. Lett. B **120** (1983) 137–141.
- [18] J. Preskill, M. B. Wise, and F. Wilczek, "Cosmology of the Invisible Axion," <u>Phys. Lett.</u> **B120** (1983) 127–132. [,URL(1982)].
- [19] S. Weinberg, "A New Light Boson?," <u>Phys. Rev. Lett.</u> 40 (1978) 223–226.
- [20] F. Wilczek, "Problem of Strong p and t Invariance in the Presence of Instantons," <u>Phys. Rev. Lett.</u> 40 (1978) 279–282.
- [21] R. D. Peccei and H. R. Quinn, "CP Conservation in the Presence of Instantons," <u>Phys. Rev. Lett.</u> 38 (1977) 1440–1443. [,328(1977)].
- [22] R. D. Peccei and H. R. Quinn, "Constraints Imposed by CP Conservation in the Presence of Instantons," <u>Phys.</u> <u>Rev.</u> **D16** (1977) 1791–1797.
- [23] A. Kusenko, "Sterile neutrinos: The dark side of the light fermions," Sep, 2009. https://ui.adsabs.harvard.edu/abs/2009PhR...481....1K/abstract.
- [24] A. Caputo, C. P. Garay, and S. J. Witte, "Looking for Axion Dark Matter in Dwarf Spheroidals," Phys. Rev. D 98 no. 8, (2018) 083024, arXiv:1805.08780
 [astro-ph.CO]. [Erratum: Phys. Rev.D99,no.8,089901(2019)].
- [25] A. Caputo, M. Regis, M. Taoso, and S. J. Witte, "Detecting the Stimulated Decay of Axions at RadioFrequencies," <u>JCAP</u> 1903 no. 03, (2019) 027, arXiv:1811.08436 [hep-ph].
- [26] Y. Gong, A. Cooray, K. Mitchell-Wynne, X. Chen, M. Zemcov, and J. Smidt, "Axion Decay and Anisotropy of Near-IR Extragalactic Background

- [27] A. Caputo, A. Vittino, N. Fornengo, M. Regis, and M. Taoso, "Searching for axion-like particle decay in the near-infrared background: an updated analysis," <u>JCAP</u> 2021 no. 5, (May, 2021) 046, arXiv:2012.09179 [astro-ph.CO].
- [28] A. Caputo, M. Regis, and M. Taoso, "Searching for Sterile Neutrino with X-ray Intensity Mapping," JCAP 03 (2020) 001, arXiv:1911.09120 [astro-ph.CO].
- [29] A. Boyarsky, J. Franse, D. Iakubovskyi, and O. Ruchayskiy, "Checking the Dark Matter Origin of a 3.53 keV Line with the Milky Way Center," <u>Phys. Rev.</u> <u>Lett.</u> 115 (2015) 161301, arXiv:1408.2503 [astro-ph.CO].
- [30] S. Riemer-Sørensen, "Constraints on the presence of a 3.5 keV dark matter emission line from Chandra observations of the Galactic centre," Astron. Astrophys. **590** (2016) A71, arXiv:1405.7943 [astro-ph.CO].
- [31] C. Dessert, N. L. Rodd, and B. R. Safdi, "The dark matter interpretation of the 3.5-keV line is inconsistent with blank-sky observations," <u>Science</u> 367 (2020) 1465, arXiv:1812.06976 [astro-ph.CO].
- [32] C. Blanco and D. Hooper, "Constraints on decaying dark matter from the isotropic gamma-ray background," <u>JCAP</u> **2019** no. 3, (Mar., 2019) 019, arXiv:1811.05988 [astro-ph.HE].
- [33] T. Cohen, K. Murase, N. L. Rodd, B. R. Safdi, and Y. Soreq, "γ-ray Constraints on Decaying Dark Matter and Implications for IceCube," Phys. Rev. Lett. no. 2, (July, 2017) 021102, arXiv:1612.05638 [hep-ph].
- [34] J. Ellis, J. E. Kim, and D. V. Nanopoulos,
 "Cosmological gravitino regeneration and decay,"
 Physics Letters B 145 no. 3-4, (Sept., 1984) 181–186.
- [35] W. Hu and J. Silk, "Thermalization constraints and spectral distortions for massive unstable relic particles," Phys. Rev. Lett. 70 no. 18, (May, 1993) 2661–2664.
- [36] J. Chluba and R. A. Sunyaev, "The evolution of CMB spectral distortions in the early Universe," Mon. Not. R. Astron. Soc. 419 no. 2, (Jan., 2012) 1294–1314, arXiv:1109.6552 [astro-ph.CO].
- [37] F. Iocco, G. Mangano, G. Miele, O. Pisanti, and P. D. Serpico, "Primordial nucleosynthesis: From precision cosmology to fundamental physics," <u>Physics Reports</u> 472 no. 1-6, (Mar., 2009) 1-76, arXiv:0809.0631 [astro-ph].
- [38] M. Pospelov and J. Pradler, "Big Bang Nucleosynthesis as a Probe of New Physics," Annual Review of Nuclear and Particle Science 60 (Nov., 2010) 539–568, arXiv:1011.1054 [hep-ph].
- [39] V. Poulin and P. D. Serpico, "Nonuniversal BBN bounds on electromagnetically decaying particles," <u>Phys. Rev. D</u> 91 no. 10, (May, 2015) 103007, <u>arXiv:1503.04852</u> [astro-ph.CO].
- [40] V. Poulin, P. D. Serpico, and J. Lesgourgues, "A fresh look at linear cosmological constraints on a decaying Dark Matter component," <u>JCAP</u> 2016 no. 8, (Aug., 2016) 036, arXiv:1606.02073 [astro-ph.CO].
- [41] T. R. Slatyer, "Indirect dark matter signatures in the cosmic dark ages. II. Ionization, heating, and photon production from arbitrary energy injections," <u>Phys. Rev. D</u> 93 no. 2, (Jan., 2016) 023521, <u>arXiv:1506.03812</u> [astro-ph.CO].

- [42] T. R. Slatyer and C.-L. Wu, "General constraints on dark matter decay from the cosmic microwave background," <u>Phys. Rev. D</u> 95 no. 2, (Jan., 2017) 023010, arXiv:1610.06933 [astro-ph.CO].
- [43] M. Lucca, N. Schöneberg, D. C. Hooper, J. Lesgourgues, and J. Chluba, "The synergy between CMB spectral distortions and anisotropies," <u>JCAP</u> **2020** no. 2, (Feb., 2020) 026, arXiv:1910.04619 [astro-ph.CO].
- [44] O. Doré, J. Bock, M. Ashby, P. Capak, A. Cooray, et al., "Cosmology with the SPHEREX All-Sky Spectral Survey," arXiv e-prints (Dec, 2014) arXiv:1412.4872, arXiv:1412.4872 [astro-ph.CO].
- [45] G. J. Hill, K. Gebhardt, E. Komatsu, N. Drory, P. J. MacQueen, et al., "The Hobby-Eberly Telescope Dark Energy Experiment (HETDEX): Description and Early Pilot Survey Results," in Panoramic Views of Galaxy Formation and Evolution, T. Kodama, T. Yamada, and K. Aoki, eds., vol. 399 of Astronomical Society of the Pacific Conference Series, p. 115. Oct., 2008.

 arXiv:0806.0183 [astro-ph].
- [46] E. D. Kovetz et al., "Line-Intensity Mapping: 2017 Status Report," arXiv:1709.09066 [astro-ph.C0].
- [47] J. L. Bernal, P. C. Breysse, H. Gil-Marín, and E. D. Kovetz, "User's guide to extracting cosmological information from line-intensity maps," <u>Phys. Rev. D</u> 100 no. 12, (2019) 123522, arXiv:1907.10067 [astro-ph.CO].
- [48] C. Creque-Sarbinowski and M. Kamionkowski, "Searching for Decaying and Annihilating Dark Matter with Line Intensity Mapping," Phys. Rev. D 98 no. 6, (2018) 063524, arXiv:1806.11119 [astro-ph.CO].
- [49] J. L. Bernal, A. Caputo, and M. Kamionkowski, "Strategies to detect dark-matter decays with line-intensity mapping," <u>Phys. Rev. D</u> 103 no. 6, (Mar., 2021) 063523, arXiv:2012.00771 [astro-ph.C0].
- [50] X.-L. Chen and M. Kamionkowski, "Particle decays during the cosmic dark ages," Phys. Rev. D 70 (2004) 043502, arXiv:astro-ph/0310473.
- [51] D. P. Finkbeiner, S. Galli, T. Lin, and T. R. Slatyer, "Searching for Dark Matter in the CMB: A Compact Parameterization of Energy Injection from New Physics," Phys. Rev. D 85 (2012) 043522, arXiv:1109.6322 [astro-ph.C0].
- [52] E. Pierpaoli, "Decaying particles and the reionization history of the universe," Phys. Rev. Lett. 92 (2004) 031301, arXiv:astro-ph/0310375.
- [53] A. F. Cheng, H. A. Weaver, S. J. Conard, M. F. Morgan, O. Barnouin-Jha, J. D. Boldt, et al., "Long-Range Reconnaissance Imager on New Horizons," Space Science Rev. 140 no. 1-4, (Oct., 2008) 189–215, arXiv:0709.4278 [astro-ph].
- [54] H. A. Weaver, A. F. Cheng, F. Morgan, H. W. Taylor, S. J. Conard, J. I. Nunez, et al., "In-flight Performance and Calibration of the LOng Range Reconnaissance Imager (LORRI) for the New Horizons Mission," Publ. Astron. Soc. Pacific 132 no. 1009, (Mar., 2020) 035003, arXiv:2001.03524 [astro-ph.IM].
- [55] M. Regis, M. Taoso, D. Vaz, J. Brinchmann, S. L. Zoutendijk, N. Bouché, and M. Steinmetz, "Searching for Light in the Darkness: Bounds on ALP Dark Matter with the optical MUSE-Faint survey," arXiv:2009.01310 [astro-ph.CO].
- [56] D. Grin, G. Covone, J.-P. Kneib, M. Kamionkowski,

- A. Blain, and E. Jullo, "A Telescope Search for Decaying Relic Axions," Phys. Rev. D 75 (2007) 105018, arXiv:astro-ph/0611502.
- [57] A. Ayala, I. Domínguez, M. Giannotti, A. Mirizzi, and O. Straniero, "Revisiting the bound on axion-photon coupling from Globular Clusters," <u>Phys. Rev. Lett.</u> 113 no. 19, (2014) 191302, arXiv:1406.6053 [astro-ph.SR].
- [58] A. Korochkin, A. Neronov, and D. Semikoz, "Search for decaying eV-mass axion-like particles using gamma-ray signal from blazars," <u>JCAP</u> 2020 no. 3, (Mar., 2020) 064, arXiv:1911.13291 [hep-ph].
- [59] A. Korochkin, A. Neronov, and D. Semikoz, "Search for spectral features in extragalactic background light with gamma-ray telescopes," <u>Astron. Astrophys.</u> 633 (Jan., 2020) A74, arXiv:1906.12168 [astro-ph.HE].
- [60] K. Mitchell-Wynne, A. Cooray, Y. Gong, M. Ashby, T. Dolch, H. Ferguson, et al., "Ultraviolet luminosity density of the universe during the epoch of reionization," Nature Communications 6 (Sept., 2015) 7945, arXiv:1509.02935 [astro-ph.CO].
- [61] M. Zemcov, J. Smidt, T. Arai, J. Bock, A. Cooray, Y. Gong, et al., "On the origin of near-infrared extragalactic background light anisotropy," <u>Science</u> 346 no. 6210, (Nov., 2014) 732-735, arXiv:1411.1411 [astro-ph.CO].
- [62] A. Kashlinsky, R. G. Arendt, M. L. N. Ashby, G. G. Fazio, J. Mather, and S. H. Moseley, "New Measurements of the Cosmic Infrared Background Fluctuations in Deep Spitzer/IRAC Survey Data and Their Cosmological Implications," <u>Astrophys. J.</u> 753 no. 1, (July, 2012) 63, arXiv:1201.5617 [astro-ph.CO].
- [63] A. Lidz and J. Taylor, "On Removing Interloper Contamination from Intensity Mapping Power Spectrum Measurements," <u>Astrophys. J.</u> 825 no. 2, (July, 2016) 143, arXiv:1604.05737 [astro-ph.CO].
- [64] Y.-T. Cheng, T.-C. Chang, J. Bock, C. M. Bradford, and A. Cooray, "Spectral Line De-confusion in an Intensity Mapping Survey," <u>Astrophys. J.</u> 832 no. 2, (Dec, 2016) 165, arXiv:1604.07833 [astro-ph.CO].
- [65] Y.-T. Cheng, T.-C. Chang, and J. J. Bock, "Phase-space Spectral Line Deconfusion in Intensity Mapping," <u>Astrophys. J.</u> 901 no. 2, (Oct., 2020) 142, arXiv: 2005.05341 [astro-ph.CO].
- [66] Y. Gong, X. Chen, and A. Cooray, "Cosmological Constraints from Line Intensity Mapping with Interlopers," <u>Astrophys. J.</u> 894 no. 2, (May, 2020) 152, arXiv:2001.10792 [astro-ph.CO].
- [67] COMAP Collaboration, H. T. Ihle et al., "Joint power spectrum and voxel intensity distribution forecast on the CO luminosity function with COMAP," <u>Astrophys.</u> J. 871 no. 1, (2019) 75, arXiv:1808.07487 [astro-ph.CO].
- [68] G. Sato-Polito and J. L. Bernal, "Analytical covariance between voxel intensity distributions and line-intensity mapping power spectra," arXiv:2202.02330 [astro-ph.CO].
- [69] M. Shirasaki, "Searching for eV-mass axionlike particles with cross correlations between line intensity and weak lensing maps," Phys. Rev. D 103 no. 10, (May, 2021) 103014, arXiv: 2102.00580 [astro-ph.CO].
- [70] H. E. S. S. Collaboration, A. Abramowski, F. Acero, F. Aharonian, A. G. Akhperjanian, G. Anton, et al.,

- "Measurement of the extragalactic background light imprint on the spectra of the brightest blazars observed with H.E.S.S.," <u>Astron. Astrophys.</u> **550** (Feb., 2013) A4, arXiv:1212.3409 [astro-ph.HE].
- [71] M. L. Ahnen, S. Ansoldi, L. A. Antonelli, P. Antoranz, A. Babic, B. Banerjee, et al., "MAGIC observations of the February 2014 flare of 1ES 1011+496 and ensuing constraint of the EBL density," <u>Astron. Astrophys.</u> 590 (May, 2016) A24, arXiv:1602.05239 [astro-ph.HE].
- [72] Fermi-LAT Collaboration, S. Abdollahi, M. Ackermann, M. Ajello, W. B. Atwood, L. Baldini, et al., "A gamma-ray determination of the Universe's star formation history," <u>Science</u> 362 no. 6418, (Nov., 2018) 1031–1034, arXiv:1812.01031 [astro-ph.HE].
- [73] A. Desai, K. Helgason, M. Ajello, V. Paliya, A. Domínguez, J. Finke, and D. Hartmann, "A GeV-TeV Measurement of the Extragalactic Background Light," <u>Astrophys. J. Lett.</u> 874 no. 1, (Mar., 2019) L7, arXiv:1903.03126 [astro-ph.HE].
- [74] S. P. Driver, S. K. Andrews, L. J. Davies, A. S. G. Robotham, A. H. Wright, R. A. Windhorst, et al., "Measurements of Extragalactic Background Light from the Far UV to the Far IR from Deep Ground- and Space-based Galaxy Counts," <u>Astrophys. J.</u> 827 no. 2, (Aug., 2016) 108, arXiv:1605.01523 [astro-ph.GA].

- [75] A. Saldana-Lopez, A. Domínguez, P. G. Pérez-González, J. Finke, M. Ajello, J. R. Primack, et al., "An observational determination of the evolving extragalactic background light from the multiwavelength HST/CANDELS survey in the Fermi and CTA era," Mon. Not. R. Astron. Soc. 507 no. 4, (Nov., 2021) 5144-5160, arXiv:2012.03035 [astro-ph.CO].
- [76] H. E. S. S. Collaboration, H. Abdalla, A. Abramowski, F. Aharonian, F. Ait Benkhali, A. G. Akhperjanian, et al., "Measurement of the EBL spectral energy distribution using the VHE γ-ray spectra of H.E.S.S. blazars," Astron. Astrophys. 606 (Oct., 2017) A59, arXiv:1707.06090 [astro-ph.HE].
- [77] V. A. Acciari, S. Ansoldi, L. A. Antonelli, A. Arbet Engels, D. Baack, Babić, et al., "Measurement of the extragalactic background light using MAGIC and Fermi-LAT gamma-ray observations of blazars up to z = 1," Mon. Not. R. Astron. Soc. 486 no. 3, (July, 2019) 4233–4251, arXiv:1904.00134 [astro-ph.HE].
- [78] J. L. Bernal, A. Caputo, G. Sato-Polito, and M. Kamionkowski, "," In prep. (2022) .
- [79] A. Maurer, M. Raue, T. Kneiske, D. Horns, D. Elsässer, and P. H. Hauschildt, "Dark Matter Powered Stars: Constraints from the Extragalactic Background Light," <u>Astrophys. J.</u> 745 no. 2, (Feb., 2012) 166, arXiv:1201.1305 [astro-ph.CO].