# Numerical simulations of semilinear Klein–Gordon equation in the de Sitter spacetime with structure-preserving scheme

Takuya Tsuchiya\*<sup>1</sup> and Makoto Nakamura<sup>2</sup>

<sup>1</sup>Center for Liberal Arts and Sciences, Hachinohe Institute of Technology, Japan <sup>2</sup>Department of Pure and Applied Mathematics, Graduate School of Information Science and Technology, Osaka University, 1-5 Yamadaoka, Suita, Osaka 565-0871, Japan

July 7, 2022

#### Abstract

We perform some simulations of the semilinear Klein–Gordon equation in the de Sitter spacetime. We reported the accurate numerical results of the equation with the structure-preserving scheme (SPS) in an earlier publication (Tsuchiya and Nakamura in J. Comput. Appl. Math. **361**: 396–412, 2019). To investigate the factors for the stability and accuracy of the numerical results with SPS, we perform some simulations with three discretized formulations. The first formulation is the discretized equations with SPS, the second one is with SPS that replaces the second-order difference as the standard second-order central difference, and the third one is with SPS that replaces the discretized nonlinear term as the standard discretized expression. As a result, the above two replacements in SPS are found to be effective for accurate simulations. On the other hand, the ingenuity of replacing the second-order difference in the first formulation is not effective for maintaining the stability of the simulations.

## 1 Introduction

Stable and accurate numerical simulations are necessary for understanding natural and social phenomena in detail. To realize this, numerical methods such as discretizations should be in a mathematically guaranteed format because the numerical errors mainly occur during the processes of discretizations. For numerical schemes of partial differential equations, there are several well-known methods such as the Crank–Nicolson and Runge–Kutta schemes. However, it is difficult to perform stable and accurate numerical simulations for nonlinear partial differential equations since there are large numerical errors and vibrations in the solutions caused by nonlinearlity. Thus, suitable schemes have been suggested to perform successful simulations. One of the schemes is the structure-preserving scheme (SPS) [1, 2]. This scheme conserves some structures at the continuous level, and thus enables stable and accurate numerical simulations.

In this paper, we review the discretized equations of the semilinear Klein–Gordon equation in the de Sitter spacetime with SPS and perform some simulations to investigate their stability and accuracy. For investigating the semilinear Klein–Gordon equation in the de Sitter spacetime, analytical [3, 4, 5, 6, 7] and numerical [8, 9] research studies have been conducted. In [9], we reported some accurate numerical results of the semilinear Klein–Gordon equation with SPS. There are some differences between the standard discretized equation and the discretized equation with SPS. In this paper, we investigate the factors for the stability and accuracy of the simulations. Here, stability means that the solution does not have vibrations in the simulations, and accuracy means the conservation of constraints in the simulations. In general, the accuracy of the simulations would be determined by examining the numerical solution of the equations. However, for the nonlinear differential equations, it is often difficult to investigate the accuracy because of the complexities. Thus, we adopt the constraints of the system as the criteria of the accuracy in this paper.

The structure of this paper is as follows. We review the canonical formulation of the semilinear Klein–Gordon equation in the de Sitter spacetime in Sec. 2 and the discretized equation with SPS in Sec. 3. In Sec. 4, we perform

<sup>\*</sup>t-tsuchiya@hi-tech.ac.jp

some simulations for investigating their stability and accuracy. We summarize this paper in Sec. 5. In this paper, indices such as  $(i, j, k, \dots)$  run from 1 to 3. We use the Einstein convention of summation of repeated up-down indices.

## 2 Canonical formulation of semilinear Klein–Gordon equation in the de Sitter spacetime

The semilinear Klein–Gordon equation in the de Sitter spacetime is given by

$$\partial_t^2 \phi + 3H \partial_t \phi - e^{-2Ht} \delta^{ij} (\partial_i \partial_j \phi) + m^2 \phi + \lambda |\phi|^{p-1} \phi = 0, \tag{1}$$

where  $\phi$  is the field variable, H is the Hubble constant,  $\delta^{ij}$  denotes the Kronecker delta, m is the mass,  $\lambda$  is a Boolean parameter, and p is an integer of 2 or more. In performing the simulations of Eq. (1), we often recast first-order system. In this paper, we adopt the canonical formulation as the first-order system. This is because the canonical formulation has the total Hamiltonian, and we can treat this value as a criterion for investigating the accuracy since the value is a constraint.

The Hamiltonian density of Eq. (1) is defined as

$$\mathcal{H} := \frac{1}{2}e^{-3Ht}\psi^2 + \frac{1}{2}e^{Ht}\delta^{ij}(\partial_i\phi)(\partial_j\phi) + \frac{1}{2}m^2e^{3Ht}\phi^2 + \frac{\lambda}{p+1}e^{3Ht}|\phi|^{p+1},$$
(2)

where  $\psi$  is the conjugate momentum of  $\phi$ . Then, using the canonical equations of  $\mathcal{H}$ , we obtain the evolution equations as

$$\partial_t \phi \quad := \quad \frac{\delta \mathcal{H}}{\delta \psi} = e^{-3Ht} \psi, \tag{3}$$

$$\partial_t \psi \quad := \quad -\frac{\delta \mathcal{H}}{\delta \phi} = e^{Ht} \delta^{ij} (\partial_j \partial_i \phi) - m^2 e^{3Ht} \phi - \lambda e^{3Ht} |\phi|^{p-1} \phi. \tag{4}$$

The total Hamiltonian  $H_C$  is defined as

$$H_C := \int_{\mathbb{R}^3} \mathcal{H} d^3 x, \tag{5}$$

and the time derivative of  $H_C$  with the evolution Eqs. (3) and (4) is

$$\partial_t H_C = H \int_{\mathbb{R}^3} d^3x \left\{ -\frac{3}{2} e^{-3Ht} \psi^2 + \frac{1}{2} e^{Ht} \delta^{ij} (\partial_i \phi) (\partial_j \phi) + \frac{3}{2} m^2 e^{3Ht} \phi^2 + \frac{3\lambda}{p+1} e^{3Ht} |\phi|^{p+1} \right\} + \int_{\mathbb{R}^3} \partial_j \{ e^{-3Ht} \delta^{ij} \psi(\partial_i \phi) \} d^3x.$$
(6)

Note that H is the Hubble constant and  $H_C$  is the total Hamiltonian. If H = 0 and we set the boundary conditions under which the last term on the right-hand side of Eq. (6) is zero on the boundary, then  $\partial_t H_C = 0$ . Thus,  $H_C$ is treated as a conserved quantity. On the other hand, in the case of  $H \neq 0$ ,  $H_C$  is not a conserved quantity in general. In the case of  $H \neq 0$ , we define the value as

$$\tilde{H}_C(t) := H_C(t) - \int_0^t \partial_s H_C(s) ds.$$
(7)

 $\tilde{H}_C$  identically satisfies  $\partial_t \tilde{H}_C = 0$ . We call the value  $\tilde{H}_C$  as the modified total Hamiltonian hereafter. In the case of  $H \neq 0$ , we adopt the value  $\tilde{H}_C$  as a criterion for the accuracy of the simulations. To investigate the accuracy of the simulations, we monitor  $H_C$  in a flat spacetime such as H = 0, and  $\tilde{H}_C$  in a nonflat spacetime such as  $H = 10^{-3}$ . If the changes in  $H_C$  in the flat spacetime or  $\tilde{H}_C$  in the nonflat spacetime against the initial values are sufficiently small during the evolution, we determine that the simulations are successful. That is, the smaller the change in  $H_C$  or  $\tilde{H}_C$  in the nonflat calculations.

## 3 Discretizations of semilinear Klein–Gordon equation in the de Sitter spacetime

The main factor for the numerical errors occurs during the processes of the discretizations of the equations. In this section, we review the discretized equations of the semilinear Klein–Gordon equation in the de Sitter spacetime.

The discretized Hamiltonian density is defined as

$$\mathcal{H}_{(\mathbf{k})}^{(\ell)} := \frac{1}{2} e^{-3Ht^{(\ell)}} (\psi_{(\mathbf{k})}^{(\ell)})^2 + \frac{1}{2} e^{Ht^{(\ell)}} \delta^{ij} (\hat{\delta}_i^{(1)} \phi_{(\mathbf{k})}^{(\ell)}) (\hat{\delta}_j^{(1)} \phi_{(\mathbf{k})}^{(\ell)}) \\
+ \frac{1}{2} m^2 e^{3Ht^{(\ell)}} (\phi_{(\mathbf{k})}^{(\ell)})^2 + \frac{\lambda}{p+1} e^{3Ht^{(\ell)}} |\phi_{(\mathbf{k})}^{(\ell)}|^{p+1}.$$
(8)

By using SPS, we can rewrite the discretized Eqs. (3) and (4) as

$$\frac{\phi_{(\mathbf{k})}^{(\ell+1)} - \phi_{(\mathbf{k})}^{(\ell)}}{\Delta t} = \frac{1}{4} (e^{-3Ht^{(\ell+1)}} + e^{-3Ht^{(\ell)}}) (\psi_{(\mathbf{k})}^{(\ell+1)} + \psi_{(\mathbf{k})}^{(\ell)}),$$

$$\frac{\psi_{(\mathbf{k})}^{(\ell+1)} - \psi_{(\mathbf{k})}^{(\ell)}}{\Delta t} = \frac{1}{4} (e^{Ht^{(\ell+1)}} + e^{Ht^{(\ell)}}) \delta^{ij} \widehat{\delta}_{i}^{(1)} \widehat{\delta}_{j}^{(1)} (\phi_{(\mathbf{k})}^{(\ell+1)} + \phi_{(\mathbf{k})}^{(\ell)}) 
- \frac{m^{2}}{4} (e^{3Ht^{(\ell+1)}} + e^{3Ht^{(\ell)}}) (\phi_{(\mathbf{k})}^{(\ell+1)} + \phi_{(\mathbf{k})}^{(\ell)}) 
- \frac{\lambda}{2(p+1)} (e^{3Ht^{(\ell+1)}} + e^{3Ht^{(\ell)}}) \frac{|\phi_{(\mathbf{k})}^{(\ell+1)}|^{p+1} - |\phi_{(\mathbf{k})}^{(\ell)}|^{p+1}}{\phi_{(\mathbf{k})}^{(\ell+1)} - \phi_{(\mathbf{k})}^{(\ell)}},$$
(9)

respectively. The upper index  $(\ell)$  in parentheses is the time index, and the lower index  $(\mathbf{k})$  in parentheses is the spatial grid index, where  $\mathbf{k} = (k_1, k_2, k_3)$  and  $k_1, k_2$ , and  $k_3$  are x, y, and z indices, respectively.  $\hat{\delta}_i^{(1)}$  is the discrete operator defined as

$$\widehat{\delta}_{i}^{\langle 1 \rangle} u_{(\mathbf{k})}^{(\ell)} := \begin{cases} \frac{u_{(k_{1}+1,k_{2},k_{3})}^{(\ell)} - u_{(k_{1}-1,k_{2},k_{3})}^{(\ell)}}{2\Delta x}, & (i=1) \\ \frac{u_{(k_{1},k_{2}+1,k_{3})}^{(\ell)} - u_{(k_{1},k_{2}-1,k_{3})}^{(\ell)}}{2\Delta y}, & (i=2) \\ \frac{u_{(k_{1},k_{2},k_{3}+1)}^{(\ell)} - u_{(k_{1},k_{2},k_{3}-1)}^{(\ell)}}{2\Delta z}. & (i=3) \end{cases}$$
(11)

There are two features in Eq. (10). First, the second-order difference is expressed as  $\hat{\delta}_i^{(1)} \hat{\delta}_j^{(1)}$ . In general, the discrete operator of the second-order difference is usually defined as

$$\hat{\delta}_{ij}^{(2)} u_{(\mathbf{k})}^{(\ell)} := \begin{cases} \frac{u_{(k_1+1,k_2,k_3)}^{(\ell)} - 2u_{(\mathbf{k})}^{(\ell)} + u_{(k_1-1,k_2,k_3)}^{(\ell)}}{(\Delta x)^2}, & (i=j=1) \\ \frac{u_{(k_1,k_2+1,k_3)}^{(\ell)} - 2u_{(\mathbf{k})}^{(\ell)} + u_{(k_1,k_2-1,k_3)}^{(\ell)}}{(\Delta y)^2}, & (i=j=2) \\ \frac{u_{(k_1,k_2,k_3+1)}^{(\ell)} - 2u_{(\mathbf{k})}^{(\ell)} + u_{(k_1,k_2,k_3-1)}^{(\ell)}}{(\Delta z)^2}, & (i=j=3) \\ \frac{\hat{\delta}_i^{(1)} \hat{\delta}_j^{(1)} u_{(\mathbf{k})}^{(\ell)}. & (i\neq j) \end{cases}$$
(12)

In the case of i = j,  $\hat{\delta}_{ij}^{(2)} u_{(\mathbf{k})}^{(\ell)} \neq \hat{\delta}_i^{(1)} \hat{\delta}_j^{(1)} u_{(\mathbf{k})}^{(\ell)}$ . Second, the expression of the nonlinear term, which is the last term on the right-hand side in Eq. (10), is not usual. In general, the discretized expression expected from Eq. (4) is  $-\lambda e^{3Ht^{(\ell)}} |\phi_{(\mathbf{k})}^{(\ell)}|^{p-1} \phi_{(\mathbf{k})}^{(\ell)}$ . These differences in the simulations are shown in Sec. 4.

The discretized total Hamiltonian  $H_C^{(\ell)}$  is defined as

$$H_C^{(\ell)} := \sum_{\substack{1 \le k_1 \le n_1\\ 1 \le k_2 \le n_2\\ 1 \le k_3 \le n_3}} \mathcal{H}_{(k)}^{(\ell)} \Delta x \Delta y \Delta z, \tag{13}$$

where  $n_1$ ,  $n_2$ , and  $n_3$  are the grid numbers for x, y, and z, respectively. The difference quotient for  $H_C^{(\ell)}$  using Eqs. (9) and (10) is calculated as

$$\frac{H_{C}^{(\ell+1)} - H_{C}^{(\ell)}}{\Delta t} = H \sum_{\substack{1 \leq k_{1} \leq n_{1} \\ 1 \leq k_{2} \leq n_{2} \\ 1 \leq k_{3} \leq n_{3}}} \left[ -\frac{3}{4} \{ e^{-3Ht^{(\ell+1)}} (\psi_{(\mathbf{k})}^{(\ell+1)})^{2} + e^{-3Ht^{(\ell)}} (\psi_{(\mathbf{k})}^{(\ell)})^{2} \} \right] \\
+ \frac{1}{4} \delta^{ij} \{ e^{Ht^{(\ell+1)}} (\hat{\delta}_{i}^{(1)} \phi_{(\mathbf{k})}^{(\ell+1)}) (\hat{\delta}_{j}^{(1)} \phi_{(\mathbf{k})}^{(\ell+1)}) + e^{Ht^{(\ell)}} (\hat{\delta}_{i}^{(1)} \phi_{(\mathbf{k})}^{(\ell)}) (\hat{\delta}_{j}^{(1)} \phi_{(\mathbf{k})}^{(\ell)}) \} \\
+ \frac{3}{4} m^{2} \{ e^{3Ht^{(\ell+1)}} (\phi_{(\mathbf{k})}^{(\ell+1)})^{2} + e^{3Ht^{(\ell)}} (\phi_{(\mathbf{k})}^{(\ell)})^{2} \} \\
+ \frac{3\lambda}{2(p+1)} (e^{3Ht^{(\ell+1)}} |\phi_{(\mathbf{k})}^{(\ell+1)}|^{p+1} + e^{3Ht^{(\ell)}} |\phi_{(\mathbf{k})}^{(\ell)}|^{p+1}) \right] \\
+ [\text{Boundary Terms}] + O(\Delta t),$$
(14)

where we use the relation such that

$$e^{at^{(\ell+1)}} = e^{at^{(\ell)}} + ae^{at^{(\ell)}}\Delta t + O((\Delta t)^2). \quad (\forall a \in \mathbb{R})$$

$$\tag{15}$$

The boundary terms in Eq. (14) are eliminated under the periodic boundary condition. In addition, if H = 0, then  $H_C^{(\ell+1)}$  is consistent with  $H_C^{(0)}$  in the order of  $\Delta t$ . Then we define the discretized modified total Hamiltonian  $\tilde{H}_C^{(\ell)}$  as

$$\tilde{H}_{C}^{(\ell)} := H_{C}^{(\ell)} - H \sum_{\substack{0 \le m \le \ell - 1 \\ 1 \le k_{1} \le n_{1} \\ 1 \le k_{2} \le n_{2} \\ 1 \le k_{3} \le n_{3}}} \left[ -\frac{3}{4} \{ e^{-3Ht^{(m+1)}} (\psi_{(\mathbf{k})}^{(m+1)})^{2} + e^{-3Ht^{(m)}} (\psi_{(\mathbf{k})}^{(m)})^{2} \} \right. \\
\left. + \frac{1}{4} \delta^{ij} \{ e^{Ht^{(m+1)}} (\hat{\delta}_{i}^{(1)} \phi_{(\mathbf{k})}^{(m+1)}) (\hat{\delta}_{j}^{(1)} \phi_{(\mathbf{k})}^{(m+1)}) + e^{Ht^{(m)}} (\hat{\delta}_{i}^{(1)} \phi_{(\mathbf{k})}^{(m)}) (\hat{\delta}_{j}^{(1)} \phi_{(\mathbf{k})}^{(m)}) \} \\
\left. + \frac{3}{4} m^{2} \{ e^{3Ht^{(m+1)}} (\phi_{(\mathbf{k})}^{(m+1)})^{2} + e^{3Ht^{(m)}} (\phi_{(\mathbf{k})}^{(m)})^{2} \} \\
\left. + \frac{3\lambda}{2(p+1)} (e^{3Ht^{(m+1)}} |\phi_{(\mathbf{k})}^{(m+1)}|^{p+1} + e^{3Ht^{(m)}} |\phi_{(\mathbf{k})}^{(m)}|^{p+1}) \right] \Delta t \Delta x \Delta y \Delta z.$$
(16)

We adopt this value as a criterion of the accuracy of the simulations in the case of  $H \neq 0$ .

## 4 Numerical simulations

In this section, we perform some simulations with SPS to investigate their stability and accuracy. We perform simulations with three formulations of the discretized semilinear Klein–Gordon equation in the de Sitter spacetime. The first formulation is that for Eqs. (9), (10), and (13). We call this formulation Form I. As shown in Eq. (14), Form I is SPS. The details are shown in [9]. The second formulation is that for Eqs. (9), (13), and the following Eq. (17).

$$\frac{\psi_{(\mathbf{k})}^{(\ell+1)} - \psi_{(\mathbf{k})}^{(\ell)}}{\Delta t} = \frac{1}{4} (e^{Ht^{(\ell+1)}} + e^{Ht^{(\ell)}}) \delta^{ij} \widehat{\delta}_{ij}^{(2)} (\phi_{(\mathbf{k})}^{(\ell+1)} + \phi_{(\mathbf{k})}^{(\ell)}) 
- \frac{m^2}{4} (e^{3Ht^{(\ell+1)}} + e^{3Ht^{(\ell)}}) (\phi_{(\mathbf{k})}^{(\ell+1)} + \phi_{(\mathbf{k})}^{(\ell)}) 
- \frac{\lambda}{2(p+1)} (e^{3Ht^{(\ell+1)}} + e^{3Ht^{(\ell)}}) \frac{|\phi_{(\mathbf{k})}^{(\ell+1)}|^{p+1} - |\phi_{(\mathbf{k})}^{(\ell)}|^{p+1}}{\phi_{(\mathbf{k})}^{(\ell+1)} - \phi_{(\mathbf{k})}^{(\ell)}}$$
(17)

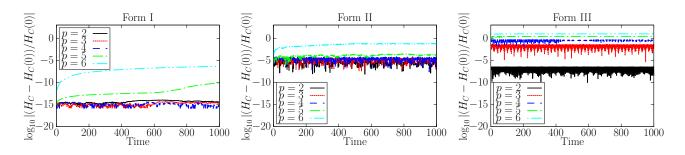


Figure 1: Relative errors of the total Hamiltonian  $H_C$  against the initial value  $H_C(0)$  for each p in the case of H = 0. The horizontal axis is time, and the vertical axis is  $\log_{10} |(H_C - H_C(0))/H_C(0)|$ . The left panel is drawn with Form I, the center panel with Form II, and the right panel with Form III.

We call this formulation Form II. The difference between Eqs. (10) and (17) is the second-order difference term. The third formulation is that for Eqs. (9), (13), and the following Eq. (18).

$$\frac{\psi_{(\mathbf{k})}^{(\ell+1)} - \psi_{(\mathbf{k})}^{(\ell)}}{\Delta t} = \frac{1}{4} (e^{Ht^{(\ell+1)}} + e^{Ht^{(\ell)}}) \delta^{ij} \widehat{\delta}_i^{(1)} \widehat{\delta}_j^{(1)} (\phi_{(\mathbf{k})}^{(\ell+1)} + \phi_{(\mathbf{k})}^{(\ell)}) - \frac{m^2}{4} (e^{3Ht^{(\ell+1)}} + e^{3Ht^{(\ell)}}) (\phi_{(\mathbf{k})}^{(\ell+1)} + \phi_{(\mathbf{k})}^{(\ell)}) - \frac{\lambda}{8} (e^{3Ht^{(\ell+1)}} + e^{3Ht^{(\ell)}}) |\phi_{(\mathbf{k})}^{(\ell+1)} + \phi_{(\mathbf{k})}^{(\ell)}|^{p-1} (\phi_{(\mathbf{k})}^{(\ell+1)} + \phi_{(\mathbf{k})}^{(\ell)})$$
(18)

We call this formulation Form III. The difference between Eqs. (10) and (18) is the expression of the discretized nonlinear term, which is the last term on the right-hand side of each of these equations.

The simulation settings are as follows.

- Initial conditions:  $\phi_0 = A \cos(2\pi x), \ \psi_0 = 2\pi A \sin(2\pi x), \ \text{and} \ A = 4$
- Numerical domains:  $0 \le x \le 1, 0 \le t \le 1000$
- Boundary condition: periodic
- Grids:  $\Delta x = 1/200$  and  $\Delta t = 1/1000$
- Mass: m = 1
- Boolean parameter of the nonlinear term:  $\lambda = 1$
- Number of exponents in the nonlinear term: p = 2, 3, 4, 5, and 6
- Hubble constant: H = 0 and  $10^{-3}$

Forms I, II, and III are expressed in three dimensions. On the other hand, the initial conditions are one-dimensional. Even if the spatial dimension of the initial conditions is one-dimensional, the differences exist in the second-order difference term and the discretized nonlinear term. Thus, the numerical simulations are expected to show differences in the one-dimensional initial conditions.

#### 4.1 Flat spacetime

We perform some simulations of the three formulations in the flat spacetime, which is in the case of H = 0. In Fig. 1, we show the relative errors of the total Hamiltonian  $H_C$  against the initial values  $H_C(0)$  for each value of the exponent p in the nonlinear term. The left panel is drawn with Form I, the center panel with Form II, and the right panel with Form III. The values of  $|(H_C - H_C(0))/H_C(0)|$  indicate the numerical errors because  $H_C$  is a constraint. In the right panel, we see that the value of p = 2 with Form III is smaller than those of the other exponents in the panel. This result indicates that the numerical errors caused by the nonlinear term are small in the case of p = 2. We see that the values of the center and right panels are larger than that of the left panel for each p. Thus, the simulations with Form I are more accurate than those with the other forms.

Then we show  $\phi$  with p = 5 and 6 in Fig. 2 to investigate the stability of the simulations. The left panels are

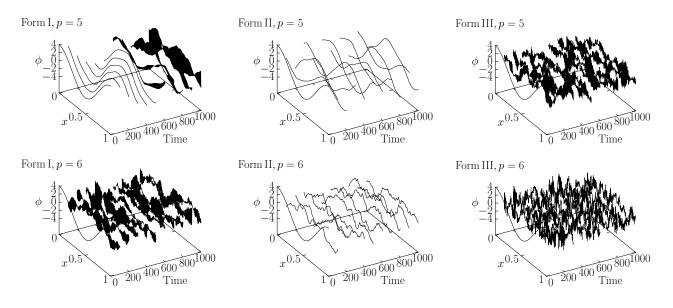


Figure 2:  $\phi$  with p = 5 and 6. The left panels are drawn with Form I, the center panels with Form II, and the right panels with Form III. The top panels are drawn for p = 5 and the bottom panels for p = 6. The vibrations occur at  $t \ge 700$  in the top-left panel,  $t \ge 100$  in the bottom-left panel, and  $t \ge 100$  in the right panels.

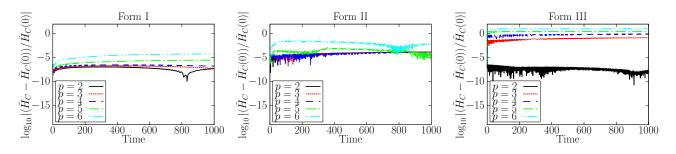


Figure 3: Relative errors of the modified total Hamiltonian  $\hat{H}_C$  against the initial value  $\hat{H}_C(0)$  for each p in the case of  $H = 10^{-3}$ . The horizontal axis is time, and the vertical axis is  $\log_{10} |(\tilde{H}_C - \tilde{H}_C(0))/\tilde{H}_C(0)|$ . The left panel is drawn with Form I, the center panel with Form II, and the right panel with Form III.

drawn with Form I, the center panels with Form II, and the right panels with Form III. The top panels are drawn with the exponent p = 5 and the bottom panels with p = 6. We see that the simulations of the top-left panel at  $t \ge 700$ , the bottom-left panel at  $t \ge 100$ , and the right panels at  $t \ge 100$  are unstable because of the generated vibrations. On the other hand, the simulations shown in the center panels are stable until t = 1000. Thus, we determine that the simulations with Form II are more stable than those with the other formulations.

#### 4.2 Curved spacetime

Here, we perform some simulations with the same settings as in Sec. 4.1 except for the Hubble constant. This time, we set the Hubble constant  $H = 10^{-3}$ .

We show the relative errors of the modified total Hamiltonian  $\tilde{H}_C$  against the initial value  $\tilde{H}_C(0)$  in Fig. 3. Note that  $\tilde{H}_C$  is calculated approximately using Eq. (16) via the numerical solutions in time evolution. The left panel is drawn with Form I, the center panel with Form II, and the right panel with Form III. We see that the value of p = 2 with Form III is smaller than those in the other cases in the right panel. This tendency is consistent with the case of H = 0.

Figure 4 is the same as Fig. 2 except for the value of the Hubble constant. In the comparison between Figs. 2 and 4, no vibrations appear in the top-left panel in Fig. 4 and also in the bottom-left panel in Fig. 4 until t = 100. The other patterns of behavior are almost the same. These results indicate that the vibrations of the waveform of the solutions decrease in comparison with the case of H = 0. That is, the positive Hubble constant makes the simulation stable. This is also noted in [9].

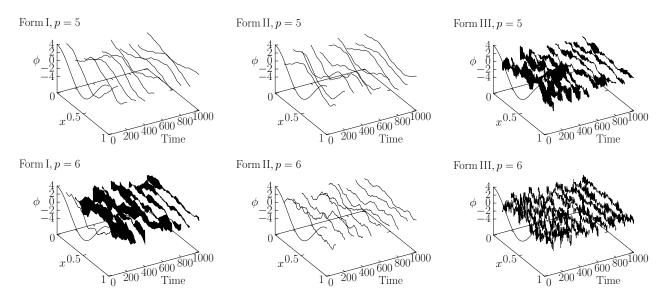


Figure 4: The same as in Fig. 2 except for the value of the Hubble constant, which is  $10^{-3}$ .

### 5 Summary

We investigated the factors affecting the stability and accuracy of simulations of the semilinear Klein–Gordon equation in the de Sitter spacetime using SPS. We reviewed the canonical formulation of the equation and that of the discretized equation with SPS. To investigate the terms affecting the stability and accuracy in the discretized equations, we compared some simulations using three discretized formulations. The first formulation consists of the discretized equations with SPS, which is called Form I. This formulation was reported in [9]. The second formulation consists of the discretized equations with SPS, in which is called Form II. The third formulation consists of the discretized equations with SPS, in which is called Form II. The third formulation consists of the discretized equations with SPS, in which the nonlinear term was replaced with a standard discretized term, which is called Form III. We monitored the total Hamiltonian or the modified one to see the accuracy of the simulations. As a result, we found that the stability and accuracy of the simulations using Form III are worse than those with Form I. This result indicates that the discretizations of the nonlinear term affect on the stability and accuracy of the simulations. In addition, the accuracy of the simulations with Form II is higher than those with the other forms. Moreover, we confirmed that the simulations with positive values of the Hubble constant are more stable than those in the flat spacetime.

The numerical stability of the simulations using Form I is lower than those using Form II. However, there are degrees of freedom in the selection of the discretized terms for Form I. Therefore, it seems that the formulation that enables stable and accurate numerical simulation can be constructed, which we will report in the near future.

## Acknowledgments

The authors thank the anonymous referees for their many helpful comments that improved the paper. T.T. and M.N. were partially supported by JSPS KAKENHI Grant Number 21K03354. T.T. was partially supported by JSPS KAKENHI Grant Number 20K03740 and Grant for Basic Science Research Projects from The Sumitomo Foundation. M.N. was partially supported by JSPS KAKENHI Grant Number 16H03940.

## References

- [1] Furihata, D.: Finite difference schemes for  $\frac{\partial u}{\partial t} = \left(\frac{\partial}{\partial x}\right)^{\alpha} \frac{\delta G}{\delta u}$  that inherit energy conservation or dissipation property. J. Comput. Phys. **156**, 181–205 (1999)
- [2] Furihata, D., Matsuo, T.: Discrete Variational Derivative Method. CRC Press/Taylor & Francis, London (2010)

- [3] Yagdjian, K., Galstian, A.: Fundamental solutions for the Klein–Gordon equation in de Sitter spacetime. Commun. Math. Phys. 285 (1), 293–344 (2009)
- [4] Yagdjian, K.: The semilinear Klein–Gordon equation in de Sitter spacetime. Discrete Contin. Dyn. Syst. Ser. S 2 (3), 679–696 (2009)
- [5] Yagdjian, K.: Global solutions of semilinear system of Klein–Gordon equations in de Sitter spacetime. in: Progress in Partial Differential Equations, in: Proceedings in Mathematics & Statistics 44, Springer, 409–444 (2013)
- [6] Nakamura, M.: The Cauchy problem for semi-linear Klein–Gordon equations in de Sitter spacetime. J. Math. Anal. Appl. 410 (1), 445–454 (2014)
- [7] Nakamura, M.: The Cauchy problem for the Klein–Gordon equation under the quartic potential in the de Sitter spacetime. J. Math. Phys. 62, 121509 (2021)
- [8] Yazici, M., Şengül, S.: Approximate solutions to the nonlinear Klein-Gordon equation in de Sitter spacetime. Open Physics 14 (1), 314–320 (2016)
- [9] Tsuchiya, T., Nakamura, M.: On the numerical experiments of the Cauchy problem for semi-linear Klein-Gordon equations in the de Sitter spacetime. J. Comput. Appl. Math. 361, 396–412 (2019)