Composing a surrogate observation operator for sequential data assimilation

Kosuke Akita, Yuto Miyatake, Daisuke Furihata,

Abstract

In data assimilation, state estimation is not straightforward when the observation operator is unknown. This study proposes a method for composing a surrogate operator for a true operator. The surrogate model is improved iteratively to decrease the difference between the observations and the results of the surrogate model, and a neural network is adopted in the process. A twin experiment suggests that the proposed method outperforms approaches that use a specific operator that is given tentatively throughout the data assimilation process.

1 Introduction

Data assimilation (DA), a statistical method used in various fields, including meteorology and geology, estimates unknown states by connecting numerical simulations with observations. DA is usually performed with a given state-space model

$$\begin{cases} \boldsymbol{x}_t = \boldsymbol{f}_t(\boldsymbol{x}_{t-1}) + \boldsymbol{v}_t \\ \boldsymbol{y}_t = \boldsymbol{h}(\boldsymbol{x}_t) + \boldsymbol{w}_t \end{cases}$$

where $t \in \mathbb{N} = \{1, 2, ...\}$ denotes the discrete time, $\mathbf{x}_t \in \mathbb{R}^k$ is the state, and $\mathbf{y}_t \in \mathbb{R}^\ell$ is the observation, and the system and observation noise, $\{\mathbf{v}_t\}_{t\in\mathbb{N}}$ and $\{\mathbf{w}_t\}_{t\in\mathbb{N}}$, are i.i.d. Gaussian sequences of mean zero with covariances Q_t and R_t , respectively, that is, $\mathbf{v}_t \sim \mathcal{N}(\mathbf{0}, Q_t)$, $\mathbf{w}_t \sim \mathcal{N}(\mathbf{0}, R_t)$.

The main task of DA is to estimate states using time-series observations. Standard DA procedures assume that the simulation $f_t : \mathbb{R}^k \to \mathbb{R}^k$ and observation operator $h : \mathbb{R}^k \to \mathbb{R}^\ell$ are given in advance; however, these assumptions may be too strong for practical applications. In this study, we are mainly concerned with the case where f_t is known, but h is unknown.

In the filtering step, we consider the difference between the observation y_t and prediction of the observed variable $y_t^+ := h \circ f_t \circ h^{-1}(y_{t-1})$, where $h^{-1}(y_t)$ is the estimation of x_t via the operator h. When h is unknown, the filtering step cannot be performed without the information of h. Giving the surrogate operator \tilde{h} tentatively as

$$\boldsymbol{y}_t \approx \boldsymbol{h}(\boldsymbol{x}_t) + \boldsymbol{w}_t$$

is a simple remedy, and DA can be performed with this operator; however, it does not produce appropriate estimations unless \tilde{h} well approximates h. Thus, it is important to examine the surrogate operator and fill the gaps between h and \tilde{h} . In this study, we propose a method for composing a surrogate operator for a true operator. The surrogate model is improved iteratively to decrease the difference between the observation y_t and prediction $\tilde{y}_t^+ := \tilde{h} \circ f_t \circ \tilde{h}^{-1}(y_{t-1})$, where $\tilde{h}^{-1}(y_t)$ is the estimation of x_t using the current surrogate operator \tilde{h} . Here, we adopt a neural network to represent \tilde{h} .

^{*}Graduate School of Information Science and Technology, Osaka University, 1-5 Yamadaoka, Suita-shi, Osaka 565-0871, Japan, akita@cas.cmc.osaka-u.ac.jp

[†]Cybermedia Center, Osaka University, 1-32 Machikaneyama, Toyonaka, Osaka 560-0043, Japan, miyatake@cas.cmc.osaka-u.ac.jp

[‡]Cybermedia Center, Osaka University, 1-32 Machikaneyama, Toyonaka, Osaka 560-0043, Japan, furihata@cmc.osaka-u.ac.jp

In recent years, there have been several studies on DA where there is partial information on the statespace model. Some studies on state estimations have proposed combining standard DA procedures and neural networks for when f_t is unknown (see, e.g., [1, 2, 3, 4]). In addition, as another approach that does not employ neural networks, Hamilton et al. [5, 6, 7] proposed a new filter called the Kalman–Takens filter when f_t or his unknown. Berry et al. [8] proposed an approach that employs the kernel method when h is unknown, with certain restrictions. Our study is inspired by these studies but differs from them in that we consider using a neural network when h is unknown.

2 Composing a surrogate to the true observation operator

2.1 Proposed method

The key idea is to learn a neural network that represents the surrogate operator \tilde{h} to minimize the gap between the observation y_t and prediction for the observed variable \tilde{y}_t^+ .

The outline of the proposed method is as follows: We split the entire time interval $1 \le t \le T$ into M subintervals as $1 \le t \le T_1, \ldots, T_{M-1} + 1 \le t \le T_M (= T)$, and provide an initial surrogate observation operator. In a sub-interval, we perform the DA process with the current surrogate operator and a learning process to upgrade the surrogate operator and then move to the next sub-interval. We repeat this until we reach the final sub-interval.

Below, we describe how to update the surrogate operator. We use the following notation: Let \tilde{h}_0 denote the initial surrogate operator. For the *m*-th subinterval $T_{m-1} + 1 \le t \le T_m$, we intend to upgrade the surrogate operator \tilde{h}_{m-1} to \tilde{h}_{m-1} to \tilde{h}_m . We represent the surrogate operator \tilde{h}_m as the initial surrogate operator \tilde{h}_0 plus a neural network $\Delta \tilde{h}^{NN_m}$:

$$\tilde{\boldsymbol{h}}_m := \tilde{\boldsymbol{h}}_0 + \Delta \tilde{\boldsymbol{h}}^{\mathrm{NN}_m}.$$

Here, we consider a standard fully connected network for $\Delta \tilde{\boldsymbol{h}}^{NN_m}$ and determine the numbers of hidden layers and units according to the dimensions of states and observations, k and ℓ , respectively (an example of the selection will be given in the next section). Note that $\tilde{\boldsymbol{h}}_0$ is not necessarily a neural network.

The network $\Delta \tilde{\boldsymbol{h}}^{NN_m}$ should be constructed to compensate for the gap between the true operator \boldsymbol{h} and initial surrogate operator $\tilde{\boldsymbol{h}}_0$. Our basic idea is to use the training data with input $\boldsymbol{f}_t \circ \tilde{\boldsymbol{h}}_m^{-1}(\boldsymbol{y}_{t-1})$ and output $\boldsymbol{y}_t - \tilde{\boldsymbol{h}}_0 \circ \boldsymbol{f}_t \circ \tilde{\boldsymbol{h}}_m^{-1}(\boldsymbol{y}_{t-1})$ and learn the parameter \boldsymbol{p}_m of $\Delta \tilde{\boldsymbol{h}}^{NN_m}$ to reduce the following cost function:

$$C(\boldsymbol{p}_m) := \frac{1}{2} \sum_{t=T_{m-1}+1}^{T_m} C_t(\boldsymbol{p}_m)$$

where

$$C_{t}(\boldsymbol{p}_{m}) := \left\| \left(\boldsymbol{y}_{t} - \tilde{\boldsymbol{h}}_{0} \circ \boldsymbol{f}_{t} \circ \tilde{\boldsymbol{h}}_{m}^{-1}(\boldsymbol{y}_{t-1}) \right) - \Delta \tilde{\boldsymbol{h}}^{\mathrm{NN}_{m}} \circ \boldsymbol{f}_{t} \circ \tilde{\boldsymbol{h}}_{m}^{-1}(\boldsymbol{y}_{t-1}) \right\|^{2}$$
$$= \left\| \boldsymbol{y}_{t} - \tilde{\boldsymbol{h}}_{m} \circ \boldsymbol{f}_{t} \circ \tilde{\boldsymbol{h}}_{m}^{-1}(\boldsymbol{y}_{t-1}) \right\|^{2}.$$

We intend to find an optimal parameter \tilde{p}_m such that

$$\tilde{\boldsymbol{p}}_m = \min_{\boldsymbol{p}_m} C(\boldsymbol{p}_m).$$

A global minimum may be difficult to obtain; however, as is often done in the machine learning context, we apply the gradient descent method

$$\boldsymbol{p}_m \leftarrow \boldsymbol{p}_m - \alpha \nabla_{\boldsymbol{p}_m} C(\boldsymbol{p}_m) \tag{1}$$

with the learning rate α or the stochastic gradient descent method, and if some convergence criteria are met, we proceed to the next sub-interval.

Algorithm 1 The algorithm of our proposed method

Require: a surrogate observation operator \tilde{h}_0 Split the whole time interval into M sub-intervals: $1 \le t \le T_1, \ldots, T_{M-1} + 1 \le t \le T_M$ for $m = 1, \ldots, M$ do Set $\tilde{h}_{m,1} = \tilde{h}_{m-1}$ for $j = 1, \ldots, J$ do Compute $\mathbf{x}_t^{\text{DA+NN}_{m,j}}$ by DA using $\tilde{h}_{m,j}$ Generate the training set $\mathcal{D}_{m,j}$ Optimize the parameter $\mathbf{p}_{m,j}$ of $\Delta \tilde{\mathbf{h}}^{\text{NN}_{m,j}}$ end for Set $\tilde{\mathbf{h}}_m = \tilde{\mathbf{h}}_{m,J}$ end for

However, because the iteration (1) requires the estimation $\tilde{\boldsymbol{h}}_m^{-1}(\boldsymbol{y}_{t-1})$ using DA, computing the gradient $\nabla_{\boldsymbol{p}_m} C(p_m)$ can be extremely expensive. We consider a relaxation to define a more practical method. The key idea is to modify the cost function and solve the corresponding minimization problem several times in the same sub-interval. For the *m*-th sub-interval, we aim to obtain a series of surrogate operators, such as $\tilde{\boldsymbol{h}}_{m,1}, \tilde{\boldsymbol{h}}_{m,2}, \ldots$, hoping that $\tilde{\boldsymbol{h}}_{m,j}$ approaches $\tilde{\boldsymbol{h}}_m$ as *j* increases. Let $\boldsymbol{p}_{m,j}$ denote the parameter of $\Delta \tilde{\boldsymbol{h}}^{NN_{m,j}}$. We now consider a modified cost function

$$\hat{C}(\boldsymbol{p}_{m,j}) := \frac{1}{2} \sum_{t=T_{m-1}+1}^{T_m} \hat{C}_t(\boldsymbol{p}_{m,j}),$$

where

$$\hat{C}_{t}(\boldsymbol{p}_{m,j}) := \left\| \boldsymbol{y}_{t} - \tilde{\boldsymbol{h}}_{m,j}(\boldsymbol{x}_{t}^{\mathrm{DA}+\mathrm{NN}_{m,j}}) \right\|^{2},$$

$$\boldsymbol{x}_{t}^{\mathrm{DA}+\mathrm{NN}_{m,j}} := \boldsymbol{f}_{t} \circ \tilde{\boldsymbol{h}}_{m,j}^{-1}(\boldsymbol{y}_{t-1}).$$

Note that given $\tilde{h}_{m,j}$, $x_t^{\text{DA+NN}_{m,j}}$ is obtained using the standard DA process and computing the gradient $\nabla_{\boldsymbol{p}_{m,j}} \hat{C}(\boldsymbol{p}_{m,j})$ is straightforward. Using the training data set

$$\mathcal{D}_{m,j} := \left\{ \left(\boldsymbol{x}_t^{\mathrm{DA}+\mathrm{NN}_{m,j}}, \boldsymbol{y}_t - \tilde{\boldsymbol{h}}_0(\boldsymbol{x}_t^{\mathrm{DA}+\mathrm{NN}_{m,j}}) \right) \right\},\$$

we find the optimal parameter $\tilde{p}_{m,i}$ such that

$$\tilde{\boldsymbol{p}}_{m,j} = \min_{\boldsymbol{p}_{m,j}} \hat{C}(\boldsymbol{p}_{m,j}), \quad j = 1, 2, \dots,$$

and compose $\tilde{h}_{m,j}$. Each minimization problem is solved using the (stochastic) gradient descent method. Note that $\tilde{h}_{m,1}$ is set to $\tilde{h}_{m,1} = \tilde{h}_{m-1}$.

We summarize the proposed method in Algorithm 1.

2.2 Remarks

Note that one should not necessarily perform the inner update $\tilde{h}_{m,j}$ (j = 1, 2, ...) until some *convergence* criteria are met. Preliminary experiments suggest that only a few updates often lead to satisfactory results. Therefore, it is recommended to predetermine the number of updates J.

In our proposed method, we represent the surrogate operator \tilde{h}_m as the initial operator and a neural network. Other variants are worth considering depending on applications. For example, one can perform a similar algorithm representing \tilde{h}_m with a neural network or as \tilde{h}_{m-1} plus a neural network.

Sequential DA has various state estimation methods. The particle filter [9] is a sequential DA method that uses multiple particles. This method is advantageous for nonlinear state-space models and often provides more accurate estimations than others; however, it causes a phenomenon called "degeneration" when the number of particles is small. Among several methods that have been proposed to deal with degeneration, we employ the merging particle filter [10] in the following experiment.

3 Numerical Experiment

As a toy problem, we perform a twin experiment using the Lorenz-96 system

$$\frac{dx_i}{d\tau} = (x_{i+1} - x_{i-2})x_{i-1} - x_i + F,$$

where x_i is the *i*-th component of the state vector $\mathbf{x} \in \mathbb{R}^k$, $x_{-1} := x_{k-1}$, $x_0 := x_k$, and $x_{k+1} := x_1$. We set F = 8, and k and ℓ , the dimension of states and observations, respectively, to $k = \ell = 8$.

We consider the *true* observation operator h(x) = Hx, where

$$H = \begin{pmatrix} c_1 & c_2 & 0 & \cdots & \cdots & \cdots & 0 \\ c_2 & c_1 & c_2 & \ddots & & & \vdots \\ 0 & c_2 & c_1 & c_2 & \ddots & & & \vdots \\ \vdots & \ddots & \ddots & \ddots & \ddots & \ddots & \vdots \\ \vdots & & \ddots & \ddots & \ddots & \ddots & \ddots & \vdots \\ \vdots & & & \ddots & c_2 & c_1 & c_2 & 0 \\ \vdots & & & & \ddots & c_2 & c_1 & c_2 \\ 0 & \cdots & \cdots & \cdots & 0 & c_2 & c_1 \end{pmatrix}$$

with $c_1 = 1$, $c_2 = 0.5$. In the following experiment, the operator $h(\mathbf{x})$ is used only to generate observations. We assume that \mathbf{h} is unknown. We set the initial surrogate operator to: $\tilde{\mathbf{h}}_0(\mathbf{x}) = \mathbf{x}$.

The true states in the experiment are generated using the Runge–Kutta integration scheme with a time step of 0.01, including system noise. We write \mathbf{x}_t for $\mathbf{x}(\tau_t)$, where τ_t denotes the discrete time, that is, $\tau_t = \tau_{t-1} + 0.05$. The initial state and noise are set to $\mathbf{x}_0 \sim \mathcal{N}(\mathbf{y}_0, 25I)$, $\mathbf{v}_t \sim \mathcal{N}(\mathbf{0}, 0.1I)$, and $\mathbf{w}_t \sim \mathcal{N}(\mathbf{0}, I)$, where $I \in \mathbb{R}^{k \times k}$ is the identity matrix. In addition, we assume that the structure of the neural network $\Delta \tilde{\mathbf{h}}^{\text{NN}_{m,j}}$ consists of four hidden layers and 80 units for each hidden layer, and we use the hyperbolic tangent function $\tanh(u) = (e^u - e^{-u})/(e^u + e^{-u})$ as an activation function except for the connections to the output layer. With the above settings, we split the entire interval $1 \le \tau_t \le 350$ into three sub-intervals as $T_1 = 150$, $T_2 = 300$, and $T_3 = 350$, and set the number of updates J to J = 2 for the first and second sub-intervals and J = 1 for the final sub-interval.

Figs. 1 and 2 show time-series comparison of states for the x_1 and x_5 components in the final sub-interval $300 < \tau_t \le 350$. The results of the proposed method $\mathbf{x}_t^{\text{DA}+\text{NN}_{3,1}}$ (blue) are compared with the true state \mathbf{x}_t^* (red) and estimation, which is denoted by \mathbf{x}_t^{DA} , obtained using the initial operator $\tilde{\mathbf{h}}_0$ (black). We observed that at most time points, our the estimation $\mathbf{x}_t^{\text{DA}+\text{NN}_{3,1}}$ better describe the true states \mathbf{x}_t^* than the estimation \mathbf{x}_t^{DA} . Figs. 3 and 4 show the error between the true state and estimation for the x_1 and x_5 components, respectively, in the final sub-interval. Each green point shows $(|\mathbf{x}_{i_t}^{\text{DA}} - \mathbf{x}_{i_t}^*|, |\mathbf{x}_{i_t}^{\text{DA}+\text{NN}_{3,1}} - \mathbf{x}_{i_t}^*|)$, where x_{i_t} is the *i*-th component of \mathbf{x}_t . Because we consider the final sub-interval, a total of $1000(=(T_3 - T_2)/0.05)$ green points are plotted. If the number of green points below the red line (defined as n(B)) is greater than that of the green points above the red line (defined as n(A)), we can say that the surrogate observation operator $\tilde{\mathbf{h}}_{3,1}$ composed by our method works better than the initial surrogate operator $\tilde{\mathbf{h}}_0$. We measure the improvement by

$$\gamma := \frac{n(B)}{n(A) + n(B)},$$

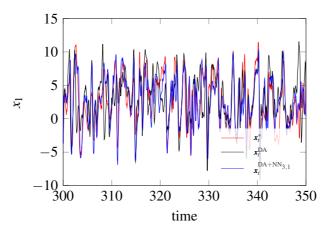


Figure 1: Time series comparison of the estimation of the 1st component of \mathbf{x}_t for $300 < \tau_t \le 350$. The red line, the black line, and the blue line refer to \mathbf{x}_t^* , \mathbf{x}_t^{DA} and $\mathbf{x}_t^{\text{DA+NN}_{3,1}}$.

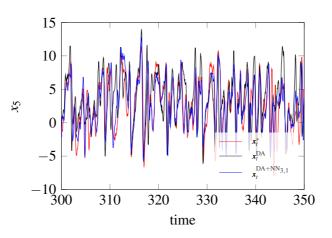


Figure 2: Time series comparison of the estimation of the 5th component of x_t for $300 < \tau_t \le 350$. The red line, the black line, and the blue line refer to x_t^* , x_t^{DA} and $x_t^{\text{DA}+\text{NN}_{3,1}}$.

which we call a rate of improvement. We repeat this experiment several times under the same conditions, calculated the average of the improvement rates for each component, and showed the results in Table 1. This indicates that estimations are improved for more than half of the time points for all the components. The results support the superiority of the proposed method over sequential DA using an initial surrogate operator.

Table 1: The average of rates of improvement γ for each component from several numerical experiments.

	x_1	<i>x</i> ₂	<i>x</i> ₃	x_4	<i>x</i> ₅	x_6	<i>x</i> ₇	x_8
$\gamma \times 100[\%]$	59.4	63.5	62.4	62.8	61.1	61.8	62.8	58.0

4 Discussion and Conclusion

In general, it is challenging to perform state estimations using DA appropriately when there is no information of the true observation operator h. In this study, we proposed a method that composes a surrogate observation operator. The method represents the surrogate operator as the initially given surrogate operator plus a neural network and iteratively updates the operator while advancing through the pre-divided sub-intervals. The twin experiment shown in Section 3 supports that the proposed method outperforms the approach that uses the initially given surrogate operator throughout the DA process.

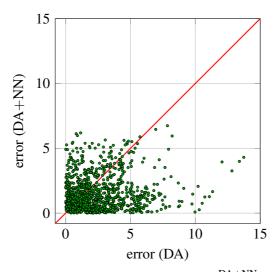


Figure 3: The comparison of error between $|x_{1_t}^{\text{DA}} - x_{1_t}^*|$ and $|x_{1_t}^{\text{DA}+\text{NN}_{3,1}} - x_{1_t}^*|$ for $300 < \tau_t \le 350$.

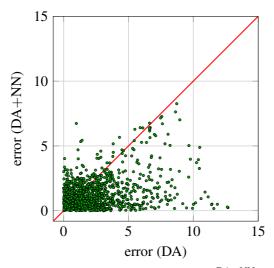


Figure 4: The comparison of error between $|x_{5_t}^{DA} - x_{5_t}^*|$ and $|x_{5_t}^{DA+NN_{3,1}} - x_{5_t}^*|$ for $300 < \tau_t \le 350$.

Here, we discuss issues with the method that must be addressed. First, it should be noted that the performance of the proposed method depends on the properties of the *true* observation operator. The proposed method tends to perform preferably when the true observation operator h is injective; however, the performance often deteriorates if the true operator is not injective. Because observation operators are not injective in most real-world problems, it is assumed that the injectivity of the unknown observation operator is too strong. Thus, the proposed method needs to be upgraded so that it can handle non-injective cases. Second, the performance of the proposed method depends on the choice of the initial surrogate operator, although there are several variants of the method, as discussed in Section 2.2. When it is too far from the true operator h, it becomes difficult to properly learn the parameter $p_{m,j}$, which could lead to inappropriate estimations. It is thus essential to study how to define an initial surrogate operator.

References

[1] J. Zhu, S. Hu, R. Arcucci, C. Xu, J. Zhu and Y. K. Guo, Model error correction in data assimilation by integrating neural network, BDMA, **2** (2019), 83–91.

- [2] R. Arcucci, J. Zhu, S. Hu and Y. K. Guo, Deep data assimilation: integrating deep learning with data assimilation, Appl. Sci., **11** (2021), Paper No. 1114, 21 pp.
- [3] A. Farchi, P. Laloyaux, M. Bonavita and M. Bocquet, Using machine learning to correct model error in data assimilation and forecast applications, Q. J. R. Meteorol. Soc., **147** (2020), 3067–3084.
- [4] A. Farchi, M. Bocquet, P. Laloyaux, M. Bonavita and Q. Malartic, A comparison of combined data assimilation and machine learning methods for offline and online model error correction, J. Comput. Sci., 55 (2021), Paper No. 101468, 15 pp.
- [5] F. Hamilton, T. Berry and T. Sauer, Ensemble Kalman filtering without a model, Phys. Rev. X, **6** (2016), Paper No. 011021, 12 pp.
- [6] F. Hamilton, T. Berry and T. Sauer, Kalman-Takens filtering in the presence of dynamical noise, Eur. Phys. J. Special Topics, 226 (2017), 3239–3250.
- [7] F. Hamilton, T. Berry and T. Sauer, Correcting observation model error in data assimilation, Chaos, 29 (2019), Paper No. 053102, 10 pp.
- [8] T. Berry, and J. Harlim. Correcting biased observation model error in data assimilation, Mon. Weather Rev., 145 (2017), 2833–2857.
- [9] G. Kitagawa, Monte Carlo filter and smoother for non-Gaussian nonlinear state space models, J. Comput. Graph. Statist., 5 (1996), 1–25.
- [10] S. Nakano, G. Ueno and T. Higuchi, Merging particle filter for sequential data assimilation, Nonlinear Processes. Geophys., 14 (2007), 395–408.