Rigorous data-driven computation of spectral properties of Koopman operators for dynamical systems

Matthew J. Colbrook^{*} Alex Townsend[†]

December 1, 2021

Abstract

Koopman operators are infinite-dimensional operators that globally linearize nonlinear dynamical systems, making their spectral information useful for understanding dynamics. However, Koopman operators can have continuous spectra and infinite-dimensional invariant subspaces, making computing their spectral information a considerable challenge. This paper describes data-driven algorithms with rigorous convergence guarantees for computing spectral information of Koopman operators from trajectory data. We introduce residual dynamic mode decomposition (ResDMD), which provides the first scheme for computing the spectra and pseudospectra of general Koopman operators from snapshot data without spectral pollution. Using the resolvent operator and ResDMD, we also compute smoothed approximations of spectral measures associated with measure-preserving dynamical systems. We prove explicit convergence theorems for our algorithms, which can achieve high-order convergence even for chaotic systems, when computing the density of the continuous spectrum and the discrete spectrum. We demonstrate our algorithms on the tent map, Gauss iterated map, nonlinear pendulum, double pendulum, Lorenz system, and an 11-dimensional extended Lorenz system. Finally, we provide kernelized variants of our algorithms for dynamical systems with a high-dimensional state-space. This allows us to compute the spectral measure associated with the dynamics of a protein molecule that has a 20,046-dimensional state-space, and compute nonlinear Koopman modes with error bounds for turbulent flow past aerofoils with Reynolds number $> 10^5$ that has a 295,122dimensional state-space.

Keywords: Dynamical systems, Koopman operator, Data-driven discovery, Dynamic mode decomposition, Spectral theory

AMS subject classifications: 37M10, 65P99, 65F99, 65T99, 37A30, 47A10, 47B33, 37N10, 37N25

1 Introduction

Dynamical systems are a mathematical description of time-dependent states or quantities that characterize evolving processes in classical mechanics, electrical circuits, fluid flows, climatology, finance, neuroscience, epidemiology, and many other fields. Throughout the paper, we consider autonomous dynamical systems whose state evolves over a state-space $\Omega \subseteq \mathbb{R}^d$ in discrete time-steps according to a function $F: \Omega \to \Omega$. In other words, we consider dynamical systems of the form

$$\boldsymbol{x}_{n+1} = F(\boldsymbol{x}_n), \qquad n \ge 0, \tag{1.1}$$

where \mathbf{x}_0 is a given initial condition. Such a dynamical system forms a trajectory of iterates $\mathbf{x}_0, \mathbf{x}_1, \mathbf{x}_2, \ldots$, in Ω . We are interested in answering questions about the system's behavior by analyzing such trajectories. The interaction between numerical analysis and dynamical systems theory has stimulated remarkable growth in the subject since the 1960s [31,46,60,97]. With the arrival of big data [42], modern statistical learning [40], and machine learning [66], data-driven algorithms are now becoming increasingly important in understanding dynamical systems [21,83].

A classical viewpoint to analyze dynamical systems that originates in the seminal work of Poincaré [73] is to study fixed points and periodic orbits as well as stable and unstable manifolds. There are two fundamental challenges with Poincaré's geometric state-space viewpoint:

^{*}Department of Applied Mathematics and Theoretical Physics, University of Cambridge, Cambridge, CB3 0WA and Centre Sciences des Données, Ecole Normale Supérieure, 45 rue d'Ulm, 75005 Paris. (m.colbrook@damtp.cam.ac.uk)

[†]Department of Mathematics, Cornell University, Ithaca, NY 14853. (townsend@cornell.edu)

- Nonlinear dynamics: To understand the stability of fixed points of nonlinear dynamical systems, one typically forms local models centered at fixed points. Such models allow one to predict longtime dynamics in small neighborhoods of fixed points and attracting manifolds. However, they do not provide good predictions for all initial conditions. A global understanding of nonlinear dynamics in state-space remains largely qualitative. Brunton and Kutz describe the global understanding of nonlinear dynamics in state-space as a "mathematical grand challenge of the 21st century" [21]. In this paper, we focus on the Koopman operator viewpoint of dynamical systems. Koopman operators provide a global linearization of (1.1) by studying the evolution of observables of the system.
- **Unknown dynamics:** For many applications, a system's dynamics may be too complicated to describe analytically, or we may have incomplete knowledge of its evolution. Typically, we can only acquire several sequences of iterates of (1.1) starting at different values of \boldsymbol{x}_0 . This means that constructing local models can be impossible. In this paper, we focus on data-driven approaches to learning and analyzing the dynamical system with sequences of iterates from (1.1).

Koopman operator theory, which dates back to Koopman and von Neumann [52, 53], is an alternative viewpoint to analyze a dynamical system by using the space of scalar observable functions. Its increasing popularity has led to the term "Koopmanism" [23] and thousands of articles over the last decade. A reason for the recent attention is its use in data-driven methods for studying dynamical systems [20]. Some popular applications include fluid dynamics [65, 79, 82], epidemiology [74], neuroscience [17], finance [62], robotics [12, 16], power grids [98, 99], and molecular dynamics [48, 69, 85, 86].

Let $q:\Omega\to\mathbb{C}$ be a function that one can use to indirectly measure the state of the dynamical system in (1.1). Therefore, $g(\boldsymbol{x}_k)$ indirectly measures \boldsymbol{x}_k and $g(\boldsymbol{x}_{k+1}) = g(F(\boldsymbol{x}_k))$ measures the state one time-step later. Such a function g is known as an observable. Since we are interested in how the state evolves over time, we can define an observable $\mathcal{K}_g : \Omega \to \mathbb{C}$ such that $\mathcal{K}_g(\boldsymbol{x}) = g(F(\boldsymbol{x})) = (g \circ F)(\boldsymbol{x})$, which tells us how our measurement evolves from one time-step to the next. In this way, \mathcal{K}_g indirectly monitors the evolution of (1.1). After exhaustively using q to measure the dynamical system at various time-steps, we might want to probe the dynamical system using a different observable. As one tries different observables to probe the dynamics, one wonders if there is a principled way to select "good" g. This motivates studying the so-called Koopman operator given by $\mathcal{K}: g \mapsto \mathcal{K}_q$. It is typical to work in the Hilbert space $L^2(\Omega, \omega)$ of observables for a positive measure ω on Ω .¹ To be precise, we consider $\mathcal{K}: \mathcal{D}(\mathcal{K}) \to L^2(\Omega, \omega)$, where $\mathcal{D}(\mathcal{K}) \subseteq L^2(\Omega, \omega)$ is a suitable domain of observables. That is, we have

$$[\mathcal{K}g](\boldsymbol{x}) = (g \circ F)(\boldsymbol{x}), \qquad \boldsymbol{x} \in \Omega, \qquad g \in \mathcal{D}(\mathcal{K}), \tag{1.2}$$

where the equality is understood in the $L^2(\Omega, \omega)$ sense. For a fixed g, $[\mathcal{K}g](\boldsymbol{x})$ measures the state of the dynamical system after one time-step if it is currently at \boldsymbol{x} . On the other hand, for a fixed \boldsymbol{x} , (1.2) is a linear composition operator with F. Since \mathcal{K} is a linear operator, regardless of whether the dynamics are linear or nonlinear, the behavior of the dynamical system (1.1) is determined by the spectral information of \mathcal{K} (e.g., see (2.5)). However, since \mathcal{K} is an infinite-dimensional operator, its spectral information can be far more complicated than that of a finite matrix with both discrete² and continuous spectra [64].

Computing the spectral properties of \mathcal{K} is an active area of research and there are several popular algorithms. Generalized Laplace analysis, which is related to the power method, uses prior information about the eigenvalues of \mathcal{K} to compute corresponding Koopman modes.³ Dynamic mode decomposition (DMD), which is related to the proper orthogonal decomposition, uses a linear model to fit trajectory data [56, 79, 82, 105] and extended DMD (EDMD) [49, 110, 111] is a Galerkin approximation of \mathcal{K} using a rich dictionary of observables (see Section 4.1.1). Other data-driven methods include deep learning [59, 61, 63, 70, 113], reduced-order modeling [11, 38], sparse identification of nonlinear dynamics [22, 80], and kernel analog forecasting [25, 35, 115]. However, many remaining challenges including:

C1. Continuous spectra: A Koopman operator is an infinite-dimensional operator and can have a continuous spectrum. Continuous spectrum needs to be treated with sufficient care as discretizing \mathcal{K} destroys its presence. Several data-driven approaches are proposed to handle continuous spectra, such as HAVOK analysis [18], which applies DMD to a vector of time-delayed measurements, and feed-forward neural networks with an auxiliary network to parametrize the continuous spectrum [61].

¹We do not assume that this measure is invariant, and the most common choice of ω is the standard Lebesgue measure. This choice is natural for Hamiltonian systems for which the Koopman operator is unitary on $L^2(\Omega, \omega)$. For other systems, we can select ω according to the region where we wish to study the dynamics, such as a Gaussian measure (see Section 4.3.3). ²Throughout this paper, we use the term "discrete spectra" to mean the eigenvalues of \mathcal{K} , also known as the point

spectrum. This also includes embedded eigenvalues, in contrast to the usual definition of discrete spectrum. ³These are vectors to reconstruct the system's state as a linear combination of candidate Koopman eigenfunctions.

While these methods are promising, they currently lack convergence guarantees. Most existing nonparametric approaches for computing continuous spectra of \mathcal{K} are restricted to ergodic systems [34] as this allows relevant integrals to be computed using long-time averages. For example, [3] approximates discrete spectra using harmonic averaging, applies an ergodic cleaning process, and then estimates the continuous spectrum using Welch's method [109]. Though these methods are related to well-studied techniques in signal processing [33], they can be challenging to apply in the presence of noise or if a pair of eigenvalues are close together. Moreover, they often rely on heuristic parameter choices and cleanup procedures. Another approach is to approximate the moments of the spectral measure using ergodicity and then use the Christoffel–Darboux kernel to distinguish the atomic and continuous parts of the spectrum [55]. In this paper, we develop a computational framework that deals jointly with both continuous and discrete spectra via computing smoothed approximations of spectral measures with explicit high-order convergence rates.

- C2. Invariant subspaces: A finite-dimensional invariant subspace of \mathcal{K} is a space of observables $\mathcal{G} = \operatorname{span}\{g_1, \ldots, g_k\}$ such that $\mathcal{K}g \in \mathcal{G}$ for all $g \in \mathcal{G}$. It is often assumed in the literature that \mathcal{K} has a finite-dimensional non-trivial⁴ invariant space, which may not be the case (e.g., when the system is mixing). Even if there is a (non-trivial) finite-dimensional invariant subspace, it can be challenging to compute or it may not capture all of the dynamics of interest. Often one must settle for approximate invariant subspaces, and methods such as EDMD generally result in closure issues [19]. In this paper, we develop methods that compute spectral properties of \mathcal{K} directly, as opposed to restrictions of \mathcal{K} to finite-dimensional subspaces.
- C3. Spectral pollution: A well-known problem of computing spectra of infinite-dimensional operators is spectral pollution, which is the appearance of spurious eigenvalues that are caused by discretization and that have nothing to do with the operator [58]. Spectral pollution is an issue when using EDMD [110], and heuristics are common to reduce a user's concern. One can compare eigenvalues computed using different discretization sizes or verify that a candidate eigenfunction behaves linearly on the trajectories of (1.1) in the way that the corresponding eigenvalue predicts [45]. In some cases, it is possible to approximate the spectral information of a Koopman operator without spectral pollution. For example, when performing a Krylov subspace method on a finite-dimensional invariant subspace of known dimension, the Hankel-DMD algorithm computes the corresponding eigenvalues for ergodic systems [2]. Instead, it is highly desirable to have a principled way of detecting spectral pollution with as few assumptions as possible. In this paper, we develop ways to compute residuals associated with the spectrum with error control, allowing us to develop algorithms that compute spectra of general Koopman operators without spectral pollution.
- C4. Chaotic behavior. Many dynamical systems exhibit rich, chaotic behavior. If a system is chaotic, then small perturbations to the initial state x_0 can lead to large perturbations of the state at a later time. A Koopman operator with continuous spectra is a generic feature when the underlying dynamics is chaotic [3,7] and this makes data-driven approaches challenging as long-time trajectories cannot be trusted. In this paper, we develop methods that can handle chaotic systems by using one-step trajectory (snapshot) data.

In response to these challenges, we provide rigorously convergent and data-driven algorithms to compute the spectral properties of Koopman operators. Throughout the paper, we only assume that \mathcal{K} is a closed and densely defined operator, which is an essential assumption before talking about spectral information of \mathcal{K} ; otherwise, the spectrum is the whole of \mathbb{C} . In particular, we do not assume that \mathcal{K} has a non-trivial finite-dimensional invariant subspace or that it only has a discrete spectrum.

1.1 Novel contributions

To tackle C1, we give a computational framework for computing the spectral measures of Koopman operators associated with measure-preserving dynamical systems that can achieve arbitrarily high-order convergence. We deal with discrete and continuous spectra of a Koopman operator \mathcal{K} by calculating them together, and we prove rigorous convergence results:

- Pointwise recovery of spectral densities of the continuous part of the spectra of \mathcal{K} (see Theorem 3.1).
- Weak convergence, which involves integration against test functions (see Theorem 3.2).
- The recovery of the eigenvalues of \mathcal{K} (see Theorem 3.3).

 $^{{}^{4}}$ If $\omega(\Omega) < \infty$, the constant function 1 generates an invariant subspace but this is not interesting for studying dynamics.

Algorithm 1 is based on estimating autocorrelations and filtering, which requires long-time trajectory data from (1.1). Using a connection with the resolvent operator, we develop an alternative rationalbased approach that can achieve high-order convergence on short-time trajectory data (see Algorithm 4). Algorithm 4 is suitable for chaotic systems as it can use one-step trajectory (snapshot) data, while being robust to noise (see Section 5.2.2).

To tackle **C2** and **C3**, we derive a new DMD-type algorithm called residual DMD (ResDMD). Res-DMD constructs Galerkin approximations for not only \mathcal{K} , but also $\mathcal{K}^*\mathcal{K}$. This allows us to rigorously compute spectra of general Koopman operators (without the measure-preserving assumption) together with residuals. ResDMD goes a long way to overcoming challenges **C2** and **C3** by allowing us to:

- Remove the spectral pollution of extended DMD (see Algorithm 2 and Theorem 4.1).
- Compute spectra and pseudospectra with convergence guarantees (see Algorithm 3 and Appendix B).

Since ResDMD is based on observing the dynamics for many initial conditions over a single time-step, it does not run into difficulties with $C4.^5$

In many applications, the dynamical systems of interest have a high-dimensional state-space. Therefore, we describe a kernelized variant of ResDMD (see Algorithm 5). We first use the kernelized EDMD [111] to learn a suitable dictionary of observables from a subset of the given data, and then we employ this dictionary in Algorithms 2 to 4. Compared with traditional kernelized approaches, our key advantage is that we have convergence theory and perform a posterior verification that the learned dictionary is suitable.

1.2 Paper structure

In Section 2, we provide background material to introduce spectral measures and pseudospectra of operators. In Section 3, we describe data-driven algorithms for computing the spectral measures of Koopman operators associated with measure-preserving dynamics when one is given long-time trajectory data. In Section 4, we present ResDMD for computing spectral properties of general Koopman operators. In Section 5, we compute spectral measures of \mathcal{K} associated with measure-preserving dynamics using one-step trajectory (snapshot) data. Finally, in Section 6, we develop a kernelized approach and apply our algorithms to dynamical systems with high-dimensional state-spaces. Throughout, we use $\langle \cdot, \cdot \rangle$ and $\|\cdot\|$ to denote the inner-product and norm corresponding to $L^2(\Omega, \omega)$, respectively. We use $\sigma(T)$ to denote the spectrum of a linear operator T and $\|T\|$ to denote its operator norm if it is bounded.

2 Spectral measures, spectra and pseudospectra

We are interested in the spectral measures, spectra, and pseudospectra of Koopman operators. This section introduces the relevant background for these spectral properties.

2.1 Spectral measures for measure-preserving dynamical systems

Suppose that the associated dynamics is measure-preserving so that $\omega(E) = \omega(\{\boldsymbol{x} : F(\boldsymbol{x}) \in E\})$ for any Borel measurable subset $E \subset \Omega$. Equivalently, this means that the Koopman operator \mathcal{K} associated with the dynamical system in (1.1) is an isometry, i.e., $\|\mathcal{K}g\| = \|g\|$ for all observables $g \in \mathcal{D}(\mathcal{K}) = L^2(\Omega, \omega)$. Dynamical systems such as Hamiltonian flows [4], geodesic flows on Riemannian manifolds [29, Chapter 5], Bernoulli schemes in probability theory [92], and ergodic systems [107] are all measuring-preserving. Moreover, many dynamical systems become measure-preserving in the long-run [64].

Spectral measures provide a way of diagonalizing normal operators, including self-adjoint and unitary operators, even in the presence of continuous spectra. Unfortunately, a Koopman operator that is an isometry does not necessarily commute with its adjoint (see Section 3.5.1). We must consider its unitary extension (see Section 2.1.1) before defining a spectral measure (see Section 2.1.3) and Koopman mode decomposition (see Section 2.1.4).

2.1.1 Unitary extensions of isometries

Given a Koopman operator \mathcal{K} of a measure-preserving dynamical system, we use the concept of unitary extension to formally construct a related normal operator \mathcal{K}' . That is, suppose that $\mathcal{K} : L^2(\Omega, \omega) \to L^2(\Omega, \omega)$ is an isometry, then there exists a unitary extension \mathcal{K}' defined on an extended Hilbert space

⁵General length trajectories can also be formatted into this form.

 \mathcal{H}' with $L^2(\Omega, \omega) \subset \mathcal{H}'$ [68, Proposition I.2.3],⁶ and unitary operators are normal. Even though such an extension is not unique, it allows us to understand the spectral information of \mathcal{K} by considering \mathcal{K}' . If F is invertible and measure-preserving, \mathcal{K} is unitary and we can simply take $\mathcal{K}' = \mathcal{K}$ and $\mathcal{H}' = L^2(\Omega, \omega)$.

2.1.2 Spectral measures of normal operators

To explain the notion of spectral measures for a normal operator, we begin with the more familiar finitedimensional case. Any linear operator acting on a finite-dimensional Hilbert space has a purely discrete spectrum consisting of eigenvalues. In particular, the spectral theorem for a normal matrix $A \in \mathbb{C}^{n \times n}$, i.e., $A^*A = AA^*$, states that there exists an orthonormal basis of eigenvectors v_1, \ldots, v_n for \mathbb{C}^n such that

$$v = \left(\sum_{k=1}^{n} v_k v_k^*\right) v, \quad v \in \mathbb{C}^n \quad \text{and} \quad Av = \left(\sum_{k=1}^{n} \lambda_k v_k v_k^*\right) v, \quad v \in \mathbb{C}^n, \tag{2.1}$$

where $\lambda_1, \ldots, \lambda_n$ are eigenvalues of A, i.e., $Av_k = \lambda_k v_k$ for $1 \le k \le n$. In other words, the projections $v_k v_k^*$ simultaneously decompose the space \mathbb{C}^n and diagonalize the operator A. This intuition carries over to the above infinite-dimensional setting, by replacing $v \in \mathbb{C}^n$ by $f \in \mathcal{H}'$, and A by a normal operator \mathcal{K}' . However, if \mathcal{K}' has non-empty continuous spectrum, then the eigenvectors of \mathcal{K}' do not form a basis for \mathcal{H}' or diagonalize \mathcal{K}' . Instead, the spectral theorem for normal operators states that the projections $v_k v_k^*$ in (2.1) can be replaced by a projection-valued measure \mathcal{E} supported on the spectrum of \mathcal{K}' [76, Thm. VIII.6]. In our setting, \mathcal{K}' is unitary and hence its spectrum is contained inside the unit circle \mathbb{T} . The measure \mathcal{E} assigns an orthogonal projector to each Borel measurable subset of \mathbb{T} such that

$$f = \left(\int_{\mathbb{T}} d\mathcal{E}(y)\right) f$$
 and $\mathcal{K}' f = \left(\int_{\mathbb{T}} y \, d\mathcal{E}(y)\right) f$, $f \in \mathcal{H}'$.

Analogous to (2.1), \mathcal{E} decomposes \mathcal{H}' and diagonalizes the operator \mathcal{K}' . For example, if $U \subset \mathbb{T}$ contains only discrete eigenvalues of \mathcal{K}' and no other types of spectra, then $\mathcal{E}(U)$ is simply the spectral projector onto the invariant subspace spanned by the corresponding eigenfunctions. More generally, \mathcal{E} decomposes elements of \mathcal{H}' along the discrete and continuous spectrum of \mathcal{K}' (see Section 2.1.4).

2.1.3 Spectral measures of a Koopman operator

Given an observable $g \in L^2(\Omega, \omega) \subset \mathcal{H}'$ of interest such that ||g|| = 1, the spectral measure of \mathcal{K}' with respect to g is a scalar measure defined as $\mu_g(U) := \langle \mathcal{E}(U)g, g \rangle$, where $U \subset \mathbb{T}$ is a Borel measurable set [76]. It is often more convenient for plotting and visualization to equivalently consider the corresponding probability measures ν_g defined on the periodic interval $[-\pi, \pi]_{per}$ after a change of variables $\lambda = \exp(i\theta)$ so that $d\mu_g(\lambda) = d\nu_g(\theta)$. Therefore, throughout this paper, we compute and visualize ν_g . We use the notation $\int_{[-\pi,\pi]_{per}}$ to denote integration along the periodic interval $[-\pi,\pi]_{per}$ as $\int_{-\pi}^{\pi}$ is ambiguous since spectral measures can have atoms at $\pm \pi$. The precise choice of g is up to the practitioner: smooth gmakes ν_g easier to compute but tends to blur out the spectral information of \mathcal{K} , whereas ν_g is more challenging to compute for non-smooth g but can give better resolution of the underlying dynamics. In other situations the application itself dictates that a particular g is of interest (see Section 6.2).

To compute ν_g , we start by noting that the Fourier coefficients of ν_g are given by

$$\widehat{\nu_g}(n) := \frac{1}{2\pi} \int_{[-\pi,\pi]_{\text{per}}} e^{-in\theta} \, d\nu_g(\theta) = \frac{1}{2\pi} \int_{\mathbb{T}} \lambda^{-n} \, d\mu_g(\lambda) = \frac{1}{2\pi} \langle \mathcal{K}'^{-n}g,g\rangle, \qquad n \in \mathbb{Z}.$$
(2.2)

Since \mathcal{K}' is a unitary operator its inverse is its adjoint and thus, the Fourier coefficients of ν_g can be expressed in terms of correlations $\langle \mathcal{K}^n g, g \rangle$ and $\langle g, \mathcal{K}^n g \rangle$. That is, for $g \in L^2(\Omega, \omega)$, we have

$$\hat{\nu_g}(n) = \frac{1}{2\pi} \langle \mathcal{K}^{-n} g, g \rangle, \quad n < 0, \qquad \hat{\nu_g}(n) = \frac{1}{2\pi} \langle g, \mathcal{K}^n g \rangle, \quad n \ge 0.$$
(2.3)

Since $g \in L^2(\Omega, \omega)$ and (2.3) only depend on correlations with \mathcal{K} , and ν_g is determined by its Fourier coefficients, we find that ν_g is independent of the choice of unitary extension \mathcal{K}' . Henceforth, we can safely dispense with the extension \mathcal{K}' , and call ν_g the spectral measure of \mathcal{K} with respect to g.

⁶To see how to extend \mathcal{K} to a unitary operator \mathcal{K}' , consider the Wold–von Neumann decomposition [68, Theorem I.1.1]. This decomposition states that \mathcal{K} can be written as $\mathcal{K} = (\bigoplus_{\alpha \in I} S_{\alpha}) \oplus U$ for some index set I, where S_{α} is the unilateral shift on a Hilbert space \mathcal{H}_{α} and U is a unitary operator. Since one can extend any unilateral shift to a unitary bilateral shift, one can extend \mathcal{K} to a unitary operator \mathcal{K}' .

From (2.3), we find that $\hat{\nu}_g(-n) = \overline{\hat{\nu}_g(n)}$ for $n \in \mathbb{Z}$, which tells us that ν_g is completely determined by the forward-time dynamical *autocorrelations*, i.e., $\langle g, \mathcal{K}^n g \rangle$ with $n \geq 0$. Equivalently, the spectral measure of \mathcal{K} with respect to almost every $g \in L^2(\Omega, \omega)$ is a signature for the forward-time dynamics of (1.1). This is because ν_g completely determines \mathcal{K} when g is cyclic, i.e., when the closure of span $\{g, \mathcal{K}g, \mathcal{K}^2g, \ldots\}$ is $L^2(\Omega, \omega)$, and almost every g is cyclic. If g is not cyclic, then ν_g only determines the action of \mathcal{K} on the closure of span $\{g, \mathcal{K}g, \mathcal{K}^2g, \ldots\}$, which can still be useful if one is interested in particular observables.

2.1.4 Continuous and discrete parts of spectra, and Koopman mode decompositions

Of particular importance to dynamical systems is Lebesgue's decomposition of ν_g [95], i.e.,

$$d\nu_g(y) = \underbrace{\sum_{\lambda = \exp(i\theta) \in \sigma_p(\mathcal{K})} \langle \mathcal{P}_\lambda g, g \rangle \, \delta(y - \theta) dy}_{\text{discrete part}} + \underbrace{\rho_g(y) \, dy + d\nu_g^{(sc)}(y)}_{\text{continuous part}}.$$
(2.4)

The discrete (or atomic) part of ν_g is a sum of Dirac delta distributions, supported on $\sigma_p(\mathcal{K})$, the set of eigenvalues of \mathcal{K} .⁷ The coefficient of each δ in the sum is $\langle \mathcal{P}_{\lambda}g, g \rangle = \|\mathcal{P}_{\lambda}g\|^2$, where \mathcal{P}_{λ} is the orthogonal spectral projector associated with the eigenvalue λ . The continuous part of ν_g consists of a part that is absolutely continuous with respect to the Lebesgue measure with Radon–Nikodym derivative $\rho_g \in L^1([-\pi,\pi]_{\text{per}})$, and a singular continuous component $\nu_g^{(\text{sc})}$. The decomposition in (2.4) provides important information on the evolution of dynamical systems. For example, suppose that there is no singular continuous spectrum, then any $g \in L^2(\Omega, \omega)$ can be written as

$$g = \sum_{\lambda \in \sigma_{p}(\mathcal{K})} c_{\lambda} \varphi_{\lambda} + \int_{[-\pi,\pi]_{per}} \phi_{\theta,g} \, d\theta$$

where the φ_{λ} are the eigenfunctions of \mathcal{K} , c_{λ} are expansion coefficients and $\phi_{\theta,g}$ is a "continuously parametrized" collection of eigenfunctions.⁸ Then, one obtains the Koopman mode decomposition [64]

$$g(\boldsymbol{x}_n) = [\mathcal{K}^n g](\boldsymbol{x}_0) = \sum_{\lambda \in \sigma_{\mathrm{p}}(\mathcal{K})} c_\lambda \lambda^n \varphi_\lambda(\boldsymbol{x}_0) + \int_{[-\pi,\pi]_{\mathrm{per}}} e^{in\theta} \phi_{\theta,g}(\boldsymbol{x}_0) \, d\theta.$$
(2.5)

One can also characterize a dynamical system in terms of these decompositions. For example, suppose F is measure-preserving and bijective, and ω is a probability measure. In that case, the dynamical system is: (1) ergodic if and only if $\lambda = 1$ is a simple eigenvalue of \mathcal{K} , (2) weakly mixing if and only if $\lambda = 1$ is a simple eigenvalue of \mathcal{K} and (3) mixing if $\lambda = 1$ is a simple eigenvalue of \mathcal{K} and \mathcal{K} has absolutely continuous spectrum on $\{1\}^{\perp}$ [39]. Different spectral types also have interpretations in the context of fluid mechanics [65], and weakly autonomous transport where the measure has singular continuous spectra [114].

2.2 Spectra and pseudospectra

Since the Koopman operators of interest in this paper are not always normal, the spectrum of \mathcal{K} can be sensitive to small perturbations [102]. We care about pseudospectra as they are a way to determine which regions of the computed spectra are accurate and trustworthy. Moreover, if the Koopman operator is non-normal, the transient behavior of the system can differ greatly from the behavior at large times. Pseudospectra can also be used to detect and quantify transients that are not captured by the spectrum [102, Section IV] [103]. For a finite matrix A and $\epsilon > 0$, the ϵ -pseudospectrum of A is defined as $\sigma_{\epsilon}(A) = \{\lambda \in \mathbb{C} : ||(A - \lambda I)^{-1}|| \ge 1/\epsilon\} = \bigcup_{\|B\| \le \epsilon} \sigma(A + B)$, where $\sigma(A + B)$ is the set of eigenvalues of A + B.⁹ Therefore, the ϵ -pseudospectra of A are regions in the complex plane enclosing eigenvalues of A that tell us how far an ϵ sized perturbation can perturb an eigenvalue. The ϵ -pseudospectra of a Koopman operator must be defined with some care because \mathcal{K} may be an unbounded operator [88]. We define the ϵ -pseudospectra of \mathcal{K} to be the following [77, Prop. 4.15]:¹⁰

$$\sigma_{\epsilon}(\mathcal{K}) := \operatorname{cl}\left(\left\{\lambda \in \mathbb{C} : \|(\mathcal{K} - \lambda)^{-1}\| > 1/\epsilon\right\}\right) = \operatorname{cl}\left(\bigcup_{\|\mathcal{B}\| < \epsilon} \sigma(\mathcal{K} + \mathcal{B})\right)$$

where cl is the closure of the set.

⁷After mapping to the periodic interval, the discrete part of ν_g is supported on the closure of $\sigma_p(\mathcal{K}')$. However, we can always choose the extension \mathcal{K}' so that $\sigma_p(\mathcal{K}')=\sigma_p(\mathcal{K})$ with the same eigenspaces.

⁸To be precise, $\phi_{\theta,g} d\theta$ is the absolutely continuous component of $d\mathcal{E}(\theta)g$ and $\rho_g(\theta) = \langle \phi_{\theta,g}, g \rangle$.

⁹Some authors use a strict inequality in the definition of ϵ -pseudospectra.

¹⁰While [77, Prop. 4.15] considers bounded operators, it can be adjusted to cover unbounded operators [102, Thm. 4.3].

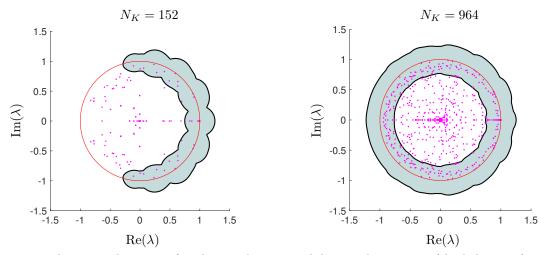


Figure 1: The ϵ -pseudospectra for the non-linear pendulum and $\epsilon = 0.25$ (shaded region) computed using Algorithm 3 with discretization sizes N_K . Discretization sizes correspond to a hyperbolic cross approximation (see Section 4.3.1). The computed ϵ -pseudospectra converge as $N_K \to \infty$. The unit circle (red line) is shown with the EDMD eigenvalues (magenta dots), many of which are spurious. Our algorithm called ResDMD removes spurious eigenvalues by computing pseudospectra (see Section 4).

Pseudospectra allow us to detect so-called *spectral pollution*, which are spurious eigenvalues that are caused by discretization and have no relation with the underlying Koopman operator. Spectral pollution can cluster at points not in the spectrum of \mathcal{K} , even when \mathcal{K} is a normal operator, as well as persist as the discretization size increases [58]. For example, consider the dynamical system of the nonlinear pendulum. Let $\boldsymbol{x} = (x_1, x_2) = (\theta, \dot{\theta})$ be the state variables governed by the following equations of motion:

$$\dot{x_1} = x_2, \quad \dot{x_2} = -\sin(x_1), \quad \text{with} \quad \Omega = [-\pi, \pi]_{\text{per}} \times \mathbb{R},$$

$$(2.6)$$

where ω is the standard Lebesgue measure. We consider the corresponding discrete-time dynamical system by sampling with a time-step $\Delta_t = 0.5$. The system is Hamiltonian and hence the Koopman operator is unitary. It follows that $\sigma_{\epsilon}(\mathcal{K}) = \{z \in \mathbb{C} : \operatorname{dist}(z, \mathbb{T}) \leq \epsilon\}$. Fig. 1 shows the pseudospectrum computed using Algorithm 3 for $\epsilon = 0.25$ (see Section 4.3.1). The algorithm uses a discretization size of N_K to compute a set guaranteed to be inside the ϵ -pseudospectrum (i.e., no spectral pollution), that also converges as $N_K \to \infty$. We also show the corresponding EDMD eigenvalues. Some of these EDMD eigenvalues are reliable, but the majority are not, demonstrating severe spectral pollution. Note that this spectral pollution has nothing to do with any stability issues, but instead is due to the discretization of the infinite-dimensional operator \mathcal{K} by a finite matrix. Using the pseudospectrum for different ϵ , we can detect exactly which of these eigenvalues are reliable (see Algorithm 2).

3 Computing spectral measures from trajectory data

Throughout this section, we assume that the Koopman operator \mathcal{K} is associated with a measure-preserving dynamical system, and hence is an isometry. We aim to compute smoothed approximations of ν_g , even in the presence of continuous spectra, from trajectory data of the dynamical system. More precisely, we want to select a smoothing parameter $\epsilon > 0$ and then compute a smooth periodic function ν_g^{ϵ} such that for any bounded, continuous periodic function ϕ we have [13, Ch. 1]

$$\int_{[-\pi,\pi]_{\rm per}} \phi(\theta) \nu_g^{\epsilon}(\theta) \, d\theta \approx \int_{[-\pi,\pi]_{\rm per}} \phi(\theta) \, d\nu_g(\theta).$$
(3.1)

Moreover, as $\epsilon \to 0$, we would like our smoothed function ν_g^{ϵ} to approach ν_g in the weak convergence sense implied by (3.1).¹¹ We describe an algorithm that achieves this from trajectory data (see Algorithm 1). The algorithm deals with general spectral measures, including those with a singular continuous component. We also evaluate approximations of the density ρ_g in the pointwise sense and can evaluate the atomic part of ν_g , which corresponds to the discrete eigenvalues and eigenfunctions of \mathcal{K} .

¹¹Since $\int_{[-\pi,\pi]_{\text{per}}} \phi(\theta) d\nu_g(\theta) = \langle \phi(-i \log(\mathcal{K}))g, g \rangle$, this convergence also approximates the functional calculus of \mathcal{K} . For example, if the dynamical system (1.1) corresponds to sampling a continuous time dynamical system at discrete time-steps, one could use (3.1) to recover spectral properties of Koopman operators that generate continuous time dynamics.

3.1 Computing autocorrelations from trajectory data

We want to collect trajectory data from (1.1) and from this recover as much information as possible about the spectral measure and spectra of \mathcal{K} . We assume that (1.1) is observed for M_2 time-steps, starting at M_1 initial conditions. It is helpful to view the trajectory data as an $M_1 \times M_2$ matrix, i.e.,

$$B_{\text{data}} = \begin{bmatrix} \boldsymbol{x}_{0}^{(1)} & \cdots & \boldsymbol{x}_{M_{2}-1}^{(1)} \\ \vdots & \ddots & \vdots \\ \boldsymbol{x}_{0}^{(M_{1})} & \cdots & \boldsymbol{x}_{M_{2}-1}^{(M_{1})} \end{bmatrix}.$$
(3.2)

Each row of B_{data} corresponds to an observation of a single trajectory of the dynamical system that is witnessed for M_2 time-steps. In particular, we have $\boldsymbol{x}_{i+1}^{(j)} = F(\boldsymbol{x}_i^{(j)})$ for $0 \le i \le M_2 - 2$ and $1 \le j \le M_1$. There are two main ways that trajectory data might be collected: (1) Experimentally-determined

There are two main ways that trajectory data might be collected: (1) Experimentally-determined initial states of the dynamical system, where one must do the best one can with predetermined initial states, and (2) Algorithmically-determined initial states, where the algorithm can select the initial states and then record the dynamics. When recovering properties of \mathcal{K} , often it is best to have lots of initial states that explore the whole state-space Ω with a preference of having M_1 large and M_2 small. If M_2 is too large, then each trajectory could quickly get trapped in attracting states, making it difficult to recover the global properties of \mathcal{K} . In Sections 3 to 5, we focus on the situation where we have algorithmicallydetermined initial states and in Section 6 we consider an application with experimental-determined initial states. The type of trajectory data determines how autocorrelations are calculated.

3.1.1 Algorithmically-determined initial states

For trajectory data collected from algorithmically-determined initial states, there are three main ways to select the initial conditions, i.e., the values of $\boldsymbol{x}_{0}^{(j)}$ for $1 \leq j \leq M_{1}$, and three complementary approaches for computing autocorrelations.

1. Initial conditions at quadrature nodes: Suppose that $\{\boldsymbol{x}_{0}^{(j)}\}_{j=1}^{M_{1}}$ are selected so that they are an M_{1} -point quadrature rule with weights $\{w_{j}\}_{j=1}^{M_{1}}$. Integrals and inner-products can then be approximated with numerical integration by evaluating functions at the data points. This means that autocorrelations that determine ν_{g} (see Section 2.1.3) can be approximated as

$$\langle g, \mathcal{K}^n g \rangle = \int_{\Omega} g(\boldsymbol{x}) \overline{[\mathcal{K}^n g](\boldsymbol{x})} \, d\omega(\boldsymbol{x}) \approx \sum_{j=1}^{M_1} w_j g(\boldsymbol{x}_0^{(j)}) \overline{[\mathcal{K}^n g](\boldsymbol{x}_0^{(j)})} = \sum_{j=1}^{M_1} w_j g(\boldsymbol{x}_0^{(j)}) \overline{g(\boldsymbol{x}_n^{(j)})}, \qquad n \ge 0.$$

High-order quadrature rules can lead to fast rates of convergence. If $\mathcal{K}^n g$ is analytic in a neighborhood of Ω , then we can often select a quadrature rule that even converges exponentially as $M_1 \to \infty$ [104].

2. Random initial conditions: Suppose that $\{\boldsymbol{x}_{0}^{(j)}\}_{j=1}^{M_{1}}$ are drawn independently at random from a fixed probability distribution over Ω that is absolutely continuous with respect to ω with a sufficiently regular Radon–Nikodym derivative κ . Then, the autocorrelations of \mathcal{K} can be approximated using Monte–Carlo integration, i.e.,

$$\langle g, \mathcal{K}^{n}g \rangle \approx \frac{1}{M_{1}} \sum_{j=1}^{M_{1}} \kappa(\boldsymbol{x}_{0}^{(j)}) g(\boldsymbol{x}_{0}^{(j)}) \overline{[\mathcal{K}^{n}g](\boldsymbol{x}_{0}^{(j)})} = \frac{1}{M_{1}} \sum_{j=1}^{M_{1}} \kappa(\boldsymbol{x}_{0}^{(j)}) g(\boldsymbol{x}_{0}^{(j)}) \overline{g(\boldsymbol{x}_{n}^{(j)})}.$$

This typically converges at a rate of $\mathcal{O}(M_1^{-1/2})$ [26], but is a practical approach if the state-space dimension is large. One could also consider quasi-Monte Carlo integration, which can achieve a faster rate of $\mathcal{O}(M_1^{-1})$ (up to logarithmic factors) under suitable conditions [26].

3. A single fixed initial condition: Intuitively, a system is ergodic if any trajectory eventually visits all parts of state-space. Formally, this means that F in (1.1) is measure-preserving, ω is a probability measure, and if A is a Borel measurable subset of Ω with $\{\boldsymbol{x}: F(\boldsymbol{x}) \in A\} \subset A$, then $\omega(A) = 0$ or $\omega(A) = 1$. If a dynamical system is ergodic, then Birkhoff's ergodic theorem [14] implies that

$$\langle g, \mathcal{K}^n g \rangle = \lim_{M_2 \to \infty} \frac{1}{M_2 - n} \sum_{j=0}^{M_2 - n-1} g(\boldsymbol{x}_j) \overline{[\mathcal{K}^n g](\boldsymbol{x}_j)} = \lim_{M_2 \to \infty} \frac{1}{M_2 - n} \sum_{j=0}^{M_2 - n-1} g(\boldsymbol{x}_j) \overline{g(\boldsymbol{x}_{j+n})}, \quad (3.3)$$

for almost any initial condition \boldsymbol{x}_0 .¹² However, the sampling scheme in (3.3) is restricted to ergodic dynamical systems and often requires very long trajectories (see [44] for convergence rates).

If one is entirely free to select the initial conditions of the trajectory data, and d is not too large, then we recommend picking them based on a high-order quadrature rule (see Sections 4.1.3 and 4.3.2). When the state-space dimension d is moderately large we can use sparse grids (see Section 4.3.3) and a kernelized approach for large d (see Section 6). One may also want to study the dynamics near attractors. In this case, M_1 small and M_2 large can be ideal with ergodic sampling [55, Section 7.2].

3.1.2 Experimentally-determined trajectory data

For experimental data, we have no control over the initial conditions, and we may need to combine the above methods of computing autocorrelations. Often it is assumed that the initial conditions correspond to random initial conditions. We deal with two examples of real-world data sets in Section 6.

3.2 Recovering the spectral measure from autocorrelations

We now suppose that one has already computed the autocorrelations $\langle g, \mathcal{K}^n g \rangle$ for $0 \leq n \leq N$ and would like to recover a smoothed approximation of ν_g . Since the Fourier coefficients of ν_g are given by autocorrelations (see (2.2)), the task is similar to Fourier recovery [1,37]. We are particularly interested in approaches with good convergence properties as $N \to \infty$, as this reduces the number of computed autocorrelations and the sample size $M = M_1 M_2$ required for good recovery of the spectral measure.

Motivated by the classical task of recovering a continuous function by its partial Fourier series [32], we start by considering the "windowing trick" from sampling theory. That is, we define a smoothed approximation to ν_q as

$$\nu_{g,N}(\theta) = \sum_{n=-N}^{N} \varphi\left(\frac{n}{N}\right) \widehat{\nu_g}(n) e^{in\theta} = \frac{1}{2\pi} \sum_{n=-N}^{-1} \varphi\left(\frac{n}{N}\right) \overline{\langle g, \mathcal{K}^{-n}g \rangle} e^{in\theta} + \frac{1}{2\pi} \sum_{n=0}^{N} \varphi\left(\frac{n}{N}\right) \langle g, \mathcal{K}^{n}g \rangle e^{in\theta}.$$
(3.4)

The function $\varphi : [-1, 1] \to \mathbb{R}$ is often called a filter function [41, 100]. The idea of φ is that $\varphi(x)$ is close to 1 when x is close to 0, and φ tapers to 0 near $x = \pm 1$. By carefully tapering φ , the partial sum in (3.4) converges to ν_g as $N \to \infty$ (see Section 3.4). For fast pointwise or weak convergence of $\nu_{g,N}$ to ν_g , it is desirable for φ to be an even function that smoothly tapers from 1 to 0.

One of the simplest filters is the hat function $\varphi_{\text{hat}}(x) = 1 - |x|$, where (3.4) corresponds to the classical Cesàro summation of Fourier series. With this choice of φ , $\nu_{g,N}(\theta)$ is the convolution of ν_g with the famous Fejèr kernel, i.e., $F_N(\theta) = \sum_{n=-N}^N (1 - |n|/N)e^{in\theta}$. From this viewpoint, the fact that $\nu_{g,N}$ weakly converges to ν_g is immediate from Parseval's formula [47, Section 1.7]. In particular, for any Lipschitz continuous test function ϕ with Lipschitz constant L, we have

$$|\phi(\theta) - [\phi * F_N](\theta)| \le \int_{[-\pi,\pi]_{\text{per}}} \underbrace{|\phi(\theta-s) - \phi(\theta)|}_{\le L|s|} F_N(s) \, ds \le \frac{2L}{N} \int_0^\pi s \frac{1 - \cos(Ns)}{1 - \cos(s)} \, ds,$$

where we used the fact that F_N is non-negative and integrates to one. Since we can bound $s^2/(1-\cos(s))$ from above by $\pi^2/2$ for $s \in [0, \pi]$, we have the following error bound:

$$\left| \int_{[-\pi,\pi]_{\text{per}}} \phi(\theta) \, d\nu_g(\theta) - \int_{[-\pi,\pi]_{\text{per}}} \phi(\theta) \nu_{g,N}(\theta) \, d\theta \right| \le \frac{\pi^2 L}{N} \int_0^{\pi N} \frac{1 - \cos(x)}{x} \, dx = \mathcal{O}(N^{-1}\log(N)), \quad (3.5)$$

where we performed a change of variables and used Fubini's theorem. Therefore, there is slow weak convergence of $\nu_{g,N}$ to ν_g as $N \to \infty$, providing us with an algorithm for ensuring (3.1) with $\epsilon = 1/N$. Algorithm 1 summarizes our computational framework for recovering a smoothed version of ν_g from autocorrelations of the trajectory data.

Other filter functions can provide a faster rate of convergence than $\varphi_{hat}(x) = 1 - |x|$, including the cosine and fourth-order filters [37, 106]:

$$\varphi_{\cos}(x) = \frac{1}{2}(1 - \cos(\pi x)), \qquad \varphi_{\text{four}}(x) = 1 - x^4(-20|x|^3 + 70x^2 - 84|x| + 35).$$

¹²Here we mean ω -almost any initial condition. Though, in practice, it often holds in the Lebesgue sense for almost all initial conditions and hence one can pick \boldsymbol{x}_0 at random from a uniform distribution over Ω .

Algorithm 1 A computational framework for recovering an approximation of the spectral measure ν_g associated with a Koopman operator that is an isometry.

Input: Trajectory data, a filter φ , and an observable $g \in L^2(\Omega, \omega)$.

- 1: Approximate the autocorrelations $a_n = \frac{1}{2\pi} \langle g, \mathcal{K}^n g \rangle$ for $0 \le n \le N$. (The precise value of N and the approach depends on the trajectory data (see Section 3.1).)
- 2: Set $a_{-n} = \overline{a_n}$ for $1 \le n \le N$.

Output: The function $\nu_{g,N}(\theta) = \sum_{n=-N}^{N} \varphi\left(\frac{n}{N}\right) a_n e^{in\theta}$ that can be evaluated for any $\theta \in [-\pi,\pi]_{\text{per}}$.

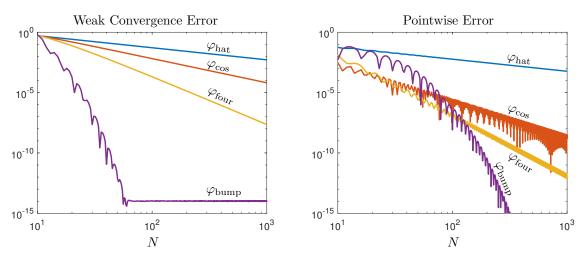


Figure 2: Relative errors between $\nu_{g,N}$ and ν_g for the shift operator computed with filters φ_{hat} (blue), φ_{cos} (red), φ_{four} (yellow), and φ_{bump} (purple). Left: Relative error between $\nu_{g,N}$ to ν_g in the sense of (3.5), illustrating weak convergence in (3.1) for the test function $\phi(\theta) = \cos(5\theta)/(2 + \cos(\theta))$. Right: Relative error between $\nu_{g,N}$ to ρ_g at $\theta = 0$, illustrating pointwise convergence. The errors are calculated using an exact analytical expression for ν_q .

For the recovery of measures, we find that a particularly good choice is

$$\varphi_{\text{bump}}(x) = \exp\left(-\frac{2}{1-|x|}\exp\left(-\frac{c}{x^4}\right)\right), \quad c \approx 0.109550455106347,$$
(3.6)

where the value of c is selected so that $\varphi_{\text{bump}}(1/2) = 1/2$. This filter can lead to arbitrary high orders of convergence with errors between $\nu_{g,N}$ and ν_g that go to zero faster than any polynomial in N^{-1} (see Section 3.4). A further useful property is that $\nu_{g,N}$ localizes any singular behavior of ν_g (see Section 5.1.3).¹³

To demonstrate the application of various filters for the recovery of spectral measures from autocorrelations, we consider the pedagogical dynamical system given by the shift operator. The observed orders of convergence of Algorithm 1 are predicted by our theory (see Section 3.3).

Example 3.1 (Shift operator). Consider the shift operator with state-space $\Omega = \mathbb{Z}$ (and counting measure ω) given by

$$x_{n+1} = F(x_n), \qquad F(x) = x+1.$$

We seek to compute the spectral measure ν_g with respect to $g \in L^2(\mathbb{Z}, \omega) = \ell^2(\mathbb{Z})$, where $\ell^2(\mathbb{Z})$ is the space of square summable doubly infinite vectors. This example is a building block of many dynamical systems, such as Bernoulli shifts, with so-called Lebesgue spectrum [5, Chapter 2]. We consider the observable $g(k) = C \sin(k)/k$, where $C \approx 0.564189583547756$ is a normalization constant so that ||g|| = 1. For this example, ν_g is absolutely continuous but ρ_g has discontinuities at $\theta = \pm 1$. Fig. 2 shows the weak convergence (left) and pointwise convergence (right) for various filters.

3.3 High-order kernels for spectral measure recovery

To develop convergence theory for Algorithm 1, we view filtering in the broader context of convolution with kernels. This provides a unified framework with Section 5 and simplifies the arguments when analyzing the recovery of measures (that may be highly singular), as opposed to the recovery of functions.

 $^{^{13}}$ This because the kernel associated with φ_{bump} (see Proposition 3.1) is highly localized due to the smoothness of φ_{bump} .

Instead of viewing $\nu_{g,N}$ as constructed by "windowing" the Fourier series of ν_g in (3.4) by a filter, we form an approximation to ν_g by convolution. That is, we define

$$\nu_g^{\epsilon}(\theta_0) = \int_{[-\pi,\pi]_{\text{per}}} K_{\epsilon}(\theta_0 - \theta) d\nu_g(\theta),$$

where K_{ϵ} are a family of integrable functions $\{K_{\epsilon} : 0 < \epsilon \leq 1\}$ satisfying certain properties (see Definition 3.1) so that ν_g^{ϵ} converges to ν_g in some sense. It is easy to verify that $\nu_g^{\epsilon} = \nu_{g,N}$ when $K_{\epsilon}(\theta) = \frac{1}{2\pi} \sum_{n=-N}^{N} \varphi\left(\frac{n}{N}\right) e^{in\theta}$ and $N = \lfloor \epsilon^{-1} \rfloor$, say. The most famous example of K_{ϵ} is the Poisson kernel for the unit disc given by [47, p.16]

$$K_{\epsilon}(\theta) = \frac{1}{2\pi} \frac{(1+\epsilon)^2 - 1}{1 + (1+\epsilon)^2 - 2(1+\epsilon)\cos(\theta)},$$
(3.7)

in polar coordinates with $r = (1 + \epsilon)^{-1}$. The Poisson kernel is a first-order kernel because, up to a logarithmic factor, it leads to a first-order algebraic rate of convergence of ν_g^{ϵ} to ν_g . We now give the following general definition of an *m*th order kernel, and justify their name by showing that they lead to an *m*th order rate of convergence of ν_g^{ϵ} to ν_g in a weak and pointwise sense (see Section 3.4).

Definition 3.1 (*mth* order periodic kernel). Let $\{K_{\epsilon} : 0 < \epsilon \leq 1\}$ be a family of integrable functions on the periodic interval $[-\pi, \pi]_{per}$. We say that $\{K_{\epsilon}\}$ is an *mth* order kernel for $[-\pi, \pi]_{per}$ if

- (i) (Normalized) $\int_{[-\pi,\pi]_{\text{per}}} K_{\epsilon}(\theta) d\theta = 1.$
- (ii) (Approximately vanishing moments) There exists a constant C_K such that¹⁴

$$\left| \int_{[-\pi,\pi]_{\text{per}}} \theta^n K_{\epsilon}(\theta) \, d\theta \right| \le C_K \epsilon^m \log(\epsilon^{-1}), \quad \text{for any integer } 1 \le n \le m-1.$$
(3.8)

(iii) (Decay away from 0) For any $\theta \in [-\pi, \pi]$ and $0 < \epsilon \leq 1$,

$$|K_{\epsilon}(\theta)| \le \frac{C_K \epsilon^m}{(\epsilon + |\theta|)^{m+1}}.$$
(3.9)

The conditions in Definition 3.1 are mostly technical assumptions that allow one to prove appropriate convergence rates of ν_g^{ϵ} to ν_g . For pointwise convergence, property (iii) is required to apply a local cut-off argument away from singular parts of the measure. Properties (i) and (ii) are used to show that terms vanish in a local Taylor series expansion of the Radon–Nikodym derivative, and the remainder is bounded by (iii). For weak convergence, we apply similar arguments to the test function by Fubini's theorem.

The properties of an mth order kernel can be translated to properties of a filter.

Proposition 3.1. Let $m \in \mathbb{N}$ and suppose that φ is an even continuous function that is compactly supported on [-1,1] such that (a) $\varphi \in \mathcal{C}^{m-1}([-1,1])$, (b) $\varphi(0) = 1$ and $\varphi^{(n)}(0) = 0$ for any integer $1 \leq n \leq m-1$, (c) $\varphi^{(n)}(1) = 0$ for any integer $0 \leq n \leq m-1$, and (d) $\varphi|_{[0,1]} \in \mathcal{C}^{m+1}([0,1])$. Then,

$$K_{\epsilon}(\theta) = \frac{1}{2\pi} \sum_{n=-N}^{N} \varphi\left(\frac{n}{N}\right) e^{in\theta}, \qquad N = \lfloor \epsilon^{-1} \rfloor$$
(3.10)

is an mth order kernel for $[-\pi, \pi]_{per}$.

Proof. We need to verify that K_{ϵ} in (3.10) satisfies the three properties in Definition 3.1. It is easy to see that K_{ϵ} is normalized by integrating (3.10) term-by-term and noting that $\varphi(0) = 1$.

For property (iii), we define $\Phi(k) = \int_{-1}^{1} \varphi(x) e^{ikx} dx$ and note that by the Poisson summation formula we have $K_{\epsilon}(\theta) = \frac{N}{2\pi} \sum_{j=-\infty}^{\infty} \Phi(N(\theta + 2\pi j))$. Using the fact that φ is an even function, we have $\Phi(k) = 2 \int_{0}^{1} \varphi(x) \cos(kx) dx$ and since φ satisfies (b), (c) and (d), we find that for $k \neq 0$

$$|\Phi(k)| = \frac{2}{k^m} \begin{cases} \left| \int_0^1 \varphi^m(x) \cos(kx) \, dx \right|, & \text{if } m \text{ is even,} \\ \left| \int_0^1 \varphi^m(x) \sin(kx) \, dx \right|, & \text{if } m \text{ is odd.} \end{cases}$$

¹⁴One may wonder if insisting on exactly vanishing moments or removing the logarithmic term improves convergence rates as $\epsilon \downarrow 0$. This is not the case - see the discussion in Section 3.4.

Finally, one can use property (d) to perform integration-by-parts (now with possibly non-vanishing endpoint conditions) to deduce that $|\Phi(k)| \leq (1+|k|)^{-(m+1)}$. Therefore, we find that

$$|K_{\epsilon}(\theta)| \lesssim \sum_{j=-\infty}^{\infty} \frac{N}{(1+|N(\theta+2\pi j)|)^{m+1}} \lesssim \frac{N}{(1+N|\theta|)^{m+1}}$$

This bound implies the decay condition in (3.9).

For property (ii), note that for any $N \ge |n|$, we have the following analytical expression:

$$\int_{[-\pi,\pi]_{\text{per}}} K_{\epsilon}(-\theta) e^{in\theta} \, d\theta - 1 = \varphi\left(\frac{n}{N}\right) - \varphi(0), \qquad N = \lfloor \epsilon^{-1} \rfloor.$$

By using Taylor's theorem and $\varphi^{(j)}(0) = 0$, we have

$$\left| \int_{[-\pi,\pi]_{\text{per}}} K_{\epsilon}(-\theta) e^{in\theta} \, d\theta - 1 \right| \leq \frac{n^m \|\varphi\|_{[0,1]}^{(m)}\|_{L^{\infty}}}{m! N^m} = \mathcal{O}\left(\epsilon^m\right) \quad \text{as } \epsilon \to 0.$$

The result now follows from Lemma A.1.

Therefore, it can be verified that: φ_{hat} , φ_{cos} , and φ_{four} induce first-order, second-order and fourthorder kernels in (3.10), respectively. Similarly, φ_{bump} induces a kernel that is *m*th order for any $m \in \mathbb{N}$. For example, up to a logarithmic factor, the rate of convergence between ν_g^{ϵ} (resp. $\nu_{g,N}$) and ν_g for φ_{four} is $\mathcal{O}(\epsilon^4)$ as $\epsilon \to 0$ (resp. $\mathcal{O}(N^{-4})$ as $N \to \infty$) in a weak and pointwise sense (see Section 3.4).

Readers who are experts on filters may be surprised by condition (d) in Proposition 3.1. This additional condition, which holds for all common choices of filters, is theoretically needed to obtain the optimal convergence rates between ν_g^{ϵ} and ν_g . It means that our convergence theory is one algebraic order better than the convergence theorems derived in the literature [37, Theorem 3.3].

3.4 Convergence results

We now provide convergence theorems for the recovery of the spectral measure of \mathcal{K} . A reader concerned with only the practical aspects of our algorithms can safely skip over this section while appreciating that the convergence guarantees are rigorous.

3.4.1 Pointwise convergence

For a point $\theta_0 \in [-\pi, \pi]$, the value of the approximate spectral measure $\nu_g^{\epsilon}(\theta_0)$ converges to the Radon– Nikodym derivative, $\rho_g(\theta_0)$ provided that ν_g is absolutely continuous in an interval containing θ_0 (without this separation condition it still converges for almost every θ_0). The precise rate of convergence depends on the smoothness of ρ_g in a small interval I containing θ_0 . In particular, we write $\rho_g \in C^{n,\alpha}(I)$ if ρ_g is *n*-times continuously differentiable on I and the *n*th derivative is Hölder continuous with parameter $0 \le \alpha < 1$. For $h_1 \in C^{0,\alpha}(I)$ and $h_2 \in C^{k,\alpha}(I)$ we define the seminorm and norm, respectively, as

$$|h_1|_{\mathcal{C}^{0,\alpha}(I)} = \sup_{x \neq y \in I} \frac{|h_1(x) - h_1(y)|}{|x - y|^{\alpha}}, \quad \|h_2\|_{\mathcal{C}^{k,\alpha}(I)} = |h_2^{(k)}|_{\mathcal{C}^{0,\alpha}(I)} + \max_{0 \leq j \leq k} \|h_2^{(j)}\|_{\infty,I}.$$

We state the following pointwise convergence theorem for general complex-valued measures ν as we apply it to measures corresponding to test functions to prove Theorem 3.2. The choice $\nu = \nu_g$ with $\|\nu_g\| = 1$ in Theorem 3.1 gives pointwise convergence of spectral measures.

Theorem 3.1 (Pointwise convergence). Let $\{K_{\epsilon}\}$ be an mth order kernel for $[-\pi, \pi]_{per}$ and let ν be a complex-valued measure on $[-\pi, \pi]_{per}$ with finite total variation $\|\nu\|$. Suppose that for some $\theta_0 \in [-\pi, \pi]$ and $\eta \in (0, \pi)$, ν is absolutely continuous on $I = (\theta_0 - \eta, \theta_0 + \eta)$ with Radon–Nikodym derivative $\rho \in C^{n,\alpha}(I)$ ($\alpha \in [0,1)$). Then the following hold for any $0 \le \epsilon < 1$:

(i) If
$$n + \alpha < m$$
, then

$$\left|\rho(\theta_0) - \int_{[-\pi,\pi]_{\text{per}}} K_{\epsilon}(\theta_0 - \theta) \, d\nu(\theta) \right| \lesssim C_K \big(\|\nu\| + \|\rho\|_{\mathcal{C}^{n,\alpha}(I)} \big) \bigg(\epsilon^{n+\alpha} + \frac{\epsilon^m}{(\epsilon+\eta)^{m+1}} \bigg) \big(1 + \eta^{-n-\alpha}\big).$$

$$(3.11)$$

(ii) If $n + \alpha \ge m$, then

$$\left| \rho(\theta_0) - \int_{[-\pi,\pi]_{\text{per}}} K_{\epsilon}(\theta_0 - \theta) \, d\nu(\theta) \right| \lesssim C_K \big(\|\nu\| + \|\rho\|_{\mathcal{C}^m(I)} \big) \bigg(\epsilon^m \log(\epsilon^{-1}) + \frac{\epsilon^m}{(\epsilon + \eta)^{m+1}} \bigg) \big(1 + \eta^{-m} \big).$$

$$(3.12)$$

Here, ' \leq ' means that the inequality holds up to a constant that only depends on $n + \alpha$ and m.

Proof. By periodicity, we can assume without loss of generality that $\theta_0 = 0$. First, we decompose ρ into two parts $\rho = \rho_1 + \rho_2$, where $\rho_1 \in C^{n,\alpha}(I)$ is compactly supported on I and ρ_2 vanishes on $(-\eta/2, +\eta/2)$. Using (3.9), we have

$$\left|\rho(0) - \int_{[-\pi,\pi]_{\text{per}}} K_{\epsilon}(-\theta) d\nu(\theta)\right| \leq \left|\rho_1(0) - \int_{[-\pi,\pi]_{\text{per}}} K_{\epsilon}(-\theta)\rho_1(\theta) d\theta\right| + \int_{|\theta| > \eta/2} \frac{C_K \epsilon^m d|\nu^r|(\theta)}{(\epsilon + \eta/2)^{m+1}}, \quad (3.13)$$

where $d\nu^{\mathbf{r}}(\theta) = d\nu(\theta) - \rho_1(\theta) d\theta$. The second term on the right-hand side of (3.13) is bounded by $\hat{C}_1 C_K(\|\nu\| + \|\rho_1\|_{L^{\infty}(I)}) \epsilon^m (\epsilon + \eta)^{-(m+1)}$ for some constant \hat{C}_1 independent of all parameters. To bound the first term, we expand ρ_1 using Taylor's theorem:

$$\rho_1(\theta) = \sum_{j=0}^{k-1} \frac{\rho_1^{(j)}(0)}{j!} \theta^j + \frac{\rho_1^{(k)}(\xi_\theta)}{k!} \theta^k, \qquad k = \min(n, m), \tag{3.14}$$

where $|\xi_{\theta}| \leq |\theta|$. We now consider the two cases of the theorem separately.

Case (i): $\mathbf{n} + \alpha < \mathbf{m}$. In this case, k = n and we can select ρ_1 so that,

$$\|\rho_1\|_{\mathcal{C}^{n,\alpha}(I)} \le C(n,\alpha) \|\rho\|_{\mathcal{C}^{n,\alpha}(I)} \left(1 + \eta^{-n-\alpha}\right), \quad \|\rho_1\|_{L^{\infty}(I)} \le C(n,\alpha) \|\rho\|_{\mathcal{C}^{n,\alpha}(I)}$$
(3.15)

for some universal constant $C(n, \alpha)$ that only depends on n and α . Existence of such a decomposition follows from standard arguments with cut-off functions. Using (3.14), part (ii) of Definition 3.1 and the first bound of (3.15), we obtain

$$\left| \rho_{1}(0) - \int_{[-\pi,\pi]_{\text{per}}} K_{\epsilon}(-\theta) \rho_{1}(\theta) \, d\theta \right| \leq \hat{C}_{2} C_{K} \|\rho\|_{\mathcal{C}^{n,\alpha}(I)} \epsilon^{m} \log(\epsilon^{-1}) \left(1 + \eta^{-n-\alpha}\right) \\
+ \left| \int_{[-\pi,\pi]_{\text{per}}} K_{\epsilon}(-\theta) \frac{\rho_{1}^{(n)}(\xi_{\theta}) - \rho_{1}^{(n)}(0)}{n!} \theta^{n} \, d\theta \right|,$$
(3.16)

for some constant \hat{C}_2 independent of ϵ , η and ν (or ρ, ρ_1, ρ_2). Note that we have added the factor of $\rho_1^{(n)}(0)$ into the integrand by a second application of part (ii) of Definition 3.1 and the fact that n < m. The Hölder continuity of $\rho_1^{(n)}$ implies that $|\rho_1^{(n)}(\xi_{\theta}) - \rho_1^{(n)}(0)| \leq C(n, \alpha) \|\rho\|_{\mathcal{C}^{n,\alpha}(I)} (1 + \eta^{-n-\alpha}) \theta^{\alpha}$. Using this bound in the integrand on the right-hand side of (3.16) and (3.9), we obtain

$$\left|\rho_1(0) - \int_{[-\pi,\pi]_{\text{per}}} K_{\epsilon}(-\theta)\rho_1(\theta) \, d\theta\right| \leq \hat{C}_3 C_K \|\rho\|_{\mathcal{C}^{n,\alpha}(I)} \left(\epsilon^m \log(\epsilon^{-1}) + \epsilon^{n+\alpha} \int_0^{\pi/\epsilon} \frac{\tau^{n+\alpha} d\tau}{(1+\tau)^{m+1}}\right) \left(1 + \eta^{-n-\alpha}\right),$$

for some constant \hat{C}_3 independent of ϵ , η and ν (or ρ, ρ_1, ρ_2). Since $m > n + \alpha$, the integral in brackets converges as $\epsilon \downarrow 0$ and the bound in (3.11) now follows.

Case (ii): $\mathbf{n} + \alpha \geq \mathbf{m}$. In this case, k = m and we can select ρ_1 such that

$$\|\rho_1\|_{\mathcal{C}^m(I)} \le C(m) \|\rho\|_{\mathcal{C}^m(I)} (1+\eta^{-m}),$$

for some universal constant C(m) that only depends on m. Again, existence of such a decomposition follows from standard arguments with cut-off functions. Using (3.14) and applying (3.8) to the powers θ_j for j < m and (3.9) to the θ^m term, we obtain

$$\left|\rho_1(0) - \int_{[-\pi,\pi]_{\text{per}}} K_{\epsilon}(-\theta)\rho_1(\theta) \, d\theta\right| \leq \hat{C}_2 C_K \|\rho\|_{\mathcal{C}^m(I)} \left(\epsilon^m \log(\epsilon^{-1}) + \epsilon^m \int_0^{\pi/\epsilon} \frac{\tau^m d\tau}{(1+\tau)^{m+1}}\right) \left(1+\eta^{-m}\right),$$

for some constant \hat{C}_2 independent of ϵ , η and ν (or ρ, ρ_1, ρ_2). The bound in (3.12) now follows.

The logarithmic term in (3.12) is due to the integral $\int_0^{\pi/\epsilon} \frac{\tau^m d\tau}{(1+\tau)^{m+1}}$ and cannot, in general, be removed even with exactly vanishing moments replacing (3.8).

3.4.2 Weak convergence

We now turn to proving weak convergence in the sense of (3.1). Using Theorem 3.1 and a duality argument, we can also provide rates of convergence for (3.1).

Theorem 3.2 (Weak convergence). Let $\{K_{\epsilon}\}$ be an *m*th order kernel for $[-\pi, \pi]_{\text{per}}, \phi \in \mathcal{C}^{n,\alpha}([-\pi, \pi]_{\text{per}})$, and let ν_g be a spectral measure on the periodic interval $[-\pi, \pi]_{\text{per}}$. Then

$$\left| \int_{[-\pi,\pi]_{\text{per}}} \phi(\theta) \nu_g^{\epsilon}(\theta) \, d\theta - \int_{[-\pi,\pi]_{\text{per}}} \phi(\theta) \, d\nu_g(\theta) \right| \lesssim C_K \|\phi\|_{\mathcal{C}^{n,\alpha}([-\pi,\pi]_{\text{per}})} \left(\epsilon^{n+\alpha} + \epsilon^m \log(\epsilon^{-1}) \right), \quad (3.17)$$

where ' \lesssim ' means that the inequality holds up to a constant that only depends on $n + \alpha$ and m.

Proof. Let $\tilde{K}_{\epsilon}(\theta) = K_{\epsilon}(-\theta)$, then it is easily seen that $\{\tilde{K}_{\epsilon}\}$ is an *m*th order kernel for $[-\pi, \pi]_{per}$. Fubini's theorem allows us to exchange order of integration to see that

$$\int_{[-\pi,\pi]_{\mathrm{Per}}} \phi(\theta) \nu_g^{\epsilon}(\theta) \, d\theta = \int_{[-\pi,\pi]_{\mathrm{Per}}} \phi(\theta) [K_{\epsilon} * \nu_g](\theta) \, d\theta = \int_{[-\pi,\pi]_{\mathrm{Per}}} [\tilde{K}_{\epsilon} * \phi](\theta) \, d\nu_g(\theta)$$

We can now apply Theorem 3.1 to the absolutely continuous measure with Radon–Nikodym derivative ϕ and the kernel \tilde{K}_{ϵ} (e.g., with $\eta = \pi/2$) to see that

$$\left| [\tilde{K}_{\epsilon} * \phi](\theta) - \phi(\theta) \right| \le C_1 C_K \|\phi\|_{\mathcal{C}^{n,\alpha}([-\pi,\pi]_{\mathrm{per}})} \left(\epsilon^{n+\alpha} + \epsilon^m \log(\epsilon^{-1}) \right),$$

for some constant C_1 depending on n, α and m. Since ν_q is a probability measure, (3.17) follows.

It is worth noting that the high-order convergence in Theorem 3.2 does not require any regularity assumptions on ν_g . Moreover, though not covered by the theorem, for any *m*th order kernel and continuous periodic function ϕ , weak convergence still holds.

3.4.3 Recovery of the atomic parts of the spectral measure

Finally, we consider the recovery of atomic parts of spectral measures or, equivalently, $\sigma_{\rm p}(\mathcal{K})$ - the set of eigenvalues of \mathcal{K} (see (2.4)). This convergence is achieved by *rescaling* the smoothed approximation $K_{\epsilon} * \nu_g$. The following theorem means that Algorithm 1 convergences to both the eigenvalues of \mathcal{K} and the continuous part of the spectrum of \mathcal{K} .

Theorem 3.3 (Recovery of atoms). Let $\{K_{\epsilon}\}$ be an *m*th order kernel for $[-\pi,\pi]_{\text{per}}$ that satisfies $\limsup_{\epsilon\downarrow 0} \frac{\epsilon^{-1}}{|K_{\epsilon}(0)|} < \infty$, and let ν_g be a spectral measure on $[-\pi,\pi]_{\text{per}}$. Then, for any $\theta_0 \in [-\pi,\pi]_{\text{per}}$, we have

$$\nu_g(\{\theta_0\}) = \lim_{\epsilon \downarrow 0} \frac{1}{K_\epsilon(0)} [K_\epsilon * \nu_g](\theta_0).$$
(3.18)

Proof. By periodicity, we may assume without loss of generality that $\theta_0 = 0$. Let $\nu'_g = \nu_g - \nu_g(\{0\})\delta_0$, then

$$\frac{1}{K_{\epsilon}(0)}[K_{\epsilon} * \nu_g](0) = \nu_g(\{0\}) + \frac{1}{K_{\epsilon}(0)}[K_{\epsilon} * \nu'_g](0).$$
(3.19)

Consider the function $K_{\epsilon}(-\theta)/K_{\epsilon}(0)$, which is uniformly bounded for sufficiently small ϵ using (3.9) and the assumption $\limsup_{\epsilon \downarrow 0} \frac{\epsilon^{-1}}{|K_{\epsilon}(0)|} < \infty$. Since $\lim_{\epsilon \downarrow 0} K_{\epsilon}(-\theta)/K_{\epsilon}(0) = 0$ for any $\theta \neq 0$ and $\nu'_{g}(\{0\}) = 0$,

$$\lim_{\epsilon \downarrow 0} \frac{1}{K_{\epsilon}(0)} [K_{\epsilon} * \nu'_g](0) = \lim_{\epsilon \downarrow 0} \int_{[-\pi,\pi]_{\text{per}}} \frac{K_{\epsilon}(-\theta)}{K_{\epsilon}(0)} d\nu'_g = 0,$$

where we used the dominated convergence theorem. Using (3.19), the theorem now follows.

The condition that $\limsup_{\epsilon \downarrow 0} \frac{\epsilon^{-1}}{|K_{\epsilon}(0)|} < \infty$ is a technical condition that is satisfied by all the kernels constructed in this paper. A condition like this is required to recover the atomic part of ν_g as it says that K_{ϵ} must become localized around 0 sufficiently quickly as $\epsilon \to 0$.

3.5 Numerical examples

We now consider two numerical examples of Algorithm 1 and the convergence theory in Section 3.4.

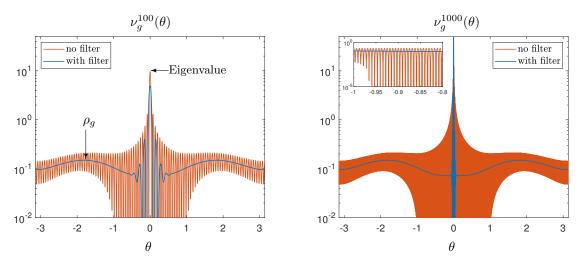


Figure 3: Computed approximate spectral measures with respect to the function g in (3.20) using Algorithm 1 with the filter in (3.6) for the tent map. These are computed with (blue) and without (red) the filter in (3.6) for discretization sizes N = 100 (left) and N = 1000 (right). The function $\nu_{g,N}$ is highly oscillatory if no filter is used (see zoomed in subplot).

3.5.1 Tent map

The tent map with parameter 2 is the function $F : [0,1] \to [0,1]$ given by $F(x) = 2\min\{x, 1-x\}$. It generates a chaotic system with discrete and continuous spectra. We consider $\Omega = [0,1]$ with the usual Lebesgue measure. The corresponding Koopman operator \mathcal{K} is an isometry, but it is not unitary since the function $\mathcal{K}g$ is symmetric about x = 1/2 for any function g, and hence \mathcal{K} is not onto. Furthermore, the decomposition in (2.4) reduces to an atomic part at $\theta = 0$ of size $(\int_0^1 g(x)dx)^2$ and an absolutely continuous part. The tent map thus demonstrates that our algorithm deals with mixed spectral types without a priori knowledge of the eigenvalues of \mathcal{K} .

To compute the inner-products $\langle g, \mathcal{K}^n g \rangle$ for Algorithm 1, we sample the observable g on an equally spaced dyadic grid with equal weights.¹⁵ As an example, consider the arbitrary discontinuous function

$$g(\theta) = C|\theta - 1/3| + C\sin(20\theta) + \begin{cases} C, & \theta > 0.78, \\ 0, & \theta \le 0.78, \end{cases}$$
(3.20)

where $C \approx 1.035030525813683$ is a normalization constant. Applying Algorithm 1, we found convergence to the Radon–Nikodym derivative away from the singular part of the measure (the atom at zero) behaved as predicted by Theorem 3.1. To see the importance of the filter, we have plotted the reconstruction from the Fourier coefficients both with and without the filter (3.6) in Fig. 3. As N increases, we see that the filter localizes the severe oscillations in the vicinity of the origin and we gain convergence to the Radon–Nikodym derivative away from the eigenvalue at 0. This is not the case without the filter, where severe oscillations pollute the entire interval. Using the filter in (3.6), the atomic part approximated via Theorem 3.3 was correct to 4.4×10^{-4} for N = 1000 and converges in the limit $N \to \infty$, whereas convergence via (3.18) does not hold without the filter.

Finally, we consider the sample complexity M_1M_2 needed to recover the Fourier coefficients of the measures. We consider the maximum absolute error of the computed $\hat{\nu}_g(n)$ for $|n| \leq 10$ for our quadrature based method and the ergodic sampling method from (3.3). For the ergodic method, $M_1 = 1$ and hence the sample complexity is the length of the trajectory used. However, for this example, the naive application of (3.3) for the ergodic method is severely unstable. Due to the binary nature of the tent map, each application of F loses a single bit of precision. Using floating-point arithmetic means that trajectories eventually stagnate at the fixed point 0. This error is not a random numerical error but a structured one. A good solution is to perturb each evaluation of F by a small random amount. The instability is not present for tent map parameters that avoid exact binary representations. Fig. 4 shows the results for a range of different g. The ergodic method converges like $\mathcal{O}(M_2^{-1/2})$ as $M_2 \to \infty$ and the quadrature based method converges with a faster rate in M_1 .

¹⁵While this quadrature rule may seem suboptimal, it is selected due to the dyadic structure of the tent map and to avoid issues when computing the integrals $\langle g, \mathcal{K}^n g \rangle$ for large *n* due to chaotic nature of *F*.

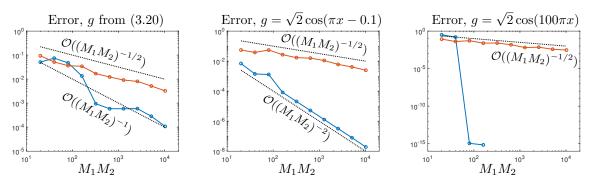


Figure 4: Maximum absolute error in computing $\hat{\nu}_g(n)$ for $-10 \le n \le 10$ with a sample size of M_1M_2 for quadrature (blue) and stabilized ergodic (red). Each g is normalized so that ||g|| = 1.

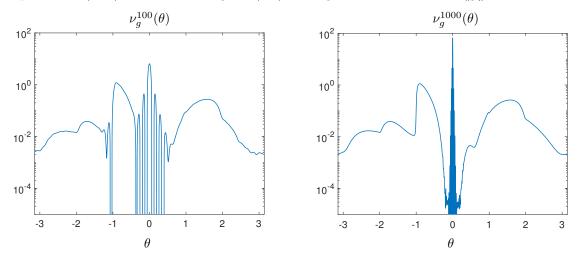


Figure 5: Computed spectral measure using Algorithm 1 with (3.6) for the nonlinear pendulum.

3.5.2 Nonlinear pendulum

The nonlinear pendulum is a non-chaotic Hamiltonian system with continuous spectra and challenging Koopman operator theory. Here, we consider a corresponding discrete-time system by sampling (2.6) with a time-step of $\Delta_t = 1$. We collect M_1 data points on an equispaced tensor product grid corresponding to the periodic trapezoidal quadrature rule in the x_1 direction and a truncated¹⁶ trapezoidal quadrature rule in the x_2 direction. To simulate the collection of trajectory data, we compute trajectories starting at each initial condition using the ode45 command in MATLAB.

We look at the following observable that involves non-trivial dynamics in each coordinate:

$$g(x_1, x_2) = C(1 + i\sin(x_1))(1 - \sqrt{2}x_2)e^{-x_2^2/2}$$

where $C \approx 0.24466788518668$ is a normalization constant. Fig. 5 shows high resolution approximations of the spectral measure corresponding ν_g for N = 100 using $M_1 = 50000$ and N = 1000 using $M_1 = 10^6$. The spectral measure has a continuous component away from $\theta = 0$. Note that the constant function 1 is not in $L^2([0, 2\pi]_{\text{per}} \times \mathbb{R})$ and hence cannot be an eigenfunction. We confirmed this by using Theorem 3.3 for larger N and observing that the peak in Fig. 5 (left) does not grow as fast as $\propto N$. However, there is a singular component of the spectral measure at $\theta = 0$.

There are two challenges associated with Algorithm 1 when N is large. First, M_1 needs to be large enough to adequately approximate $\langle g, \mathcal{K}^n g \rangle$ for $-N \leq n \leq N$, which is observed in Fig. 5 when we move from the left to the right panel. Second, the ode45 command in MATLAB to compute trajectory data is severely limited in the case of chaotic systems, even with tiny time-steps. For chaotic systems (e.g., double pendulum), the first few Fourier coefficients of ν_g can be estimated, but long trajectories can quickly become inaccurate. This problem is inherently associated with chaotic systems and occurs for other methods of collecting trajectory data (including experimental). We overcome this by deriving an algorithm to approximate spectral measures ν_g without needing long trajectories (see Section 5).

¹⁶We select a truncation to $x_2 \in [-L, L]$ so that the g and $\mathcal{K}^n g$ are negligible for $|x_2| > L$.

4 Residual DMD (ResDMD)

In this section, we consider dynamical systems of the form (1.1) that are not necessarily measurepreserving. Therefore, we cannot assume that \mathcal{K} is an isometry. We assume that we have access to a sequence of snapshots, i.e., a trajectory data matrix (see (3.2)) with two columns:

$$B_{\text{data}} = \begin{bmatrix} \boldsymbol{x}_{0}^{(1)} & \boldsymbol{x}_{1}^{(1)} \\ \vdots & \vdots \\ \boldsymbol{x}_{0}^{(M_{1})} & \boldsymbol{x}_{1}^{(M_{1})} \end{bmatrix},$$
(4.1)

where $\boldsymbol{x}_1^{(j)} = F(\boldsymbol{x}_0^{(j)})$ for $1 \leq j \leq M_1$. An $M_1 \times M_2$ trajectory data matrix can be converted to the form of (4.1) by forgetting that the data came from long runs and reshaping the matrix.

Using (4.1) we develop a new algorithm, which we call Residual DMD (ResDMD), that approximates the associated Koopman operator of the dynamics. Our approach allows for Koopman operators \mathcal{K} that have no finite-dimensional invariant subspace. The key difference between ResDMD and other DMD algorithms (such as EDMD) is that we construct Galerkin approximations for not only \mathcal{K} , but also $\mathcal{K}^*\mathcal{K}$. This difference allows us to have rigorous convergence guarantees for ResDMD when recovering spectral information of \mathcal{K} and computing pseudospectra. In particular, we avoid spectral pollution (see Fig. 1).

4.1 Extended DMD (EDMD) and a new matrix for computing residuals

Before discussing our ResDMD approach, we describe EDMD. EDMD constructs a matrix $K_{\text{EDMD}} \in \mathbb{C}^{N_K \times N_K}$ that approximates the action of \mathcal{K} from the snapshot data in (4.1). The original description of EDMD assumes that the initial conditions $\{\boldsymbol{x}_0^{(j)}\}_{j=1}^{M_1} \subset \Omega$ are drawn independently according to ω [110]. Here, we describe EDMD for arbitrary initial states and use $\{\boldsymbol{x}_0^{(j)}\}_{j=1}^{M_1}$ as quadrature nodes.

4.1.1 EDMD viewed as a Galerkin method

Given a dictionary $\{\psi_1, \ldots, \psi_{N_K}\} \subset \mathcal{D}(\mathcal{K})$ of observables, EDMD selects a matrix K_{EDMD} that approximates \mathcal{K} on the subspace $V_{N_K} = \text{span}\{\psi_1, \ldots, \psi_{N_K}\}$, i.e., $[\mathcal{K}\psi_j](\boldsymbol{x}) = \psi_j(F(\boldsymbol{x})) \approx \sum_{i=1}^{N_K} (K_{\text{EDMD}})_{ij}\psi_i(\boldsymbol{x})$ for $1 \leq j \leq N_K$. Define the vector-valued feature map $\Psi(\boldsymbol{x}) = [\psi_1(\boldsymbol{x}) \cdots \psi_{N_K}(\boldsymbol{x})] \in \mathbb{C}^{1 \times N_K}$. Then any $g \in V_{N_K}$ can be written as $g(\boldsymbol{x}) = \sum_{j=1}^{N_K} \psi_j(\boldsymbol{x})g_j = \Psi(\boldsymbol{x})\boldsymbol{g}$ for some vector $\boldsymbol{g} \in \mathbb{C}^{N_K}$. It follows that

$$[\mathcal{K}g](\boldsymbol{x}) = \Psi(F(\boldsymbol{x})) \boldsymbol{g} = \Psi(\boldsymbol{x})(K_{\text{EDMD}} \boldsymbol{g}) + \underbrace{\left(\sum_{j=1}^{N_{K}} \psi_{j}(F(\boldsymbol{x}))g_{j} - \Psi(\boldsymbol{x})(K_{\text{EDMD}} \boldsymbol{g})\right)}_{r(\boldsymbol{g},\boldsymbol{x})}.$$

Typically, V_{N_K} is not an invariant subspace of \mathcal{K} so there is no choice of K_{EDMD} that makes $r(\boldsymbol{g}, \boldsymbol{x})$ zero for all $\boldsymbol{g} \in V_N$ and $\boldsymbol{x} \in \Omega$. Instead, it is natural to select K_{EDMD} as a solution of the following optimization problem:

$$\operatorname{argmin}_{B \in \mathbb{C}^{N_K \times N_K}} \left\{ \int_{\Omega} \max_{\boldsymbol{g} \in \mathbb{C}^{N_K}, \|\boldsymbol{g}\|=1} |r(\boldsymbol{g}, \boldsymbol{x})|^2 \, d\omega(\boldsymbol{x}) = \int_{\Omega} \|\Psi(F(\boldsymbol{x})) - \Psi(\boldsymbol{x})B\|_{\ell^2}^2 \, d\omega(\boldsymbol{x}) \right\}.$$
(4.2)

Here, $\|\cdot\|_{\ell^2}$ denotes the standard Euclidean norm of a vector.

In practice, one cannot directly evaluate the integral in (4.2) and instead we approximate it via a quadrature rule with nodes $\{\boldsymbol{x}_{0}^{(j)}\}_{j=1}^{M_{1}}$ and weights $\{w_{j}\}_{j=1}^{M_{1}}$. The discretized version of (4.2) is therefore the following weighted least-squares problem:

$$\operatorname{argmin}_{B \in \mathbb{C}^{N_K \times N_K}} \sum_{j=1}^{M_1} w_j \left\| \Psi(\boldsymbol{x}_1^{(j)}) - \Psi(\boldsymbol{x}_0^{(j)}) B \right\|_{\ell^2}^2.$$
(4.3)

A solution to (4.3) can be written down explicitly as $K_{\text{EDMD}} = (\Psi_0^* W \Psi_0)^{\dagger} (\Psi_0^* W \Psi_1)$, where ' \dagger ' denotes the pseudoinverse and $W = \text{diag}(w_1, \ldots, w_M)$. Here, Ψ_0 and Ψ_1 are the $M_1 \times N_K$ matrices given by

$$\Psi_0 = \begin{bmatrix} \Psi(\boldsymbol{x}_0^{(1)})^\top & \cdots & \Psi(\boldsymbol{x}_0^{(M_1)})^\top \end{bmatrix}^\top, \quad \Psi_1 = \begin{bmatrix} \Psi(\boldsymbol{x}_1^{(1)})^\top & \cdots & \Psi(\boldsymbol{x}_1^{(M_1)})^\top \end{bmatrix}^\top.$$
(4.4)

By reducing the size of the dictionary if necessary, we may assume without loss of generality that $\Psi_0^* W \Psi_0$ is invertible. In practice, one may also consider regularization through truncated singular value decompositions. Since $\Psi_0^* W \Psi_0 = \sum_{j=1}^{M_1} w_j \Psi(\boldsymbol{x}_0^{(j)})^* \Psi(\boldsymbol{x}_0^{(j)})$ and $\Psi_0^* W \Psi_1 = \sum_{j=1}^{M_1} w_j \Psi(\boldsymbol{x}_0^{(j)})^* \Psi(\boldsymbol{x}_1^{(j)})$, if the quadrature converges (see Section 4.1.3) then

$$\lim_{M_1 \to \infty} [\Psi_0^* W \Psi_0]_{jk} = \langle \psi_k, \psi_j \rangle \quad \text{ and } \quad \lim_{M_1 \to \infty} [\Psi_0^* W \Psi_1]_{jk} = \langle \mathcal{K} \psi_k, \psi_j \rangle,$$

where $\langle \cdot, \cdot \rangle$ is the inner-product associated with $L^2(\Omega, \omega)$. Thus, EDMD can be viewed as a Galerkin method in the large data limit as $M_1 \to \infty$. Let $\mathcal{P}_{V_{N_K}}$ denote the orthogonal projection onto V_{N_K} . In the large data limit, K_{EDMD} approaches a matrix representation of $\mathcal{P}_{V_{N_K}} \mathcal{KP}^*_{V_{N_K}}$ and the EDMD eigenvalues approach the spectrum of $\mathcal{P}_{V_{N_K}} \mathcal{KP}^*_{V_{N_K}}$. Thus, approximating $\sigma(\mathcal{K})$ by the eigenvalues of K_{EDMD} is closely related to the so-called finite section method [15]. Since the finite section method can suffer from spectral pollution (see Section 2.2), spectral pollution is also a concern for EDMD¹⁷ and it is important to have an independent way to measure the accuracy of candidate eigenvalue-eigenvector pairs.

4.1.2 Measuring the accuracy of candidate eigenvalue-eigenvector pairs

Suppose that we have a candidate eigenvalue-eigenvector pair (λ, g) of \mathcal{K} , where $\lambda \in \mathbb{C}$ and $g = \Psi g \in V_{N_K}$. One way to measure the accuracy of (λ, g) is by estimating the squared relative residual, i.e.,

$$\frac{\int_{\Omega} |[\mathcal{K}g](\boldsymbol{x}) - \lambda g(\boldsymbol{x})|^2 \, d\omega(\boldsymbol{x})}{\int_{\Omega} |g(\boldsymbol{x})|^2 \, d\omega(\boldsymbol{x})} = \frac{\langle (\mathcal{K} - \lambda)g, (\mathcal{K} - \lambda)g \rangle}{\langle g, g \rangle}$$

$$= \frac{\sum_{j,k=1}^{N_K} \overline{g_j} g_k \left[\langle \mathcal{K}\psi_k, \mathcal{K}\psi_j \rangle - \lambda \langle \psi_k, \mathcal{K}\psi_j \rangle - \overline{\lambda} \langle \mathcal{K}\psi_k, \psi_j \rangle + |\lambda|^2 \langle \psi_k, \psi_j \rangle \right]}{\sum_{j,k=1}^{N_K} \overline{g_j} g_k \langle \psi_k, \psi_j \rangle}.$$
(4.5)

If \mathcal{K} is a normal operator, then the minimum of (4.5) over all normalized $g \in \mathcal{D}(\mathcal{K})$ is exactly the square distance of λ to the spectrum of \mathcal{K} ; otherwise, for non-normal the residual can still provide a measure of accuracy (see Appendix B). One can also use the residual to bound the distance between g and the eigenspace associated with λ , assuming λ is a point in the discrete spectrum of \mathcal{K} [96, Chapter V].

We approximate the residual in (4.5) by

$$\operatorname{res}(\lambda,g)^{2} = \frac{\sum_{j,k=1}^{N_{K}} \overline{g_{j}} g_{k} \left[(\Psi_{1}^{*}W\Psi_{1})_{jk} - \lambda (\Psi_{1}^{*}W\Psi_{0})_{jk} - \overline{\lambda} (\Psi_{0}^{*}W\Psi_{1})_{jk} + |\lambda|^{2} (\Psi_{0}^{*}W\Psi_{0})_{jk} \right]}{\sum_{j,k=1}^{N_{K}} \overline{g_{j}} g_{k} (\Psi_{0}^{*}W\Psi_{0})_{jk}}.$$
(4.6)

All the terms in this residual can be computed using the snapshot data. Note that, as well as the matrices found in EDMD, (4.6) has the additional matrix $\Psi_1^*W\Psi_1$. Moreover, under certain conditions, we have $\lim_{M_1\to\infty} \operatorname{res}(\lambda,g)^2 = \int_{\Omega} |[\mathcal{K}g](\boldsymbol{x}) - \lambda g(\boldsymbol{x})|^2 d\omega(\boldsymbol{x}) / \int_{\Omega} |g(\boldsymbol{x})|^2 d\omega(\boldsymbol{x})$ for any $g \in V_{N_K}$ (see Section 4.1.3). In particular, we often have $\lim_{M_1\to\infty} |\Psi_1^*W\Psi_1|_{jk} = \langle \mathcal{K}\psi_k, \mathcal{K}\psi_j \rangle$ and then $\Psi_1^*W\Psi_1$ formally corresponds to a Galerkin approximation of $\mathcal{K}^*\mathcal{K}$ as $M_1 \to \infty$. In Appendix B we show that the quantity $\operatorname{res}(\lambda,g)$ can be used to rigorously compute spectra and pseudospectra of \mathcal{K} .

4.1.3 Convergence of matrices in the large data limit

Echoing Section 3.1.1, we focus on three situations when algorithmically-determined snapshot data ensures that

$$\lim_{M_1 \to \infty} [\Psi_0^* W \Psi_0]_{jk} = \langle \psi_k, \psi_j \rangle, \quad \lim_{M_1 \to \infty} [\Psi_0^* W \Psi_1]_{jk} = \langle \mathcal{K} \psi_k, \psi_j \rangle, \quad \lim_{M_1 \to \infty} [\Psi_1^* W \Psi_1]_{jk} = \langle \mathcal{K} \psi_k, \mathcal{K} \psi_j \rangle.$$
(4.7)

For initial conditions at quadrature nodes, if the dictionary functions and F are sufficiently regular, then it is beneficial to select $\{\boldsymbol{x}_{0}^{(j)}\}_{j=1}^{M_{1}}$ as an M_{1} -point quadrature rule with weights $\{w_{j}\}_{j=1}^{M_{1}}$. This can lead to much faster rates of convergence rates in (4.7) (see Section 4.3.2). For example, if Ω is unbounded then we can use quadrature rules such as the trapezoidal rule (see Section 4.3.1) and if Ω is a bounded simple domain then one can use Gaussian quadrature (see Section 4.3.2). When the state-space dimension d

 $^{^{17}}$ It was pointed out in [54] that if \mathcal{K} is bounded and the corresponding eigenvectors of a sequence of eigenvalues do not weakly converge to zero as the discretization size increases, then the EDMD eigenvalues have a convergent subsequence to an element of the spectrum. Unfortunately, verifying that the eigenvectors do not converge to zero is impossible in practice.

Algorithm 2 : ResDMD for computing eigenpairs without spectral pollution.

Input: Snapshot data $\{\boldsymbol{x}_{0}^{(j)}\}_{j=1}^{M_{1}}, \{\boldsymbol{x}_{1}^{(j)}\}_{j=1}^{M_{1}}$ (such that $\boldsymbol{x}_{1}^{(j)} = F(\boldsymbol{x}_{0}^{(j)})$), quadrature weights $\{w_{j}\}_{j=1}^{M_{1}}$, a dictionary of observables $\{\psi_{j}\}_{j=1}^{N_{K}}$ and an accuracy goal $\epsilon > 0$.

- 1: Compute $\Psi_0^*W\Psi_0$, $\Psi_0^*W\Psi_1$, and $\Psi_1^*W\Psi_1$, where Ψ_0 and Ψ_1 are given in (4.4).
- 2: Solve $(\Psi_0^*W\Psi_1)\boldsymbol{g} = \lambda(\Psi_0^*W\Psi_0)\boldsymbol{g}$ for eigenpairs $\{(\lambda_j, g_{(j)} = \Psi\boldsymbol{g}_j)\}.$
- 3: Compute res $(\lambda_j, g_{(j)})$ for all j (see (4.6)) and discard if res $(\lambda_j, g_{(j)}) > \epsilon$.
- **Output:** A collection of accurate eigenpairs $\{(\lambda_j, \boldsymbol{g}_j) : \operatorname{res}(\lambda_j, g_{(j)}) \leq \epsilon\}.$

is moderately large we can use sparse grids (see Section 4.3.3) and a kernelized approach for large d (see Section 6).

If ω is a probability measure and the initial points $\{\boldsymbol{x}_{0}^{(j)}\}_{j=1}^{M_{1}}$ are drawn independently and at random according to ω , the strong law of large numbers shows that $\lim_{M_{1}\to\infty} [\Psi_{0}^{*}W\Psi_{0}]_{jk} = \langle \psi_{k}, \psi_{j} \rangle$ and $\lim_{M_{1}\to\infty} [\Psi_{0}^{*}W\Psi_{1}]_{jk} = \langle \mathcal{K}\psi_{k}, \psi_{j} \rangle$ holds with probability one [94, Section 3.4] provided that ω is not supported on a zero level set that is a linear combination of the dictionary [54, Section 4]. This is with the quadrature weights $w_{j} = 1/M_{1}$ and the convergence is typically at a Monte–Carlo rate of $\mathcal{O}(M_{1}^{-1/2})$. This argument is straightforward to adapt to show the convergence $\lim_{M_{1}\to\infty} [\Psi_{1}^{*}W\Psi_{1}]_{jk} = \langle \mathcal{K}\psi_{k}, \mathcal{K}\psi_{j} \rangle$.

For a single fixed initial condition, if the dynamical system is ergodic, then one can use Birkhoff's Ergodic Theorem to show that $\lim_{M_1\to\infty} [\Psi_0^*W\Psi_0]_{jk} = \langle \psi_k, \psi_j \rangle$ and $\lim_{M_1\to\infty} [\Psi_0^*W\Psi_1]_{jk} = \langle \mathcal{K}\psi_k, \psi_j \rangle$ [54]. One chooses $w_j = 1/M_1$ but the convergence rate is problem dependent [44]. This argument is straightforward to adapt to show the convergence $\lim_{M_1\to\infty} [\Psi_1^*W\Psi_1]_{jk} = \langle \mathcal{K}\psi_k, \mathcal{K}\psi_j \rangle$.

4.2 ResDMD: Avoiding spectral pollution and computing pseudospectra

We now present our first ResDMD algorithm that computes the residual using the snapshot data to avoid spectral pollution. As is usually done, the algorithm assumes that K_{EDMD} is diagonalizable. First, we compute the three matrices $\Psi_0^* W \Psi_0$, $\Psi_0^* W \Psi_1$, and $\Psi_1^* W \Psi_1$, where Ψ_0 and Ψ_1 are given in (4.4). Then, we find the eigenvalues and eigenvectors of K_{EDMD} , i.e., we solve $(\Psi_0^* W \Psi_0)^{\dagger} (\Psi_0^* W \Psi_1) \mathbf{g} = \lambda \mathbf{g}$. One can solve this eigenproblem directly, but it is often numerical more stable to solve the generalized eigenvalue problem $(\Psi_0^* W \Psi_1) \mathbf{g} = \lambda (\Psi_0^* W \Psi_0) \mathbf{g}$. Afterwards, to avoid spectral pollution, we discard computed eigenpairs with a larger relative residual than an accuracy goal of $\epsilon > 0$.

Algorithm 2 summarizes the procedure and is a simple modification of EDMD as the only difference is a clean-up where spurious eigenpairs are discarded based on their residual. This clean-up avoids spectral pollution and removes eigenpairs that are inaccurate due to numerical errors associated with non-normal operators, up to the relative tolerance of ϵ . The following result makes this precise.

Theorem 4.1. Let \mathcal{K} be the associated Koopman operator of (1.1) from which snapshot data is collected. Let Λ_{M_1} denote the eigenvalues in the output of Algorithm 2. Then, assuming (4.7), we have

$$\limsup_{M_1 \to \infty} \max_{\lambda \in \Lambda_{M_1}} \| (\mathcal{K} - \lambda)^{-1} \|^{-1} \le \epsilon.$$

Proof. Seeking a contradiction, assume that $\limsup_{M_1\to\infty} \max_{\lambda\in\Lambda_{M_1}} \|(\mathcal{K}-\lambda)^{-1}\|^{-1} > \epsilon$. Then, there is a subsequence of eigenpairs $(\lambda_k, \boldsymbol{g}_k)$ in the output of Algorithm 2 (with $M_1 = n_k$) such that $\lambda_k \in \Lambda_{n_k}, n_k \to \infty$, and $\|(\mathcal{K}-\lambda_k)^{-1}\|^{-1} > \epsilon + \delta$ for some $\delta > 0$ and all k. Since (4.7) is satisfied and $K_{\text{EDMD}} = (\Psi_0^* W \Psi_0)^{\dagger} (\Psi_0^* W \Psi_1)$ is a sequence of bounded finite matrices (recall that without loss of generality the Gram matrix $\lim_{M_1\to\infty} \Psi_0^* W \Psi_0$ is invertible), the sequence $\lambda_1, \lambda_2, \ldots$, stays bounded. By taking a subsequence if necessary, we may assume that $\lim_{k\to\infty} \lambda_k = \lambda$. We must have that

$$\epsilon + \delta \le \|(\mathcal{K} - \lambda)^{-1}\|^{-1} = \lim_{k \to \infty} \|(\mathcal{K} - \lambda_k)^{-1}\|^{-1} \le \limsup_{k \to \infty} \operatorname{res}(\lambda_k, \boldsymbol{g}_k) \le \epsilon,$$

which is the desired contradiction.

In the large data limit, Theorem 4.1 tells us that ResDMD computes eigenvalues inside the ϵ pseudospectrum of \mathcal{K} and hence, avoids spectral pollution and returns reasonable eigenvalues. Despite this, Algorithm 2 may not approximate the whole ϵ -pseudospectrum of \mathcal{K} even as $M_1 \to \infty$ and $N_K \to \infty$ because the eigenvalues of K_{EDMD} may not approximate the whole spectrum of \mathcal{K} . For example, consider the shift operator of Example 3.1, which is unitary. Suppose our dictionary consists of the functions

Algorithm 3 : ResDMD for estimating ϵ -pseudospectra.

Input: Snapshot data $\{\boldsymbol{x}_{0}^{(j)}\}_{j=1}^{M_{1}}, \{\boldsymbol{x}_{1}^{(j)}\}_{j=1}^{M_{1}}$ (such that $\boldsymbol{x}_{1}^{(j)} = F(\boldsymbol{x}_{0}^{(j)})$), quadrature weights $\{w_{j}\}_{j=1}^{M_{1}}$, a dictionary of observables $\{\psi_{j}\}_{j=1}^{N_{K}}$, an accuracy goal $\epsilon > 0$, and a grid $z_{1}, \ldots, z_{k} \in \mathbb{C}$ (see (B.5)).

- 1: Compute $\Psi_0^*W\Psi_0$, $\Psi_0^*W\Psi_1$, and $\Psi_1^*W\Psi_1$, where Ψ_0 and Ψ_1 are given in (4.4).
- 2: For each z_j , compute $\tau_j = \min_{\boldsymbol{g} \in \mathbb{C}^{N_K}} \operatorname{res}(z_j, \Psi \boldsymbol{g})$ (see (4.6)), which is a generalized SVD problem, and the corresponding singular vectors \boldsymbol{g}_j .

Output: Estimate of the ϵ -pseudospectrum $\{z_j : \tau_j < \epsilon\}$ and approximate eigenfunctions $\{g_j : \tau_j < \epsilon\}$.

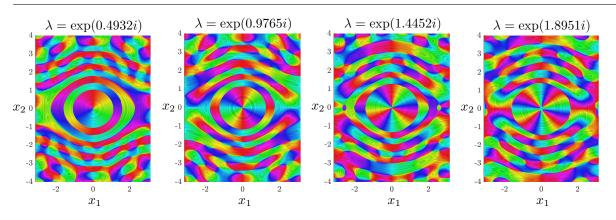


Figure 6: The approximate eigenfunctions of the nonlinear pendulum visualized as phase portraits, where the color illustrates the complex argument of the eigenfunction [108]. We also plot lines of constant modulus as shadowed steps. All of these approximate eigenfunctions have residuals at most $\epsilon = 0.05$ as judged by (4.6), which can be made smaller by increasing N_K .

 $\psi_j(k) = \delta_{k,q(j)}$, where $q : \mathbb{N} \to \mathbb{Z}$ is an enumeration of \mathbb{Z} . Then, in the large data limit, K_{EDMD} corresponds to a finite section of the shift operator and has spectrum $\{0\}$, whereas $\sigma(\mathcal{K}) = \mathbb{T}$. Hence the output of Algorithm 2 is the empty set. This problem is known as *spectral inclusion*.

To overcome this issue, we discuss how to compute spectra and ϵ -pseudospectra in Appendix B. For example, Algorithm 3 computes practical approximations of ϵ -pseudospectra with rigorous convergence guarantees. Assuming (4.7), the output is guaranteed to be inside the ϵ -pseudospectrum of \mathcal{K} . Algorithm 3 also computes observables g with res $(\lambda, g) < \epsilon$, which are known as ϵ -approximate eigenfunctions.

4.3 Numerical examples

We now apply our ResDMD approach to several dynamical systems: (1) Nonlinear pendulum, (2) Gauss iterated map, and (3) Lorenz and extended Lorenz systems.

4.3.1 Nonlinear pendulum revisited

We first return to the nonlinear pendulum from Section 2.2. For the dictionary of observables $\psi_1, \ldots, \psi_{N_K}$, we use a hyperbolic cross approximation with the standard Fourier basis (in $x_1 \in [-\pi, \pi]_{\text{per}}$) and Hermite functions (in $x_2 \in \mathbb{R}$). The hyperbolic cross approximation is an efficient way to represent functions that have bounded mixed derivatives [30, Chapter 3]. We use the trapezoidal quadrature rule discussed in Section 3.5.2 to compute $\Psi_0^* W \Psi_0$, $\Psi_0^* W \Psi_1$, and $\Psi_1^* W \Psi_1$, where Ψ_0 and Ψ_1 are given in (4.4). The pseudospectrum in Fig. 1 (left) is computed using Algorithm 3 with $N_K = 152$ basis functions corresponding to a hyperbolic cross approximation of order 20 and $M_1 = 10^4$ data points. The pseudospectrum in Fig. 1 (right) is computed using Algorithm 3 with $N_K = 964$ basis functions corresponding to a hyperbolic cross approximation of order 100 and $M_1 = 9 \times 10^4$ data points. Note that we can now see which EDMD eigenvalues are reliable. The output of Algorithm 3 lie inside $\sigma_{\epsilon}(\mathcal{K})$ and converges to the set $\sigma_{\epsilon}(\mathcal{K})$ as N_K increases (see Theorem B.1). Using Algorithm 3 and $N_K = 964$, we also compute some approximate eigenfunctions corresponding to $\lambda = \exp(0.4932i), \lambda = \exp(0.9765i), \lambda = \exp(1.4452i)$, and $\lambda = \exp(1.8951i)$ (see Fig. 6). As λ moves further from 1, we typically see increased oscillations in the approximate eigenfunctions.

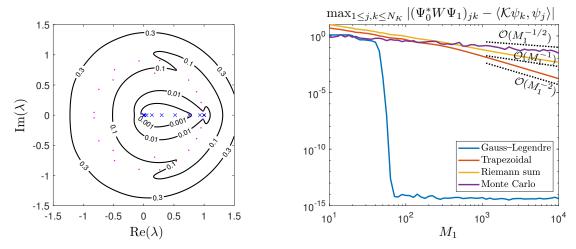


Figure 7: Pseudospectral contours (black lines) of the Koopman operator associated with the Gauss iterated map computed using $N_K = 40$ for $\epsilon = 0.001, 0.01, 0.1$ and 0.3. The EDMD eigenvalues (magenta dots and blue crosses) contain a mix of accurate and spurious eigenvalues. Reliable eigenvalues corresponding to the output of Algorithm 2 with $\epsilon = 0.01$ are shown as blue crosses. Right: Convergence of the Galerkin matrix $\Psi_0^* W \Psi_1$ for different quadrature rules as the number of data points M increases.

4.3.2 Gauss iterated map

The Gauss iterated map is a real-valued function on the real line given by $F(x) = \exp(-\alpha x^2) + \beta$, where α and β are real parameters. It has a bifurcation diagram that resembles a mouse [43, Figure 5.17]. We consider the choice $\alpha = 2$ and $\beta = -1 - \exp(-\alpha)$, and restrict ourselves to the state-space $\Omega = [-1,0]$ with the usual Lebesgue measure. We select a dictionary of Legendre polynomials that are transplanted to the interval [-1,0], i.e., $c_0 P_0(2x+1), \ldots, c_{N_K-1} P_{N_K-1}(2x+1)$ where P_j is the degree jLegendre polynomial on [-1,1] and c_j are such that the dictionary is orthonormal. Fig. 7 (left) shows the pseudospectra computed with $N_K = 40$ using Algorithm 3. We also show the EDMD eigenvalues, several of which are reliable (blue crosses) and correspond to the output of Algorithm 2 with $\epsilon = 0.01$.

Rather than showing the convergence of the eigenvalues and pseudospectra as $N_K \to \infty$, we demonstrate the importance of the initial conditions of the snapshot data as it determines the quadrature rule in Section 4.1. If M_1 is not sufficiently large, or the quadrature rule is chosen poorly, the Galerkin method in Algorithms 2 and 3 is not accurate. To compare initial conditions, we consider the computed matrix $\Psi_0^*W\Psi_1$ for $N_K = 40$ with four choices of quadrature:

- Gauss-Legendre: Select $\boldsymbol{x}_0^{(1)}, \ldots, \boldsymbol{x}_0^{(M_1)}$ as the Gauss-Legendre quadrature nodes transplanted to [-1, 0] and w_1, \ldots, w_{M_1} as the corresponding Gauss-Legendre weights.
- Trapezoidal: Select $\boldsymbol{x}_0^{(j)} = -1 + \frac{j-1}{M_1 1}$ with $w_j = \frac{1}{M_1 1}$ for $1 < j < M_1$ and $w_1 = w_{M_1} = \frac{1}{2(M_1 1)}$.
- Riemann sum: Select $\boldsymbol{x}_0^{(j)} = -1 + \frac{j-1}{M_1-1}$ and $w_j = \frac{1}{M_1-1}$.
- Monte-Carlo: Select $\boldsymbol{x}_0^{(1)}, \ldots, \boldsymbol{x}_0^{(M_1)}$ independently at random from a uniform distribution over [-1, 0] and $w_j = \frac{1}{M_1}$.

The final two rules are the most commonly used in the EDMD/Koopman literature. The trapezoidal rule uses the same data points as the Riemann sum but, crucially, changes the weights at the endpoints.

Fig. 7 (right) shows the accuracy, measured as $\max_{1 \leq j,k \leq N_K} |(\Psi_0^* W \Psi_1)_{jk} - \langle \mathcal{K} \psi_k, \psi_j \rangle|$, of the four quadrature methods. Gauss-Legendre quadrature converges exponentially, trapezoidal at a rate $\mathcal{O}(M_1^{-2})$, Riemann sums at a rate $\mathcal{O}(M_1^{-1})$ and Monte-Carlo at a rate $\mathcal{O}(M_1^{-1/2})$. The benefit of choosing the initial states at quadrature nodes is clear. Even when restricted to equispaced data, choosing the weights wisely can drastically affect convergence. In fact, we never recommend using the Riemann sum as one can immediately get a better convergence rate by just tweaking two weights to employ a trapezoidal rule.

4.3.3 Lorenz and extended Lorenz systems

The Lorenz system [60] is the following system of three ordinary differential equations [81]:

 $\dot{X} = \sigma \left(Y - X \right), \quad \dot{Y} = X \left(\rho - Z \right) - Y, \quad \dot{Z} = XY - \beta Z,$

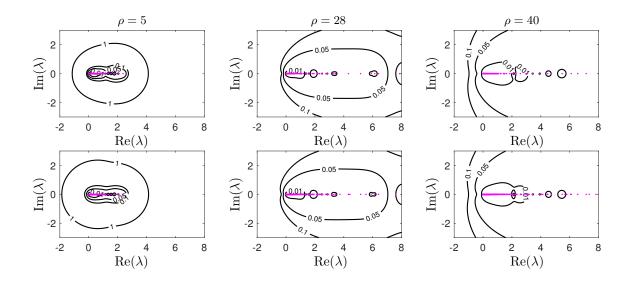


Figure 8: Pseudospectral contours of the Koopman operator associated with the Lorenz system (top row) and extended Lorenz system (bottom row) for $\epsilon = 0.01, 0.05, 0.1$ and 1. Each column corresponds to a choice of ρ . The EDMD eigenvalues are shown as magenta dots.

where the parameters σ , ρ , and β are proportional to the Prandtl number, Rayleigh number, and the physical proportions of the fluid, respectively. The system describes a truncated model of the Rayleigh– Bénard convection. We take $\sigma = 10$, $\beta = 8/3$, and select various ρ , where $\rho = 28$ corresponds to the original system studied by Lorenz. The system is chaotic for $\rho > 24.7$. In addition, we consider the 11-dimensional extension of the Lorenz system [67] to a larger truncation of Rayleigh–Bénard convection.

We consider the Koopman operator corresponding to the time-step $\Delta_t = 0.05$. As a dictionary, we use tensor products of Hermite polynomials on \mathbb{R}^d with a hyperbolic cross ordering. We consider a Gaussian measure ω , for which the dictionary is orthogonal. For quadrature in high dimensions, we apply Smolyak's algorithm with sparse grids [24] and Hermite quadrature. For d = 3 (original Lorenz system), we take $N_K = 300$ (corresponding to a hyperbolic cross of order 2^4) and $M_1 = 46217$. For d = 11 (extended Lorenz system), we take $N_K = 2696$ (corresponding to a hyperbolic cross of order 2^4) and $M_1 = 627199$. We deliberately choose the same order of hyperbolic cross truncation for both cases.

Fig. 8 shows the output of Algorithm 3 for various ρ . As expected, the pseudospectra become larger as ρ increases and the systems become chaotic. The EDMD eigenvalues are shown as magenta dots. As before, some are reliable, whereas others with large residuals correspond to spectral pollution. The pseudospectra for d = 3 and d = 11 are qualitatively similar as the most notable difference are enlarged pseudospectra for $\rho = 5$ and d = 11 near zero. This observation is consistent with previous works [90,91] that showed that the introduction of new nonlinear terms does not necessarily lead to increased chaotic behavior. Table 1 shows the output of Algorithm 2 with $\epsilon = 0.001$. We have only shown eigenvalues greater than one and up to the tenth such eigenvalue. The d = 11 system approximately shares some eigenvalues with the d = 3 system, especially for lower ρ . The increased number of eigenvalues for d = 11below a given threshold is due to the increased number of basis functions used.

5 Computing spectral measures using a ResDMD framework

In Section 3 we developed algorithms that computed the spectral properties of isometries from data collected as long trajectory, i.e., large M_2 . As discussed in Section 3.5.2, this can be difficult for chaotic systems, where long trajectories are unstable to small perturbations in their initial conditions. Moreover, data is not always available in the form of long trajectories. In this section, we develop methods that build on ResDMD to compute spectral measures of Koopman operators for measure-preserving dynamical systems from short trajectory data, i.e., small M_2 . Throughout this section, we assume that \mathcal{K} is an isometry and that we have access to snapshot data, B_{data} , of the form given in (4.1). That is, we have initial conditions $\boldsymbol{x}_0^{(1)}, \ldots, \boldsymbol{x}_0^{(M_1)}$ and $\boldsymbol{x}_1^{(1)}, \ldots, \boldsymbol{x}_1^{(M_1)}$, where $\boldsymbol{x}_1^{(j)} = F(\boldsymbol{x}_0^{(j)})$ for $1 \leq j \leq M_1$. We develop rational kernels that allow us to compute smoothed approximations of spectral measures from the ResDMD matrices $\Psi_0^*W\Psi_0, \Psi_0^*W\Psi_1$, and $\Psi_1^*W\Psi_1$ (see Section 4.1).

$\rho = 5$				$\rho = 28$				$\rho = 40$			
d = 3		d = 11		d = 3		d = 11		d = 3		d = 11	
λ_j	r_{j}	λ_j	r_j	λ_j	r_{j}	λ_j	r_j	λ_j	r_j	λ_j	r_j
1.0108	4.9E-7	1.0108	8.6E-5	1.0423	5.1E-6	1.0346	2.6E-4	1.0689	4.6E-4	1.0046	6.2E-04
1.0217	3.8E-4	1.1550	1.1E-6	1.0712	7.9E-4	1.0423	1.9E-5	1.2214	2.9E-6	1.0868	1.1E-04
1.1550	5.1 E-8	1.3339	1.0E-5	1.0862	6.3E-4	1.0472	4.8E-4	1.4191	9.9E-4	1.2214	1.3E-05
1.1675	7.6E-5	1.3380	5.2E-4	1.3839	7.5 E-5	1.0594	7.7E-5	1.4823	4.9E-4	1.2419	8.3E-07
1.3340	1.3E-6	1.5410	4.0E-4	1.5810	4.4E-7	1.0598	2.0E-6	1.4916	4.8E-4	1.2452	6.7E-04
1.3385	6.9E-4			1.8065	7.4E-8	1.0685	9.8E-4	1.6216	5.2E-5	1.2526	1.2E-04
1.5410	3.1E-4			1.8829	5.8E-4	1.0707	9.4E-4	1.8527	1.7E-7	1.3498	1.7E-04
				2.8561	7.2E-5	1.0862	8.2E-4	2.1170	7.5E-8	1.3541	9.6E-04
				3.2633	2.9E-7	1.1964	2.4E-4	2.5857	3.7E-4	1.4251	1.5E-04
				5.8954	3.1E-4	1.3675	1.3E-6	3.9223	6.2E-5	1.4788	6.9E-04

Table 1: Eigenvalues computed using Algorithm 2 with $\epsilon = 0.001$ along with the computed residuals r_j .

5.1 Generalized Cauchy transform and the Poisson kernel for the unit disc

As in Section 2.1.1, we begin by considering a unitary extension \mathcal{K}' of \mathcal{K} , which is defined on a Hilbert space \mathcal{H}' that is an extension of $L^2(\Omega, \omega)$. Let $z \in \mathbb{C}$ with |z| > 1 and $g \in L^2(\Omega, \omega)$. Since $\|\mathcal{K}\| = 1 < |z|$ for $z \notin \sigma(\mathcal{K})$, we have $(\mathcal{K}' - z)^{-1}g = (\mathcal{K} - z)^{-1}g$ and

$$\langle (\mathcal{K}-z)^{-1}g, \mathcal{K}^*g \rangle = \langle \mathcal{K}'(\mathcal{K}'-z)^{-1}g, g \rangle_{\mathcal{H}'} = \int_{\mathbb{T}} \frac{\lambda}{\lambda-z} \, d\mu_g(\lambda) = \int_{[-\pi,\pi]_{\text{per}}} \frac{e^{i\theta}}{e^{i\theta}-z} \, d\nu_g(\theta), \tag{5.1}$$

where the last equality follows from a change-of-variables. If $z \neq 0$ with |z| < 1, then z may be in $\sigma(\mathcal{K})$ since \mathcal{K} is not necessarily unitary. However, since $|\overline{z}^{-1}| > 1$ we have $\overline{z}^{-1} \notin \sigma(\mathcal{K})$ and hence $(\mathcal{K}' - \overline{z}^{-1})^{-1}g = (\mathcal{K} - \overline{z}^{-1})^{-1}g$. Since ν_g is a real-valued measure, we find that

$$\langle g, (\mathcal{K} - \overline{z}^{-1})^{-1}g \rangle = \langle g, (\mathcal{K}' - \overline{z}^{-1})^{-1}g \rangle_{\mathcal{H}'} = \overline{\int_{[-\pi,\pi]_{\mathrm{per}}} \frac{1}{e^{i\theta} - \overline{z}^{-1}} \, d\nu_g(\theta)} = -z \int_{[-\pi,\pi]_{\mathrm{per}}} \frac{e^{i\theta}}{e^{i\theta} - z} \, d\nu_g(\theta).$$

$$(5.2)$$

The leftmost and rightmost sides of (5.1) and (5.2) are independent of \mathcal{K}' , so we can safely dispense with the extension and have an expression for a generalized Cauchy transform of ν_q , i.e.,

$$C_{\nu_g}(z) = \frac{1}{2\pi} \int_{[-\pi,\pi]_{\text{per}}} \frac{e^{i\theta}}{e^{i\theta} - z} \, d\nu_g(\theta) = \frac{1}{2\pi} \begin{cases} \langle (\mathcal{K} - z)^{-1}g, \mathcal{K}^*g \rangle, & \text{if } |z| > 1, \\ -z^{-1} \langle g, (\mathcal{K} - \overline{z}^{-1})^{-1}g \rangle, & \text{if } z \neq 0 \text{ with } |z| < 1. \end{cases}$$
(5.3)

The importance of (5.3) is that it relates C_{ν_g} to the resolvent operator $(\mathcal{K}-z)^{-1}$ for |z| > 1. In Section 5.3, we show how to compute the resolvent operator from snapshot data for |z| > 1 and since |z| > 1 we can provide convergence results and stability results even when we replace \mathcal{K} by a discretization.

To recover ν_g from C_{ν_g} , a derivation motivated by the Sokhotski–Plemelj formula shows that

$$C_{\nu_g}\left(e^{i\theta_0}(1+\epsilon)^{-1}\right) - C_{\nu_g}\left(e^{i\theta_0}(1+\epsilon)\right) = \int_{\left[-\pi,\pi\right]_{\mathrm{per}}} K_\epsilon(\theta_0-\theta) \, d\nu_g(\theta),\tag{5.4}$$

where K_{ϵ} is the Poisson kernel for the unit disc (see (3.7)). The Poisson kernel for the unit disc is a first-order kernel (see Proposition 5.1). In practice, it is important to develop high-order kernels for at least three reasons: (1) A numerical tradeoff, (2) A stability tradeoff, and (3) For localization of the kernel. We now explain each of these reasons in turn.

5.1.1 The need for high-order kernels I: A numerical tradeoff

Consider the following weighted generalization of the shift operator in Example 3.1. Here $\Omega = \mathbb{N}$ and ω is the counting measure. We consider the dictionary of observables $e_j(k) = \delta_{k,j}$. The corresponding

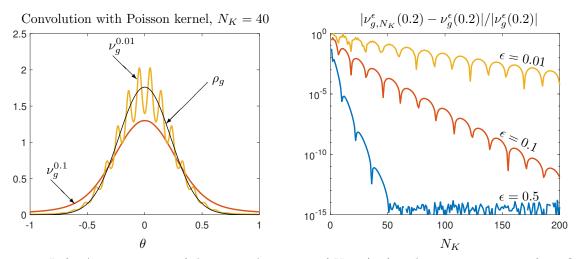


Figure 9: Left: Approximation of the spectral measure of U in (5.5) with respect to $g = e_1$ for a fixed truncation size of $N_K = 40$. The oscillations for $\epsilon = 0.01$ are an artifact caused by the discrete spectrum of the truncation. Right: The relative error in the approximation ν_{g,N_K}^{ϵ} with varying N_K of the smoothed measure $\nu_q^{\epsilon} = [K_{\epsilon} * \nu_g]$ for the Poisson kernel evaluated at $\theta = 0.2$.

Koopman operator acts on $L^2(\Omega, \omega) = \ell^2(\mathbb{N})$ as the infinite banded unitary matrix

$$U = \begin{bmatrix} \overline{\alpha_0} & \overline{\alpha_1}\rho_0 & \rho_1\rho_0 & & \\ \rho_0 & -\overline{\alpha_1}\alpha_0 & -\rho_1\alpha_0 & 0 & & \\ 0 & \overline{\alpha_2}\rho_1 & -\overline{\alpha_2}\alpha_1 & \overline{\alpha_3}\rho_2 & \rho_3\rho_2 & & \\ & \rho_2\rho_1 & -\rho_2\alpha_1 & -\overline{\alpha_3}\alpha_2 & -\rho_3\alpha_2 & \ddots \\ & 0 & \overline{\alpha_4}\rho_3 & -\overline{\alpha_4}\alpha_3 & \ddots \\ & & \ddots & \ddots & \ddots \end{bmatrix}, \quad \alpha_j = (-1)^j 0.95^{(j+1)/2}, \quad \rho_j = \sqrt{1 - |\alpha_j|^2}.$$
(5.5)

The exact dynamics, i.e., the function F in (1.1), can be reconstructed from the matrix coefficients of U and the choice of dictionary. This example is chosen so that we have an analytical form of the Koopman operator. We seek the spectral measure with respect to the first canonical unit vector $g = e_1$, which is a cyclic vector. This operator is the Cantero–Moral–Velázquez (CMV) matrix for the Rogers– Szegő orthogonal polynomials on the unit circle [78]. CMV matrices for measures on the unit circle are analogous to Jacobi matrices for measures on the real line [93].¹⁸ The spectral measure ν_g is absolutely continuous with an analytic Radon–Nikodym derivative given by

$$\rho_g(\theta) = \frac{1}{\sqrt{2\pi \log(0.95^{-1})}} \sum_{m=-\infty}^{\infty} \exp\left(-\frac{(\theta - 2\pi m)^2}{2\log(0.95^{-1})}\right).$$

To compute the resolvent and hence C_{ν_g} , we use finite square truncations of the matrix U (see Section 5.3). Since U is banded, once it is truncated to an $N_K \times N_K$ matrix it costs $\mathcal{O}(N_K)$ operations to compute C_{ν_g} . The dominating computational cost in evaluating $[K_{\epsilon} * \nu_g]$ is solving the shifted linear systems to compute the resolvent $(\mathcal{K} - e^{i\theta_0}(1+\epsilon))^{-1}$. This cost increases as $\epsilon \downarrow 0$ and $e^{i\theta_0}(1+\epsilon)$ approaches the continuous spectrum of \mathcal{K} . This cost increase is due to a larger truncation size of U needed to capture the function $(\mathcal{K} - e^{i\theta_0}(1+\epsilon))^{-1}g$ because it becomes more oscillatory.

Fig. 9 (left) shows the approximations $[K_{\epsilon} * \nu_g]$ for the Poisson kernel and $\epsilon = 0.1, 0.01$ using $N_K = 40$ basis functions for the operator U in (5.5). The exact Radon–Nikodym derivative is also shown. Whilst the computation for $\epsilon = 0.1$ is an accurate approximation of $[K_{\epsilon} * \nu_g]$, we must decrease ϵ to approximate ρ_g . However, decreasing ϵ to 0.01 introduces oscillatory artifacts. This is because one ends up approximating the (necessarily atomic) spectral measure of the truncation of the operator as opposed to the infinite-dimensional operator itself. To avoid this, we must select N_K adaptively for a given ϵ (see Section 5.3). Fig. 9 (right) shows the relative error of approximating $[K_{\epsilon} * \nu_g](0.2)$ for a truncation size N_K and varying ϵ . A smaller ϵ leads to slower convergence as the truncation size increases.

¹⁸One applies Gram–Schmidt to $\{1, z, z^{-1}, z^2, z^2, \ldots\}$, which leads to a pentadiagonal matrix.

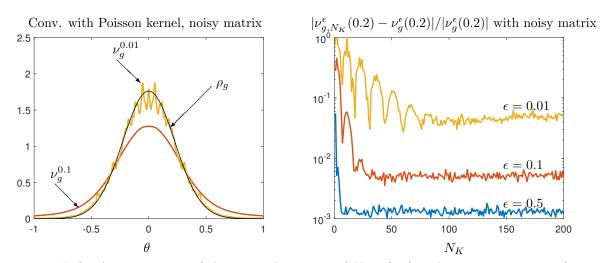


Figure 10: Left: Approximation of the spectral measure of U in (5.5) with respect to $g = e_1$ for an adaptive choice of N_K but with truncation matrix perturbed by normal random variables of mean 0 and standard deviation $\delta = 0.001$. The oscillations for $\epsilon = 0.01$ are an artifact caused by the ill-conditioning of the resolvent as $\epsilon \downarrow 0$. Right: The relative error in the numerical approximation ν_{g,N_K}^{ϵ} , corresponding to truncation size N_K , of the smoothed measure $\nu_g^{\epsilon} = [K_{\epsilon} * \nu_g]$ for the Poisson kernel in (3.7) with the same model of matrix perturbation. The error is averaged over 50 realizations.

Therefore, there is a numerical balancing act. On the one hand, we wish to stay as far away from the spectrum as possible so that the evaluation of $[K_{\epsilon} * \nu_g]$ is computationally cheap. On the other hand, we desire a good approximation of ν_g , which requires small $\epsilon > 0$. The Poisson kernel leads to $\mathcal{O}(\epsilon \log(\epsilon^{-1}))$ convergence as $\epsilon \downarrow 0$, making it computationally infeasible to compute the spectral measure to more than a few digits of accuracy. High-order kernels allow us to compute spectral measures with better accuracy.

5.1.2 The need for high-order kernels II: A stability tradeoff

Continuing with (5.5), the shifted linear system involved in computing the resolvent operator becomes increasingly ill-conditioned as $\epsilon \downarrow 0$ when $e^{i\theta_0} \in \sigma(\mathcal{K})$. This is because $\|(\mathcal{K} - e^{i\theta_0}(1+\epsilon))^{-1}\| = \mathcal{O}(\epsilon^{-1})$ (see Section 5.2.2). The ResDMD framework developed in Section 4 uses approximations of Galerkin truncations of \mathcal{K} with convergence to the exact truncation in the large data limit $M_1 \to \infty$ as the number of data points increases (see Section 4.1.3). Therefore, the stability of the resolvent operator is crucial for data-driven approximations as we have inexact matrix entries.

We now repeat the experiment from Section 5.1.1, but now with an adaptive N_K for fixed ϵ and we perturb each entry of an $N_K \times N_K$ truncation of U with independent Gaussian random variables of mean 0 and standard deviation $\delta = 0.001$. Fig. 10 (left) shows the approximation of the spectral measure ν_g with $g = e_1$. Whilst $\epsilon = 0.1$ appears stable to the eye, decreasing to $\epsilon = 0.01$ yields an inaccurate approximation since $\|(\mathcal{K} - e^{i\theta_0}(1 + \epsilon))^{-1}\|$ increases and the shifted linear systems become more sensitive to noise. Fig. 10 (right) shows the mean error of the approximation of $[K_{\epsilon} * \nu_g]$ over 50 independent realizations. In contrast to the convergence to machine precision in Fig. 9 (right), the errors in Fig. 10 (right) plateau due to the perturbation of the matrix with a larger final error for smaller ϵ .

The error in approximating ν_g with a perturbed truncation of the operator is unavoidable but the Poisson kernel is suboptimal in this regard. For a perturbation of order δ , the accuracy achieved by the Poisson kernel scales as $\mathcal{O}(\epsilon \log(\epsilon^{-1}) + \delta/\epsilon)$. Balancing these terms whilst ignoring logarithmic factors leads to the noise dependent choice $\epsilon \sim \delta^{1/2}$. This choice yields an overall error scaling of $\mathcal{O}(\delta^{1/2} \log(\delta^{-1}))$. High-order kernels can get arbitrarily close to the optimal scaling of $\mathcal{O}(\delta)$ as $\delta \to 0$.

5.1.3 The need for high-order kernels III: Localization of the kernel

We revisit the tent map of Section 3.5.1 with the choice of g given in (3.20). Fig. 11 shows the computed measure using the Poisson kernel, where we have chosen N_K adaptively to avoid the problem in Section 5.1.1 and $\epsilon = 0.1$ so that with $M_1 = 2^5 = 32$ the error in Section 5.1.2 is negligible. For comparison, we do the same computation but with a 6th order kernel (see Section 5.2.1). As a function, the Poisson kernel decays slowly away from 0, and hence the singular part of the spectral measure at $\theta = 0$ is not localized. In contrast, *m*th order kernels obey a decay condition (see (3.9)) so are more localized for a

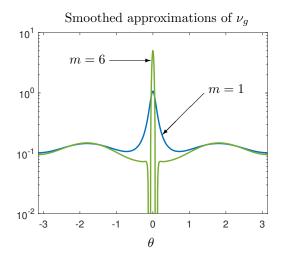


Figure 11: Convolutions of spectral measure with Poisson kernel (m = 1) and a 6th order rational kernel (see Section 5.2). High-order kernels have better localization properties.

particular ϵ . For this example, this localization leads to a better approximation of the Radon–Nikodym derivative away from the singularity. We have also considered examples where the spectral measure is singular and observed that increased localization has the added benefit of avoiding over-smoothing.

5.2 Building high-order rational kernels

We now aim to generalize the Sokhotski–Plemelj-like formula in (5.4) to develop high-order rational kernels. Let $\{z_j\}_{j=1}^m$ be distinct points with positive real part and consider the following rational function:

$$K_{\epsilon}(\theta) = \frac{e^{-i\theta}}{2\pi} \sum_{j=1}^{m} \left[\frac{c_j}{e^{-i\theta} - (1 + \epsilon \overline{z_j})^{-1}} - \frac{d_j}{e^{-i\theta} - (1 + \epsilon z_j)} \right].$$
(5.6)

A short derivation using (5.3) shows that

$$\int_{[-\pi,\pi]_{\text{per}}} K_{\epsilon}(\theta_{0}-\theta) \, d\nu_{g}(\theta) = \sum_{j=1}^{m} \left[c_{j} \mathsf{C}_{\nu_{g}} \left(e^{i\theta_{0}} (1+\epsilon\overline{z_{j}})^{-1} \right) - d_{j} \mathsf{C}_{\nu_{g}} \left(e^{i\theta_{0}} (1+\epsilon\overline{z_{j}}) \right) \right] = \frac{-1}{2\pi} \sum_{j=1}^{m} \left[c_{j} e^{-i\theta_{0}} (1+\epsilon\overline{z_{j}}) \langle g, (\mathcal{K}-e^{i\theta_{0}} (1+\epsilon\overline{z_{j}}))^{-1}g \rangle + d_{j} \langle (\mathcal{K}-e^{i\theta_{0}} (1+\epsilon\overline{z_{j}}))^{-1}g, \mathcal{K}^{*}g \rangle \right].$$

$$(5.7)$$

It follows that we can compute the convolution $[K_{\epsilon} * \nu_g](\theta_0)$ by evaluating the resolvent at the *m* points $\{e^{i\theta_0}(1+\epsilon z_j)\}_{j=1}^m$. We use rational kernels because they allow us to compute smoothed approximations of the spectral method by applying the resolvent operator to functions.

However, for (5.7) to be a good approximation of ν_g , we must carefully select the points z_j and the coefficients $\{c_j, d_j\}$ in (5.6). In particular, we would like $\{K_\epsilon\}$ to be an *m*th order kernel and to design such a kernel we carefully consider Lemma A.1. First, we define $\zeta_j(\epsilon)$ by the relationship $1 + \epsilon \zeta_j(\epsilon) = (1 + \epsilon \overline{z_j})^{-1}$ and use Cauchy's residue Theorem to show that for any integer $n \ge 1$,

$$\int_{[-\pi,\pi]_{\text{per}}} K_{\epsilon}(-\theta) e^{in\theta} \, d\theta = \frac{1}{2\pi i} \int_{\mathbb{T}} \left[\sum_{j=1}^{m} \frac{c_j}{\lambda - (1 + \epsilon \overline{z_j})^{-1}} - \sum_{j=1}^{m} \frac{d_j}{\lambda - (1 + \epsilon z_j)} \right] \lambda^n \, d\lambda$$
$$= \sum_{j=1}^{m} c_j (1 + \epsilon \overline{z_j})^{-n} = \left(\sum_{j=1}^{m} c_j \right) + \sum_{k=1}^{n} \epsilon^k \binom{n}{k} \sum_{j=1}^{m} c_j \zeta_j(\epsilon)^k.$$

It follows that condition (A.1) in Lemma A.1 holds if

$$\begin{pmatrix} 1 & \dots & 1\\ \zeta_1(\epsilon) & \dots & \zeta_m(\epsilon)\\ \vdots & \ddots & \vdots\\ \zeta_1(\epsilon)^{m-1} & \dots & \zeta_m(\epsilon)^{m-1} \end{pmatrix} \begin{pmatrix} c_1(\epsilon)\\ c_2(\epsilon)\\ \vdots\\ c_m(\epsilon) \end{pmatrix} = \begin{pmatrix} 1\\ 0\\ \vdots\\ 0 \end{pmatrix}.$$
(5.8)

Note also that, if this holds, the coefficients $c_j = c_j(\epsilon)$ remain bounded as $\epsilon \downarrow 0$. To ensure that the decay condition in (A.2) is satisfied, let $\omega = (e^{-i\theta} - 1)/\epsilon$, then we have

$$K_{\epsilon}(\theta) = \frac{\epsilon^{-1}e^{-i\theta}}{2\pi} \sum_{j=1}^{m} \left[\frac{c_j}{\omega - \zeta_j(\epsilon)} - \frac{d_j}{\omega - z_j} \right].$$
(5.9)

Therefore, we have

$$\omega K_{\epsilon}(\theta) = \frac{\epsilon^{-1} e^{-i\theta}}{2\pi} \sum_{j=1}^{m} \left[c_j + \frac{c_j \zeta_j(\epsilon)}{\omega - \zeta_j(\epsilon)} - d_j - \frac{d_j z_j}{\omega - z_j} \right]$$
$$= \frac{\epsilon^{-1} e^{-i\theta}}{2\pi} \sum_{j=1}^{m} (c_j - d_j) + \frac{\epsilon^{-1} e^{-i\theta}}{2\pi} \sum_{j=1}^{m} \left[\frac{c_j \zeta_j(\epsilon)}{\omega - \zeta_j(\epsilon)} - \frac{d_j z_j}{\omega - z_j} \right]$$

By repeating essentially the same argument m times, we arrive at the following relationship:

$$\omega^m K_{\epsilon}(\theta) = \frac{\epsilon^{-1} e^{-i\theta}}{2\pi} \left[\sum_{k=0}^{m-1} \omega^{m-1-k} \sum_{j=1}^m (c_j \zeta_j(\epsilon)^k - d_j z_j^k) + \sum_{j=1}^m \left(\frac{c_j \zeta_j(\epsilon)^m}{\omega - \zeta_j(\epsilon)} - \frac{d_j z_j^m}{\omega - z_j} \right) \right].$$
(5.10)

This means that we should select the d_k 's so that

$$\begin{pmatrix} 1 & \dots & 1 \\ z_1 & \dots & z_m \\ \vdots & \ddots & \vdots \\ z_1^{m-1} & \dots & z_m^{m-1} \end{pmatrix} \begin{pmatrix} d_1 \\ d_2 \\ \vdots \\ d_m \end{pmatrix} = \begin{pmatrix} 1 \\ 0 \\ \vdots \\ 0 \end{pmatrix}.$$
 (5.11)

We conclude that if the coefficients $\{c_j\}_{j=1}^m$ and $\{d_j\}_{j=1}^m$ satisfy (5.8) and (5.11), then:

$$\sum_{k=0}^{m-1} \omega^{m-1-k} \sum_{j=1}^{m} (c_j \zeta_j(\epsilon)^k - d_j z_j^k) = 0, \qquad \left| \sum_{j=1}^m \left(\frac{c_j \zeta_j(\epsilon)^m}{\omega - \zeta_j(\epsilon)} - \frac{d_j z_j^m}{\omega - z_j} \right) \right| \lesssim |\omega|^{-1}$$

By (5.10), this means that $|\omega|^m |K_{\epsilon}(\theta)| \leq \epsilon^{-1} |\omega|^{-1}$. Moreover, since $|K_{\epsilon}(\theta)| \leq \epsilon^{-1}$ we see that $|K_{\epsilon}(\theta)| \leq \min\{\epsilon^{-1}, \epsilon^m |\theta|^{-(m+1)}\} \leq \epsilon^m (\epsilon + |\theta|)^{-(m+1)}$. Using Lemma A.1, we have proved the following proposition.

Proposition 5.1. Let $\{z_j\}_{j=1}^m$ be distinct points with positive real part and let K_{ϵ} be given by (5.6). Then, $\{K_{\epsilon}\}$ is an mth order kernel for $[-\pi, \pi]_{per}$ if the coefficients $\{c_j\}_{j=1}^m$ and $\{d_j\}_{j=1}^m$ satisfy (5.8) and (5.11), respectively.

5.2.1 The choice of rational kernel

We are free to choose the points $\{z_j\}_{j=1}^m$ in Proposition 5.1 subject to $\operatorname{Re}(z_j) > 0$, after which the linear systems (5.8) and (5.11) provide suitable $\{c_j\}_{j=1}^m$ (dependent on ϵ) and $\{d_j\}_{j=1}^m$ (independent of ϵ). As a natural extension of the Poisson kernel in (3.7), we select the points $\{z_j\}_{j=1}^m$ as

$$z_j = 1 + \left(\frac{2j}{m+1} - 1\right)i, \qquad 1 \le j \le m.$$
 (5.12)

The kernels that we have developed are typically not real-valued. Since ν_g is a probability measure and hence real-valued, we often gain better accuracy for a particular ϵ by considering the kernel $\operatorname{Re}(K_{\epsilon})$ and this is what we do throughout this paper. The convolution with $\operatorname{Re}(K_{\epsilon})$ can be computed by taking the real part of the right-hand side of (5.7). The first six kernels with the choice $\epsilon = 1$ are shown in Fig. 12. The exact coefficients $\{c_j, d_j\}_{j=1}^m$ for $\epsilon = 0.1$ are shown in Table 2 for the first six kernels.

5.2.2 Revisiting the examples in Section 5.1.1 and Section 5.1.2

To demonstrate the advantages of high-order rational kernels, we revisit the operator U given in (5.5) and look again at two of the numerical needs for high-order kernels.

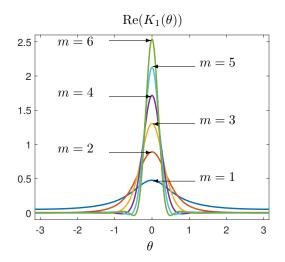


Figure 12: The *m*th-order kernels (5.6) constructed with the choice (5.12) for $\epsilon = 1$ and $1 \le m \le 6$.

m	$\{d_1,\ldots,d_{\lceil m/2\rceil}\}$	$\{c_1(\epsilon),\ldots,c_{\lceil m/2\rceil}(\epsilon)\},\ \epsilon=0.1$
2	$\left\{\frac{1-3i}{2}\right\}$	$\left\{\frac{3+10i}{6}\right\}$
3	$\{-2-i,5\}$	$\left\{ \frac{-202+79i}{80}, \frac{121}{20} \right\}$
4	$\left\{\frac{-39+65i}{24}, \frac{17-85i}{8}\right\}$	$\Big\{\frac{-1165710 - 2944643i}{750000}, \frac{513570 + 3570527i}{250000}\Big\}$
5	$\left\{\frac{15+10i}{4}, \frac{-39-13i}{2}, \frac{65}{2}\right\}$	$\left\{\frac{4052283 - 1460282i}{648000}, \frac{-2393157 + 486551i}{81000}, \frac{190333}{4000}\right\}$
6	$\Big\{ \frac{725 - 1015i}{192}, \frac{-2775 + 6475i}{192}, \frac{1073 - 7511i}{96} \Big\}$	$\Big\{\frac{24883929805+81589072062i}{8067360000},\frac{-19967590755-93596942182i}{1613472000},\frac{7898770397+102424504746i}{806736000}\Big\}$

Table 2: Coefficients in the rational kernels in (5.6) for $1 \le m \le 6$, the choice (5.12), and $\epsilon = 0.1$. We give the first $\lceil m/2 \rceil$ coefficients as $c_{m+1-j} = \overline{c_j}$ and $d_{m+1-j} = \overline{d_j}$.

- A numerical tradeoff. Fig. 13 (left) shows the convergence of $[K_{\epsilon} * \nu_g]$ for the rational kernels in Section 5.2.1. We see the rates of convergence that are predicted from Theorem 3.1. In practice, this means that we rarely need to take ϵ below 0.01 for very accurate results and often we just take $\epsilon = 0.1$.
- A stability tradeoff. Let K_{N_K} be an $N_K \times N_K$ truncation of \mathcal{K} (see Section 5.3 for how we do this). An important property of our truncations is that $||K_{N_K}|| \leq ||\mathcal{K}|| = 1$. Using the standard Neumann series for the inverse, it follows that any λ such that $|\lambda| > 1$ has $||(K_{N_K} - \lambda)^{-1}|| \leq 1/(|\lambda| - 1)$. In general, this is the best one can hope for. Suppose that instead of K_{N_K} , we have access to $\tilde{K}_{N_K} = K_{N_K} + \Delta$ with $||\Delta|| \leq \delta$. If $|\lambda| = 1 + \mathcal{O}(\epsilon) > 1 + \delta$, then since $||\tilde{K}_{N_K}|| \leq 1 + \delta$ we have $||(\tilde{K}_{N_K} - \lambda)^{-1}|| \leq 1/(|\lambda| - 1 - \delta)$. Using the second resolvent identity for the first equality, we have a relative error of

$$\frac{\|[(\tilde{K}_{N_K} - \lambda)^{-1} - (K_{N_K} - \lambda)^{-1}]g\|}{\|(K_{N_K} - \lambda)^{-1}g\|} = \frac{\|[-(\tilde{K}_{N_K} - \lambda)^{-1}\Delta](K_{N_K} - \lambda)^{-1}g\|}{\|(K_{N_K} - \lambda)^{-1}g\|} \le \|(\tilde{K}_{N_K} - \lambda)^{-1}\Delta\| \le \frac{\delta}{|\lambda| - 1 - \delta} = \mathcal{O}(\epsilon^{-1}\delta).$$

Theorems 3.1 and 3.2 show that an *m*th order kernel provides error rates of $\mathcal{O}(\epsilon^m \log(\epsilon^{-1}))$ as $\epsilon \to 0$. Therefore, we have an error that is asymptotically of size $\mathcal{O}(\epsilon^m \log(\epsilon^{-1}))$ from using a kernel and $\mathcal{O}(\epsilon^{-1}\delta)$ from using a perturbed version of K_{N_K} . Here, we are assuming that N_K is sufficiently large to render the truncation error megligible. By selecting $\epsilon = \delta^{1/(m+1)}$, we balance these two errors and have an overall error of $\mathcal{O}(\delta^{\frac{m}{m+1}}\log(\delta^{-1}))$. For large *m* the convergence rate is close to the optimal rate of $\mathcal{O}(\delta)$. In Fig. 13 (right), we show the relative error $|\nu_g^{\epsilon}(0.2) - \rho_g(0.2)|/|\rho_g(0.2)|$ when using truncations where each entry is perturbed by independent normal random variables of mean 0 and standard deviation δ .¹⁹ We have chosen N_K sufficiently large and $\epsilon \sim \delta^{1/(m+1)}$. The error is averaged over 50 trials so that we are showing the expected rates of convergence.

¹⁹Strictly speaking, the operator norm of this perturbation need not be bounded by δ , but the scaling argument for the choice $\epsilon = \delta^{1/(m+1)}$ remains the same.

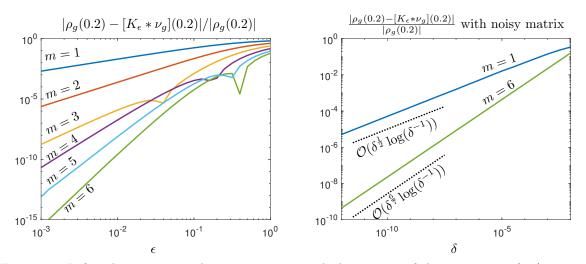


Figure 13: Left: The pointwise relative error in smoothed measures of the operator in (5.5) computed using the high-order kernels in Section 5.2.1 for $1 \le m \le 6$. Right: The pointwise relative error in the computed smoothed measure using the perturbed $K_{N_{\kappa}}$ and $\epsilon \sim \delta^{1/(m+1)}$.

5.3 An algorithm for evaluating a smoothed spectral measure

We now seek to evaluate $[K_{\epsilon} * \nu_g]$ at $\theta_1, \ldots, \theta_P \in [-\pi, \pi]_{\text{per}}$, where $\{K_{\epsilon}\}$ is a rational kernel of the form (5.6). This requires the evaluation of $(\mathcal{K} - \lambda)^{-1}$ for different values of λ (see (5.7)). We first describe how to evaluate $[K_{\epsilon} * \nu_g]$ at a single point θ_0 before precomputing a factorization to derive an efficient scheme for evaluating at $\theta_1, \ldots, \theta_P$.

5.3.1 Evaluating a smoothed spectral measure at a single point

To evaluate $[K_{\epsilon} * \nu_g]$ at a single point $\theta_0 \in [-\pi, \pi]_{\text{per}}$ we use the setup of ResDMD (see Section 4.1) so that we can obtain rigorous a posteriori error bounds on the computed resolvents, allowing us to adaptively select the dictionary size N_K based on the smoothing parameter ϵ . Since \mathcal{K} is an isometry, we only need to compute $(\mathcal{K} - z)^{-1}$ for $|z| > 1 = ||\mathcal{K}||$ and so we can achieve our goal with standard Galerkin truncations of \mathcal{K} .

Theorem 5.1. Suppose that \mathcal{K} is an isometry and $\lambda \in \mathbb{C}$ with $|\lambda| > 1$. Let ψ_1, ψ_2, \ldots , be a dictionary of observables and $V_{N_K} = \text{span} \{\psi_1, \ldots, \psi_{N_K}\}$, so that $\bigcup_{N_K \in \mathbb{N}} V_{N_K}$ is dense in $L^2(\Omega, \omega)$. Then, for any sequence of observables $g_{N_K} \in V_{N_K}$ such that $\lim_{N_K \to \infty} g_{N_K} = g \in L^2(\Omega, \omega)$, we have

$$\lim_{N_K \to \infty} \left(\mathcal{P}_{V_{N_K}} \mathcal{K} \mathcal{P}^*_{V_{N_K}} - \lambda I_{N_K} \right)^{-1} g_{N_K} = (\mathcal{K} - \lambda)^{-1} g,$$

where $\mathcal{P}_{V_{N_{K}}}$ is the orthogonal projection operator onto $V_{N_{K}}$ and $I_{N_{K}}$ is the $N_{K} \times N_{K}$ identity matrix. *Proof.* Since $|\lambda| > ||\mathcal{K}||$ and $||\mathcal{P}_{V_{N_{K}}}\mathcal{KP}^{*}_{V_{N_{K}}}|| \le ||\mathcal{K}||$, we have the following absolutely convergent Neumann series:

$$\left(\mathcal{P}_{V_{N_K}}\mathcal{K}\mathcal{P}^*_{V_{N_K}}-\lambda I_{N_K}\right)^{-1}=-\frac{1}{\lambda}\sum_{k=0}^{\infty}\frac{1}{\lambda^k}(\mathcal{P}_{V_{N_K}}\mathcal{K}\mathcal{P}^*_{V_{N_K}})^k,\quad (\mathcal{K}-\lambda)^{-1}=-\frac{1}{\lambda}\sum_{k=0}^{\infty}\frac{1}{\lambda^k}\mathcal{K}^k.$$

Using $|\lambda| > ||\mathcal{K}||$, we can bound the tails of these series uniformly in N_K so we just need to show that $(\mathcal{P}_{V_{N_K}}\mathcal{K}\mathcal{P}^*_{V_{N_K}})^k$ converges strongly to \mathcal{K}^k for $k \ge 0$. This clearly holds for k = 0 and k = 1. For k > 1, we apply induction using the fact that if a sequence of matrices T_{N_K} and S_{N_K} converge strongly to \mathcal{T} and \mathcal{S} , respectively, then the product $T_{N_K}S_{N_K}$ converges strongly to the composition $\mathcal{T} \circ \mathcal{S}$.

We now apply Theorem 5.1 to evaluate $[K_{\epsilon} * \nu_g]$ at θ_0 . Recall from (5.7) that there are two types of inner-products to compute: (i) $\langle g, (\mathcal{K} - \lambda)^{-1}g \rangle$ and (ii) $\langle (\mathcal{K} - \lambda)^{-1}g, \mathcal{K}^*g \rangle$ for some observable g. We form a sequence of observables $g_{N_K} \in V_{N_K}$ by setting $g_{N_K} = \mathcal{P}_{V_{N_K}}g$, which can be approximately computed from snapshot data as

$$\tilde{g}_{N_{K}} = \sum_{j=1}^{N_{K}} \boldsymbol{a}_{j} \psi_{j}, \qquad \boldsymbol{a} = (\Psi_{0}^{*} W \Psi_{0})^{-1} \Psi_{0}^{*} W \begin{bmatrix} g(\boldsymbol{x}_{0}^{(1)}) \\ \vdots \\ g(\boldsymbol{x}_{0}^{(M_{1})}) \end{bmatrix} \in \mathbb{C}^{N_{K}},$$
(5.13)

Algorithm 4 A computational framework for evaluating an approximate spectral measure with respect to $g \in L^2(\Omega, \omega)$ at $\{\theta_k\}_{k=1}^P \subset [-\pi, \pi]_{per}$ of an isometry \mathcal{K} using snapshot data.

Input: Snapshot data $\{\boldsymbol{x}_{0}^{(j)}\}_{j=1}^{M_{1}}, \{\boldsymbol{x}_{1}^{(j)}\}_{j=1}^{M_{1}}$ (such that $\boldsymbol{x}_{1}^{(j)} = F(\boldsymbol{x}_{0}^{(j)})$), quadrature weights $\{w_{j}\}_{j=1}^{M_{1}}$ a dictionary of observables $\{\psi_j\}_{j=1}^{N_K}$, $m \in \mathbb{N}$, smoothing parameter $0 < \epsilon < 1$ (accuracy goal is ϵ^m), distinct points $\{z_j\}_{j=1}^m \subset \mathbb{C}$ with $\operatorname{Re}(z_j) > 0$ (recommended choice is (5.12)), and evaluation points $\{\theta_k\}_{k=1}^P \subset [-\pi,\pi]_{\mathrm{per}}.$

- 1: Solve (5.8) and (5.11) for $c_1(\epsilon), \ldots, c_m(\epsilon) \in \mathbb{C}$ and $d_1, \ldots, d_m \in \mathbb{C}$, respectively.
- 2: Compute $\Psi_0^*W\Psi_0$ and $\Psi_0^*W\Psi_1$, where Ψ_0 and Ψ_1 are given in (4.4).
- 3: Compute a generalized Schur decomposition of $\Psi_0^*W\Psi_1$ and $\Psi_0^*W\Psi_0$, i.e., $\Psi_0^*W\Psi_1 = QSZ^*$ and $\Psi_0^*W\Psi_0 = QTZ^*$, where Q, Z are unitary and S, T are upper triangular.
- 4: Compute **a** in (5.13) and $v_1 = TZ^*a$, $v_2 = T^*Q^*a$, and $v_3 = S^*Q^*a$.
- 5: for k = 1, ..., P do
- 6:
- Compute $I_j = (S e^{i\theta_k}(1 + \epsilon z_j)T)^{-1}v_1$ for $1 \le j \le m$. Compute $\nu_g^{\epsilon}(\theta_k) = \frac{-1}{2\pi} \sum_{j=1}^m \operatorname{Re}\left[c_j(\epsilon)e^{-i\theta_k}(1 + \epsilon \overline{z_j})(I_j^*v_2) + d_j(v_3^*I_j)\right]$. 7: 8: end for
- **Output:** Values of the approximate spectral measure, i.e., $\{\nu_q^{\epsilon}(\theta_k)\}_{k=1}^{P}$.

where Ψ_0 and W are given in Section 4.1.1. Under the conditions discussed in Section 4.1.3, we have $\lim_{M_1\to\infty} \tilde{g}_{N_K} = g_{N_K}$. Since we have

$$\left(\mathcal{P}_{V_{N_{K}}}\mathcal{K}\mathcal{P}_{V_{N_{K}}}^{*} - \lambda I_{N_{K}}\right)^{-1} g_{N_{K}} = \lim_{M_{1} \to \infty} \sum_{j=1}^{N_{K}} \left[(\Psi_{0}^{*}W\Psi_{1} - \lambda\Psi_{0}^{*}W\Psi_{0})^{-1}\Psi_{0}^{*}W\Psi_{0}\boldsymbol{a} \right]_{j} \psi_{j},$$

it follows that our two types of inner-products satisfy

$$\left\langle g_{N_K}, \left(\mathcal{P}_{V_{N_K}} \mathcal{K} \mathcal{P}_{V_{N_K}}^* - \lambda I_{N_K} \right)^{-1} g_{N_K} \right\rangle = \lim_{M_1 \to \infty} \overline{\boldsymbol{a}^* \Psi_0^* W \Psi_0 (\Psi_0^* W \Psi_1 - \lambda (\Psi_0^* W \Psi_0))^{-1} \Psi_0^* W \Psi_0 \boldsymbol{a}}, \quad (5.14)$$

$$\left\langle \left(\mathcal{P}_{V_{N_{K}}} \mathcal{K} \mathcal{P}_{V_{N_{K}}}^{*} - \lambda I_{N_{K}} \right)^{-1} g_{N_{K}}, \mathcal{K}^{*} g_{N_{K}} \right\rangle = \lim_{M_{1} \to \infty} \boldsymbol{a}^{*} \Psi_{0}^{*} W \Psi_{1} (\Psi_{0}^{*} W \Psi_{1} - \lambda \Psi_{0}^{*} W \Psi_{0})^{-1} \Psi_{0}^{*} W \Psi_{0} \boldsymbol{a}.$$
(5.15)

For a given value of M_1 , the right-hand side of (5.14) and (5.15) can then be substituted into (5.7) to evaluate $[K_{\epsilon} * \nu_{a}](\theta_{0})$. Often we can estimate the error between these computed inner-products and the limiting value as $M_1 \to \infty$ by comparing the computations for different M_1 or by using a priori knowledge of the convergence rates. In Appendix C, we show how N_K can be adaptively chosen (by approximating the error in the large data limit and adding observables to the dictionary if required) so that the lefthand sides of (5.14) and (5.15) approximate the inner-products $\langle g, (\mathcal{K} - \lambda)^{-1}g \rangle$ and $\langle (\mathcal{K} - \lambda)^{-1}g, \mathcal{K}^*g \rangle$, respectively, to a desired accuracy. Thus, for a given smoothing parameter ϵ , we have a principled way of selecting (a) the sample size M_1 and (b) the truncation size N_K to ensure that our approximations of the inner-products in (5.7) are accurate. In general, the cost of point evaluation of $[K_{\epsilon} * \nu_g]$ using these formulas is $\mathcal{O}(N_K^3)$ operations as it requires m solutions of $N_K \times N_K$ dense linear systems.

5.3.2 Evaluating a smoothed spectral measure at multiple points

To evaluate $[K_{\epsilon} * \nu_g]$ at $\theta_1, \ldots, \theta_P \in [-\pi, \pi]_{per}$, one can be more computationally efficient than independently computing each of the inner-products in (5.14) and (5.15) for each θ_k for $1 \leq k \leq P$. Instead, one can compute a generalized Schur decomposition and use it to speed up the evaluation. Let $\Psi_0^*W\Psi_1 = QSZ^*$ and $\Psi_0^*W\Psi_0 = QTZ^*$ be a generalized Schur decomposition, where Q and Z are unitary matrices and S and T are upper-triangular matrices. With this decomposition in hand, we have

$$\begin{aligned} & a^* \Psi_0^* W \Psi_0 (\Psi_0^* W \Psi_1 - \lambda (\Psi_0^* W \Psi_0))^{-1} \Psi_0^* W \Psi_0 a = a^* Q T (S - \lambda T)^{-1} T Z^* a, \\ & a^* \Psi_0^* W \Psi_1 (\Psi_0^* W \Psi_1 - \lambda \Psi_0^* W \Psi_0)^{-1} \Psi_0^* W \Psi_0 a = a^* Q S (S - \lambda T)^{-1} T Z^* a. \end{aligned}$$

Now, after computing the generalized Schur decomposition costing $\mathcal{O}(N_K^3)$ operations, each evaluation requires solving $N_K \times N_K$ upper-triangular linear systems in $\mathcal{O}(N_K^2)$ operations. Additional computational savings can be realized if one is willing to do each evaluation at $\theta_1, \ldots, \theta_P$ in parallel. We summarize the evaluation scheme in Algorithm 4.

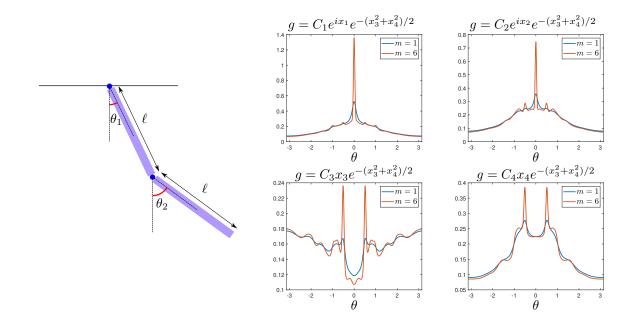


Figure 14: Left: Physical setup of the double pendulum. Right: Computed spectral measures for four observables g. The constants C_i are normalization factors so that ||g|| = 1.

5.4 Numerical example: The double pendulum

The double pendulum is shown in Fig. 14 (left) and is a physical system that exhibits rich dynamic behavior. It is chaotic and governed by the following system of ordinary differential equations [57]:

$$\begin{split} \dot{\theta_1} &= \frac{2p_1 - 3p_2\cos(\theta_1 - \theta_2)}{16 - 9\cos^2(\theta_1 - \theta_2)}, & \dot{\theta_2} &= \frac{8p_2 - 3p_1\cos(\theta_1 - \theta_2)}{16 - 9\cos^2(\theta_1 - \theta_2)}, \\ \dot{p_1} &= -3\left(\dot{\theta_1}\dot{\theta_2}\sin(\theta_1 - \theta_2) + \sin(\theta_1)\right), \quad \dot{p_2} &= -3\left(-\dot{\theta_1}\dot{\theta_2}\sin(\theta_1 - \theta_2) + \frac{1}{3}\sin(\theta_2)\right), \end{split}$$

where $p_1 = 8\dot{\theta}_1 + 3\dot{\theta}_2 \cos(\theta_1 - \theta_2)$ and $p_2 = 2\dot{\theta}_2 + 3\dot{\theta}_1 \cos(\theta_1 - \theta_2)$. We take both pendula to be of equal length ℓ and mass M, with units $M\ell^2 = 6$ and $G/\ell = 1/3$ for simplicity, where G is the gravitational constant. Our state-space is the four-dimensional space $\boldsymbol{x} = (\theta_1, \theta_2, p_1, p_2)$ in $\Omega = [-\pi, \pi]_{\text{per}}^2 \times \mathbb{R}^2$. We consider the Koopman operator corresponding to discrete time-steps with $\Delta_t = 1$. The system is Hamiltonian and hence \mathcal{K} is unitary on $L^2(\Omega, \omega)$ with the usual Lebesgue measure.

To compute the resolvent, we use Algorithm 4 with a dictionary consisting of tensor-products of the Fourier basis in x_1 and x_2 , and Hermite functions in x_3 and x_4 , together with an ordering corresponding to a hyperbolic cross approximation. We simulate the dynamics using the ode45 command in MATLAB for a single time-step on an equispaced grid and use the trapezoidal rule. The chaotic nature of the dynamical system is not a problem as we only collect trajectory data with $M_2 = 1$ (i.e., snapshot data). Following the procedure outlined in Section 5.3, the maximum value of M_1 used in this example is 1,562,500 and the maximum value of N_K used is 2528.

Fig. 14 (right) shows spectral measures for four observables computed using the 6th order kernel in Table 2 with $\epsilon = 0.1$. The results are verified against the 6th order kernel with smaller ϵ and a larger N_K . We also show the results for the Poisson kernel (m = 1), which produces an over-smoothed estimate of ν_g . The Fourier observables (top row) display a pronounced peak at $\theta = 0$ and quite flat spectral measures away from zero. In contrast, the Hermite observables (bottom row) display no peak at $\theta = 0$ and a broader spectral measure away from zero. These observables have a richer interplay with the dynamics, and their spectral measures are more spread out over the spectrum of the Koopman operator.

6 High-dimensional dynamical systems

In the numerical examples of Sections 4 and 5, the dimension of the state-space of (1.1) is modest so that we can write down a dictionary. However, for larger dimensions that arise in applications such as fluid dynamics, molecular dynamics, and climate forecasting, it is not possible to explicitly store a dictionary. DMD is a popular approach to studying Koopman operators associated with high-dimensional dynamics, which can yield accurate results for periodic or quasiperiodic systems but is often unable to adequately capture relevant nonlinear dynamics [6, 19, 110] as it implicitly seeks to fit linear dynamics. Moreover, a rigorous connection with Galerkin approximations of Koopman operators does not always hold [105].

When d is large, we are naturally in the setting of $N_K \gg M_1$ as a sufficiently rich dictionary must be selected. In other words, the dimension of the dictionary subspace is usually much larger than the snapshot data when d is large. How can we approximate spectral properties of \mathcal{K} when d is large and $N_K \gg M_1$? This section extends our algorithms to high dimensions and provides applications to molecular dynamics and the study of noise leakage of turbulent flow past a cascade of airfoils.

6.1 Adapting our algorithms to use data-driven dictionaries

Our main idea to tackle large d is to construct a data-driven dictionary using the so-called kernel trick.

6.1.1 Kernelized EDMD

A naive construction of the matrix $\Psi_0^*W\Psi_1$ in Section 4.1.1 requires $\mathcal{O}(N_K^2M_1)$ operations, which becomes impractical when N_K is large. Kernelized EDMD [111] aims to make EDMD practical for large N_K . The idea is to compute a much smaller matrix \tilde{K}_{EDMD} that has a subset of the same eigenvalues as K_{EDMD} .

Proposition 6.1 (Proposition 1 of [111] with additional weight matrix). Let $\sqrt{W}\Psi_0 = U\Sigma V^*$ be a SVD, where $U \in \mathbb{C}^{M_1 \times M_1}$ is a unitary matrix, $\Sigma \in \mathbb{C}^{M_1 \times M_1}$ is a diagonal matrix with non-increasing non-negative entries, and $V \in \mathbb{C}^{N_K \times M_1}$ is an isometry. Define the $M_1 \times M_1$ matrix

$$\widetilde{K}_{\text{EDMD}} = (\Sigma^{\dagger} U^*) (\sqrt{W} \Psi_1 \Psi_0^* \sqrt{W}) (U\Sigma^{\dagger}),$$

where " \dagger " is the pseudoinverse. Then, for some $\lambda \neq 0$ and $\tilde{v} \in \mathbb{C}^{M_1}$, (λ, \tilde{v}) is an eigenvalue-eigenvector pair of \tilde{K}_{EDMD} if and only if $(\lambda, V\tilde{v})$ is an eigenvalue-eigenvector pair of K_{EDMD} .

Suitable matrices U and Σ in Proposition 6.1 can be recovered from the eigenvalue decomposition $\sqrt{W}\Psi_0\Psi_0^*\sqrt{W} = U\Sigma^2 U^*$. Moreover, both matrices $\sqrt{W}\Psi_0\Psi_0^*\sqrt{W} \in \mathbb{C}^{M_1 \times M_1}$ and $\sqrt{W}\Psi_1\Psi_0^*\sqrt{W} \in \mathbb{C}^{M_1 \times M_1}$ can be computed using inner-products:

$$[\sqrt{W}\Psi_{0}\Psi_{0}^{*}\sqrt{W}]_{jk} = \sqrt{w_{j}}\Psi(\boldsymbol{x}_{0}^{(j)})\Psi(\boldsymbol{x}_{0}^{(k)})^{*}\sqrt{w_{k}}, \quad [\sqrt{W}\Psi_{1}\Psi_{0}^{*}\sqrt{W}]_{jk} = \sqrt{w_{j}}\Psi(\boldsymbol{x}_{1}^{(j)})\Psi(\boldsymbol{x}_{0}^{(k)})^{*}\sqrt{w_{k}}, \quad (6.1)$$

where we recall that $\Psi(\boldsymbol{x})$ is a row vector of the dictionary evaluated at \boldsymbol{x}^{20} Kernelized EDMD applies the kernel trick to compute the inner-products in (6.1) in an implicitly defined reproducing Hilbert space \mathcal{H} with inner-product $\langle \cdot, \cdot \rangle_{\mathcal{H}}$ [84]. A positive-definite kernel function $\mathcal{S} : \Omega \times \Omega \to \mathbb{R}$ induces a feature map $\varphi : \mathbb{R}^d \to \mathcal{H}$ so that $\langle \varphi(\boldsymbol{x}), \varphi(\boldsymbol{y}) \rangle_{\mathcal{H}} = \mathcal{S}(\boldsymbol{x}, \boldsymbol{y})$. This leads to a choice of dictionary (or reweighted feature map) $\Psi(\boldsymbol{x})$ so that $\Psi(\boldsymbol{x})\Psi(\boldsymbol{y})^* = \langle \varphi(\boldsymbol{x}), \varphi(\boldsymbol{y}) \rangle_{\mathcal{H}} = \mathcal{S}(\boldsymbol{x}, \boldsymbol{y})$. Often \mathcal{S} can be evaluated in $\mathcal{O}(d)$ operations, so that the matrices $\sqrt{W}\Psi_0\Psi_0^*\sqrt{W}$ and $\sqrt{W}\Psi_1\Psi_0^*\sqrt{W}$ can be computed in $\mathcal{O}(dM_1^2)$ operations. $\widetilde{K}_{\text{EDMD}}$ can thus be constructed in $\mathcal{O}(dM_1^2)$ operations, a considerable saving, with a significant reduction in memory consumption.

As a naive first attempt at extending our algorithms in this manner, one could consider Algorithm 2 with kernelized EDMD. The residual for a vector $\tilde{v} \in \mathbb{C}^{M_1}$ becomes

$$\frac{\tilde{v}^*[(\Psi_1 V)^* W(\Psi_1 V) - \lambda(\Psi_1 V)^* W(\Psi_0 V) - \overline{\lambda}(\Psi_0 V)^* W(\Psi_1 V) + |\lambda|^2 (\Psi_0 V)^* W(\Psi_0 V)] \tilde{v}}{\tilde{v}^* (\Psi_0 V)^* W(\Psi_0 V) \tilde{v}^*}.$$
(6.2)

Unfortunately, the following simple proposition shows that the residual in (6.2) always vanishes. This should be interpreted as over-fitting of the snapshot data when $N_K \ge M_1$.

Proposition 6.2. Suppose that $N_K \ge M_1$ and $\sqrt{W}\Psi_0$ has rank M_1 (independent columns). For any eigenvalue-eigenvector pair λ and $\tilde{v} \in \mathbb{C}^{M_1}$ of \tilde{K}_{EDMD} , the residual in (6.2) vanishes.

Proof. The numerator in (6.2) is the square of the ℓ^2 -vector norm of $\sqrt{W}(\Psi_1 - \lambda \Psi_0)V\tilde{v}$. From the decomposition $\sqrt{W}\Psi_0 = U\Sigma V^*$, we have

$$\sqrt{W}(\Psi_1 - \lambda \Psi_0) V \tilde{v} = \sqrt{W} \Psi_1 V \tilde{v} - \lambda U \Sigma \tilde{v} = \sqrt{W} \Psi_1 \Psi_0^* \sqrt{W} U \Sigma^+ \tilde{v} - \lambda U \Sigma \tilde{v}.$$

Since Σ is invertible, we must have that $\sqrt{W}\Psi_1\Psi_0^*\sqrt{W}U\Sigma^+ = U\Sigma\widetilde{K}_{\text{EDMD}}$. It follows that $\sqrt{W}(\Psi_1 - \lambda\Psi_0)V\tilde{v} = U\Sigma(\widetilde{K}_{\text{EDMD}} - \lambda)\tilde{v} = 0.$

 $^{^{20}}$ This is the transpose of the convention in [111].

In other words, the restriction $N_K \ge M_1$ prevents the large data convergence $(M_1 \to \infty)$ of Algorithm 2 for fixed N_K . Note that even if this were not the case, the residual in (6.2) may not fit into the $L^2(\Omega, \omega)$ Galerkin framework due to the implicit reproducing Hilbert space. A way to overcome these issues is to consider two sets of snapshot data (see Section 6.1.2).

6.1.2 Kernelized versions of the algorithms

Kernelized EDMD computes the eigenvalues, eigenvectors and corresponding Koopman modes of $\widetilde{K}_{\text{EDMD}}$. The required operations to compute these quantities are inner-products and hence can be computed by evaluating \mathcal{S} . In particular, the *k*th eigenfunction ψ_k corresponding to eigenvector $\tilde{v}_k \in \mathbb{C}^{M_1}$ of \tilde{K}_{EDMD} can be evaluated as [111, Remark 8]

$$\psi_k(\boldsymbol{x}) = \begin{bmatrix} \mathcal{S}(\boldsymbol{x}, \boldsymbol{x}_0^{(1)}) & \mathcal{S}(\boldsymbol{x}, \boldsymbol{x}_0^{(2)}) & \cdots & \mathcal{S}(\boldsymbol{x}, \boldsymbol{x}_0^{(M_1)}) \end{bmatrix} (U\Sigma^+) \tilde{v}_k, \qquad k = 1, \dots, M_1.$$
(6.3)

This leads to the simple kernelization of our algorithms summarized in Algorithm 5. The idea is a two-step process: (1) We use kernelized EDMD with a data set $\{\boldsymbol{x}_{0}^{(j)}, \boldsymbol{x}_{1}^{(j)}\}_{j=1}^{M_{1}'}$ to compute a dictionary corresponding to the dominant eigenfunctions of $\widetilde{K}_{\text{EDMD}}$ and (2) We apply our algorithms using this dictionary on another set $\{\boldsymbol{y}_{0}^{(j)}, \boldsymbol{y}_{1}^{(j)}\}_{j=1}^{M_{1}''}$ of snapshot data. Of course, there are many algorithmic details regarding the choice of kernel, the second set of snapshot data, and how to a posteriori check that the learned dictionary is suitable. We describe these details now:

• Choice of kernel: The choice of kernel S determines the dictionary and the best choice depends on the application. In the following experiments, we use the Gaussian radial basis function kernel

$$\mathcal{S}(\boldsymbol{x}, \boldsymbol{y}) = \exp\left(-\gamma \|\boldsymbol{x} - \boldsymbol{y}\|^2\right), \qquad (6.4)$$

where we select γ to be the squared reciprocal of the average ℓ^2 -norm of the snapshot data after it is shifted to have mean zero.

- **Regularization:** The matrix $\sqrt{W}\Psi_0\Psi_0^*\sqrt{W}$ can be ill-conditioned [10] so we always regularize and consider $\sqrt{W}\Psi_0\Psi_0^*\sqrt{W} + \eta \|\sqrt{W}\Psi_0\Psi_0^*\sqrt{W}\|$ for small η . This is common practice in DMD.
- Acquiring a second set of snapshot data: Given snapshot data with random and independent initial conditions, one can simply split the snapshot data up into two parts so that we have $\{\boldsymbol{x}_{0}^{(j)}, \boldsymbol{x}_{1}^{(j)}\}_{j=1}^{M'_{1}}$ and $\{\boldsymbol{y}_{0}^{(j)}, \boldsymbol{y}_{1}^{(j)}\}_{j=1}^{M''_{1}}$, where $M_{1} = M'_{1} + M''_{1}$. For initial conditions that are distributed according to a quadrature rule, if one already has access to M'_{1} snapshots then one must typically go back to the original dynamical system and request M''_{1} further snapshots. In both cases, we denote the total amount of snapshot data as $M_{1} = M'_{1} + M''_{1}$. The first set of M'_{1} snapshots is used in the kernelized approach to refine a large initial dictionary of size N'_{K} (implicitly defined by the chosen kernel) to a smaller data-driven one of size N''_{K} , while the second set of M''_{1} snapshots are used to apply our ResDMD algorithms. We recommend that $M''_{1} \geq M'_{1}$.
- Selecting the second dictionary: We start with a large dictionary of size N'_K and apply a kernelized approach to construct a second dictionary of size N''_K . To construct the second dictionary, we compute the dominant N''_K eigenvectors of $\tilde{K}_{\rm EDMD}$ that hopefully capture the most important dynamics. In this paper, we compute a complete eigendecomposition of $\tilde{K}_{\rm EDMD}$; however, for problems with extremely large M'_1 , iterative methods are recommended to compute these dominant eigenvectors.
- **Rigorous results:** It is well-known that the eigenvalues computed by kernel EDMD may suffer from spectral pollution. In our setting, we do not directly use kernel EDMD to compute eigenvalues of \mathcal{K} . Instead, we are only using kernel EDMD to select a reasonable dictionary of size $N''_{\mathcal{K}}$, after which our rigorous algorithms can be used (see Algorithms 2 to 4, with convergence as $M''_{1} \to \infty$).
- A posteriori check of the second dictionary: We use $\{\boldsymbol{y}_{0}^{(j)}, \boldsymbol{y}_{1}^{(j)}\}_{j=1}^{M_{1}^{''}}$ to check the quality of the constructed second dictionary. By studying the residuals and using the error control in Theorem B.1, we can tell a posteriori whether the second dictionary is satisfactory and whether $N_{K}^{''}$ is sufficiently large.

Input: Snapshot data $\{\boldsymbol{x}_{0}^{(j)}, \boldsymbol{x}_{1}^{(j)}\}_{j=1}^{M_{1}'}$ and $\{\boldsymbol{y}_{0}^{(j)}, \boldsymbol{y}_{1}^{(j)}\}_{j=1}^{M_{1}''}$, positive-definite kernel function $\mathcal{S} : \Omega \times \Omega \to \mathbb{R}$, and positive integer $N_{K}'' \leq M_{1}'$.

- 1: Apply kernel EDMD to $\{\boldsymbol{x}_{0}^{(j)}, \boldsymbol{x}_{1}^{(j)}\}_{j=1}^{M'_{1}}$ with kernel \mathcal{S} to compute the matrices $\sqrt{W}\Psi_{0}\Psi_{0}^{*}\sqrt{W}$ and $\sqrt{W}\Psi_1\Psi_0^*\sqrt{W}$ using (6.1) and the kernel trick.
- Compute U and Σ from the eigendecomposition √WΨ₀Ψ₀^{*}√W = UΣ²U*.
 Compute the dominant N''_K eigenvectors of K_{EDMD} = (Σ[†]U*)√WΨ₁Ψ₀^{*}√W(UΣ[†]) and stack them column-by-column into Z ∈ C<sup>M'₁×N''_K.
 </sup>
- 4: Apply a QR decomposition to orthogonalize Z to $Q = \begin{bmatrix} Q_1 & \cdots & Q_{N''_K} \end{bmatrix} \in \mathbb{C}^{M'_1 \times N''_K}$. 5: Apply Algorithms 2 to 4 with $\{\boldsymbol{y}_0^{(j)}, \boldsymbol{y}_1^{(j)}\}_{j=1}^{M''_1}$ and the dictionary $\{\psi_j\}_{j=1}^{N''_K}$, where

$$\psi_j(\boldsymbol{x}) = \begin{bmatrix} \mathcal{S}(\boldsymbol{x}, \boldsymbol{x}_0^{(1)}) & \mathcal{S}(\boldsymbol{x}, \boldsymbol{x}_0^{(2)}) & \cdots & \mathcal{S}(\boldsymbol{x}, \boldsymbol{x}_0^{(M_1')}) \end{bmatrix} (U\Sigma^+) Q_j, \qquad 1 \le j \le N_K''$$

Output: Spectral properties of Koopman operator according to Algorithms 2 to 4.

Example: MD simulation of the Adenylate Kinase enzyme (d = 20,046)6.2

Molecular dynamics (MD) analyzes the movement of atoms and molecules by numerically solving Newton's equations of motion for a system of interacting particles. Energies and forces between particles are typically computed using potentials. MD is arguably one of the most robust approaches for simulating macromolecular dynamics, in large part due to the availability of full atomistic detail [28]. Recently, DMD-type and Koopman techniques are making an impact in MD [48, 69, 85, 86]. For example, [50] applies kernel EDMD to the positions of the carbon atoms in an *n*-butane (d = 12) and shows that the EDMD eigenfunctions parameterize a dihedral angle that controls key dynamics.

Here, we study trajectory data from the dynamics of Adenylate Kinase (ADK), which is an enzyme (see Fig. 15) that catalyzes important phosphate reactions in cellular biology [36]. ADK is a common benchmark enzyme in MD [87] and consists of 3341 atoms split into 214 residues (specific monomers that can be thought of as parts). The trajectory data comes from an all-atom equilibrium simulation for 1.004×10^{-6} s with a so-called CHARMM force field that is produced on PSC Anton [89] and publicly available [8]. The data consists of a single trajectory of the positions of all atoms as ADK moves. To make the system Hamiltonian, we append the data with approximations of the velocities computed using centered finite differences. This leads to $d = 6 \times 3341 = 20046$. We vertically stack the data (as discussed in Section 4) and sample the trajectory data every 240×10^{-12} s so that $M_1 = 4184$ and $M_2 = 1$.

To apply the kernelized version of Algorithm 4, we subselect $M'_1 = 2000$ initial conditions from the trajectory data and used the Gaussian radial basis function kernel in (6.4). We select $N_K'' = 1000$ EDMD eigenfunctions and append the dictionary with the four observables of interest (discussed below). Accuracy of the corresponding matrices in (4.7) is verified by comparing to smaller M_1'' and also computing pseudospectra with Algorithm 3.

ADK has three parts of its molecule called CORE, LID, and NMP (see Fig. 15 (left)). The LID and NMP domains move around the stable CORE. By computing root-mean-square-fluctuations, we select the most mobile residue from the LID and NMP domains. These residues have canonical dihedral angles (ϕ, ψ) defined on the backbone atoms [75] that determine the overall shape of the residue. Fig. 15 (middle, left) shows the spectral measures with respect to these dihedral angles (where we have subtracted the mean angle value) for both selected residues. These spectral measures are computed using the sixth order rational kernel with $\epsilon = 0.1$ (see Table 2). The computed spectral measures are verified with higher order kernels and smaller ϵ , as well as comparison with a polynomial kernel instead of a Gaussian radial basis function kernel. The spectral measures for the angles in the LID residue are much broader than for the NMP residue. This hints at a more complicated dynamical interaction and may have biological consequences. We hope that this example can be a catalyze for the use of spectral measures in MD.

6.3Example: Turbulent flow past a cascade of aerofoils (d = 295, 122)

One of the most successful applications of DMD is in fluid dynamics [23,27,65,79,101]. Here, we consider a large-scale wall-resolved turbulent flow past a periodic cascade of aerofoils with a stagger angle 56.9° and a one-sided tip gap. The setup is motivated by the need to reduce noise sources from flying objects [72]. We use a high-fidelity simulation that solves the fully non-linear Navier–Stokes equations [51] with Reynolds

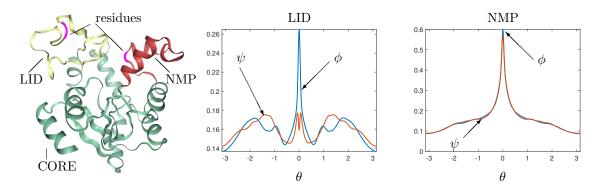


Figure 15: Left: Structure of ADK which has three domains: CORE (green), LID (yellow) and NMP (red). Middle and right: Spectral measures with respect to the dihedral angles of the selected residues.

number 3.88×10^5 and Mach number 0.07. The data consists of a 2D slice of the pressure field, measured at 295,122 points, for trajectories of length 798 that are sampled every 2×10^{-5} s. We stack the data in the form of (4.1) so that $M_1 = 797$ and $M_2 = 2$.

To apply the kernelized version of Algorithm 2, we subselect $M'_1 = 350$ initial conditions from the trajectory data and used the Gaussian radial basis function kernel in (6.4). We select $N''_K = 250$ EDMD eigenfunctions as our dictionary. Accuracy of the corresponding matrices in (4.7) is verified by comparing to smaller M''_1 and also computing pseudospectra with Algorithm 3.

Fig. 16 shows the computed Koopman modes for a range of representative frequencies. We have also shown the corresponding Koopman modes computed using DMD. In the case of DMD and ResDMD, each mode is only defined up to a global phase. Moreover, the color maps for each λ differ because of the pressure modulus variations with frequency. For the first row of Fig. 16, ResDMD shows stronger acoustic waves between the cascades. Detecting these vibrations is important as they can be damaging to turbines in engines [71]. For the second and third row of Fig. 16, ResDMD shows larger scale turbulent fluctuations past the trailing edge corresponding to the right of the figure. This can be crucial for understanding acoustic interactions with nearby structures such as subsequent blade rows [112]. For the third row, DMD shows a clear acoustic source just above the wing. This source is less distinct in the case of ResDMD due to nonlinear interference. The residuals for ResDMD are also shown and are small given the huge state-space dimension. This example demonstrates two benefits of the kernelized version of ResDMD (see Algorithms 2 and 3) compared with DMD: (1) ResDMD can capture the nonlinear dynamics, and (2) It computes residuals as well, thus providing an accuracy certificate.

Acknowledgements

The first author is supported by a Research Fellowship at Trinity College, Cambridge, and a Foundation Sciences Mathématiques de Paris postdoctoral fellowship at École Normale Supérieure. The work of the second author is supported by the National Science Foundation grants DMS-1818757, DMS-1952757 and DMS-2045646. The authors are grateful to Andrew Horning for reading a draft of this manuscript.

A A useful criterion for *m*th order kernels

The following lemma is used to prove Proposition 3.1 and also to build mth order rational kernels of the form (5.6). It provides sufficient conditions for a family of integrable functions to be an mth order kernel.

Lemma A.1. Let $\{K_{\epsilon} : \epsilon \in (0,1]\}$ be a family of integrable functions on the periodic interval $[-\pi,\pi]_{per}$ that integrate to 1. Suppose that there exists a constant C such that for any integer n with $0 < n \le m-1$,

$$\left| \int_{[-\pi,\pi]_{\text{per}}} K_{\epsilon}(-\theta) e^{in\theta} d\theta - 1 \right| \le C \epsilon^m \log(\epsilon^{-1}), \tag{A.1}$$

and such that

$$|K_{\epsilon}(\theta)| \le \frac{C\epsilon^m}{(\epsilon + |\theta|)^{m+1}}.$$
(A.2)

for any $\theta \in [-\pi, \pi]_{\text{per}}$ and $\epsilon \in (0, 1]$. Then $\{K_{\epsilon}\}$ is an *m*th order kernel for $[-\pi, \pi]_{\text{per}}$.

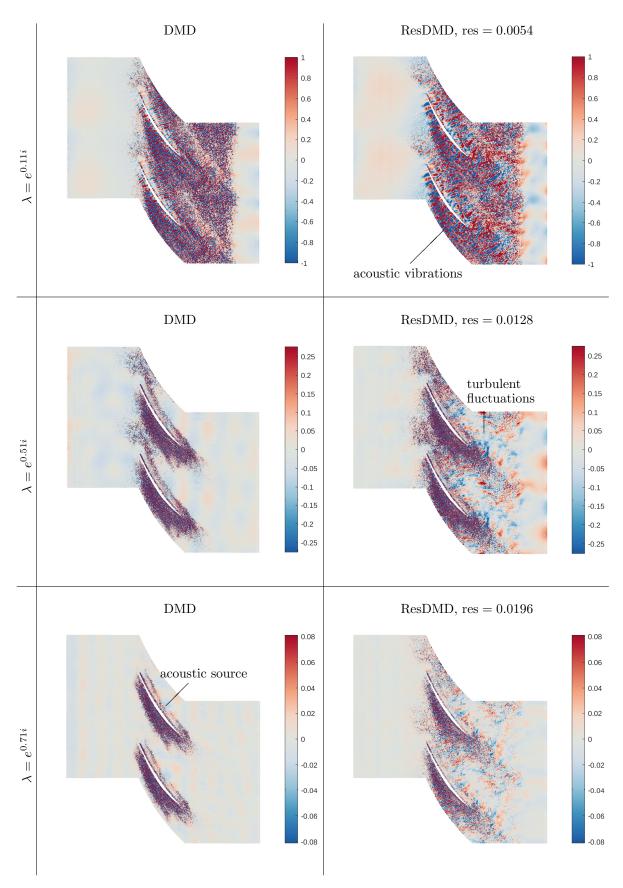


Figure 16: Left column: Modes computed by DMD. Right column: Modes computed by ResDMD with computed residuals. Each row corresponds to the different values of λ that correspond to certain physical frequency of noise pollution.

Proof of Lemma A.1. There are three properties that an *m*th order kernel must satisfy (see Definition 3.1). Properties (i) and (iii) are already assumed in the statement of the Lemma. To show part (ii) of Definition 3.1, let *n* be an integer and consider θ^n with n < m. We use the convergent power series for the principal branch of the logarithm around 1 to write, for $\theta \in [-\pi/4, \pi/4]$,

$$\theta^{n} = \sum_{k=1}^{\infty} a_{k,n} (e^{i\theta} - 1)^{k} = \underbrace{\sum_{k=1}^{m-1} a_{k,n} (e^{i\theta} - 1)^{k}}_{=p_{n,m}(\theta)} + \theta^{m} \underbrace{\frac{(e^{i\theta} - 1)^{m}}{\theta^{m}} \sum_{k=m}^{\infty} a_{k,n} (e^{i\theta} - 1)^{k-m}}_{=h_{n,m}(\theta)},$$

where $a_{k,n} \in \mathbb{C}$ and the domain of the trigonometric polynomial $p_{n,m}$ is extended to $[-\pi,\pi]_{\text{per}}$. We note that $h_{n,m}(\theta)$ is a bounded continuous function on $[-\pi/4,\pi/4]$. Since $|\int_{[-\pi,\pi]_{\text{per}}} K_{\epsilon}(-\theta)p_{n,m}(\theta)d\theta - p_{n,m}(0)| \lesssim \epsilon^m \log(\epsilon^{-1})$, we know by (A.2) that

$$\left| \int_{-\pi/4}^{\pi/4} \theta^n K_{\epsilon}(-\theta) \, d\theta \right| \lesssim \int_0^{\pi/(4\epsilon)} \frac{\epsilon^m \tau^m}{(1+\tau)^{m+1}} \, d\tau + \int_{|\theta| > \pi/4} |K_{\epsilon}(-\theta)| |p_{n,m}(\theta)| \, d\theta + \epsilon^m \log(\epsilon^{-1})$$
$$\lesssim \epsilon^m \log(\epsilon^{-1}) + \int_{|\theta| > \pi/4} \frac{\epsilon^m \|p_{n,m}\|_{L^{\infty}}}{(\epsilon + \pi/4)^{m+1}} \, d\theta \lesssim \epsilon^m \log(\epsilon^{-1}).$$

Furthermore, by (A.2) we obtain

$$\left| \int_{[-\pi, -\pi/4) \cup (\pi/4, \pi]} \theta^n K_{\epsilon}(-\theta) \, d\theta \right| \leq \pi^n (2\pi - \pi/2) \frac{C\epsilon^m}{(\epsilon + \pi/4)^{m+1}} \lesssim \epsilon^m.$$

Property (ii) of Definition 3.1 now follows by the symmetry of (3.8) under the mapping $\theta \mapsto -\theta$.

B ResDMD for computing spectra and pseudospectra

In this section, we show how to modify ResDMD in Section 4.2 to rigorously compute the global spectral properties of the Koopman operator \mathcal{K} . Throughout this section, we make the following assumption about the dictionary $\{\psi_j\}_{j=1}^{N_K}$:

Assumption: span{ $\psi \in V_{N_K} : N_K \in \mathbb{N}$ } forms a core of \mathcal{K} .

This assumption means that the closure of the restriction of \mathcal{K} to $\operatorname{span}\{\psi \in V_{N_K} : N_K \in \mathbb{N}\}\$ is \mathcal{K} . In other words, the assumption allows us to study the infinite-dimensional operator \mathcal{K} , which acts on a possibly strict subdomain $\mathcal{D}(\mathcal{K}) \subset L^2(\Omega, \omega)$, by considering its action on the observables in V_{N_K} . This is vital for capturing the full operator \mathcal{K} , and hence, equivalently, the full dynamics. To simplify our arguments, we also assume that ψ_j is independent of N_K for a fixed j, and that $V_{N_K} \subset V_{N_K+1}$. These last two assumptions can be dropped with minor modifications to our arguments.

We begin by re-writing the quantity $\|(\mathcal{K} - \lambda)^{-1}\|^{-1}$ as a minimal residual. Given a linear operator T with domain $\mathcal{D}(T)$, we define the injection modulus $\mathcal{J}(T) = \inf\{\|T\psi\| : \|\psi\| = 1, \psi \in \mathcal{D}(T)\}$. It is well-known that

$$\|(\mathcal{K}-\lambda)^{-1}\|^{-1} = \min\{\mathcal{J}(\mathcal{K}-\lambda), \mathcal{J}(\mathcal{K}^*-\overline{\lambda})\} \le \mathcal{J}(\mathcal{K}-\lambda) = \inf_{g\in\mathcal{D}(\mathcal{K}), g\neq 0} \frac{\|(\mathcal{K}-\lambda)g\|}{\|g\|},$$

with equality if $\lambda \notin \sigma(\mathcal{K})$. Therefore $\sigma(\mathcal{K}) = \{\lambda : \min\{\mathcal{J}(\mathcal{K} - \lambda), \mathcal{J}(\mathcal{K}^* - \overline{\lambda})\} = 0\}.$

B.1 The metric space

Before discussing the convergence of Algorithm 3, we must be precise about what we mean by convergence. A reliable algorithm for computing a spectral set should converge locally on compact subsets of \mathbb{C} . In other words, it should converge to the full spectral set and have no limiting points that are not in the spectral set. We see that our algorithms achieve this, and we use the following metric space to quantify this convergence.

In general, $\sigma(\mathcal{K})$ is a closed and possibly unbounded subset of \mathbb{C} . We therefore use the Attouch–Wets metric defined by [9]

$$d_{AW}(C_1, C_2) = \sum_{n=1}^{\infty} 2^{-n} \min\left\{1, \sup_{|x| \le n} |\operatorname{dist}(x, C_1) - \operatorname{dist}(x, C_2)|\right\},\tag{B.1}$$

where $C_1, C_2 \in \operatorname{Cl}(\mathbb{C})$ and $\operatorname{Cl}(\mathbb{C})$ is the set of closed non-empty²¹ subsets of \mathbb{C} . This generalizes the familiar Hausdorff metric on compact sets to unbounded closed sets, and corresponds to local uniform converge on compact subsets of \mathbb{C} . In the case that the spectral set is bounded, the two topologies and notions of convergence agree. An intuitive characterization of the Attouch–Wets topology, that we use in our proofs, is as follows. For any closed non-empty sets C and C_n , $d_{AW}(C_n, C) \to 0$ if and only if for any $\delta > 0$ and $B_m(0)$ (closed ball of radius $m \in \mathbb{N}$ about 0), there exists N such that if n > N then $C_n \cap B_m(0) \subset C + B_{\delta}(0)$ and $C \cap B_m(0) \subset C_n + B_{\delta}(0)$.

B.2 Computing the approximate point pseudospectra

We first compute the approximate point pseudospectrum, which is given by

$$\sigma_{\epsilon,\mathrm{ap}}(\mathcal{K}) := \mathrm{cl}\left(\left\{\lambda \in \mathbb{C} : \mathcal{J}(\mathcal{K} - \lambda) < \epsilon\right\}\right). \tag{B.2}$$

In other words, $\sigma_{\epsilon,\mathrm{ap}}(\mathcal{K})$ is the closure of the set of all λ such that there exists $g \in \mathcal{D}(\mathcal{K})$ of norm 1 with $\|(\mathcal{K} - \lambda)g\| < \epsilon$. Such an observable g is known as an $(\epsilon$ -)approximate eigenfunction. Moreover, $\sigma_{\epsilon}(\mathcal{K}) = \sigma_{\epsilon,\mathrm{ap}}(\mathcal{K}) \cup \{\overline{\lambda} : \lambda \in \sigma_{\mathrm{p}}(\mathcal{K}^*)\}$. Thus $\sigma_{\epsilon,\mathrm{ap}}(\mathcal{K})$ is equivalent to the usual pseudospectrum $\sigma_{\epsilon}(\mathcal{K})$, up to the eigenvalues of \mathcal{K}^* . In most cases of interest, we have $\sigma_{\epsilon,\mathrm{ap}}(\mathcal{K}) = \sigma_{\epsilon}(\mathcal{K})$.

To compute $\sigma_{\epsilon,\mathrm{ap}}(\mathcal{K})$, we begin by providing approximations of the function $\lambda \mapsto \mathcal{J}(\mathcal{K} - \lambda)$ using the residual in (4.6). The following lemma shows how to do this.

Lemma B.1. Define a relative residual as

$$\tau_{M_{1},N_{K}}(\lambda,\mathcal{K}) = \min_{\boldsymbol{g} \in \mathbb{C}^{N_{K}}} \sqrt{\frac{\sum_{j,k=1}^{N_{K}} \overline{g_{j}} g_{k} \left[(\Psi_{1}^{*} W \Psi_{1})_{jk} - \lambda (\Psi_{1}^{*} W \Psi_{0})_{jk} - \overline{\lambda} (\Psi_{0}^{*} W \Psi_{1})_{jk} + |\lambda|^{2} (\Psi_{0}^{*} W \Psi_{0})_{jk} \right]}{\sum_{j,k=1}^{N_{K}} \overline{g_{j}} g_{k} (\Psi_{0}^{*} W \Psi_{0})_{jk}}$$
(B.3)

Then, assuming (4.7) holds, we have

$$\lim_{M_1 \to \infty} \tau_{M_1, N_K}(\lambda, \mathcal{K}) = \tau_{N_K}(\lambda, \mathcal{K}) := \min_{g \in V_{N_K}} \sqrt{\frac{\int_{\Omega} \left| [\mathcal{K}g](\boldsymbol{x}) - \lambda g(\boldsymbol{x}) \right|^2 \, d\omega(\boldsymbol{x})}{\int_{\Omega} \left| g(\boldsymbol{x}) \right|^2 \, d\omega(\boldsymbol{x})}}.$$
(B.4)

Moreover, $\tau_{N_K}(\lambda, \mathcal{K})$ is a non-increasing function of N_K and converges uniformly down to $\mathcal{J}(\mathcal{K} - \lambda)$ on compact subsets of \mathbb{C} as a function of the spectral parameter λ .

Proof. The limit (B.4) follows trivially from the convergence of matrices in (4.7). Since $V_{N_K} \subset V_{N_K+1}$, we must have that $\tau_{N_K}(\lambda, \mathcal{K})$ is a non-increasing function of N_K . By definition, we also have that $\tau_{N_K}(\lambda, \mathcal{K}) \geq \mathcal{J}(\mathcal{K} - \lambda)$ for every λ and N_K . Now let $0 < \epsilon < 1$ and choose $g \in \mathcal{D}(\mathcal{K})$ of norm 1 such that $\|(\mathcal{K} - \lambda)g\| \leq \mathcal{J}(\mathcal{K} - \lambda) + \epsilon$. Since span $\{\psi \in V_{N_K} : N_K \in \mathbb{N}\}$ forms a core of \mathcal{K} , there exists some n and $g_n \in V_n$ such that $\|(\mathcal{K} - \lambda)g_n\| \leq \|(\mathcal{K} - \lambda)g\| + \epsilon$ and $\|g - g_n\| \leq \epsilon$. We find that $\|g_n\| \geq 1 - \epsilon$ and hence that $\tau_n(\lambda, \mathcal{K}) \leq (\mathcal{J}(\mathcal{K} - \lambda) + 2\epsilon)/(1 - \epsilon)$. Since this holds for any $0 < \epsilon < 1$, we must have $\lim_{N_K \to \infty} \tau_{N_K}(\lambda, \mathcal{K}) = \mathcal{J}(\mathcal{K} - \lambda)$. Since $\mathcal{J}(\mathcal{K} - \lambda)$ is Lipschitz continuous in λ and hence continuous, we have that $\tau_{N_K}(\lambda, \mathcal{K})$ converges uniformly down to $\mathcal{J}(\mathcal{K} - \lambda)$ on compact subsets of \mathbb{C} by Dini's Theorem.

In other words, in the large data limit, we can compute $\tau_{N_K}(\lambda, \mathcal{K})$, which is at least as large as $\mathcal{J}(\mathcal{K}-\lambda)$, and converges uniformly as our truncations parameter N_K increases. To compute $\tau_{M_1,N_K}(\lambda,\mathcal{K})$, one can first diagonalize $\Psi_0^*W\Psi_0$ to compute a regularized $(\Psi_0^*W\Psi_0)^{-1/2}$ and then the problem reduces to computing a standard singular value decomposition. To turn $\tau_{N_K}(\lambda,\mathcal{K})$ into an approximation of $\sigma_{\epsilon,\mathrm{ap}}(\mathcal{K})$, we search for points where this function is less than ϵ . Suppose that $\mathrm{Grid}(N_K)$ is a sequence of finite grids such that for any $\lambda \in \mathbb{C}$, $\lim_{N_K \to \infty} \mathrm{dist}(\lambda, \mathrm{Grid}(N_K)) = 0$. For example, we could take

$$\operatorname{Grid}(N_K) = \frac{1}{N_K} \left[\mathbb{Z} + i\mathbb{Z} \right] \cap \{ z \in \mathbb{C} : |z| \le N_K \}.$$
(B.5)

In practice, one considers a grid of points over the region of interest in the complex plane. We then define

$$\Gamma_{N_K}^{\epsilon}(\mathcal{K}) := \left\{ \lambda \in \operatorname{Grid}(N_K) : \tau_{N_K}(\lambda, \mathcal{K}) < \epsilon \right\}.$$

²¹We can add the empty set as an isolated point of this metric space to cover the case that $\sigma(\mathcal{K})$ may be empty. In what follows, this is implicitly done in our algorithms since the output is eventually the empty set in such circumstances.

Our full algorithm is summarized in Algorithm 3. Note that due to the nature of the non-linear pencil in (B.3), one cannot use decompositions such as the generalized Schur decomposition (used in Algorithm 4) to speed up computations.

We can now state our convergence theorem, which says that the output of Algorithm 3 lies in $\sigma_{\epsilon,ap}(\mathcal{K})$ and converges to $\sigma_{\epsilon,ap}(\mathcal{K})$ as $M_1 \to \infty$.

Theorem B.1. Let $\epsilon > 0$. Then, $\Gamma_{N_{\mathcal{K}}}^{\epsilon}(\mathcal{K}) \subset \sigma_{\epsilon, \mathrm{ap}}(\mathcal{K})$ and

$$\lim_{N_K \to \infty} d_{AW} \left(\Gamma_{N_K}^{\epsilon}(\mathcal{K}), \sigma_{\epsilon, ap}(\mathcal{K}) \right) = 0.$$
(B.6)

In other words, we recover the full approximate point pseudospectrum without spectral pollution.

Proof. If $\lambda \in \Gamma_{N_K}^{\epsilon}(\mathcal{K})$, then $\mathcal{J}(\mathcal{K} - \lambda) \leq \tau_{N_K}(\lambda, \mathcal{K}) < \epsilon$ by Lemma B.1. It follows that $\Gamma_{N_K}^{\epsilon}(\mathcal{K}) \subset \sigma_{\epsilon,\mathrm{ap}}(\mathcal{K})$. Now suppose that $\sigma_{\epsilon,\mathrm{ap}}(\mathcal{K}) \neq \emptyset$. It follows that there exists $\lambda \in \mathbb{C}$ with $\mathcal{J}(\mathcal{K} - \lambda) < \epsilon$. Since $\mathcal{J}(\mathcal{K} - \lambda)$ is continuous in λ and $\lim_{N_K \to \infty} \operatorname{dist}(\lambda, \operatorname{Grid}(N_K)) = 0$, it follows that $\Gamma_{N_K}^{\epsilon}(\mathcal{K}) \neq \emptyset$ for large N_K . We use the characterization of the Attouch–Wets topology. Suppose that m is large such that $B_m(0) \cap \sigma_{\epsilon,\mathrm{ap}}(\mathcal{K}) \neq \emptyset$. Since $\Gamma_{N_K}^{\epsilon}(\mathcal{K}) \subset \sigma_{\epsilon,\mathrm{ap}}(\mathcal{K})$, we clearly have $\Gamma_{N_K}^{\epsilon}(\mathcal{K}) \cap B_m(0) \subset \sigma_{\epsilon,\mathrm{ap}}(\mathcal{K})$. Hence, to prove (B.6), we must show that given $\delta > 0$, there exists n_0 such that if $N_K > n_0$ then $\sigma_{\epsilon,\mathrm{ap}}(\mathcal{K}) \cap B_m(0) \subset \Gamma_{N_K}^{\epsilon}(\mathcal{K}) + B_{\delta}(0)$. Suppose for a contradiction that this statement is false. Then, there exists $\delta > 0$, $\lambda_{n_j} \in \sigma_{\epsilon,\mathrm{ap}}(\mathcal{K}) \cap B_m(0)$, and $n_j \to \infty$ such that $\operatorname{dist}(\lambda_{n_j}, \Gamma_{n_j}^{\epsilon}(\mathcal{K})) \geq \delta$. Without loss of generality, we can assume that $\lambda_{n_j} \to \lambda \in \sigma_{\epsilon,\mathrm{ap}}(\mathcal{K}) \cap B_m(0)$. There exists some z with $\mathcal{J}(\mathcal{K} - z) < \epsilon$ and $|\lambda - z| \leq \delta/2$. Let $z_{n_j} \in \operatorname{Grid}(n_j)$ such that $|z - z_{n_j}| \leq \operatorname{dist}(z, \operatorname{Grid}(n_j)) + n_j^{-1}$. Note that we must have $\lim_{n_j\to\infty} |z - z_{n_j}| = 0$. We then have

$$\tau_{n_j}(z_{n_j},\mathcal{K}) \le \left|\tau_{n_j}(z_{n_j},\mathcal{K}) - \mathcal{J}(\mathcal{K} - z_{n_j})\right| + \left|\mathcal{J}(\mathcal{K} - z) - \mathcal{J}(\mathcal{K} - z_{n_j})\right| + \underbrace{\mathcal{J}(\mathcal{K} - z)}_{<\epsilon}.$$
 (B.7)

But, $\mathcal{J}(\mathcal{K} - \lambda)$ is continuous in λ and τ_{n_j} converges uniformly to $\mathcal{J}(\mathcal{K} - \cdot)$ on compact subsets of \mathbb{C} by Lemma B.1. It follows that the first two terms on the right-hand side of (B.7) must converge to zero. Hence for large n_j , we have $\tau_{n_j}(z_{n_j}, \mathcal{K}) < \epsilon$ so that $z_{n_j} \in \Gamma_{n_j}^{\epsilon}(\mathcal{K})$. But $|z_{n_j} - \lambda| \leq |z - \lambda| + |z_{n_j} - z| \leq \delta/2 + |z - z_{n_j}|$, which is smaller than δ for large n_j , and we reach the desired contradiction.

Theorem B.1 is stated for an algorithm that uses τ_{N_K} . Strictly speaking, τ_{N_K} is only computed as $M_1 \to \infty$ (see Lemma B.1). In practice, this is not an issue since we can often estimate the accuracy of the quadrature rule for the computed inner-products by either using known rates of convergence as $M_1 \to \infty$ (see Section 4.1.3) or comparing answers for different values of M_1 . We can then combine these estimates and adaptively select M_1 based on N_K so that τ_{N_K} is sufficiently accurate. For example, if τ_{N_K} is approximated to accuracy $\mathcal{O}(N_K^{-1})$ by $\tilde{\tau}_{N_K}$ we can set $\Gamma_{N_K}^{\epsilon}(\mathcal{K}) = \{\lambda \in \operatorname{Grid}(N_K) : \tilde{\tau}_{N_K}(\lambda, \mathcal{K}) + N_K^{-1/2} < \epsilon\}$, where the $N_K^{-1/2}$ term is to ensure that it eventually dominates the quadrature error.

B.3 Recovering the full spectrum and pseudospectrum

In this subsection, we make the following additional assumption:

Assumption: span{ $\psi \in V_{N_K} : N_K \in \mathbb{N}$ } forms a core of \mathcal{K}^* .

If we have access to the matrix elements $\langle \mathcal{K}^* \psi_j, \mathcal{K}^* \psi_i \rangle$, then we can apply the techniques described in Section 4 to compute $\tau_{N_K}(\overline{\lambda}, \mathcal{K}^*)$ in the large data limit $M_1 \to \infty$. Define

$$\widehat{\Gamma}_{N_K}^{\epsilon}(\mathcal{K}) = \left\{ \lambda \in \operatorname{Grid}(N_K) : \min\{\tau_{N_K}(\lambda, \mathcal{K}), \tau_{N_K}(\overline{\lambda}, \mathcal{K}^*)\} < \epsilon \right\}.$$

The proof of Theorem B.1 can be adapted to show that $\hat{\Gamma}_{N_K}^{\epsilon}(\mathcal{K}) \subset \sigma_{\epsilon}(\mathcal{K})$ as well as the convergence $\lim_{N_K \to \infty} d_{AW}(\hat{\Gamma}_{N_K}^{\epsilon}(\mathcal{K}), \sigma_{\epsilon}(\mathcal{K})) = 0$. Unfortunately, in general, one does not have access to approximations of $\langle \mathcal{K}^* \psi_j, \mathcal{K}^* \psi_i \rangle$. Nevertheless, one can overcome this.

To compute $\sigma_{\epsilon}(\mathcal{K})$, we note that due to Theorem B.1, it is enough to compute $\sigma_{\epsilon,\mathrm{ap}}(\mathcal{K}^*)$ since $\sigma_{\epsilon}(\mathcal{K}) = \sigma_{\epsilon,\mathrm{ap}}(\mathcal{K}) \cup \{\overline{\lambda} : \lambda \in \sigma_{\epsilon,\mathrm{ap}}(\mathcal{K}^*)\}$. Let $N_1, N_2 \in \mathbb{N}$, with $N_1 \geq N_2$, and consider the matrices Ψ_0 and Ψ_1 computed using N_1 dictionary functions. Assume that (4.7) holds and let

$$L_{N_1}(\lambda) = \lim_{M_1 \to \infty} \Psi_0^* W \Psi_1(\Psi_0^* W \Psi_0)^{-1} \Psi_1^* W \Psi_0 - \lambda \Psi_1^* W \Psi_0 - \overline{\lambda} \Psi_0^* W \Psi_1 + |\lambda|^2 \Psi_0^* W \Psi_0 \in \mathbb{C}^{N_1 \times N_1}.$$

Note that this matrix can be obtained from the given data in the large data limit $M_1 \to \infty$. Let \mathcal{P}_S denote the orthogonal projection onto a subspace $S \subset L^2(\Omega, \omega)$. If $g = \sum_{j=1}^{N_2} \psi_j g_j \in V_{N_2}$, then a simple but tedious computation shows that

$$\left\langle \mathcal{P}_{V_{N_1}}(\mathcal{K}^* - \overline{\lambda})g, \mathcal{P}_{V_{N_1}}(\mathcal{K}^* - \overline{\lambda})g \right\rangle = \sum_{j,k=1}^{N_2} \overline{g_j} g_k [L_{N_1}(\lambda)]_{jk}.$$
 (B.8)

In other words, this inner-product is given by a square $N_2 \times N_2$ truncation of the matrix $L_{N_1}(\lambda) \in \mathbb{C}^{N_1 \times N_1}$. The following lemma uses the fact that (B.8) provides an increasingly more accurate approximation of the inner-product $\langle (\mathcal{K}^* - \overline{\lambda})g, (\mathcal{K}^* - \overline{\lambda})g \rangle$, as $N_1 \to \infty$.

Lemma B.2. Define $v_{N_1,N_2}(\lambda,\mathcal{K}) = \min_{g \in V_{N_2}, ||g||=1} \sqrt{\sum_{j,k=1}^{N_2} \overline{g_j} g_k [L_{N_1}(\lambda)]_{jk}}$. Then, $v_{N_1,N_2}(\lambda,\mathcal{K})$ is a non-decreasing function of N_1 and, for fixed N_2 , converges uniformly up to $\tau_{N_2}(\overline{\lambda},\mathcal{K}^*)$ on compact subsets of \mathbb{C} as a function of λ as $N_1 \to \infty$.

Proof. It is clear that $v_{N_1,N_2}(\lambda,\mathcal{K})$ is a non-decreasing function of N_1 . Since $\mathcal{P}_{V_{N_1}}$ strongly converges to the identity and $(\mathcal{K}^* - \overline{\lambda})\mathcal{P}^*_{V_{N_2}}$ acts on a finite-dimensional subspace, we also have that $\lim_{N_1 \to \infty} ||(\mathcal{P}_{V_{N_1}} - I)(\mathcal{K}^* - \overline{\lambda})\mathcal{P}^*_{V_{N_2}}|| = 0$. The uniform convergence of $v_{N_1,N_2}(\lambda,\mathcal{K})$ up to $\tau_{N_2}(\overline{\lambda},\mathcal{K}^*)$ on compact subsets of \mathbb{C} now follows from Dini's theorem. \Box

We have the following statement that shows we have inclusion and convergence.

Theorem B.2. Let $\epsilon > 0$ and define $\hat{\Gamma}_{N_2,N_1}^{\epsilon}(\mathcal{K}) = \{\lambda \in \operatorname{Grid}(N_2) : v_{N_1,N_2}(\lambda,\mathcal{K}) + 1/N_2 \leq \epsilon\}$. Then $\lim_{N_1 \to \infty} \hat{\Gamma}_{N_2,N_1}^{\epsilon}(\mathcal{K}) = \hat{\Gamma}_{N_2}^{\epsilon}(\mathcal{K}) = \{\lambda \in \operatorname{Grid}(N_2) : \tau_{N_2}(\overline{\lambda},\mathcal{K}^*) + 1/N_2 \leq \epsilon\} =: \hat{\Gamma}_{N_2}^{\epsilon}(\mathcal{K})$. Moreover, we have $\hat{\Gamma}_{N_2}^{\epsilon}(\mathcal{K}) \subset \sigma_{\epsilon,\operatorname{ap}}(\mathcal{K}^*)$ and $\lim_{N_2 \to \infty} d_{\operatorname{AW}}(\hat{\Gamma}_{N_2}^{\epsilon}(\mathcal{K}), \{\overline{\lambda} : \lambda \in \sigma_{\epsilon,\operatorname{ap}}(\mathcal{K}^*)\}) = 0$.

Proof. We prove that $\hat{\Gamma}_{N_2}^{\epsilon}(\mathcal{K}) = \lim_{N_1 \to \infty} \hat{\Gamma}_{N_2,N_1}^{\epsilon}(\mathcal{K})$ exists and is given by the set $\hat{\Gamma}_{N_2}^{\epsilon}(\mathcal{K})$ in the statement of the theorem. The rest of the proof carries over from Theorem B.1 and its proof with minor modifications. (The additional term N_2^{-1} is needed to ensure convergence to the pseudospectrum in the second limit - it is added so that we can use " \leq " instead of "<" in the definition of $\hat{\Gamma}_{N_2,N_1}^{\epsilon}$ to ensure the existence of the first limit via the following argument.) Fix $\lambda \in \operatorname{Grid}(N_2)$. If $\tau_{N_2}(\overline{\lambda}, \mathcal{K}^*) + N_2^{-1} \leq \epsilon$, then by Lemma B.2, $\upsilon_{N_1,N_2}(\lambda, \mathcal{K}) + N_2^{-1} \leq \epsilon$. It follows that $\hat{\Gamma}_{N_2}^{\epsilon}(\mathcal{K}) \subset \hat{\Gamma}_{N_2,N_1}^{\epsilon}(\mathcal{K})$. If $\tau_{N_2}(\overline{\lambda}, \mathcal{K}^*) + N_2^{-1} > \epsilon$, then since $\lim_{N_1 \to \infty} \upsilon_{N_1,N_2}(\lambda, \mathcal{K}) = \tau_{N_2}(\overline{\lambda}, \mathcal{K}^*)$, we must have $\upsilon_{N_1,N_2}(\lambda, \mathcal{K}) + N_2^{-1} > \epsilon$ for large N_1 . The theorem now follows.

Combining Theorem B.1 and Theorem B.2, we have the following theorem that shows how the full spectrum and pseudospectrum can be recovered.

Corollary B.1. For any $\epsilon > 0$, we have

$$\lim_{N_2\to\infty}\lim_{N_1\to\infty}\left[\Gamma_{N_2}^{\epsilon}(\mathcal{K})\cup\hat{\Gamma}_{N_2,N_1}^{\epsilon}(\mathcal{K})\right]=\sigma_{\epsilon}(\mathcal{K}).$$

Additionally, we have

$$\lim_{\epsilon \downarrow 0} \lim_{N_2 \to \infty} \lim_{N_1 \to \infty} \left[\Gamma_{N_2}^{\epsilon}(\mathcal{K}) \cup \hat{\Gamma}_{N_2,N_1}^{\epsilon}(\mathcal{K}) \right] = \sigma(\mathcal{K}),$$

where the convergence holds in the Attouch-Wets topology.

C Computation of rational kernel convolutions with error control

In this section, we show that the required convolutions with rational kernels can be computed rigorously with error control. Recall from (5.7) that there are two types of inner-products that we need to compute: (i) $\langle g, (\mathcal{K} - \lambda)^{-1}g \rangle$, and (ii) $\langle (\mathcal{K} - \lambda)^{-1}g, \mathcal{K}^*g \rangle$ for some observable g. Here, we show that the innerproducts can be computed with error control via the left-hand sides of (5.14) and (5.15), by adaptively selecting the truncations size N_K for a fixed smoothing parameter ϵ . Without loss of generality, we assume that g is normalized so that ||g|| = 1 and we denote $\tilde{g}_{N_K} = \Psi \boldsymbol{a}$. To compute the error bounds in the large data limit, we also use the fact that

$$h_{N_{K}} = \sum_{j=1}^{N_{K}} \left[(\Psi_{0}^{*}W\Psi_{1} - \lambda\Psi_{0}^{*}W\Psi_{0})^{-1}\Psi_{0}^{*}W\Psi_{0}\boldsymbol{a} \right]_{j}\psi_{j} = \Psi\boldsymbol{h} \approx (\mathcal{P}_{V_{N}}\mathcal{K}\mathcal{P}_{V_{N}}^{*} - \lambda I_{N})^{-1}g_{N_{K}}.$$

The following theorem shows that we can bound the error of using the left-hand sides of (5.14) and (5.15) to approximate the desired inner-products.

Theorem C.1. Let $\lambda \in \mathbb{C}$ with $|\lambda| > 1$. Consider the setup of Section 5.3 with ||g|| = 1 and define $\delta_1(N_K) = ||g - g_{N_K}||$, $\delta_2(N_K) = ||(\mathcal{K} - \lambda)(\mathcal{P}_{V_{N_K}}\mathcal{K}\mathcal{P}^*_{V_{N_K}} - \lambda I_{N_K})^{-1}g_{N_K} - g_{N_K}||$, and $\delta_3(N_K) = ||(\mathcal{P}_{V_{N_K}}\mathcal{K}\mathcal{P}^*_{V_{N_K}} - \lambda I_{N_K})^{-1}g_{N_K}||$. Then, $\lim_{N_K\to\infty} \delta_1(N_K) = \lim_{N_K\to\infty} \delta_2(N_K) = 0$ and $\delta_3(N_K)$ remains bounded as $N_K \to \infty$. Moreover, we have

$$\left| \left\langle g_{N_K}, (\mathcal{P}_{V_{N_K}} \mathcal{K} \mathcal{P}_{V_{N_K}}^* - \lambda I_{N_K})^{-1} g_{N_K} \right\rangle - \left\langle g, (\mathcal{K} - \lambda)^{-1} g \right\rangle \right| \le \frac{\delta_1(N_K) + \delta_2(N_K)}{|\lambda| - 1} + \delta_1(N_K) \delta_3(N_K),$$
$$\left| \left\langle (\mathcal{P}_{V_{N_K}} \mathcal{K} \mathcal{P}_{V_{N_K}}^* - \lambda I_{N_K})^{-1} g_{N_K}, \mathcal{K}^* g_{N_K} \right\rangle - \left\langle (\mathcal{K} - \lambda)^{-1} g, \mathcal{K}^* g \right\rangle \right| \le \frac{\delta_1(N_K) + \delta_2(N_K)}{|\lambda| - 1} + \delta_1(N_K) \delta_3(N_K).$$

Assuming (4.7), $\delta_2(N_K)$ and $\delta_3(N_K)$ can be computed in the large data limit via

$$\delta_2(N_K)^2 = \lim_{M_1 \to \infty} \boldsymbol{h}^* \Psi_0^* W \Psi_0 \boldsymbol{h} \cdot \operatorname{res}(\lambda, h_{N_K})^2 - 2\operatorname{Re}\left(\boldsymbol{a}^* (\Psi_0^* W \Psi_1 - \lambda \Psi_0^* W \Psi_0) \boldsymbol{h}\right) + \boldsymbol{a}^* \Psi_0^* W \Psi_0 \boldsymbol{a}, \quad (C.1)$$

$$\delta_3(N_K)^2 = \lim_{M_1 \to \infty} \boldsymbol{h}^* \Psi_0^* W \Psi_0 \boldsymbol{h}.$$
(C.2)

Proof. First, by assumption, we have $\lim_{N_K\to\infty} \delta_1(N_K) = 0$. Using this, together with Theorem 5.1 and the fact that \mathcal{K} is bounded, we must have $\lim_{N_K\to\infty} \delta_2(N_K) = 0$. Similarly we must have that $\delta_3(N_K)$ remains bounded as $N_K \to \infty$. Since $|\lambda| > 1$ and $||\mathcal{K}|| = 1$, it follows from the arguments concerning the numerical range in Section 5.2.2 that $||(\mathcal{K} - \lambda)^{-1}|| \leq 1/(|\lambda| - 1)$. It follows that

$$\begin{split} \|(\mathcal{P}_{V_{N_{K}}}\mathcal{K}\mathcal{P}_{V_{N_{K}}}^{*} - \lambda I_{N_{K}})^{-1}g_{N_{K}} - (\mathcal{K} - \lambda)^{-1}g\| &\leq \frac{\|(\mathcal{K} - \lambda)(\mathcal{P}_{V_{N_{K}}}\mathcal{K}\mathcal{P}_{V_{N_{K}}}^{*} - \lambda I_{N_{K}})^{-1}g_{N_{K}} - g\|}{|\lambda| - 1} \\ &\leq \frac{\|(\mathcal{K} - \lambda)(\mathcal{P}_{V_{N_{K}}}\mathcal{K}\mathcal{P}_{V_{N_{K}}}^{*} - \lambda I_{N_{K}})^{-1}g_{N_{K}} - g_{N_{K}}\| + \|g - g_{N_{K}}\|}{|\lambda| - 1} \\ &\leq \frac{\delta_{1}(N_{K}) + \delta_{2}(N_{K})}{|\lambda| - 1}. \end{split}$$

We now re-write the following inner-product

$$\left\langle g_{N_K}, (\mathcal{P}_{V_{N_K}}\mathcal{K}\mathcal{P}^*_{V_{N_K}} - \lambda I_{N_K})^{-1}g_{N_K} \right\rangle = \left\langle g, (\mathcal{K} - \lambda)^{-1}g \right\rangle + \left\langle g_{N_K} - g, (\mathcal{P}_{V_{N_K}}\mathcal{K}\mathcal{P}^*_{V_{N_K}} - \lambda I_{N_K})^{-1}g_{N_K} \right\rangle$$
$$+ \left\langle g, (\mathcal{P}_{V_{N_K}}\mathcal{K}\mathcal{P}^*_{V_{N_K}} - \lambda I_{N_K})^{-1}g_{N_K} - (\mathcal{K} - \lambda)^{-1}g \right\rangle.$$

Since ||g|| = 1, it follows by the Cauchy–Schwarz inequality that

$$\left| \left\langle g_{N_K}, (\mathcal{P}_{V_{N_K}} \mathcal{K} \mathcal{P}^*_{V_{N_K}} - \lambda I_{N_K})^{-1} g_{N_K} \right\rangle - \left\langle g, (\mathcal{K} - \lambda)^{-1} g \right\rangle \right| \leq \frac{\delta_1(N_K) + \delta_2(N_K)}{|\lambda| - 1} + \delta_1(N_K) \left\| (\mathcal{P}_{V_{N_K}} \mathcal{K} \mathcal{P}^*_{V_{N_K}} - \lambda I_{N_K})^{-1} g_{N_K} \right\|.$$

Similarly, since $\|\mathcal{K}^*\| \leq 1$, we obtain

$$\begin{aligned} \left| \left\langle (\mathcal{P}_{V_{N_K}} \mathcal{K} \mathcal{P}^*_{V_{N_K}} - \lambda I_{N_K})^{-1} g_{N_K}, \mathcal{K}^* g_{N_K} \right\rangle - \left\langle (\mathcal{K} - \lambda)^{-1} g, \mathcal{K}^* g \right\rangle \right| &\leq \frac{\delta_1(N_K) + \delta_2(N_K)}{|\lambda| - 1} \\ &+ \delta_1(N_K) \left\| (\mathcal{P}_{V_{N_K}} \mathcal{K} \mathcal{P}^*_{V_{N_K}} - \lambda I_{N_K})^{-1} g_{N_K} \right\| \end{aligned}$$

This proves the upper bounds in the theorem. The equalities in (C.1) and (C.2) follow from expanding the inner-products and from the definition of h.

From Theorem C.1, we see that if $\delta_1(N_K)$ is known, then we can compute the inner-products $\langle g, (\mathcal{K} - \lambda)^{-1}g \rangle$ and $\langle (\mathcal{K} - \lambda)^{-1}g, \mathcal{K}^*g \rangle$ to any desired accuracy by adaptively selecting N_K . Moreover, the error bounds in Theorem C.1 can be computed in $\mathcal{O}(N_K^2)$ operations without the generalized Schur decomposition. In practice, we increase N_K , keeping track of the computed inner-product, until convergence is apparent.

References

- B. Adcock and A. C. Hansen. Stable reconstructions in Hilbert spaces and the resolution of the Gibbs phenomenon. Appl. Comput. Harm. Anal., 32(3):357–388, 2012.
- [2] H. Arbabi and I. Mezic. Ergodic theory, dynamic mode decomposition, and computation of spectral properties of the Koopman operator. SIAM J. Appl. Dyn. Syst., 16(4):2096–2126, 2017.
- [3] H. Arbabi and I. Mezić. Study of dynamics in post-transient flows using Koopman mode decomposition. *Phys. Rev. Fluids*, 2(12):124402, 2017.
- [4] V. I. Arnold. Mathematical Methods of Classical Mechanics. Springer-Verlag, New York,, 1989.
- [5] V. I. Arnold and A. Avez. Ergodic Problems of Classical Mechanics, volume 9. New York, Benjamin, 1968.
- [6] P. J. Baddoo, B. Herrmann, B. J. McKeon, and S. L. Brunton. Kernel learning for robust dynamic mode decomposition: Linear and nonlinear disambiguation optimization (LANDO). arXiv preprint arXiv:2106.01510, 2021.
- [7] J. Basley, L. Pastur, F. Lusseyran, T. M. Faure, and N. Delprat. Experimental investigation of global structures in an incompressible cavity flow using time-resolved PIV. *Experiments in Fluids*, 50(4):905–918, 2011.
- [8] O. Beckstein, S. Fan, R. J. Gowers, M. Matta, and L. Wang. AdK equilibrium dataset. https://www. mdanalysis.org/MDAnalysisData/adk_equilibrium.html.
- [9] G. Beer. Topologies on Closed and Closed Convex Sets, volume 268. Springer Science & Business Media, 1993.
- [10] M. Belkin. Approximation beats concentration? An approximation view on inference with smooth radial kernels. In *Conference On Learning Theory*, pages 1348–1361. PMLR, 2018.
- [11] P. Benner, S. Gugercin, and K. Willcox. A survey of projection-based model reduction methods for parametric dynamical systems. SIAM Rev., 57(4):483–531, 2015.
- [12] E. Berger, M. Sastuba, D. Vogt, B. Jung, and H. Ben Amor. Estimation of perturbations in robotic behavior using dynamic mode decomposition. Adv. Robot., 29(5):331–343, 2015.
- [13] P. Billingsley. Convergence of Probability Measures. John Wiley & Sons, second edition, 1999.
- [14] G. D. Birkhoff. Proof of the ergodic theorem. Proc. Nat. Acad. Sci., 17(12):656–660, 1931.
- [15] A. Böttcher and B. Silbermann. The finite section method for Toeplitz operators on the quarter-plane with piecewise continuous symbols. *Mathematische Nachrichten*, 110(1):279–291, 1983.
- [16] D. Bruder, B. Gillespie, C. D. Remy, and R. Vasudevan. Modeling and control of soft robots using the Koopman operator and model predictive control. arXiv preprint arXiv:1902.02827, 2019.
- [17] B. W. Brunton, L. A. Johnson, J. G. Ojemann, and J. N. Kutz. Extracting spatial-temporal coherent patterns in large-scale neural recordings using dynamic mode decomposition. J. Neuro. Meth., 258:1–15, 2016.
- [18] S. L. Brunton, B. W. Brunton, J. L. Proctor, E. Kaiser, and J. N. Kutz. Chaos as an intermittently forced linear system. *Nature Commun.*, 8(1):1–9, 2017.
- [19] S. L. Brunton, B. W. Brunton, J. L. Proctor, and J. N. Kutz. Koopman invariant subspaces and finite linear representations of nonlinear dynamical systems for control. *PloS one*, 11(2):e0150171, 2016.
- [20] S. L. Brunton, M. Budišić, E. Kaiser, and J. N. Kutz. Modern Koopman theory for dynamical systems. arXiv preprint arXiv:2102.12086, 2021.
- [21] S. L. Brunton and J. N. Kutz. Data-driven science and engineering: Machine learning, dynamical systems, and control. Cambridge University Press, 2019.
- [22] S. L. Brunton, J. L. Proctor, and J. N. Kutz. Discovering governing equations from data by sparse identification of nonlinear dynamical systems. Proc. Nat. Acad. Sci., 113(15):3932–3937, 2016.
- [23] M. Budišić, R. Mohr, and I. Mezić. Applied Koopmanism. Chaos, 22(4):047510, 2012.
- [24] H.-J. Bungartz and M. Griebel. Sparse grids. Acta Numer., 13:147–269, 2004.
- [25] D. Burov, D. Giannakis, K. Manohar, and A. Stuart. Kernel analog forecasting: Multiscale test problems. Multi. Model. Sim., 19(2):1011–1040, 2021.
- [26] R. E. Caflisch. Monte Carlo and quasi-Monte Carlo methods. Acta Numer., 7:1–49, 1998.
- [27] K. K. Chen, J. H. Tu, and C. W. Rowley. Variants of dynamic mode decomposition: boundary condition, Koopman, and Fourier analyses. J. Nonl. Sci., 22(6):887–915, 2012.
- [28] R. O. Dror, R. M. Dirks, J. Grossman, H. Xu, and D. E. Shaw. Biomolecular simulation: a computational microscope for molecular biology. Ann. Rev. Biophys., 41:429–452, 2012.
- [29] B. A. Dubrovin, A. T. Fomenko, and S. P. Novikov. Modern Geometry Methods and Applications Part I. The Geometry of Surfaces, Transformation Groups, and Fields, volume 104. Springer Science & Business Media, 21984.
- [30] D. Dũng, V. Temlyakov, and T. Ullrich. Hyperbolic Cross Approximation. Springer, 2018.
- [31] E. S. Epstein. Stochastic dynamic prediction. Tellus, 21(6):739-759, 1969.

- [32] L. Fejér. Sur les fonctions bornées et intégrables. C.R. Acad. Sci. Paris, pages 984–987, 1900.
- [33] M. Ghil, M. Allen, M. Dettinger, K. Ide, D. Kondrashov, M. Mann, A. W. Robertson, A. Saunders, Y. Tian, F. Varadi, et al. Advanced spectral methods for climatic time series. *Rev. Geophys.*, 40(1):3–1, 2002.
- [34] D. Giannakis. Data-driven spectral decomposition and forecasting of ergodic dynamical systems. Appl. Comput. Harm. Anal., 47(2):338–396, 2019.
- [35] D. Giannakis, A. Henriksen, J. A. Tropp, and R. Ward. Learning to forecast dynamical systems from streaming data. arXiv preprint arXiv:2109.09703, 2021.
- [36] R. N. Goldberg, Y. B. Tewari, and T. N. Bhat. Thermodynamics of enzyme-catalyzed reactions—a database for quantitative biochemistry. *Bioinfo.*, 20(16):2874–2877, 2004.
- [37] D. Gottlieb and C.-W. Shu. On the Gibbs phenomenon and its resolution. SIAM Rev., 39(4):644–668, 1997.
- [38] M. Guo and J. S. Hesthaven. Data-driven reduced order modeling for time-dependent problems. Comput. Meth. Appl. Mech. Eng., 345:75–99, 2019.
- [39] P. R. Halmos. Lectures on Ergodic Theory. Courier Dover Publications, 2017.
- [40] T. Hastie, R. Tibshirani, and J. Friedman. The Elements of Statistical Learning. Springer-Verlag, 2009.
- [41] J. S. Hesthaven. Numerical Methods for Conservation Laws: From Analysis to Algorithms. SIAM, 2017.
- [42] A. J. Hey, S. Tansley, K. M. Tolle, et al. The fourth paradigm: data-intensive scientific discovery, volume 1. Microsoft research Redmond, WA, 2009.
- [43] R. C. Hilborn et al. Chaos and Nonlinear Dynamics: An Introduction for Scientists and Engineers. Oxford University Press, 2nd edition, 2004.
- [44] A. G. Kachurovskii. The rate of convergence in ergodic theorems. Russian Math. Sur., 51(4):653–703, 1996.
- [45] E. Kaiser, J. N. Kutz, and S. L. Brunton. Data-driven discovery of Koopman eigenfunctions for control. arXiv preprint arXiv:1707.01146, 2017.
- [46] R. E. Kalman. Mathematical description of linear dynamical systems. J. Soc. Ind. Appl. Math., 1(2):152– 192, 1963.
- [47] Y. Katznelson. An Introduction to Harmonic Analysis. Cambridge University Press, 2004.
- [48] S. Klus, F. Nüske, P. Koltai, H. Wu, I. Kevrekidis, C. Schütte, and F. Noé. Data-driven model reduction and transfer operator approximation. J. Nonlin. Sci., 28(3):985–1010, 2018.
- [49] S. Klus, F. Nüske, S. Peitz, J.-H. Niemann, C. Clementi, and C. Schütte. Data-driven approximation of the Koopman generator: Model reduction, system identification, and control. *Phys. D: Nonl. Pheno.*, 406:132416, 2020.
- [50] S. Klus, I. Schuster, and K. Muandet. Eigendecompositions of transfer operators in reproducing kernel Hilbert spaces. J. Nonlin. Sci., 30(1):283–315, 2020.
- [51] R. Koch, M. Sanjosé, and S. Moreau. Large-eddy simulation of a linear compressor cascade with tip gap: Aerodynamic and acoustic analysis. In AIAA AVIATION 2021 FORUM, page 2312, 2021.
- [52] B. Koopman and J. v. Neumann. Dynamical systems of continuous spectra. Proc. Nat. Acad. Sci. USA, 18(3):255, 1932.
- [53] B. O. Koopman. Hamiltonian systems and transformation in Hilbert space. Proc. Nat. Acad. Sci. USA, 17(5):315, 1931.
- [54] M. Korda and I. Mezić. On convergence of extended dynamic mode decomposition to the Koopman operator. J. Nonlin. Sci., 28(2):687–710, 2018.
- [55] M. Korda, M. Putinar, and I. Mezić. Data-driven spectral analysis of the Koopman operator. Appl. Comput. Harm. Anal., 48(2):599–629, 2020.
- [56] J. N. Kutz, S. L. Brunton, B. W. Brunton, and J. L. Proctor. Dynamic mode decomposition: data-driven modeling of complex systems. SIAM, 2016.
- [57] R. Levien and S. Tan. Double pendulum: An experiment in chaos. Amer. J. Phys., 61(11):1038–1044, 1993.
- [58] M. Lewin and É. Séré. Spectral pollution and how to avoid it. Proc. London Math. Soc., 100(3):864–900, 2010.
- [59] Q. Li, F. Dietrich, E. M. Bollt, and I. G. Kevrekidis. Extended dynamic mode decomposition with dictionary learning: A data-driven adaptive spectral decomposition of the Koopman operator. *Chaos*, 27(10):103111, 2017.
- [60] E. N. Lorenz. Deterministic nonperiodic flow. J. Atmo. Sci., 20(2):130-141, 1963.
- [61] B. Lusch, J. N. Kutz, and S. L. Brunton. Deep learning for universal linear embeddings of nonlinear dynamics. *Nature Commun.*, 9(1):1–10, 2018.
- [62] J. Mann and J. N. Kutz. Dynamic mode decomposition for financial trading strategies. Quant. Finance, 16(11):1643–1655, 2016.
- [63] A. Mardt, L. Pasquali, H. Wu, and F. Noé. VAMPnets for deep learning of molecular kinetics. Nature Commun., 9(1):1–11, 2018.
- [64] I. Mezić. Spectral properties of dynamical systems, model reduction and decompositions. Nonlin. Dyn., 41(1):309–325, 2005.

- [65] I. Mezić. Analysis of fluid flows via spectral properties of the Koopman operator. Ann. Rev. Fluid Mech., 45:357–378, 2013.
- [66] M. Mohri, A. Rostamizadeh, and A. Talwalkar. Foundations of Machine Learning. MIT press, 2018.
- [67] S. Moon, B.-S. Han, J. Park, J. M. Seo, and J.-J. Baik. Periodicity and chaos of high-order Lorenz systems. *Inter. J. Bifur. Chaos*, 27(11):1750176, 2017.
- [68] B. S. Nagy, C. Foias, H. Bercovici, and L. Kérchy. Harmonic analysis of operators on Hilbert space. Springer Science & Business Media, 2010.
- [69] F. Nuske, B. G. Keller, G. Pérez-Hernández, A. S. Mey, and F. Noé. Variational approach to molecular kinetics. J. Chem. Theory Comput., 10(4):1739–1752, 2014.
- [70] S. E. Otto and C. W. Rowley. Linearly recurrent autoencoder networks for learning dynamics. SIAM J. Appl. Dyn. Syst., 18(1):558–593, 2019.
- [71] R. Parker. Acoustic resonances and blade vibration in axial flow compressors. J. Sound Vibr., 92(4):529–539, 1984.
- [72] N. Peake and A. B. Parry. Modern challenges facing turbomachinery aeroacoustics. Ann. Rev. Fluid Mech., 44:227–248, 2012.
- [73] H. Poincaré. Les méthodes nouvelles de la mécanique céleste, volume 3. Gauthier-Villars, 1899.
- [74] J. L. Proctor and P. A. Eckhoff. Discovering dynamic patterns from infectious disease data using dynamic mode decomposition. *International Health*, 7(2):139–145, 2015.
- [75] G. Ramachandran, C. Ramakrishnan, and V. Sasisekharan. Stereochemistry of polypeptide chain configurations. J. Mole. Bio., 7(1):95–99, 1963.
- [76] M. Reed and B. Simon. Methods of Modern Mathematical Physics. I. Academic Press, New York, second edition, 1980.
- [77] S. Roch and B. Silbermann. C*-algebra techniques in numerical analysis. J. Oper. Theory, pages 241–280, 1996.
- [78] L. J. Rogers. Second memoir on the expansion of certain infinite products. Proc. Lond. Math. Soc., 25:318– 343, 1893/94.
- [79] C. W. Rowley, I. Mezić, S. Bagheri, P. Schlatter, and D. S. Henningson. Spectral analysis of nonlinear flows. J. Fluid Mech., 641:115–127, 2009.
- [80] S. H. Rudy, S. L. Brunton, J. L. Proctor, and J. N. Kutz. Data-driven discovery of partial differential equations. Sci. Adv., 3(4):e1602614, 2017.
- [81] B. Saltzman. Finite amplitude free convection as an initial value problem I. J. Atmo. Sci., 19(4):329–341, 1962.
- [82] P. J. Schmid. Dynamic mode decomposition of numerical and experimental data. J. Fluid Mech., 656:5–28, 2010.
- [83] M. Schmidt and H. Lipson. Distilling free-form natural laws from experimental data. science, 324(5923):81– 85, 2009.
- [84] B. Scholkopf. The kernel trick for distances. Adv. Neur. Info. Proc. Syst., pages 301–307, 2001.
- [85] C. R. Schwantes and V. S. Pande. Improvements in Markov state model construction reveal many non-native interactions in the folding of NTL9. J. Chem. Theory Comput., 9(4):2000–2009, 2013.
- [86] C. R. Schwantes and V. S. Pande. Modeling molecular kinetics with tICA and the kernel trick. J. Chem. Theory Comput., 11(2):600–608, 2015.
- [87] S. L. Seyler and O. Beckstein. Sampling large conformational transitions: Adenylate Kinase as a testing ground. *Mole. Sim.*, 40(10-11):855–877, 2014.
- [88] E. Shargorodsky. On the level sets of the resolvent norm of a linear operator. Bull. Lon. Math. Soc., 40(3):493–504, 2008.
- [89] D. E. Shaw, R. O. Dror, J. K. Salmon, J. Grossman, K. M. Mackenzie, J. A. Bank, C. Young, M. M. Deneroff, B. Batson, K. J. Bowers, et al. Millisecond-scale molecular dynamics simulations on Anton. In Proceedings of the conference on high performance computing networking, storage and analysis, pages 1–11, 2009.
- [90] B.-W. Shen. Nonlinear feedback in a five-dimensional Lorenz model. J. Atmo. Sci., 71(5):1701–1723, 2014.
- [91] B.-W. Shen. Nonlinear feedback in a six-dimensional Lorenz model: impact of an additional heating term. Nonlin. Proc. Geophys., 22(6):749–764, 2015.
- [92] P. C. Shields. The Theory of Bernoulli Shifts. University of Chicago Press, Chicago, 1973.
- [93] B. Simon. CMV matrices: Five years after. J. Comput. Appl. Math., 208(1):120-154, 2007.
- [94] C. S. Stefan Klus, Péter Koltai. On the numerical approximation of the Perron-Frobenius and Koopman operator. J. Comput. Dyn., 3(1):51–79, 2016.
- [95] E. M. Stein and R. Shakarchi. Real Analysis: Measure Theory, Integration, and Hilbert Spaces. Princeton University Press, 2009.
- [96] G. W. Stewart and J.-g. Sun. Matrix perturbation theory. Academic Press, New York, 1990.

- [97] A. Stuart and A. R. Humphries. Dynamical Systems and Numerical Analysis, volume 2. Cambridge University Press, 1998.
- [98] Y. Susuki and I. Mezic. Nonlinear Koopman modes and coherency identification of coupled swing dynamics. *IEEE Transactions on Power Systems*, 26(4):1894–1904, 2011.
- [99] Y. Susuki, I. Mezić, and T. Hikihara. Coherent swing instability of power grids. J. Nonlin. Sci., 21(3):403– 439, 2011.
- [100] E. Tadmor. Filters, mollifiers and the computation of the Gibbs phenomenon. Acta Numer., 16:305–378, 2007.
- [101] K. Taira, S. L. Brunton, S. T. Dawson, C. W. Rowley, T. Colonius, B. J. McKeon, O. T. Schmidt, S. Gordeyev, V. Theofilis, and L. S. Ukeiley. Modal analysis of fluid flows: An overview. AIAA J., 55(12):4013–4041, 2017.
- [102] L. N. Trefethen and M. Embree. Spectra and Pseudospectra: The Behavior of Nonnormal Matrices and Operators. Princeton University Press, 2005.
- [103] L. N. Trefethen, A. E. Trefethen, S. C. Reddy, and T. A. Driscoll. Hydrodynamic stability without eigenvalues. Science, 261(5121):578–584, 1993.
- [104] L. N. Trefethen and J. Weideman. The exponentially convergent trapezoidal rule. SIAM Review, 56(3):385– 458, 2014.
- [105] J. H. Tu, C. W. Rowley, D. M. Luchtenburg, S. L. Brunton, and J. N. Kutz. On dynamic mode decomposition: Theory and applications. J. Comput. Dyn., 1(2):391–421, 2014.
- [106] H. Vandeven. Family of spectral filters for discontinuous problems. J. Sci. Comput., 6(2):159–192, 1991.
- [107] P. Walters. An introduction to Ergodic Theory, volume 79. Springer Science & Business Media, 2000.
- [108] E. Wegert. Visual Complex Functions: An Introduction with Phase Portraits. Springer Science & Business Media, 2012.
- [109] P. Welch. The use of fast Fourier transform for the estimation of power spectra: a method based on time averaging over short, modified periodograms. *IEEE Trans. Audio Electro.*, 15(2):70–73, 1967.
- [110] M. O. Williams, I. G. Kevrekidis, and C. W. Rowley. A data-driven approximation of the Koopman operator: Extending dynamic mode decomposition. J. Nonlin. Sci., 25(6):1307–1346, 2015.
- [111] M. O. Williams, C. W. Rowley, and I. G. Kevrekidis. A kernel-based method for data-driven Koopman spectral analysis. J. Comput. Dyn., 2(2):247, 2015.
- [112] B. Woodley and N. Peake. Resonant acoustic frequencies of a tandem cascade. Part 2. Rotating blade rows. J. Fluid Mech., 393:241–256, 1999.
- [113] E. Yeung, S. Kundu, and N. Hodas. Learning deep neural network representations for Koopman operators of nonlinear dynamical systems. In 2019 American Control Conference (ACC), pages 4832–4839. IEEE, 2019.
- [114] G. M. Zaslavsky. Chaos, fractional kinetics, and anomalous transport. Phys. Reports, 371(6):461–580, 2002.
- [115] Z. Zhao and D. Giannakis. Analog forecasting with dynamics-adapted kernels. Nonlin., 29(9):2888, 2016.