New Tsallis holographic dark energy with apparent horizon as IR-cutoff in non-flat Universe

Nisha Muttathazhathu Ali¹, Pankaj², Umesh Kumar Sharma³, Suresh Kumar P⁴, Shikha Srivastava⁵

^{1,3,4}Department of Mathematics, Institute of Applied Sciences and Humanities, GLA University, Mathura-281 406, Uttar Pradesh, India ^{1,2}IT Dept.(Math Section), University of Technology and Applied Sciences-HCT,

Muscat-33, Oman

⁴IT Dept.(Math Section), University of Technology and Applied Sciences-Salalah,

Oman

⁵Department of Mathematics, Aligarh Muslim University, Aligarh-202002, Uttar Pradesh, India

¹E-mail: nisha.ma123@gmail.com ²E-mail: pankaj.fellow@yahoo.co.in ³E-mail: sharma.umesh@gla.ac.in ⁴E-mail: sureshharinirahav@gmail.com ⁵E-mail: shikha.azm06@gmail.com

Abstract

New Tsallis holographic dark energy with apparent horizon as IR-cutoff studied by considering non-flat Friedmann-Lemaitre-Robertson-Walker metric. The accelerating expansion phase of the Universe is described by using deceleration parameter, equation of state parameter and density parameter by using different values of NTHDE parameter " δ ". The NTHDE Universe's transition from a decelerated to an accelerated expanding phase is described by the smooth graph of deceleration parameter. Depending on distinct values of Tsallis parameter " δ ", we have explored the quintessence behavior of the equation of state parameter. We used Hubble data sets obtained using Cosmic Chronometeric methods and distance modulus measurement of Type Ia Supernova to fit the NTHDE parameters. Stability of our model by analyzing the squared speed of sound investigated as well.

Keywords: NTHDE, Apparent horizon, Quintessence, Non-flat FLRW-Universe

1 Introduction

The Universe has undergone early-time decelerated and late-time accelerated expansion eras, according to observational data from the last two decades [1,2]. There are two major paths to follow in order to explain the reason. Inflation or the dark energy (DE) is the first path, while keeping general relativity as the gravitational theory [3–7]. The second path is to develop expanded and modified gravitational theories based on extra degrees of freedom that trigger acceleration while maintaining general relativity as a particular limit [8–13].

The holographic dark energy (HDE) model is one of a series of DE models that may be used to solve questions regarding the nature of DE [14–21]. In the context of quantum gravity, it is postulated on the grounds of the holographic principle [22,23]. According to this concept, the number of degrees of freedom in a physical system should scale with its enclosing area rather than it's volume [24]. The HDE with apparent and event horizons, has been widely utilized and their behavior and dependability have been validated using various cosmological parameters. The HDE models based on generalized

entropy can provide substantial explanation for the Universe expansion [25–42].

Tsallis entropy [43, 44] is an extension of the Boltzmann-Gibbs entropy to non-extensive systems [45, 46]. It is a generalized entropy measure that has been used to investigate various gravitational and cosmological implications. As a single-parameter entropy, the generalized entropy is described as [45, 46]

$$S_Q^T = \frac{2 \exp\left(\frac{\delta S_{BH}}{2}\right) \sinh\left(\frac{\delta S_{BH}}{2}\right)}{\delta},\tag{1}$$

where δ is an unknown parameter and S_{BH} is the Benkestian entropy. As a result of this entropy and the holographic dark energy theory, a novel model of DE called New Tsallis holographic dark energy (NTHDE) [46] is proposed with significant characteristics.

Several typical questions arise while studying the Universe's dark energy. Curvature of our Universe is one of the interesting topic. When discussing the evolution of our Universe, the "past, present, and future", the curvature k plays a crucial part in the Friedmann equation. the three unique possibilities of k = -1, 0, 1, which might be "open, flat, or closed". Due to the involvement of positive/negative spatial curvature, certain considerations support the hypothesis of non-flat geometry. This problem can be investigated by determining the Universe spatial curvature, which is a quantity that describes the deviation of the Universe's history geometry from flat space geometry [47]. The curvature parameter Ω_k , currently quantifies the useful addition mode of spatial curvature to the Universe energy density. The positive and negative values of Ω_k contributes spatially open and closed Universe respectively. The cosmological parameters results Planck measurements of the CMB anisotropies referred the constraint $\Omega_k = -0.044_{-0.015}^{+0.018}$ [48]. It is also worth noting that in non-flat geometry, closed Universe models have significantly higher lensing amplitudes than the ΛCDM model [48]. In either case, the influence of spatial curvature on the evolution of the Universe is the reason why a significant number of researches have been drawn to uncover probable limitations on Ω_k from both current and future cosmic perspectives.

From the above studies, the goal of our research is to build a NTHDE in a non-flat Universe with an IR-cutoff as the apparent horizon. After introduction the basic equations of NTHDE in a nonflat Friedmann-Lemaitre-Robertson-Walker (FLRW) Universe are derived. Through section 3 cosmic evolution in view of equation of state and density parameter (DP) are described. Section 4 is dedicated to the data analysis by using observational Hubble and SNIa data sets. The stability of the model is discussed under section 5. At the end, the result concluded in section 6.

2 NTHDE in non-flat Universe

The Universe is isotropic and homogeneous in large scale. The FLRW metric is the greatest match to describe the non-flat Universe's geometry. It's equation is:

$$ds^{2} = -dt^{2} + a^{2}(t) \left[\frac{dr^{2}}{1 - kr^{2}} + r^{2}d\Omega^{2} \right],$$
(2)

where a(t) is the scale factor of the Universe and spatial curvature k = -1, 0, 1 corresponds to closed, flat and open Universe respectively.

Since the HDE hypothesis together with the Tsallis entropy content [49] of black hole claims that if the present accelerated Universe handled by the energy of vacuum (ρ_{Λ}^{T}) , then the amount of stored energy in a L^3 size box must be less than the same size black hole energy [46], leads to get the vacuum energy ρ_{Λ}^T as

$$\Lambda^4 \equiv \rho_\Lambda^T \propto \frac{S_Q^T}{L^4},\tag{3}$$

In our study we considered apparent horizon as the IR-cutoff, then the horizon length L or radius \tilde{r}_A is given by [50–53],

$$\tilde{r}_A = \frac{1}{\sqrt{\frac{k}{a^2} + H^2}},\tag{4}$$

hence we get the NTHDE density as

$$\rho_{\Lambda}^{T} = \frac{2D^{2}\rho_{c}}{X} \left(\Omega_{k}+1\right)^{2} \exp\left(\frac{X}{2\left(\Omega_{k}+1\right)}\right) \sinh\left(\frac{X}{2\left(\Omega_{k}+1\right)}\right),\tag{5}$$

where $D^2 = \pi T^2$ (T^2 is constant), $\rho_c = \frac{3H^2}{8\pi}$ and $X = \frac{\delta\pi}{H^2}$ with δ , known in the most recent research as Tsallis parameter. Obviously equation (5) correlates with NHDE in a flat Universe for the case $\Omega_k = 0$ [46]. For the described metric, by including NTHDE density and dark matter density Friedmann's equations adopt the following forms

$$H^2 + \frac{k}{a^2} = \frac{8\pi}{3} G\left(\rho_{\Lambda}^T + \rho_m\right),\tag{6}$$

$$H^{2} + \frac{2\dot{H}}{3} + \frac{k}{3a^{2}} = \frac{-8\pi}{3}Gp_{\Lambda}^{T},$$
(7)

where p_{Λ}^{T} is the pressure of NTHDE. We describe the non-relativistic matter-energy DP (Ω_m) , dark energy DP (Ω_D) and spatial curvature DP (Ω_k) as

$$\Omega_m = \frac{8\pi G}{3H^2} \rho_m, \qquad \Omega_D = \frac{8\pi G}{3H^2} \rho_\Lambda^T, \qquad \Omega_k = \frac{k}{a^2 H^2}.$$
(8)

As a result, the equation can be rewritten as

$$\Omega_k + 1 = \Omega_m + \Omega_D. \tag{9}$$

The conservation law for NTHDE and matter are defined as

$$\dot{\rho}_{\Lambda}^{T} + 3\left(1 + \omega_{\Lambda}^{T}\right)\rho_{\Lambda}^{T}H = 0, \qquad (10)$$

$$\dot{\rho}_m + 3\rho_m H = 0,\tag{11}$$

where $\omega_{\Lambda}^{T} = \frac{p_{\Lambda}^{T}}{\rho_{\Lambda}^{T}}$ is the equation of state(EoS) of NTHDE. To derive the behavior of NTHDE, differentiate the equation (5) with respect to the cosmic time t, we get

$$\dot{\rho}_{\Lambda}^{T} = 2H^{3} \left(\frac{\dot{H}}{H^{2}} - \Omega_{k} \right) \left(\frac{2\rho_{\Lambda}^{T}}{H^{2}(\Omega_{k}+1)} \left(1 - \frac{X}{4(\Omega_{k}+1)} \right) - \frac{3T^{2}}{8} \exp\left(\frac{X}{2(\Omega_{k}+1)} \right) \cosh\left(\frac{X}{2(\Omega_{k}+1)} \right) \right). \tag{12}$$

Now the equation (7) and equation (8) together provides

$$\frac{\dot{H}}{H^2} = \frac{-3}{2} \left(\omega_{\Lambda}^T \Omega_D + \frac{\Omega_k}{3} + 1 \right),\tag{13}$$

hence the equation for deceleration parameter(q) is discovered as

$$q = -\frac{\dot{H}}{H^2} - 1 = \frac{1}{2} \left(3\omega_{\Lambda}^T \Omega_D + \Omega_k + 1 \right).$$
(14)

Making use of equations (5), (10) and (12), we get the EoS parameter(ω_{Λ}^{T}) as

$$\omega_{\Lambda}^{T} = \frac{1}{3} \left(\frac{\delta \pi (\dot{H} + H^{2}) \left(1 + \coth \left(\frac{X}{2(\Omega_{k} + 1)} \right) \right)}{H^{4}(\Omega_{k} + 1)^{2}} - \frac{\delta \pi \left(1 + \coth \left(\frac{X}{2(\Omega_{k} + 1)} \right) \right) + 4(\dot{H} + H^{2})}{H^{2}(\Omega_{k} + 1)} + 1 \right).$$
(15)

In light of equations (5) and (8), the DP of NTHDE can also be written as

$$\Omega_D = \frac{2T^2 H^2}{\delta} \left(\Omega_k + 1\right)^2 \exp\left(\frac{X}{2\left(\Omega_k + 1\right)}\right) \sinh\left(\frac{X}{2\left(\Omega_k + 1\right)}\right).$$
(16)

3 Evolution of cosmological parameters

In this part, we will look at the cosmological behavior in a open and closed Universes where the DE sector is the NTHDE. The behavior of cosmological evolution is obtained in terms of the red shift z by setting initial scale value as $a_0 = 1$. We numerically develop equations, assuming the initial parameters $\Omega_D = 0.70$ and $H_0 = 67.9$, which are consistent with recent results [48]. Also for an open Universe $(\Omega_k(0) = 0.0026)$ and closed Universe $(\Omega_k(0) = -0.0012)$ we used different observational best-fit values of NTHDE model parameter as $\delta = 1400, 1450, 1500$ and T = 0.35.

From figure 1 and figure 2, we illustrate the numerical solution of q with the initial conditions which are mentioned in the above paragraph. We noted that q shows a Universe expanding at a faster rate, and also can observe that the NTHDE model is approaching the accelerating phase around the red shift -0.6 < z < 0.2. For the open and closed Universe, we can see that $q \rightarrow -1$, when $z \rightarrow -1$. The cosmos is transitioning from deceleration to acceleration at the late stage in its evolution.

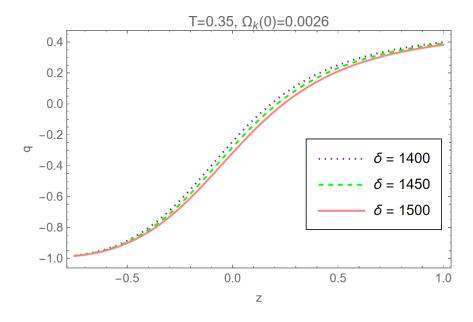


Figure 1: The deceleration parameter behavior for open Universe with $\Omega_k(0) = 0.0026$, T = 0.35, $H_0 = 67.9$ and different δ values.

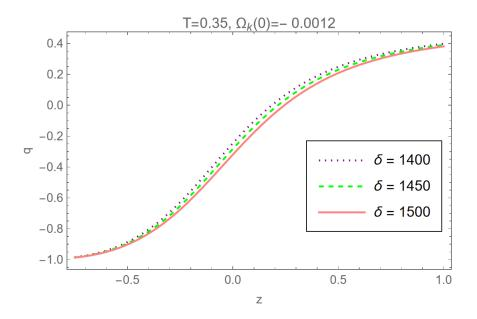


Figure 2: The deceleration parameter behavior for closed Universe with $\Omega_k(0) = -0.0012$, T = 0.35, $H_0 = 67.9$ and different δ values.

The major task in observational cosmology is estimating the EoS parameter for DE. In figure 3 and figure 4, the EoS parameter's behavior versus "z" is presented for open and closed Universe respectively. We observed that the EoS parameter is approaching to -1 at low redshifts. As a result, the NTHDE acts similarly like vaccum dark energy. Our model is good agreement with the ΛCDM as $\omega_{\Lambda}^T \to -1$ at $z \to -1$. For open and closed Universes we can observe that the EoS parameter does not cross $\omega_{\Lambda}^T = -1$ at different values of δ . Also ω_{Λ}^T completely lies in the quintessence region ($\omega_{\Lambda}^T > -1$). We will be able to calculate the asymptotic value of ω_{Λ}^T at late time. This suggest that in ΛCDM cosmology, our ω_{Λ}^T has an interesting behavior.

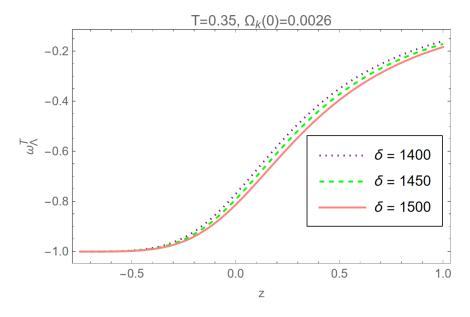


Figure 3: The EoS parameter(ω_{Λ}^{T}) behavior for open Universe $\Omega_{k}(0) = 0.0026$ with $\Omega_{D}(0) = 0.70$, T = 0.35, $H_{0} = 67.9$ and different δ values.

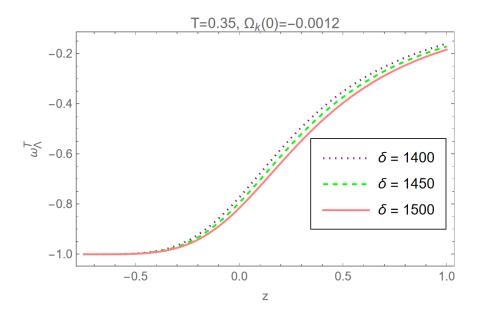


Figure 4: The EoS parameter(ω_{Λ}^{T}) for closed Universe $\Omega_{k}(0) = -0.0012$ with $\Omega_{D}(0) = 0.70$, T = 0.35, $H_{0} = 67.9$ and different δ values.

The evolution of DP (Ω_D) is shown in figure 5 and figure 6 for open and closed Universe at different values of NTHDE parameter δ respectively. We have taken $\Omega_D(0) = 0.70$ as initial condition. In the figures it is very clear that $\Omega_D \to 1$ at $z \to -1$ implies the dark energy domination in the future. It is interesting that, for greater transparency, cosmic evolution should be extended to late periods, so that we can witness the results of cosmic evolution in total DE dominance, as predicted.

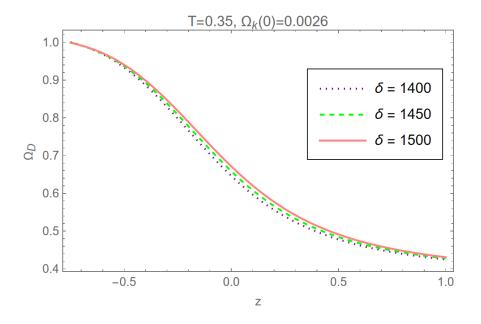


Figure 5: The density parameter (Ω_D) behavior for open Universe $\Omega_k(0) = 0.0026$ with $\Omega_D(0) = 0.70$, T = 0.35, $H_0 = 67.9$ and different δ values.

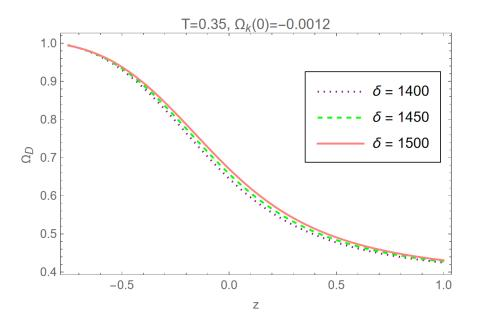


Figure 6: The density parameter (Ω_D) behavior for closed Universe $\Omega_k(0) = -0.0012$ with $\Omega_D(0) = 0.70$, T = 0.35, $H_0 = 67.9$ and different δ values.

4 Observational Hubble Data Analysis

Since this observational Hubble data is based on model-independent direct findings, it may be used to limit cosmological parameters. This has shown to be helpful in comprehending the nature of Dark energy. In our NTHDE model, we use the current data obtained via Cosmic Chronometer mode. This mode of data depend on the method of distinct dating of galaxies. For our data analysis we considered the 30H(z) observational data set from table 4 of [54] which is in the redshift interval of $0.07 \leq z \leq 1.965$. For both open and closed Universes by using figure 7 and figure 8, we described the Hubble parameter(H(z)) evolution for our NTHDE model and it's comparison with Hubble data sets. We can conclude that NTHDE in a non-flat Universe agrees perfectly with Hubble data.

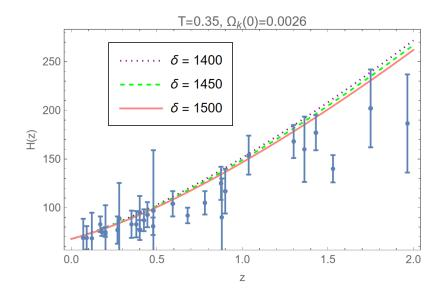


Figure 7: The Hubble parameter (H(z)) behavior for open Universe $\Omega_k(0) = 0.0026$ with $\Omega_D(0) = 0.70$, T = 0.35, $H_0 = 67.9$ and different δ values.

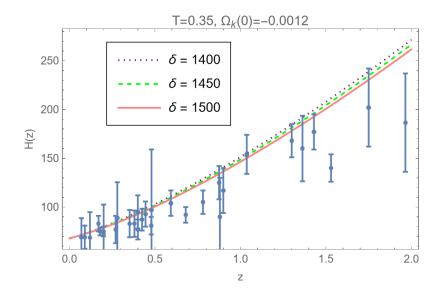


Figure 8: The Hubble parameter (H(z)) behavior for closed Universe $\Omega_k(0) = -0.0012$ with $\Omega_D(0) = 0.70$, T = 0.35, $H_0 = 67.9$ and different δ values.

4.1 Observational SNIa Data Analysis

The studies of nearby and distant Type Ia Supernovae (SNIa) revealed that the Universe's expansion is accelerating up during this time [2,55–57]. The apparent luminosity of SNIa are compared over a range of redshifts to estimate cosmological parameters. As a result, we utilized the distance modulus data set sample of 580 Union 2.1 scores in association with SNIa [58]. The redshift and luminosity distance relationship is the most well-known approach to observe the expansion of the Universe [5,59]. The redshift of light emitted by a faraway object due to the expansion of the cosmos is a well-measured quantity. In terms of redshift(z), we may find the equation for the luminosity distance(D_L). The D_L to the object with the help of the flux of the source in terms of z and radial coordinate(r) is given by

$$D_L = a_0 r(z+1), (17)$$

here r stand for radial coordinate of the source. From [5], we can get the formula for D_L as

$$D_L = \frac{c(1+z)}{H_0} \int_0^z \frac{dz}{h(z)}, \qquad h(z) = \frac{H}{H_0},$$
(18)

SNIa are so luminous that they can be seen at extremely high redshifts. They have a similar brightness that is independent of redshift and accurately calibrated by their light curves. As a result, they make excellent standard candles for measuring brightness distances. Distance modulus (μ) are used to represent luminous distance data, is given by [5]

$$\mu = 25 + 5 \log\left(\frac{D_L}{M_{pc}}\right). \tag{19}$$

By combining equations (18) and (19), the expression for μ is given by

$$\mu = 25 + 5 \log \left[\frac{c \left(1+z\right)}{H_0} \int_0^z \frac{dz}{h(z)} \right].$$
 (20)

Figure 9 and figure 10 describe the evolution of μ versus z and it is compared with SNIa data [58]. In the figures it is obvious that, there is a strong reflection of the NTHDE model on the observed values of μ for each data set, which supports our model.

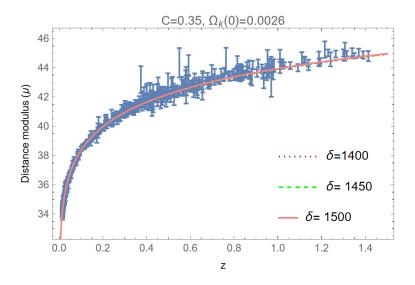


Figure 9: The distance modulus(μ) behavior for open Universe $\Omega_k(0) = 0.0026$ with $\Omega_D(0) = 0.70$, T = 0.35, $H_0 = 67.9$ and different δ values.

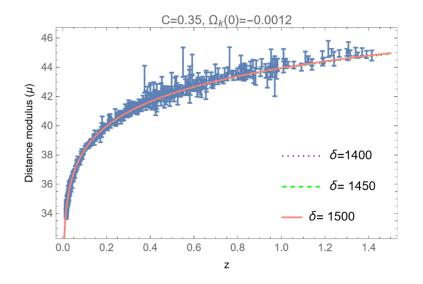


Figure 10: The distance modulus(μ) behavior for closed Universe $\Omega_k(0) = -0.0012$ with $\Omega_D(0) = 0.70$, T = 0.35, $H_0 = 67.9$ and different δ values.

5 Stability

The current section looks at the classical stability of the NTHDE model using the squared speed of sound for non-flat FLRW Universe. The squared speed of sound (v^2) is defined as [60,61]

$$v^{2} = \frac{dp_{D}}{d\rho_{\Lambda}^{T}} = \frac{\rho_{\Lambda}^{T}}{\dot{\rho}_{\Lambda}^{T}} \dot{\omega}_{\Lambda}^{T} + \omega_{\Lambda}^{T}.$$
(21)

Using several values of parameter δ , we plotted the behavior of v^2 versus z in figure 11 and figure 12. The instability of the trajectory against background perturbation is shown by its negative value. Therefore from the figure we can conclude that at $\delta = 1450$ (green dotted curve), we have $v^2 < 0$ and our NTHDE model is not stable in non-flat Universe. But at $\delta = 1400$ and $\delta = 1500$ (red solid curve

and purple dotted curve respectively) $v^2 > 0$, our NTHDE model is stable in both open and closed Universes at late times. As a result, the new Tsallis parameter's permitted values are constrained by the model's classical stability requirement.

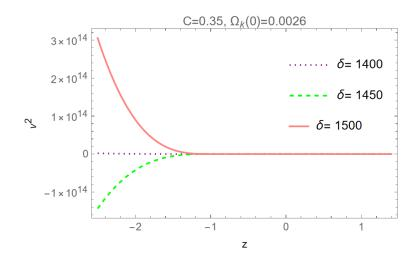


Figure 11: The squared speed of sound (v^2) behavior for open Universe $\Omega_k(0) = 0.0026$ with $\Omega_D(0) = 0.70$, T = 0.35, $H_0 = 67.9$ and different δ values.

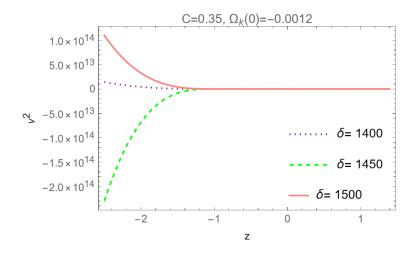


Figure 12: The squared speed of sound (v^2) behavior for closed Universe $\Omega_k(0) = -0.0012$ with $\Omega_D(0) = 0.70, T = 0.35, H_0 = 67.9$ and different δ values.

6 Conclusion

In this study, we looked at the NTHDE model with the apparent horizon as the IR-cutoff. T and δ are the two main parameters that determine this model. The Tsallis entropy, which was involved in the normal Benkestian entropy, was utilized to discuss NTHDE in this work. We used the observational data set of H(z) collected by Cosmic Chronometric method and data set taken from SNIa to restrict the parameters.

The NTHDE model in open and closed Universes leads to an interesting cosmic phenomenology. The transition from the early deceleration phase to the current accelerating phase of the NTHDE appears to be smooth, according to the graph of deceleration parameter (q). For distinct δ values, ω_{Λ}^T of NTHDE lies in the quintessence region. It was discovered to be lies in the $\omega_{\Lambda}^T \ge -1$ region, which is a good line with the accelerating Universe. In our model ω_{Λ}^T does not cross -1. The dark energy dominated cosmos can be proved at late times based on the density parameter graph. We discovered that the evolution of Hubble parameter and distance modulus are in good accord with the cosmic chronometric and SNIa observational data sets. Using the squared of sound speed (v^2) , we demonstrated that the NTHDE model satisfies the criteria of stability at late times in both open and closed Universes.

Moreover, in addition to constrain the new parameters more precisely, it is necessary to extend the current study using data from Baryon Acoustic Oscillation, Pantheon SNIa, and Cosmic Microwave Background observations. This field of research is currently being pursued and more findings will be revealed in future studies.

References

- A. G. Riess et al. [High-Z Supernova Search Team], Observational evidence from supernovae for an accelerating Universe and a cosmological constant, Astron. J., 116 (1998), 1009.
- [2] S. Perlmutter *et al.* [Supernova Cosmology Project], Discovery of a supernova explosion at half the age of the Universe and its cosmological implications, *Nature*, **391**, (1998) 51-54.
- [3] K. A. Olive, Inflation, *Phys. Rept.*, **190**, (1990) 307-403.
- [4] N. Bartolo, E. Komatsu, S. Matarrese and A. Riotto, Non-Gaussianity from inflation: Theory and observations, *Phys. Rept.*, 402, (2004) 103-266.
- [5] E. J. Copeland, M. Sami and S. Tsujikawa, Dynamics of dark energy, Int. J. Mod. Phys. D, 15, (2006) 1753-1936.
- [6] K. Bamba, S. Capozziello, S. Nojiri and S. D. Odintsov, Dark energy cosmology: the equivalent description via different theoretical models and cosmography tests, *Astrophys. Space Sci.*, 341 (1) (2012), 155.
- [7] Y. F. Cai, E. N. Saridakis, M. R. Setare and J. Q. Xia, Quintom Cosmology: Theoretical implications and observations, *Phys. Rept.*, 493, 1-60 (2010).
- [8] S. Nojiri and S. D. Odintsov, Introduction to Modified Gravity and Gravitational Alternative for Dark Energy, Int. J. Geom. Meth. Mod. Phys. 4 (2007), 115;
- [9] S. Nojiri and S. D. Odintsov, Unified cosmic history in modified gravity: from f(R) theory to Lorentz non-invariant models, *Phys. Rept.*, **509** (2011) 59;
- [10] S. Nojiri, S. D. Odintsov and V. K. Oikonomou, Modified gravity theories on a nutshell:inflation, bounce and late time evolution, *Phys. Rept.*, 692 (2017), 1;
- [11] S. Nojiri and S. D. Odintsov, Introduction to modified gravity and gravitational alternative for dark energy, eConf, C0602061, (2006) 06.
- [12] S. Capozziello and M. De. Laurentis, Extended Theories of Gravity, Phys. Rept., 509, (2011) 167-321.
- [13] Y. F. Cai, S. Capozziello, M. De Laurentis and E. N. Saridakis, f(T) teleparallel gravity and cosmology, *Rept. Prog. Phys.*, **79**, no.10, (2016) 106901.

- [14] P. Horava and D. Minic, Probable values of the cosmological constant in a holographic theory, *Phys. Rev. Lett*, 85 (2000), 1610.
- [15] S. Thomas, Holography stabilizes the vacuum energy, Phys. Rev. Lett., 89 (2002), 081301.
- [16] M. Li, A model of holographic dark energy, *Phys. Lett. B*, **603** (2004), 1.
- [17] J. Shen, B. Wang, E. Abdalla and R.K. Su, Constraints on the dark energy from the holographic connection to the small l CMB suppression, *Phys. Lett. B*, 609 (2005), 200.
- [18] Y. S. Myung, Instability of holographic dark energy models, *Phys. Lett. B*, **652** (2007), 223.
- [19] A. Sheykhi, Interacting holographic dark energy in Brans-Dicke theory, Phys. Lett. B, 681 (2009), 205; arXiv:0907.5456v4[gr-qc].
- [20] A. Sheykhi, et al., Holographic dark energy in Brans–Dicke theory with logarithmic correction, Gen. Rel. Gravit., 44 (2012), 623.
- [21] Q. G. Huang and M. Li, The Holographic dark energy in a non-flat universe, JCAP 08 (2004), 013.
- [22] S. Wang, Y. Wang and M. Li, Holographic dark energy, Phys. Rep., 1 (2017), 696.
- [23] W. Fischler and L. Susskind, Holography and cosmology; [arXiv:hep-th/9806039 [hep-th]].
- [24] S. D. H. Hsu, Entropy bounds and dark energy, *Phys. Lett. B*, **594** (2004), 13.
- [25] L. Susskind, The World as a hologram, J. Math. Phys., 36, 6377-6396 (1995).
- [26] E. N. Saridakis, Barrow holographic dark energy, *Phys. Rev. D* 102 (2020) no.12, 123525; P. Adhikary, S. Das, S. Basilakos and E. N. Saridakis, Barrow Holographic Dark Energy in non-flat Universe, [arXiv:2104.13118 [gr-qc]].
- [27] A. Sheykhi, Barrow Entropy Corrections to Friedmann Equations, *Phys. Rev. D* 103 (2021) no.12, 123503; M. Asghari and A. Sheykhi, Observational constraints of the modified cosmology through Barrow entropy, [arXiv:2110.00059 [gr-qc]].
- [28] M. Tavayef, A. Sheykhi, K. Bamba and H. Moradpour, Tsallis Holographic Dark Energy, Phys. Lett. B, 781, (2018) 195-200.
- [29] H. Moradpour, A. Sheykhi, C. Corda and I.G. Salako, Implications of the generalized entropy formalisms on the Newtonian gravity and dynamics, *Phys. Lett. B*, **783** (2018), 82-85.
- [30] M. Abdollahi Zadeh, A. Sheykhi and H. Moradpour, Thermal stability of Tsallis holographic dark energy in nonflat universe, *Gen. Rel. Grav.* 51 (2019) no.1, 12.
- [31] S. Srivastava, U. K. Sharma and V. C. Dubey, Exploring the new Tsallis agegraphic dark energy with interaction through statefinder, *Gen. Rel. Grav.* 53 (2021) no.4, 47.
- [32] Q. Huang, H. Huang, J. Chen, L.Zhang and F.Tu, Stability analysis of a Tsallis holographic dark energy model, *Class. Quant. Grav.*, 36, no.17, (2019) 175001.
- [33] A. Sayahian Jahromi, S. A. Moosavi, H. Moradpour, J. P. Morais Graça, I. P. Lobo, I. G. Salako and A. Jawad, Generalized entropy formalism and a new holographic dark energy model, *Phys. Lett. B*, **780**, (2018) 21-24.
- [34] H. Moradpour, Implications, consequences and interpretations of generalized entropy in the cosmological setups, Int. J. Theor. Phys., 55 (2016), 4176-4184.

- [35] U. K. Sharma, V. C. Dubey, A. H. Ziaie and H. Moradpour, Kaniadakis Holographic Dark Energy in non-flat Universe, [arXiv:2106.08139 [physics.gen-ph]].
- [36] S. Srivastava and U. K. Sharma, Barrow holographic dark energy with Hubble horizon as IR cutoff, Int. J. Geom. Meth. Mod. Phys. 18 (2021) no.01, 2150014
- [37] U. K. Sharma, G. Varshney and V. C. Dubey, Barrow agegraphic dark energy, Int. J. Mod. Phys. D30 (2021) no.03, 2150021.
- [38] H. Moradpour, S. A. Moosavi, I. P. Lobo, J. P. Morais Graca, A. Jawad and I.G. Salako, Thermodynamic approach to holographic dark energy and the Re'nyi entropy, Eur. Phys. J. C, 78 (2018), 829.
- [39] V. C. Dubey, U. K. Sharma and A. Al Mamon, Interacting Rényi Holographic Dark Energy in the Brans-Dicke Theory, Adv. High Energy Phys. 2021 (2021), 6658862.
- [40] E. N. Saridakis, K. Bamba, R. Myrzakulov and F. K. Anagnostopoulos, Holographic dark energy through Tsallis entropy, JCAP 12 (2018), 012.
- [41] H. Moradpour, A. H. Ziaie and C. Corda, Tsallis uncertainty, EPL 134 (2021) no.2, 20003.
- [42] A. Jawad and A. M. Sultan, Cosmic Consequences of Kaniadakis and Generalized Tsallis Holographic Dark Energy Models in the Fractal Universe, Adv. High Energy Phys. 2021 (2021), 5519028.
- [43] C. Tsallis and L. J. L. Cirto, Black hole thermodynamical entropy, Eur. Phys. J. C, 73 (2013), 2487.
- [44] C. Tsallis, Black Hole Entropy: A Closer Look, *Entropy*, **22** (2019), 17.
- [45] M. Masi, A step beyond Tsallis and Rényi entropies, Phy. Lett. A, 338, no.3, (2005) 217-224.
- [46] H. Moradpour, A. H. Ziaie and M. Kord Zangeneh, Generalized entropies and corresponding holographic dark energy models, *Eur. Phys. J. C*, 80, no.8, (2020) 732.
- [47] S. Vagnozzi, A. Loeb and M. Moresco, Eppur è piatto? The Cosmic Chronometers Take on Spatial Curvature and Cosmic Concordance, Astrophys. J., 908, no.1, (2021) 84.
- [48] N. Aghanim et al. [Planck], Planck 2018 results. VI. Cosmological parameters, Astron. Astrophys., 641, (2020) A6.
- [49] E. M. C. Abreu, J. A. Neto, A. C. R. Mendes and A. Bonilla, Tsallis and Kaniadakis statistics from a point of view of the holographic equipartition law, *EPL*, **121** (2018), 45002.
- [50] A. Sheykhi, Modified Friedmann Equations from Tsallis Entropy, *Phys. Lett. B*, **785**, (2018) 118-126.
- [51] S. A. Hayward, S. Mukohyama and M. C. Ashworth, Dynamic black hole entropy, *Phys. Lett. A*, 256, (1999) 347-350.
- [52] S. A. Hayward, Unified first law of black-hole dynamics and relativistic thermodynamics, *Classical and Quantum Gravity*, 15, no.10, (1998) 3147–3162.
- [53] D. Bak and S. J. Rey, Cosmic holography, Class. Quant. Grav., 17, (2000) L83.

- [54] M. Moresco, L. Pozzetti, A. Cimatti, R. Jimenez, C. Maraston, L. Verde, D. Thomas, A. Citro, R. Tojeiro and D. Wilkinson, A 6% measurement of the Hubble parameter at $z \sim 0.45$: direct evidence of the epoch of cosmic re-acceleration, *JCAP*, **05**, (2016) 014.
- [55] P. M. Garnavich *et al.* [Supernova Search Team], Supernova limits on the cosmic equation of state, *Astrophys. J.*, **509**, (1998) 74-79.
- [56] A. G. Riess, R. P. Kirshner, B. P. Schmidt, S. Jha, P. Challis, P. M. Garnavich, A. A. Esin, C. Carpenter, R. Grashius and R. E. Schild, *et al.*, BV RI light curves for 22 type Ia supernovae, *Astron. J.*, **117**, (1999) 707-724.
- [57] S. Perlmutter *et al.* [Supernova Cosmology Project], Measurements of Ω and Λ from 42 high redshift supernovae, *Astrophys. J.*, **517**, (1999) 565-586.
- [58] N. Suzuki *et al.* [Supernova Cosmology Project], The Hubble Space Telescope Cluster Supernova Survey: V. Improving the Dark Energy Constraints Above z>1 and Building an Early-Type-Hosted Supernova Sample, Astrophys. J., 746, (2012) 85.
- [59] A. R. Liddle and D. H. Lyth, Cosmological inflation and large-scale structure, Cambridge university press, 2000.
- [60] E. Calabrese, R. de Putter, D. Huterer, E. V. Linder, and A. Melchiorri, Future CMB constraints on early, cold, or stressed dark energy, *Phy. Rev. D*, 83, (2011) 2.
- [61] S. Vagnozzi, L. Visinelli, O. Mena and D. F. Mota, Do we have any hope of detecting scattering between dark energy and baryons through cosmology?, Mon. Not. Roy. Astron. Soc. 493 (2020) no.1, 1139-1152