Gaussian process error modeling for chiral effective-field-theory calculations of $np \leftrightarrow d\gamma$ at low energies

B. Acharya¹ and S. Bacca^{1, 2}

¹Institut für Kernphysik and PRISMA⁺ Cluster of Excellence, Johannes Gutenberg-Universität Mainz, 55128 Mainz, Germany ²Helmholtz-Institut Mainz, Johannes Gutenberg-Universität Mainz, D-55099 Mainz, Germany (Dated: September 30, 2021)

We calculate the energy-dependent cross section of the $np \leftrightarrow d\gamma$ process in chiral effective field theory and apply state-of-the-art tools for quantification of theory uncertainty. We focus on the low-energy regime, where the magnetic dipole and the electric dipole transitions cross over, including the range relevant for big-bang nucleosynthesis. Working with the leading one- and two-body electromagnetic currents, we study the order-by-order convergence of this observable in the chiral expansion of the nuclear potential. We find that the Gaussian process error model describes the observed convergence very well, allowing us to present Bayesian credible intervals for the truncation error with correlations between the cross sections at different energies taken into account. We obtain a 1σ estimate of about 0.2% for the uncertainty from the truncation of the nuclear potential. This is an important step towards calculations with statistically interpretable uncertainties for astrophysical reactions involving light nuclei.

Over the past couple of decades, effective field theories (EFTs) have emerged as powerful tools to study nuclear structure and reactions within systematic frameworks where a well-justified quantification of theory uncertainties is feasible [1]. An EFT is a model-independent description of interacting particles at some low-momentum scale Q in terms of the minimal degrees of freedom relevant below a breakdown momentum scale, Λ . Physical observables are calculated as systematic expansions in Q/Λ , with undetermined parameters called low-energy constants (LECs). The EFT can predict an observable at a given order once all the LECs that appear up that order have been fixed, e.g., by fitting to experimental data for other observables. The truncation of the EFT expansion at a finite order results in a theory error that can be estimated. Recent adoption of Bayesian methods, which have found increasing prominence in nuclear theory [2– 25, have enabled a statistically meaningful estimation of truncation errors which can be easily combined with other uncertainties that arise from experimental data, calculational methods, and parameter fitting (see, e.g., Ref. [20]). Such a complete and consistent accounting of theory uncertainties is of paramount importance not only when the theoretical results have to be compared to precise experiments, but also when theoretical predictions need to be used as proxies for experimental data that are imprecise or unavailable. The latter situation is common for nuclear reactions in astrophysics and cosmology, for example in those relevant to big-bang nucleosynthesis (BBN).

There is, in general, a good agreement between simulations of nuclear reaction networks and astronomical observations for abundances of light nuclei that were produced during BBN. This agreement stands not only as a historic cornerstone of big-bang cosmology, but also as a crucial test for future extensions to the Standard Model. The ability of BBN to constrain key quantities such as cosmic baryon density rests heavily on the pri-

mordial Deuterium to Hydrogen abundance ratio, whose uncertainty is currently dominated by the uncertainties of the Deuterium-burning processes: ${}^{2}\mathrm{H}(p,\gamma){}^{3}\mathrm{He}$, $^{2}\mathrm{H}(d,n)^{3}\mathrm{He}$ and $^{2}\mathrm{H}(d,p)^{3}\mathrm{H}$. Improvements in precision on their rates, exemplified by the recent 3\% measurement of the ${}^{2}\mathrm{H}(p,\gamma){}^{3}\mathrm{He}$ cross section by the LUNA collaboration [26], will eventually call for an update of the primordial Deuterium production reaction, $np \to d\gamma$. This reaction is the first step in the BBN network and marks the end of the so-called Deuterium bottleneck. BBN simulations [27–30] rely on theoretical predictions for this important cross section because available experimental data are too sparse and not sufficiently precise in the relevant energy regime. It is therefore imperative to study it using different theoretical approaches and to rigorously quantify uncertainties. Furthermore, ever increasing precision of the constraints on the primordial Deuterium abundance from cosmic microwave background analysis [31] and observational astronomy of low-metallicity stars [32] need to be independently matched by nuclear physics determinations.

This reaction has traditionally been studied using phenomenological models for nuclear interactions and currents (see Ref. [33] for a review). Pionless EFT, the lowenergy EFT of quantum chromodynamics (QCD) that uses nucleons as the only dynamical degrees of freedom and has a breakdown scale Λ at the pion mass m_{π} , was applied to $np \to d\gamma$ at BBN energies in Refs. [34–36]. By fitting an LEC in the E1 amplitude to photodissociation data and an LEC in the M1 amplitude to $p(n,\gamma)d$ measurement [37] at energy $E=1.2625\times 10^{-8}$ MeV in the np center-of-mass frame, Ref. [35] quoted a sub-percentage precision for the cross section at BBN energies. The pionless EFT results of Refs. [35, 36], along with the accompanying uncertainties, are adopted by modern BBN simulations [28, 30].

This cross section has also been calculated at $E=1.2625\times 10^{-8}$ MeV in Ref. [38] using lattice QCD, in

Ref. [39] using chiral EFT (χ EFT) and in Ref. [40] using a hybrid approach that utilized χ EFT currents and phenomenological potentials. Based on the scale hierarchy $Q \sim m_{\pi} < \Lambda$, χ EFT provides a description of hadronic and nuclear phenomena in terms of nucleons and pions as effective degrees of freedom, and is therefore well suited for investigating this cross section at energies beyond the thermal capture, including the cosmological [20 keV–200 keV] range [41] and higher.

In this work, we present the first χEFT results for the energy-dependent $np \leftrightarrow d\gamma$ cross section for a range of energies from threshold to MeV scale, that encompasses the BBN regime. We extend the Bayesian procedure for estimating the χEFT truncation error, which was earlier applied to various other observablesnucleon-mass expansion [2, 5], nucleon-nucleon elastic scattering [4, 7, 8, 13, 19], nucleon-deuteron scattering [16, 18], nuclear-matter equation of state [42, 43], pion-photoproduction on the nucleon [21, 25], and properties of light nuclei [20, 22]—to an electromagnetic reaction cross section. We adopt the error model developed by Melendez et al. [13] that used machine learning with Gaussian processes (GPs) calibrated by physics-based hyperparameters to determine the convergence of EFT predictions that may be correlated across independent variables (e.g., energy). It allows us to quantify, for the first time, the error in the $np \to d\gamma$ cross section, $\sigma_{np}(E)$, and in that of the reverse process, $\sigma_{\gamma d}(E)$, from truncation of the χ EFT potential as a Bayesian degree-of-belief band.

We begin by presenting χEFT results for the $np \leftrightarrow d\gamma$ cross section and related observables in Sec. I. We then briefly introduce the Gaussian process error model in Sec. II. The fitted model, diagnostic checks and predicted uncertainties are presented in Sec. III. We close with a brief summary and outlook in Sec. IV.

I. THE $np \leftrightarrow d\gamma$ CROSS SECTION IN χ EFT

The detailed-balance principle relates the $np \to d\gamma$ cross section σ_{np} to the deuteron photodissociation $d\gamma \to np$ cross section $\sigma_{\gamma d}$:

$$\sigma_{np} = \frac{3}{2} \frac{(s - m_d^2)^2}{(s - 4m^2)(s - \delta m^2)} \, \sigma_{\gamma d} \,, \tag{1}$$

where m_d is the deuteron mass, m is the isospin-averaged nucleon mass, and δm is the neutron-proton mass difference. The Mandelstam variable s can be conveniently expressed in terms of the np relative energy E, or the neutron energy E_n in the rest frame of the proton,

$$s = (E + 2m)^2 = 2m_p E_n + 4m^2, (2)$$

where m_p is the proton mass. The photodissociation cross section can be expressed as a function of the photon energy ν (in the rest frame of the deuteron) through

$$\sigma_{\gamma d}(\nu) = \frac{2\pi^2}{\nu} \,\alpha \,R_T(\nu, \nu) \tag{3}$$

in terms of the transverse response function of the deuteron, defined as

$$R_{T}(\nu, q) = \frac{1}{6} \sum_{M} \sum_{S'S'_{z}} \sum_{T'} \int \frac{\mathrm{d}^{3}k}{(2\pi)^{3}} \, \delta(\nu + m_{d} - E_{+} - E_{-})$$
$$\sum_{\lambda = \pm 1} |\langle \phi_{\mathbf{k}, S'S'_{z}, T'} | j_{\lambda} | \psi_{M} \rangle|^{2} \,. \tag{4}$$

Here, j_{λ} are the spherical components of the electromagnetic current operator \mathbf{j} at four-momentum transfer (ν, \mathbf{q}) . The deuteron ground state is denoted by $|\psi_M\rangle$, where M is the projection of the total angular momentum, whereas $|\phi_{\mathbf{k},S'S'_{*},T'}\rangle$ denotes the pn scattering state with the relative momentum, total isospin, total spin and spin projection given by \mathbf{k} , T', S' and S'_z respectively. E_{\pm} are the energies of the final-state nucleons in the rest frame of the deuteron, i.e., $E_{\pm} = \sqrt{(\mathbf{q}/2 \pm \mathbf{k})^2 + m^2}$. The deuteron and the np scattering-state wave functions are obtained by solving their Lippmann-Schwinger equations using the momentum-space regularized semilocal potentials of Ref. [44] at various orders in the χEFT expansion. The electromagnetic currents were first derived in χ EFT in Refs. [45–47]. We use multipole expansions [48, 49] of these operators [50] that contribute at orders $(Q/\Lambda)^{-3,-2,1,0}$, namely the one-body currents consisting of the convection and spin-magnetization terms, and the leading one-pion exchange currents. Although we retain the quadrupole and octupole operators in the multipole expansions, their contributions are negligible compared to the dominant M1 and E1 operators at low energies. To compare the relative strengths of the M1and E1 transitions, we calculate the analyzing power, defined as $\Sigma(\theta) \equiv (N_{\parallel} - N_{\perp})/(N_{\parallel} + N_{\perp})$, where $N_{\parallel}(N_{\perp})$ is the number of outgoing neutrons parallel (perpendicular) to the photon-polarization plane in a photodissociation experiment. It is related to the M1 and E1 contributions to the photodissociation cross section through [36]

$$\Sigma(\theta) = \frac{\frac{3}{2}\sigma_{\gamma d}^{E1}\sin^2\theta}{\sigma_{\gamma d}^{M1} + \frac{3}{2}\sigma_{\gamma d}^{E1}\sin^2\theta},$$
 (5)

where θ is the angle of the neutrons with respect to the photon beam axis.

We now present the χEFT predictions for observables related to $np \leftrightarrow d\gamma$ starting with the $p(n,\gamma)d$ cross section for thermal neutrons in Table I. Here (and throughout this work), we denote cross sections calculated with an nth-order (N $^n \text{LO}$) potential of Ref. [44] (and electromagnetic currents fixed to one-body plus two-body one-pion exchange) as y_n . The contribution y_1 is zero because there are no corrections to the χEFT potential at this order. At this threshold energy, our results undershoot the experimental value of Ref. [37] by a few percent. It was shown in Ref. [39], that percentage-level agreement with the experiment of Ref. [37] required current operators at the order $(Q/\Lambda)^1$ not considered in this work; these included leading two-pion exchange, sub-leading corrections to one-pion exchange and contact operators. Since

the goal of this paper is to apply machine learning tools for the first time to uncertainty quantification in nuclear electroweak reactions in $\chi \rm EFT$ and including these operators significantly complicates the calculations, we work with fixed currents and focus on analyzing convergence in the $\chi \rm EFT$ potential only, leaving the inclusion of higher order currents to future work. We discuss the implications of our findings for such a study further below.

$$y_0$$
 y_2 y_3 y_4 y_5 Experiment 340.6 325.0 321.8 321.0 322.6 332.6 ± 0.7

TABLE I. The $p(n, \gamma)d$ cross section σ_{np} in mb for thermal neutrons (corresponding to $E = 1.2625 \times 10^{-08}$ MeV) calculated using χEFT potentials at various orders. The experimental result is from Ref. [37].

In Fig. 1, we compare our $\chi \rm EFT$ predictions at different orders for various observables related to $np \leftrightarrow d\gamma$ with the pionless EFT results of Ref. [35] and available experimental data at energies relevant for BBN and beyond. The $\chi \rm EFT$ predictions agree with the experimental data for all orders. Since Ref. [35] uses the experimental cross section given in Table I as input, their M1 contribution is larger than our $\chi \rm EFT$ predictions at low energies.

II. GAUSSIAN PROCESS MODEL FOR CORRELATED EFT ERRORS

Following the formalism introduced by Melendez *et al.* [13], we consider an observable y as a function of the kinematic variable p, which, in our case is the np relative momentum. The order-k EFT prediction is written as

$$y_k(p) = y_{\text{ref}}(p) \sum_{n=0}^{k} c_n(p) [Q(p)/\Lambda]^n,$$
 (6)

and its EFT truncation error as

$$\delta y_k(p) = y_{\text{ref}}(p) \sum_{n=k+1}^{\infty} c_n(p) \left[Q(p) / \Lambda \right]^n.$$
 (7)

Here $y_{\text{ref}}(p)$ is a dimensionful quantity that sets the overall scale such that the *a priori* unknown dimensionless coefficients $c_n(p)$ are smooth naturally-sized (*i.e.*, of order 1) curves, provided that the EFT is converging in the expected manner. The Bayesian model for EFT error quantification seeks to build upon this prior knowledge with the data, the values of $c_{n \leq k}(p)$ evaluated from order-by-order EFT calculations up through order k, to refine our expectations for $c_{n > k}(p)$, and thereby obtain an estimate for $\delta y_k(p)$. Refs. [3–5, 7, 8, 13] developed a pointwise error model that is applicable when (i) y is a number and not a function of one or more kinematic variables; (ii) y(p) is analyzed at only one value of p or

at multiple values of p that are sufficiently far apart such that the y(p) values can be safely assumed to be uncorrelated. Ref. [13] extended this framework to study curvewise convergence by employing GPs. Below we first introduce the GP error model and then present application to $np \leftrightarrow d\gamma$.

The GP error model— The basic idea of the error model is to use GPs to build a stochastic representation (an emulator) to serve as a surrogate for the sequence of deterministic calculations (the simulator) that yields order-by-order EFT predictions up through order k. The statistical properties of the emulator are then exploited to yield estimates for the EFT truncation errors at various orders, subsuming the contributions of even those terms that have never been calculated. Specifically, we start with the assumption that $c_n(p)$ are independent draws from an underlying GP, i.e., they follow a multivariate normal distribution for every finite set of p. The GP is completely specified by the mean μ and covariance function $\bar{c}^2 r(p, p'; \ell)$,

$$c_n(p) \mid \bar{c}^2, \ell \stackrel{\text{iid}}{\sim} \mathcal{GP}[\mu, \bar{c}^2 r(p, p'; \ell)].$$
 (8)

The correlation function $r(p, p'; \ell)$ is commonly chosen to have a squared-exponential form,

$$r(p, p'; \ell) = \exp\left[-\frac{(p - p')^2}{2\ell^2}\right].$$
 (9)

The correlation length ℓ , the mean μ and the marginal variance \bar{c}^2 are the hyperparameters of the GP, which are learned from the training data set that comprises order-by-order EFT calculations up through order k. Remarkably, it follows from Eq. (8) that the truncation error defined by Eq. (7) has the distribution

$$\delta y_k(p) | \bar{c}^2, \ell, Q(p), \Lambda \sim \mathcal{GP}[m_{\delta k}(p), \bar{c}^2 R_{\delta k}(p, p'; \ell)],$$
(10)

where

$$m_{\delta k}(p) = \frac{y_{\text{ref}}(p)}{\Lambda^k} \frac{Q(p)^{k+1}}{\Lambda - Q(p)} \,\mu\,,\tag{11}$$

and

$$R_{\delta k}(p, p'; \ell) = \frac{y_{\text{ref}}(p)y_{\text{ref}}(p')}{\Lambda^{2k}} \frac{[Q(p)Q(p')]^{k+1}}{\Lambda^2 - Q(p)Q(p')} r(p, p'; \ell).$$
(12)

With point estimates for ℓ and Q(p), the normal-inverse- χ^2 prior serves as the conjugate prior for the hyperparameters (μ, \bar{c}^2) of the Gaussian processes above, *i.e.*, their Bayesian posteriors can be analytically derived and have the same functional forms as the priors (see Ref. [13]). The assumptions made above are known to impose certain limitations [56]; however their validity can to be assessed from several diagnostic metrics on the validation data set (see below).

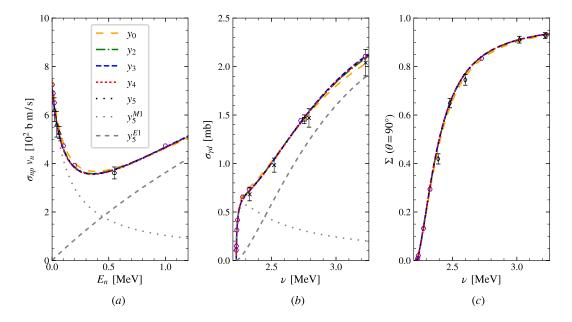


FIG. 1. χ EFT predictions for the $np \leftrightarrow d\gamma$ cross section and related observables at BBN energies. (a) The product of $p(n,\gamma)d$ cross section and the neutron speed versus the energy of the neutron. (b) The deuteron photodissociation cross section as a function of the photon energy in the rest frame of the deuteron. (c) The photon analyzing power for photodissociation versus its energy. Experimental data are from Refs. [51] (triangles), [52] (circle), [53] (crosses), [54] (square) and [55] (diamonds). Beam-energy resolution errors are not shown. Purple hexagons are calculated using pionless EFT results of Ref. [35].

Application to σ_{np} and $\sigma_{\gamma d}$ — We now apply the tools described above to the $np \leftrightarrow d\gamma$ cross section. We begin by partitioning the data, i.e., the order-by-order χ EFT results depicted in Fig. 1, into training and validation sets. This data set consists of 32 values of pin 1 MeV increment starting form the smallest that corresponds to thermal-neutron $p(n, \gamma)d$. These values span a range of approximately 0 to 1 MeV (2 MeV) in $E(E_n)$, and encompass the 4 MeV MeV interval most relevant for BBN. We use every fifth point for training and the rest for validation. We will see further below that our maximum a posteriori (MAP) value of ℓ vindicates this grid and training-validation splitting. Similar results are obtained for other reasonable choices. As in Ref. [13], we take $\Lambda = 600$ MeV and $Q(p) = (p^8 + m_\pi^8)/(p^7 + m_\pi^7)$, which give an expansion parameter of approximately 0.23 with a very weak dependence on p. We take $y_{ref}(p) = y_0(p)$. The coefficient $c_5(p)$ turns out to be rather unnaturally sized, particularly at smaller values of p. We therefore exclude it from the statistical analysis. This leaves $c_{2,3,4}(p)$ for GP modeling. Finally, we need a value for the nugget σ_n^2 the variance of the Gaussian white noise added to the data to stabilize matrix inversions during fitting. We find that $\sigma_n^2 > 10^{-8}$ is required to avoid singularities and that $\sigma_n^2 > 10^{-3}$ can introduce noises similar in size to our precision goal of 0.1-0.2% on the predicted cross sections. We therefore pick $\sigma_n^2 = 10^{-5}$ as this value produces the best performing model on the validation set under the diagnostic criteria discussed below.

III. MODEL CALIBRATION, VALIDATION AND PREDICTION

We now present the results of the GP modeling, obtained using the package gsum [13]. Fig. 2(a) shows the coefficients $c_n(p)$ for the observable σ_{np} , along with their GP emulators. The MAP value of ℓ is found to be $\ell_{\rm MAP}=10.4$ MeV, reaffirming our choice of placing the training data points at 5 MeV intervals. Our data set spans approximately $3\ell_{\rm MAP}$ which, as a rule of thumb, is the range beyond which the data points become uncorrelated

Fig. 2(a) provides a beautiful visual indication that the GP model has done an excellent job of emulating the actual YEFT calculations. However, detailed diagnostic checks are needed to quantitatively assess the adequacy of the model. To this end, we use the diagnostic metrics proposed by Ref. [56], and originally implemented in EFT error model by Ref. [13]. Fig. 2(b) shows the Mahalanobis distances D_{MD}^2 , which is a generalization of the sum of squared residuals to the case of data points that are correlated across the independent variable. Values much larger than its reference distribution, a χ^2 , indicate conflict between the emulator and the simulator. Values much smaller than the reference, as we see in the case of c_2 to some extent, indicate that, given statistical fluctuations, there is an unusually close match between the emulator and the simulator.

We now look at a more informative metric, the pivoted Cholesky diagnostic $D_{\rm PC}$. For a "correct" emulator, it returns draws from a standard Gaussian at every

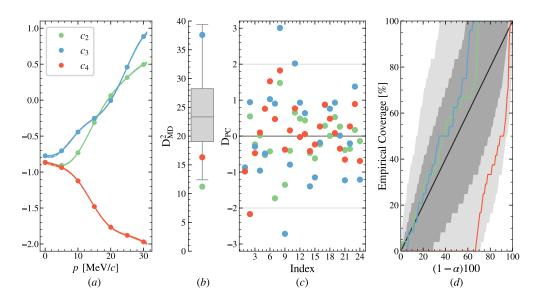


FIG. 2. GP modeling of the χ EFT expansion coefficients and its diagnostics. (a) The simulators (solid lines) along with the corresponding GP emulators (dashed lines) and their 2σ intervals (bands). The training data are denoted by filled circles; 4 validation points are located uniformly between each adjacent pair of training points. (b) The Mahalanobis distances compared to the mean (interior line), 50% (box) and 95% (whiskers) credible intervals of the reference distribution. (c) The pivoted Cholesky diagnostics versus the index along with 95% credible intervals (gray lines). (d) The credible interval diagnostics with 1σ (dark gray) and 2σ (light gray) bands estimated by sampling 1000 GP emulators.

index, which represents the validation points arranged such that the first element is the one with the largest predictive variance, the second element is the one with the largest variance conditioned on the first element, and so on. A group of unusually large or small D_{PC} values across all indices indicates a misestimated variance whereas a group of unusually large or small D_{PC} values in the latter part of the sequence indicates an inappropriate correlation structure. Overall, Fig. 2(c) shows that the points are distributed as expected, albeit with a slight indication that the variance on c_2 (c_3) might have been somewhat overestimated (underestimated).

The credible interval diagnostic involves constructing uncertainty bands at each order and checking whether it actually encompasses the correction that enters at the next order. The claimed $(1-\alpha)100\%$ credible intervals are then plotted against the percentage of validation data points found within the interval—emulators that output credible intervals containing too few data points compared to the reference distribution are overconfident and those that contain too many are underconfident. For uncorrelated data points, the reference distribution is a binomial. For correlated data points, the reference distribution is numerically estimated by sampling a large number of emulators from the underlying process. Fig. 2(d) shows that the model is performing as expected and that it is important to account for correlations while assigning truncation errors.

Now that we have demonstrated that the coefficients $c_{2,3,4}$ can be appropriately described by a GP, we can

now use Eq. (10) to compute the truncation errors. We list the $np \to d\gamma$ cross section values at order k=4 along with their 1σ truncation errors at several energies in Table II. We note that these errors are different from, and vary much more smoothly with E, than naive estimates based on multiplying the largest order-to-order shift with the appropriate power of the expansion parameter in a pointwise manner at each value of E. In Fig. 3(a), we plot $\sigma_{np}v_n$, for which we showed order-by-order results earlier in Fig. 1(a), versus E_n . This quantity is proportional to the reaction rate in BBN. The bands represent 2σ truncation errors, i.e., 95% Bayesian credible intervals for $\sigma_{np}v_n$. In Fig. 3(b), we show these bands for $\sigma_{\gamma d}$ and compare them with photodissociation data shown earlier in Fig. 1(b). Reassuringly, the experimental data as well as the highest-order theoretical calculation, y_5 , are compatible with the truncation error estimates.

The uncertainties quoted in Table II and Fig. 3, which amount to about 0.2%, only include truncation error in the χ EFT potential. In the E1-dominated energy regime, the uncertainties calculated here are not superseded by the error in the current operator and our estimates are close to the full theory uncertainty. A missing source of uncertainty in the M1-dominated regime is the truncation of the current. Inclusion of the M1 operator at order $(Q/\Lambda)^1$ is crucial for obtaining agreement with the experimental value for threshold

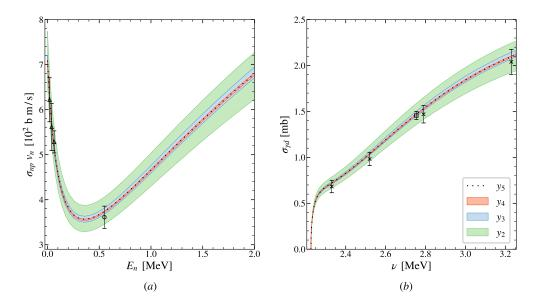


FIG. 3. The 2σ truncation error bands on the χ EFT predictions y_k at k=2,3,4 along with the prediction y_5 and data from Fig. 1. (a) The product of $p(n,\gamma)d$ cross section and the neutron speed versus the energy of the neutron. (b) The deuteron photodissociation cross section as a function of the photon energy in the rest frame of the deuteron.

E [MeV]	$\sigma_{np} \; [\mathrm{mb}]$
1.262500×10^{-08}	321.009 ± 0.71496
9.607513×10^{-03}	0.32739 ± 0.00073
3.838601×10^{-02}	0.12762 ± 0.00029
8.633551×10^{-02}	0.06853 ± 0.00015
1.534560×10^{-01}	0.04658 ± 0.00010
2.397475×10^{-01}	0.03792 ± 0.00008
3.452100×10^{-01}	0.03464 ± 0.00007
4.698435×10^{-01}	0.03368 ± 0.00007
6.136480×10^{-01}	0.03373 ± 0.00007
7.766235×10^{-01}	0.03414 ± 0.00007
9.587699×10^{-01}	0.03461 ± 0.00007

TABLE II. χ EFT predictions at order k=4 for the $np \to d\gamma$ cross section at np relative energy E, along with their 1σ errors from the truncation of the χ EFT potential.

capture given in Table I [39, 57], although it introduces several new LECs and thus poses significant challenges for rigorous uncertainty analysis. The fitting strategy that uses minimal assumptions about the short-distance behaviour of the current operator, among several explored by Ref. [39], is the one that constrains the LECs $d_{1,2}^V$ simultaneously to $\sigma_{np}(E=1.2625\times 10^{-08}~{\rm MeV})$ and the isovector combination of the A=3 magnetic moments. However, it was found that this yields unnatural values for $d_{1,2}^V$. This fine-tuning can be mitigated by including the theory uncertainty we calculated in this paper, as well as the experimental error, in the fit. Such a strategy for performing parameter estimation with χEFT truncation error included as a guard against overfitting was recently successfully pursued by Ref. [20] in the context of constraining 3N interactions from properties of A=3,4 nuclei. A calculation of $np \leftrightarrow d\gamma$

along these lines is a subject for future work.

IV. SUMMARY AND OUTLOOK

We performed the first $\chi \rm EFT$ calculations of the energy-dependent $np \leftrightarrow d\gamma$ cross section at low energies, including the range relevant to BBN, and the first Bayesian analysis of $\chi \rm EFT$ truncation error to a nuclear reaction cross section. Working with fixed one- and two-body electromagnetic current operators, we studied the convergence of this observable in the EFT expansion of the potential. By harnessing recent progress in Bayesian analysis of EFT uncertainty, we were able to provide statistical estimates, amounting to 0.2%, for the theory uncertainty that stems from truncation of the $\chi \rm EFT$ potential.

At the χ EFT order up to which we work, our calculations are pure predictions as no new LECs enter that need to be fixed. Inclusion of the next order in the current operator adds new parameters that are not well constrained at present and will most likely require fitting to electromagnetic observables in A=2,3 systems. To make predictions for this cross section with subpercentage-level precision even at threshold, we will therefore need further investigation into the nature of the current operator at short distances and calculation of the electromagnetic observables for A=3 nuclei with NN and 3N interactions truncated consistently. Finally, uncertainty analysis in theoretical calculations of Deuterium burning processes will be an important development because these strongly affect the primordial Deuterium abundance and there is currently some discrepancy between theory and experiments, most notably for ${}^{2}\mathrm{H}(p,\gamma){}^{3}\mathrm{He}$ [58].

ACKNOWLEDGEMENTS

We are grateful to Jordan Melendez, Richard J Furnstahl and Daniel R Phillips for fruitful discussions. We would also like to thank Daniel R Phillips for a critical reading of the manuscript, Evgeny Epelbaum for pro-

- viding us with computer programs for chiral potentials used in this work and the BUQEYE collaboration for making the library gsum publicly accessible. This work was supported by the Deutsche Forschungsgemeinschaft (DFG, German Research Foundation), through the Cluster of Excellence [Precision Physics, Fundamental Interactions, and Structure of Matter] (PRISMA⁺ EXC 2118/1) within the German Excellence Strategy (Project ID 39083149).
- [1] E. Epelbaum, H.-W. Hammer, U.-G. Meißner, Modern Theory of Nuclear Forces, Rev. Mod. Phys. 81 (2009) 1773. arXiv:0811.1338, doi:10.1103/RevModPhys.81. 1773.
- [2] M. R. Schindler, D. R. Phillips, Bayesian Methods for Parameter Estimation in Effective Field Theories, Annals Phys. 324 (2009) 682, [Erratum: Annals Phys. 324 (2009) 2051]. doi:10.1016/j.aop.2008.09.003.
- [3] R. J. Furnstahl, D. R. Phillips, S. Wesolowski, A recipe for EFT uncertainty quantification in nuclear physics, J. Phys. G 42 (2015) 034028. doi:10.1088/0954-3899/42/ 3/034028.
- [4] R. J. Furnstahl, N. Klco, D. R. Phillips, S. Wesolowski, Quantifying truncation errors in effective field theory, Phys. Rev. C 92 (2015) 024005. doi:10.1103/PhysRevC. 92.024005.
- [5] S. Wesolowski, N. Klco, R. J. Furnstahl, D. R. Phillips, A. Thapaliya, Bayesian parameter estimation for effective field theories, J. Phys. G 43 (2016) 074001. doi: 10.1088/0954-3899/43/7/074001.
- [6] X. Zhang, K. M. Nollett, D. R. Phillips, Halo effective field theory constrains the solar $^7\text{Be} + \text{p} \rightarrow ^8\text{B} + \gamma$ rate, Phys. Lett. B 751 (2015) 535. doi:10.1016/j.physletb. 2015.11.005.
- [7] J. A. Melendez, S. Wesolowski, R. J. Furnstahl, Bayesian truncation errors in chiral effective field theory: nucleonnucleon observables, Phys. Rev. C 96 (2017) 024003. doi: 10.1103/PhysRevC.96.024003.
- [8] S. Wesolowski, R. J. Furnstahl, J. A. Melendez, D. R. Phillips, Exploring Bayesian parameter estimation for chiral effective field theory using nucleon–nucleon phase shifts, J. Phys. G 46 (2019) 045102. doi:10.1088/1361-6471/aaf5fc.
- [9] A. E. Lovell, F. M. Nunes, Constraining Transfer Cross Sections Using Bayes' Theorem, Phys. Rev. C 97 (2018) 064612. doi:10.1103/PhysRevC.97.064612.
- [10] L. Neufcourt, Y. Cao, W. Nazarewicz, F. Viens, Bayesian approach to model-based extrapolation of nuclear observables, Phys. Rev. C 98 (2018) 034318. doi:10.1103/ PhysRevC.98.034318.
- [11] S. Zhou, P. Giulani, J. Piekarewicz, A. Bhattacharya, D. Pati, Reexamining the proton-radius problem using constrained Gaussian processes, Phys. Rev. C 99 (2019) 055202. doi:10.1103/PhysRevC.99.055202.
- [12] G. B. King, A. E. Lovell, L. Neufcourt, F. M. Nunes, Direct comparison between Bayesian and frequentist uncertainty quantification for nuclear reactions, Phys. Rev. Lett. 122 (2019) 232502. doi:10.1103/PhysRevLett. 122.232502.

- [13] J. A. Melendez, R. J. Furnstahl, D. R. Phillips, M. T. Pratola, S. Wesolowski, Quantifying Correlated Truncation Errors in Effective Field Theory, Phys. Rev. C 100 (2019) 044001. doi:10.1103/PhysRevC.100.044001.
- [14] P. Premarathna, G. Rupak, Bayesian analysis of capture reactions ${}^{3}\text{He}(\alpha, \gamma){}^{7}\text{Be}$ and ${}^{3}\text{H}(\alpha, \gamma){}^{7}\text{Li}$, Eur. Phys. J. A 56 (2020) 166. doi:10.1140/epja/s10050-020-00113-z.
- [15] X. Zhang, K. M. Nollett, D. R. Phillips, S-factor and scattering-parameter extractions from $^3\mathrm{He} + ^4\mathrm{He} \rightarrow ^7\mathrm{Be} + \gamma$, J. Phys. G 47 (2020) 054002. doi:10.1088/1361-6471/ab6a71.
- [16] E. Epelbaum, et al., Towards high-order calculations of three-nucleon scattering in chiral effective field theory, Eur. Phys. J. A 56 (2020) 92. doi:10.1140/epja/ s10050-020-00102-2.
- [17] D. R. Phillips, et al., Get on the BAND Wagon: A Bayesian Framework for Quantifying Model Uncertainties in Nuclear Dynamics, J. Phys. G 48 (2021) 072001. doi:10.1088/1361-6471/abf1df.
- [18] Y. Volkotrub, J. Golak, R. Skibiński, K. Topolnicki, H. Witała, E. Epelbaum, H. Krebs, P. Reinert, Uncertainty of three-nucleon continuum observables arising from uncertainties of two-nucleon potential parameters, J. Phys. G 47 (2020) 104001. doi:10.1088/1361-6471/ ab9b07.
- [19] P. Reinert, H. Krebs, E. Epelbaum, Precision determination of pion-nucleon coupling constants using effective field theory, Phys. Rev. Lett. 126 (2021) 092501. doi:10.1103/PhysRevLett.126.092501.
- [20] S. Wesolowski, I. Svensson, A. Ekström, C. Forssén, R. J. Furnstahl, J. A. Melendez, D. R. Phillips, Fast & rigorous constraints on chiral three-nucleon forces from few-body observables arXiv:2104.04441.
- [21] J. Rijneveen, N. Rijneveen, H. Krebs, A. M. Gasparyan, E. Epelbaum, Radiative pion photoproduction in covariant chiral perturbation theory, Phys. Rev. C 103 (2021) 045203. doi:10.1103/PhysRevC.103.045203.
- [22] P. Maris, et al., Light nuclei with semilocal momentumspace regularized chiral interactions up to third order, Phys. Rev. C 103 (2021) 054001. doi:10.1103/ PhysRevC.103.054001.
- [23] C. Wellenhofer, C. Drischler, A. Schwenk, Effective field theory for dilute Fermi systems at fourth order, Phys. Rev. C 104 (2021) 014003. doi:10.1103/PhysRevC.104. 014003.
- [24] M. A. Connell, I. Billig, D. R. Phillips, Does Bayesian model averaging improve polynomial extrapolations? Two toy problems as tests, J. Phys. G 48 (2021) 104001. doi:10.1088/1361-6471/ac215a.

- [25] N. Rijneveen, A. M. Gasparyan, H. Krebs, E. Epelbaum, Pion photoproduction in chiral perturbation theory with explicit treatment of the $\Delta(1232)$ resonance arXiv:2108.01619.
- [26] V. Mossa, et al., The baryon density of the Universe from an improved rate of deuterium burning, Nature 587 (2020) 210. doi:10.1038/s41586-020-2878-4.
- [27] P. D. Serpico, S. Esposito, F. Iocco, G. Mangano, G. Miele, O. Pisanti, Nuclear reaction network for primordial nucleosynthesis: a detailed analysis of rates, uncertainties and light nuclei yields, Journal of Cosmology and Astroparticle Physics 12 (2004) 010. doi: 10.1088/1475-7516/2004/12/010.
- [28] O. Pisanti, A. Cirillo, S. Esposito, F. Iocco, G. Mangano, G. Miele, P. D. Serpico, PArthENoPE: Public Algorithm Evaluating the Nucleosynthesis of Primordial Elements, Comput. Phys. Commun. 178 (2008) 956. doi:10.1016/ j.cpc.2008.02.015.
- [29] A. Coc, C. Pitrou, J.-P. Uzan, E. Vangioni, A Public Code for Precision Big Bang Nucleosynthesis with Improved Helium-4 Predictions, Springer Proc. Phys. 219 (2019) 327. doi:10.1007/978-3-030-13876-9_57.
- [30] C. Pitrou, A. Coc, J.-P. Uzan, E. Vangioni, Precision big bang nucleosynthesis with improved Helium-4 predictions, Phys. Rept. 754 (2018) 1. doi:10.1016/j. physrep.2018.04.005.
- [31] N. Aghanim, et al., Planck 2018 results. VI. Cosmological parameters, Astron. Astrophys. 641 (2020) A6, [Erratum: Astron.Astrophys. 652, C4 (2021)]. doi: 10.1051/0004-6361/201833910.
- [32] R. J. Cooke, M. Pettini, C. C. Steidel, One Percent Determination of the Primordial Deuterium Abundance, Astrophys. J. 855 (2018) 102. doi:10.3847/1538-4357/aaab53.
- [33] H. Arenhovel, M. Sanzone, Photodisintegration of the deuteron: A Review of theory and experiment, Few Body Syst. Suppl. 3 (1991) 1.
- [34] J.-W. Chen, M. J. Savage, $np \to d\gamma$ for big bang nucleosynthesis, Phys. Rev. C 60 (1999) 065205. doi: 10.1103/PhysRevC.60.065205.
- [35] G. Rupak, Precision calculation of $np \rightarrow d\gamma$ cross section for big-bang nucleosynthesis, Nuclear Physics A 678 (2000) 405. doi:https://doi.org/10.1016/S0375-9474(00)00323-7.
- [36] S. Ando, R. H. Cyburt, S. W. Hong, C. H. Hyun, Radiative neutron capture on a proton at big-bang nucleosynthesis energies, Phys. Rev. C 74 (2006) 025809. doi:10.1103/PhysRevC.74.025809.
- [37] D. Cokinos, E. Melkonian, Measurement of the 2200 m/sec neutron-proton capture cross section, Phys. Rev. C 15 (1977) 1636. doi:10.1103/PhysRevC.15.1636.
- [38] S. R. Beane, E. Chang, W. Detmold, K. Orginos, A. Parreño, M. J. Savage, B. C. Tiburzi, Ab initio Calculation of the npβdγ Radiative Capture Process, Phys. Rev. Lett. 115 (2015) 132001. doi:10.1103/ PhysRevLett.115.132001.
- [39] M. Piarulli, L. Girlanda, L. E. Marcucci, S. Pastore, R. Schiavilla, M. Viviani, Electromagnetic structure of A=2 and 3 nuclei in chiral effective field theory, Phys. Rev. C 87 (2013) 014006. doi:10.1103/PhysRevC.87.014006.
- [40] Y.-H. Song, R. Lazauskas, T.-S. Park, Up to N^3LO heavy-baryon chiral perturbation theory calculation for the M1 properties of three-nucleon systems, Phys. Rev.

- C 79 (2009) 064002. doi:10.1103/PhysRevC.79.064002.
- [41] S. Burles, K. M. Nollett, J. W. Truran, M. S. Turner, Sharpening the predictions of big-bang nucleosynthesis, Phys. Rev. Lett. 82 (1999) 4176. doi:10.1103/ PhysRevLett.82.4176.
- [42] C. Drischler, J. A. Melendez, R. J. Furnstahl, D. R. Phillips, Quantifying uncertainties and correlations in the nuclear-matter equation of state, Phys. Rev. C 102 (2020) 054315. doi:10.1103/PhysRevC.102.054315.
- [43] C. Drischler, R. J. Furnstahl, J. A. Melendez, D. R. Phillips, How well do we know the neutron-matter equation of state at the densities inside neutron stars? a bayesian approach with correlated uncertainties, Phys. Rev. Lett. 125 (2020) 202702. doi:10.1103/PhysRevLett.125.202702.
- [44] P. Reinert, H. Krebs, E. Epelbaum, Semilocal momentum-space regularized chiral two-nucleon potentials up to fifth order, Eur. Phys. J. A 54 (2018) 86. doi:10.1140/epja/i2018-12516-4.
- [45] T.-S. Park, D.-P. Min, M. Rho, Chiral Lagrangian approach to exchange vector currents in nuclei, Nucl. Phys. A596 (1996) 515-552. arXiv:nucl-th/9505017, doi: 10.1016/0375-9474(95)00406-8.
- [46] S. Pastore, R. Schiavilla, J. L. Goity, Electromagnetic two-body currents of one- and two-pion range, Phys. Rev. C78 (2008) 064002. arXiv:0810.1941, doi:10.1103/ PhysRevC.78.064002.
- [47] S. Kolling, E. Epelbaum, H. Krebs, U.-G. Meißner, Twopion exchange electromagnetic current in chiral effective field theory using the method of unitary transformation, Phys. Rev. C80 (2009) 045502. doi:10.1103/PhysRevC. 80.045502.
- [48] B. Acharya, S. Bacca, Neutrino-deuteron scattering: Uncertainty quantification and new L_{1,A} constraints, Phys. Rev. C 101 (2020) 015505. doi:10.1103/PhysRevC.101.015505.
- [49] B. Acharya, V. Lensky, S. Bacca, M. Gorchtein, M. Vanderhaeghen, Dispersive evaluation of the lamb shift in muonic deuterium from chiral effective field theory, Phys. Rev. C 103 (2021) 024001. doi:10.1103/PhysRevC.103.024001.
- [50] To include nucleon-structure effects, we adopt a recent model-independent parametrization of the nucleon form factors [59] in lieu of summing the corresponding diagrams in $\chi \rm EFT$.
- [51] T. Suzuki, Y. Nagai, T. Shima, T. Kikuchi, H. Sato, T. Kii, M. Igashira, First measurement of a $p(n, \gamma)d$ reaction cross section between 10 and 80 kev, The Astrophysical Journal 439 (1995) L59.
- [52] Y. Nagai, T. S. Suzuki, T. Kikuchi, T. Shima, T. Kii, H. Sato, M. Igashira, Measurement of ${}^{1}\mathrm{H}(n,\gamma){}^{2}\mathrm{H}$ reaction cross section at a comparable M1/E1 strength, Phys. Rev. C 56 (1997) 3173. doi:10.1103/PhysRevC. 56.3173.
- [53] K. Y. Hara, H. Utsunomiya, S. Goko, H. Akimune, T. Yamagata, M. Ohta, H. Toyokawa, K. Kudo, A. Uritani, Y. Shibata, Y.-W. Lui, H. Ohgaki, Photodisintegration of deuterium and big bang nucleosynthesis, Phys. Rev. D 68 (2003) 072001. doi:10.1103/PhysRevD.68.072001.
- [54] R. Moreh, T. J. Kennett, W. V. Prestwich, ²H(γ,n) absolute cross section at 2754 kev, Phys. Rev. C 39 (1989) 1247. doi:10.1103/PhysRevC.39.1247.
- [55] W. Tornow, N. Czakon, C. Howell, A. Hutcheson, J. Kelley, V. Litvinenko, S. Mikhailov, I. Pinayev,

- G. Weisel, H. Witała, Low-energy photodisintegration of the deuteron and big-bang nucleosynthesis, Physics Letters B 574 (2003) 8. doi:https://doi.org/10.1016/j.physletb.2003.08.078.
- [56] L. S. Bastos, A. O'Hagan, Diagnostics for gaussian process emulators, Technometrics 51 (2009) 425. doi:10. 1198/TECH.2009.08019.
- [57] D. R. Phillips, Electromagnetic Structure of Two- and Three-Nucleon Systems: An Effective Field Theory De-
- scription, Ann. Rev. Nucl. Part. Sci. 66 (2016) 421-447. doi:10.1146/annurev-nucl-102014-022321.
- [58] O. Pisanti, G. Mangano, G. Miele, P. Mazzella, Primordial Deuterium after LUNA: concordances and error budget, JCAP 04 (2021) 020. doi:10.1088/1475-7516/2021/04/020.
- [59] K. Borah, R. J. Hill, G. Lee, O. Tomalak, Parametrization and applications of the low-Q² nucleon vector form factors, Phys. Rev. D 102 (2020) 074012. doi:10.1103/PhysRevD.102.074012.