An Algorithm for the Discovery of Independence from Data

Miika Hannula · Bor-Kuan Song · Sebastian Link

January 8, 2021

Abstract For years, independence has been considered as an important concept in many disciplines. Nevertheless, we present the first research that investigates the discovery problem of independence in data. In its arguably simplest form, independence is a statement between two sets of columns expressing that for every two rows in a table there is also a row in the table that coincides with the first row on the first set of columns and with the second row on the second set of columns. We show that the problem of deciding whether there is an independence statement that holds on a given table is not only NP-complete but W[3]-complete in its arguably most natural parameter, namely its arity. We establish the first algorithm to discover all independence statement that hold on a given table. We illustrate in experiments with benchmark data that our algorithm performs well within the limits established by our hardness results. In practice, it is often useful to determine the ratio with which independence statements hold on a given table. For that purpose, we show that our treatment of independence and the design of our algorithm enables us to extend our findings to approximate independence. In our final experiments, we provide some insight into the trade-off between run time and the approximation ratio. Naturally, the smaller the ratio, the more approximate independence statements hold, and the more time it takes to discover all of them. While this research establishes first insight into the computational properties of discovering independence from data, we hope to initiate research into more sophisticated notions of independence, including embedded multivalued dependencies, as well as their context-specific and probabilistic variants.

M. Hannula University of Helsinki Finland E-mail: miika.hannula@helsinki.fi B.K. Song The University of Auckland New Zealand E-mail: bson010@aucklanduni.ac.nz

S. Link The University of Auckland New Zealand E-mail: s.link@auckland.ac.nz Keywords Algorithm \cdot Database \cdot Data mining \cdot Experiment \cdot Independence \cdot Parameterized Intractability

1 Introduction

Independence is a fundamental concept in areas as diverse as artificial intelligence, databases, probability theory, social choice theory, and statistics [11,21,38]. Indeed, valid independencies often facilitate efficient computations, effective analytics, and knowledge discovery tasks. This holds to an extent where independence is often simply assumed to hold. Classical examples include the independence assumptions in databases [8,40], the independence assumption in artificial intelligence [30,39], or the independence assumption in information retrieval [32]. However, such assumptions are often wrong and lead to incorrect results. Obviously, we would like to move away from such guesswork, and have reliable information on what independence structures do hold in our data.

We therefore ask the question how difficult it is to discover independence. As a plethora of notions for independence exist and the foundations of many disciplines deeply depend on these concepts, it is surprising that their discovery problem has not received much attention. In fact, data profiling has evolved to becoming an important area of database research and practice. The discovery problem has been studied in depth for many important classes of data dependencies, such as unique column combinations, foreign keys, or functional dependencies [24,35,50]. However, data dependencies related to the concepts of independence have not received much attention. We thus pick the arguably simplest notion of independence to initiate more research into this area. Our notion of independence is simply stated in the context of a given finite set r of tuples over a finite set R of attributes. We denote the independence statement (IS) between two attribute subsets X, Y of R by $X \perp Y$. We say that the IS $X \perp Y$ holds on r if and only if for every pair of tuples $t_1, t_2 \in r$ there is some tuple $t \in r$ such that $t(X) = t_1(X)$ and $t(Y) = t_2(Y)$. In other words, $X \perp Y$ holds on r if and only if the projection r(XY) of r onto $X \cup Y$ is the Cartesian product $r(X) \times r(Y)$ of its projections r(X) onto X and r(Y) onto Y. Discovery of independence now refers to the problem of computing all ISs over R that hold on a given relation r over R.

As an illustrative real-world like example let us project the tuples 1, 2, 3, and 7110 of the discovery benchmark data set *adult* onto its columns 1, 4, 8, 9, and 10, as shown in Table 1. Here, the IS

 $education \perp relationship$

holds but not the IS

education \perp relationship, sex

since there is no tuple with projection (bachelors, not-in-family, female). Also, the IS

race \perp *race*

holds, expressing that the column race has at exactly one value (that is, constant).

The contributions and organization of our article are summarized as follows. After stating the discovery problem formally in Section 2, we establish the computational complexity for a natural decision variant of the discovery problem in Section 3. Indeed, the decision variant is NP-complete and W[3]-complete in the arity of the input. This is only the second natural problem to be W[3]-complete, to the best of our current knowledge. In Section 4 we propose the first algorithm for the discovery problem. It is worst-case exponential in the number of given columns, but can handle many real-world data sets efficiently. This is

Table 1: Relation adult_sub of adult data set

age	<i>e</i> ducation	re lationship	race	sex
39	bachelors	not-in-family	white	male
50	bachelors	husband	white	male
38	hs-grad	not-in-family	white	male
34	hs-grad	husband	white	female

illustrated in Section 5, where we apply the algorithm to several real-world discovery benchmark data sets. In Section 6 we show that our discovery algorithm can be easily augmented to discover approximate independence statements. In the same section we illustrate on our benchmark data the tradeoff between runtime efficiency for discovering approximate ISs and the minimum bounds with which these approximate ISs must hold on the data set. We report on related work in Section 7, and give a detailed plan of future work in Section 8. We conclude in Section 9.

We envision at least four areas of impact: 1) initiating research on the discovery problem for notions of independence in different disciplines such as databases and artificial intelligence, 2) laying the foundations for the discovery of more sophisticated notions of independence, such as context-specific or probabilistic independence, 3) replacing independence assumptions by knowledge about which independence statements hold or to which degree they hold, in order to facilitate more accurate and more efficient computations, for example in cardinality estimations for query planning, and 4) augmenting current data profiling tools by classes of independence statements.

2 Problem Statement

Let $\mathfrak{A} = \{A_1, A_2, \ldots\}$ be a (countably) infinite set of symbols, called *attributes*. A *schema* is a finite set $R = \{A_1, \ldots, A_n\}$ of attributes from \mathfrak{A} . Each attribute A of a schema is associated with a domain dom(A) which represents the set of values that can occur in column A. A *tuple* over R is a function $t : R \to \bigcup_{A \in R} dom(A)$ with $t(A) \in dom(A)$ for all $A \in R$. For $X \subseteq R$ let t(X) denote the restriction of the tuple t over R on X. A *relation* r over R is a finite set of tuples over R. Let $r(X) = \{t(X) \mid t \in r\}$ denote the *projection* of the relation r over R on $X \subseteq R$. For attribute sets X and Y we often write XY for their set union $X \cup Y$.

Intuitively, an attribute set X is independent of an attribute set Y, if X-values occur independently of Y-values. That is, the independence holds on a relation, if every X-value that occurs in the relation occurs together with every Y-value that occurs in the relation. Therefore, we arrive at the following concept of independence. An *independence statement* (IS) over relation schema R is an expression $X \perp Y$ where X and Y are subsets of R. A relation r over R is said to *satisfy* the IS $X \perp Y$ over R if and only if for all $t_1, t_2 \in r$ there is some $t \in r$ such that $t(X) = t_1(X)$ and $t(Y) = t_2(Y)$. If r does not satisfy $X \perp Y$, then we also say that r violates $X \perp Y$. Alternatively, we also say that $X \perp Y$ holds on r or does not hold on r, respectively. In different terms, given disjoint X and Y r satisfies $X \perp Y$ if and only if $r(XY) = r(X) \times r(Y)$. Hence, for a relation r which satisfies the IS $X \perp Y$, the projection r(XY) is the lossless Cartesian product of the projections r(X) and r(Y).

In what follows we use Σ to denote sets of ISs, usually over some fixed schema R. We say that $\Sigma' \subseteq \Sigma$ is a *quasi-cover* of Σ if for all $X \perp Y$ there is some $X' \perp Y' \in \Sigma'$ such that $X \subseteq X' \land Y \subseteq Y'$ or $Y \subseteq X' \land X \subseteq Y'$. Σ' is called a *cover* of Σ if $\Sigma' \models \Sigma$.

Tał	ble	2:	Ind	lepend	lence	discovery	
-----	-----	----	-----	--------	-------	-----------	--

Problem:	IScover
Input:	A relation r
Output:	A minimal cover of $True_{\perp}(r)$

Table 3: Decision variant of independence discovery

Problem:	ISD
Input:	A relation r and a natural number k
Output:	Yes iff r satisfies a non-trivial
	k-ary independence statement.

A (quasi-)cover is called *minimal* if none of its proper subsets is a (quasi-)cover. Minimal quasi-covers are unique up to the symmetry: $X \perp Y$ holds if and only if $Y \perp X$ holds. Let $\text{True}_{\perp}(r)$ be the set of all ISs satisfied by r. The discovery problem is to compute a minimal cover of $\text{True}_{\perp}(r)$ as stated in Table 2.

3 Likely Intractability

Before attempting the design of any efficient algorithms for the discovery problem of independence statements it is wise to look at the computational complexity of the underlying problem. Indeed, we can establish the NP- and W[3]-completeness, which provides great insight into the limitations and opportunities for efficient solutions in practice. In fact, the computational difficulty of the discovery problem for independence statements is therefore on par with that of inclusion dependencies.

3.1 Independence Discovery is NP-complete

First we show that independence discovery is NP-complete. The decision version of the discovery problem is given in terms of the arity of the independence statement.

Definition 1 The arity of an independence statement $X \perp Y$ is defined as the number of its distinct attributes $k = |X \cup Y|$. Such an independence statement is then called *k*-ary.

Note that a relation r satisfies some k-ary independence statement if and only if it satisfies some l-ary independence statement for $l \ge k$. The decision version of the problem, hereafter referred to as ISD, is now given in Table 3. We call an independence statement $X \perp Y$ non-trivial if both X and Y are non-empty.

For NP-hardness of ISD, we reduce from the node biclique problem which is the problem of finding a maximal subset of nodes that induce a complete biclique. Given a graph G = (V, E) and a natural number k, the *node biclique problem* is to decide whether there are two disjoint non-empty sets of nodes V_1, V_2 such that $|V_1| + |V_2| = k$; $u \in V_1, v \in V_2$ implies $\{u, v\} \in E$; and $u, v \in V_i$ implies $\{u, v\} \notin E$ for i = 1, 2. That this problem is NP-hard follows from arguments in [49]. A simple way to show NP-hardness is to reduce from the *independent set* problem (the following reduction is from [27]). Given a graph G = (V, E) construct a graph G^2 by taking a distinct copy V' of the node set V and E'

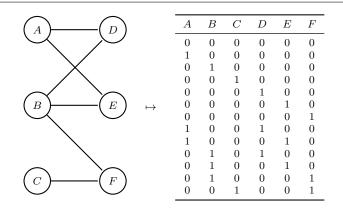


Fig. 1: Example reduction

of the edge set E, and by adding an edge between each node in V and each node in V'. Then a biclique in G^2 is any pair of independent sets from V and V', which means that maximizing the size of the biclique in G^2 maximizes the size of the independent set in G. Note that the node biclique problem has several variants, and the exact way to formulate the problem may have an effect on its complexity. For instance, if V_1 and V_2 are allowed to have internal edges or if G is bipartite, then the problem can be decided in polynomial time [18, 27].

Theorem 1 ISD is NP-complete.

Proof The membership in NP is easy to verify: guess a k-ary IS and verify in polynomial time whether it is satisfied in the given relation. For NP-hardness we reduce from the node biclique problem. Given a graph G = (V, E) we define a relation r with the node set V as its relation schema. The relation r is constructed as follows (see Fig. 1):

- for each edge (u, v) add a tuple that maps u and v to 1 and every other attribute to 0;
- for each node u add a tuple that maps u to 1 and every other attribute to 0; and
- add one tuple that maps all attributes to 0.

It suffices to show that two disjoint node sets V_1 and V_2 induce a biclique in G iff $V_1 \perp V_2$ is an independence statement of r. The only-if direction is straightforward by the construction, so let us consider only the if direction. Assume that $r \models V_1 \perp V_2$. First notice that V_1 and V_2 must be disjoint since no column in r has a constant value. Let $v_1 \in V_1$ and $v_2 \in V_2$. Then we find s_1 (s_2 , resp.) from r mapping v_1 (v_2 , resp.) to 1. By assumption we find s_3 from rmapping both v_1 and v_2 to 1, which means that v_1 and v_2 are joined by an edge. Assume then to the contrary that two nodes v_1, v_2 from V_1 are joined by an edge. Then we find s_1 from r mapping both v_1 and v_2 to 1. Since V_2 is non-empty, we find s_2 mapping some v_3 from V_2 to 1. Then by assumption there is a third tuple s_3 in r mapping all v_1, v_2, v_3 to 1. This contradicts the construction of r. By symmetry the same argument applies for V_2 . Thus, we conclude that V_1 and V_2 induce a biclique.

3.2 Independence Discovery is W[3]-complete

Next we turn to the parameterized complexity of independence discovery. The parameterized complexity for the discovery of functional and inclusion dependencies was recently studied in [5]. Parameterized on the arity, that is, the size of X for both a functional dependency (FD) $X \to A$ and an inclusion dependency (IND) $r[X] \subseteq r'[Y]$, it was shown that the discovery problems are complete for the second and third levels of the W hierarchy, respectively. The case for inclusion dependencies is particularly interesting as many natural fixed-parameter problems usually belong to either W[1] or W[2]. We show here that independence discovery is also W[3]-complete in the arity of the independence statement $X \perp Y$ is given as the size of the union XY.

A parameterized problem is a language $L \subseteq \Sigma^* \times \mathbb{N}$, where Σ is some finite alphabet. The second component $k \in \mathbb{N}$ is called the *parameter* of the problem. The problem L is called *fixed-parameter tractable* (FPT) if $(x,k) \in L$ can be recognized in time $\mathcal{O}(f(k)p(|x|))$ where p is a polynomial, and f any computable function that depends only on k. Let L and L' be two parameterized problems. An *FPT-reduction* from L to L is an FPT computable function that maps an instance (x, k) of L to an equivalent instance (x', k') of L' where the parameter k' depends only on the parameter k. We write $L \leq_{\mathsf{FPT}} L'$ if there is an FPT-reduction from L to L'.

The relative hardness of a fixed-parameter intractable problem can be measured using the W hierarchy. Instead of giving the standard definition via circuits, we here employ weighted satisfiability of propositional formulae [13, 14]. A satisfying assignment of a propositional formula ϕ is said to have a hamming weight h if it sets exactly h variables to true. A formula ϕ is t-normalized if it is a conjunction of disjunctions of conjunctions (etc.) of literals with t - 1 alternations between conjunctions and disjunctions. For instance, CNF formulae are examples of 2-normalized formulae. Weighted t-normalized satisfiability is the problem to decide, given a t-normalized formula ϕ and a parameter k, whether ϕ has a satisfying truth assignment with hamming weight k. A parameterized problem L is said to be in W[t] if $L \leq_{\mathsf{FPT}} W[t]$. These classes form a hierarchy $\mathsf{FPT} = W[0] \subseteq W[1] \subseteq W[2] \subseteq \ldots$, and none of the inclusion are known to be strict.

Many natural fixed-parameter problems belong to the classes W[1] or W[2]. In what follows, we will show that independence discovery parameterized in the arity is complete for W[3]. To this end, it suffices relate to *antimonotone* propositional formulae, that are, propositional formulae in which only negative literals may appear. *Weighted antimonotone* 3-normalized satisfiability (WA3NS) is the problem to decide, given an antimonotone 3normalized formula ϕ and a parameter k, whether ϕ is a satisfying assignment with hamming weight k. By [12, 13, 14] this problem remains W[3]-complete in the parameter k.

Lemma 1 ISD is in W[3].

Proof Starting from a relation r over a schema R we build an antimonotone 3-normalized formula ϕ such that r satisfies a k-ary independence statement iff ϕ has a weight k satisfying assignment. For this we introduce propositional variables $x_{i,P}$ where i ranges over $1, \ldots, |R|$ and P ranges over L, C, R. A k-ary independence statement

$$A_1 \ldots A_{l+m} \perp A_l \ldots A_{l+m+m}$$

is now represented by setting $x_{h,L}$, $x_{i,C}$, $x_{j,R}$ to true for h = 1, ..., l-1, i = l, ..., l+m, and j = l + m + 1, ..., l + m + n. We then define

$$\phi_0 = \bigwedge_{1 \le i \le |R|} (\neg x_{i,L} \lor \neg x_{i,C}) \land (\neg x_{i,L} \lor \neg x_{i,R}) \land (\neg x_{i,C} \lor \neg x_{i,R})$$

Notice that any weight k satisfying assignment of ϕ_0 identifies a partition of a k-ary independence statement $X \perp Y$ to sets $X \setminus Y, X \cap Y, Y \setminus X$. The satisfaction of this atom in r is

now encoded by introducing a fresh antimonotone 3-normalized constraint. Let be t_0, t_1, t_2 be tuples from r. We say that a variable $x_{i,P}$ is *forbidden* for (t_0, t_1, t_2) if

- $t_0(A_i) \neq t_2(A_i)$ and P = L, - $t_1(A_i) \neq t_2(A_i)$ and P = R, - $t_0(A_i) \neq t_1(A_i)$ and P = C.

We then let $F_{h,i,j}$ be the set of all forbidden variables for (t_h, t_i, t_j) , and set

$$\phi_{h,i,j} = \bigwedge_{x \in F_{h,i,j}} \neg x.$$

The independence statement $A_1 \dots A_{l+m} \perp A_l \dots A_{l+m+n}$ is satisfied by r iff for all t_h, t_i from r there is t_j from r such that

$$x_{1,L}, \ldots, x_{l-1,L}, x_{l,C}, \ldots, x_{l+m,C}, x_{l+m+1,R}, \ldots, x_{l+m+n,R}$$

are not forbidden for (t_h, t_i, t_j) . Therefore, letting

$$\phi_1 = \bigwedge_{1 \le h < i \le |R|} \bigvee_{1 \le j \le |R|} \phi_{h,i,j}$$

we obtain that r satisfies a k-ary independence statement iff $\phi_0 \wedge \phi_1$ has a weight k satisfying assignment. Since this formula is 3-normalized and antimonotone, and polynomial-time constructible from r, the claim of the lemma follows.

Next we show that ISD is hard for W[3] by reducing from WA3NS. To this end, it suffices to relate to a simplified version of the independence discovery problem. For a relation schema R we call $R \cup \{i\}$ where i is a special index column an *index schema*. A relation over $R \cup \{i\}$ is called an *index relation*. The *indexed independence statement discovery* (IISD) is given as an index relation r over $R \cup \{i\}$ and a parameter k, and the problem is to decide whether r satisfies an IS $X \perp i$ where X is of size k. This variant can be reduced to the general problem as follows. Given an index relation r over $\{A_1, \ldots, A_n, i\}$, and given two values 0 and 1 not appearing anywhere in r, increment r with tuples $(0, \ldots, 0, a)$ and $(1, \ldots, 1, a)$ for all values a appearing in the index column i. Then the incremented relation satisfies some (k + 1)-ary independence statement iff the initial relation satisfies $X \perp i$ where X is of size k.

Lemma 2 $IISD \leq_{FPT} ISD$.

Proof Let r over $R \cup \{i\}$ be an instance of Index IS discovery. We construct from r an equivalent instance r' of IA discovery, defined over a relation schema $R' = R \cup I$ where $I = \{i_A \mid A \in R\}$. To this end, we first let r_0 be the relation obtained from r by replacing each tuple t with a tuple t' that extends t[R] with $i_A \mapsto t(i)$ for $A \in R$. Then let t_0 and t_1 be constant tuples over R' that map all attributes to 0 and 1, respectively, where 0 and 1 are two distinct values not appearing in r. We define $r_1 = r_0 \cup \{t_0, t_1\}$ furthermore $r' = r_0 \cup ((r_1[R] \times r_1[I]) \setminus (r_0[R] \times r_0[I]))$. We claim that r satisfies an independence statement $X \perp i$ for |X| = n iff r' satisfies an n-ary independence statement.

For the only-if direction it suffices to note that, given an IS $X \perp i$ in r where |X| = n, then $X \perp I$ is an IS in r' by construction. For the if direction assume that $X \perp Y$ is an n-ary IS in r'. By construction $X \subseteq R$ and $Y \subseteq I$ (or vice versa), and hence $X \perp i$ is an IS in r. Since $|X| \ge n$ the claim follows. It suffices to show that WA3NS reduces to IISD. To this end, we first prove the following lemma that will be applied to the outermost conjunctions of 3-normalized formulae. Notice that each propositional formula ϕ over n variables gives rise to a truth assignment $f_{\phi}: \{0, 1\}^n \to \{0, 1\}$ defined in the obvious way. Similarly, following [5] we define for each index relation r over $R \cup \{i\}$ an *indicator function* $f_r: \{0, 1\}^{|R|} \to \{0, 1\}$ so that it maps the characteristic function of each $X \subseteq R$ to 1 iff r satisfies $X \perp i$. Lemma 3 is now analogous to its inclusion dependency discovery counterpart in [5].

Lemma 3 Let r_1, \ldots, r_n be index relations over a shared index schema $R \cup \{i\}$. Then there is a relation r over $R \cup \{i\}$ with size cubic in $|\bigcup_{j=1}^n r_j|$ and such that $f_r = \bigwedge_{j=1}^n f_{r_j}$.

Proof We may assume that distinct r_i and r_j do not have any values or indices in common. It suffices to define

$$r = \bigcup_{j=1}^{n} r_j \cup \bigcup_{j=1}^{n} (r_j[R] \times \bigcup_{\substack{k=1\\k \neq j}}^{n} r_k[i]).$$

Given the previous lemma, it remains to construct a reduction from antimonotone DNF formulae to equivalent index relations. The proof of the lemma follows that of an analogous lemma in [5].

Lemma 4 ϕ be a antimonotone formula in DNF. Then there is an index relation r with size cubic in $|\phi|$ and such that $f_{\phi} = f_r$.

Proof An antimonotone DNF formula ϕ is of the form

$$\bigvee_{j=1}^{m} \psi_j$$

where each ψ_j is a conjunction of negative literals. Assuming that the variables of ϕ are $X = \{x_1, \ldots, x_n\}$, we define an index relation over $R = X \cup \{i\}$. This relation r is defined as the union of two relations r_0 and r_1 .

First, we define $r_0 := \{t_1, \ldots, t_m\}$ where t_j maps everything to j, except that variables x_j that do not appear in ψ_j are mapped to 0. For instance, ψ_1 of the form $(\neg x_1 \land \neg x_3 \land \neg x_5)$ gives rise to a tuple (1, 0, 1, 0, 1; 1) where the last number denotes the index value (see Fig. 2).

Second, we define $r_1 := r_X \times r_i$ where r_X and r_i have schemata X and $\{i\}$. Let "-" be a value that does not appear in r_0 . The relation r_X is given by generating m copies of $r_0[X]$. In the *l*th copy we set each value of x_j to this new value "-" whenever x_j appears in ψ_l . Then r_X is obtained by taking the union of all these copies. Finally, we define r_i over i as $\{1, \ldots, m\}$.

We claim that $f_{\phi}(Y) = f_r(Y)$ for any binary sequence Y of length |X|. Assume first that $f_{\phi}(Y) = 1$. Then f_{ϕ} satisfies some ψ_i and consequently no variable from Y occurs in ψ_i . Hence, in the *i*th copy of $r_0[X]$ no variable in Y is set to "-", and therefore $r_0[Y] \times r[i] \subseteq r[Yi]$. Since all tuples in $r_1[X]$ are joined with all index values of *i*, we also have $r_1[Y] \times r[i] \subseteq r[Yi]$. Hence, $Y \perp i$ is true in *r* and $f_r(Y) = 1$.

Assume then that $f_{\phi}(Y) = 0$. Then f_{ϕ} falsifies all ψ_i implying that some variable from Y occurs in every ψ_i . Therefore, every copy of $r_0[X]$ sets some variable in Y to "-". This means that the values of Y in $r_0[X]$ are not joined by all index values, thus rendering $Y \perp i$ false. Finally, since the size of r is cubic in the number of clauses, the claim follows.

	$\begin{array}{c} x_1 \\ \hline 1 \\ 0 \\ 0 \\ \hline \end{array}$	$\begin{array}{c} x_2 \\ 0 \\ 2 \\ 0 \\ 0 \\ \end{array}$		$\begin{array}{r} x_4 \\ 0 \\ 2 \\ 3 \\ 0 \end{array}$		$ \begin{array}{c c} i \\ 1 \\ 2 \\ 3 \\ \{1, 2, 3\}\end{array} $	r_0
$ \begin{array}{ll} \phi &= (c_1 \wedge c_2 \wedge c_3) \\ c_1 &= (\neg x_1 \wedge \neg x_3 \wedge \neg x_5) \\ c_2 &= (\neg x_2 \wedge \neg x_4 \wedge \neg x_5) \\ c_3 &= (\neg x_3 \wedge \neg x_4) \end{array} $	- - 1 0	2 0 -	- - 1 0	2 3 -	- - -	$ \{1, 2, 3\} \{1, 2, 3\} \{1, 2, 3\} \{1, 2, 3\} \{1, 2, 3\} $	r_1
	0 1 0 0	0 2 0	3 - - -	- - -	- 1 2 0	$ \begin{array}{c} \{1,2,3\} \\ \{1,2,3\} \\ \{1,2,3\} \\ \{1,2,3\} \\ \{1,2,3\} \end{array} $	J

Fig. 2: An example of a DNF formula ϕ and a relation $r = r_0 \cup r_1$

That ISD is W[3]-complete follows now from Lemmata 1-4.

Theorem 2 ISD is W[3]-complete.

Combining findings from this paper and [5] we now know that the discovery problem for both ISs and INDs is W[3]-complete, while for FDs it is W[2]-complete. Observe that these dependencies are either universal-existential (ISs and INDs) or universal (FDs) firstorder formulae. Reducing to propositional formulae this quantifier alternation translates to connective alternation at the outermost level, while the quantifier-free part is transformed at the innermost level to a conjunction of negative literals for ISs and INDs, or a dual Horn formula (i.e., a disjunction with at most one negative literal) for FDs. Note that these data dependencies, among most others, generalize to either *tuple-generating dependencies* (tgds) (i.e., first-order formulae of the form $\forall \vec{x}(\phi(\vec{x}) \rightarrow \exists \vec{y}\psi(\vec{x}, \vec{y}))$ where ϕ and ψ are conjunctions of relational atoms) or *equality-generating dependencies* (egds) (i.e., first-order formulae of the form $\forall \vec{x}(\phi(\vec{x}) \rightarrow \psi(\vec{x}))$ where ϕ is a conjunction of relational atoms and ψ is an equality atom). It seems safe to conjecture that the reductions outlined above can be tailored to most subclasses of tgds (egds, resp.). Thus, likely no natural data dependency class with a reasonable notion of arity taken as the parameter has fixed-parameter complexity beyond W[3].

4 Discovery algorithm

Despite the computational barriers on generally efficient solutions to the independence discovery problem, we will now establish an algorithm that works efficiently on real-world data sets that exhibit ISs of modest arity. The algorithm uses level-wise candidate generation and, based on the downward-closure property of ISs, it terminates whenever we can find an arity on which the given data set does not exhibit any IS. The algorithm works therefore well within the computational bounds we have established: as the problem is W[3]-complete in the arity, the discovery of any ISs with larger arities requires an exponential blow-up in discovery time.

Henceforth, by the symmetry of the independence statement we identify each IS of the form $X \perp Y$ with the set $\{X, Y\}$. As mentioned above, the arity of the IS $\{X, Y\}$ is given as |XY|The algorithm generates candidate ISs with increasing arity and tests whether each candidate ISs is valid. This algorithm is worst-case exponential in the number of columns. The relation from Table 1 will be used to illustrate the algorithm.

4.1 Disregard constant columns

As our experiments illustrate later, the inclusion of columns that feature only one value (constant columns) renders the discovery process inefficient. A pre-step for our discovery algorithm is therefore the removal of all constant columns from the input data set.

4.2 Generating candidate ISs

The algorithm begins by generating all the possible ISs of arity two. Indeed, unary ISs need not be considered as they are satisfied trivially. On our running example the candidate ISs are

 $\{\{a\},\{e\}\},\{\{a\},\{re\}\},\{\{a\},\{s\}\},\{\{e\},\{re\}\},\{\{e\},\{s\}\},and\{\{re\},\{s\}\}.$

4.3 Validating candidates

For the validation of the candidate ISs we exploit their characterization using Cartesian products. Indeed, for a candidate IS $X \perp Y$ to hold on r it suffices that the equation $|r(X)| \times |r(Y)| = |r(XY)|$ holds.

As an example, consider the candidate IS set $\{\{e\}, \{re\}\}\$ where $X = \{e\}$ and $Y = \{re\}$. Both the *education* and *relationship* columns each feature two distinct values, that is, |r(X)| = 2 = |r(Y)|. The projection of the given table onto $\{education, relationship\}$ features four distinct tuples:

(bachelors, not-in-family), (bachelors, husband), (hs-grad, not-in-family), and (hs-grad, husband),

so |r(XY)| = 4. Given these values, $|r(X)| \times |r(Y)| = |r(XY)|$ holds and therefore *education* \perp *relationship* does indeed hold on r.

Now consider the candidate IS set $\{\{e\}, \{s\}\}$. Again, both the *education* and *sex* columns each have two distinct values, so |r(X)| = 2 and |r(Y)| = 2. However, the projection of the given table onto $\{education, sex\}$ only features three tuples:

(bachelors, male), (hs-grad, male), and (hs-grad, female).

In this case, $|r(X)| \times |r(Y)| = |r(XY)|$ is not satisfied and the IS

 $education \perp sex$

does not hold.

4.4 Computation of MPCOVER

Once all the candidate ISs of the current arity level have been validated, the actually valid ISs are added to MPCOVER. For every new IS in MPCOVER, we remove all ISs from MPCOVER whose column sets are subsumed by the new IS. This step ensures that we end up with a *minimal* quasi-cover. Candidate ISs whose validation failed are removed from the candidate set, but every validated IS is kept in the set of candidates to generate new candidates of the incremented arity in the next step.

In the case of our running example we will only have $\{\{e\}, \{re\}\}\$ in MPCOVER and CANDIDATES.

4.5 New candidate ISs

If CANDIDATES is either empty or there is some candidate of arity |R|, then the algorithm terminates. Otherwise, the remaining candidates of the current arity are used to create new candidates for validation at the next arity level. This is simply done by adding each remaining singleton to one attribute set of the remaining candidate IS.

In our running example, the algorithm generates the set of candidate ISs of arity three given the remaining candidate $\{\{e\}, \{re\}\}$. We obtain:

$$\{\{a, e\}, \{re\}\}, \{\{e, ra\}, \{re\}\}, \{\{s, e\}, \{re\}\}, \{\{e\}, \{a, re\}\}, \{\{e\}, \{ra, re\}\}, \{\{e\}, \{re, s\}\}.$$

4.6 Optimization before validation

Before validation of the new candidates, however, we can further prune the new candidates. For this purpose, we use the downward-closure property of ISs. In fact, for $X \perp Y$ to hold on r, both $X \setminus \{A\} \perp Y$ and $X \perp Y \setminus \{B\}$ must hold on r for all $A \in X$ and $B \in Y$. In particular, if r does not satisfy any IS of arity n, then r cannot satisfy any IS of arity m > n.

In our running example, none of the new candidates of arity three can possibly hold on r since there is already a subsumed IS of arity two that does not hold on r. That is, the algorithm terminates on our running example at this point.

4.7 Next arity level

The algorithm starts a new iteration at the next arity level whenever there are any new candidates.

4.8 Missing values

Missing values occur frequently in data. While other solutions are possible, we adopt the view that data should speak for itself and neglect any tuples from consideration when it has a missing value on any of the attributes of the current candidate ISs under consideration.

input : A relation r over R. output: The minimal quasi-cover MPCOVER of $True_{\perp}(r)$ 1 CANDIDATES $\leftarrow \binom{R}{2}$; 2 NEWCANDIDATES $\leftarrow \emptyset$; while CANDIDATES is non-empty do 3 for $\{X, Y\} \in \mathsf{CANDIDATES}$ do 4 use a sorting algorithm to compute |r(X)|, |r(Y)|, |r(XY)|;5 if $|r(X)| \cdot |\tilde{r(Y)}| = |r(XY)|$ then 6 add $\{X, Y\}$ to MPCOVER; 7 forall $A \in X$ and $Y \in B$ do 8 remove $\{X \setminus \{A\}, Y\}$ and $\{X, Y \setminus \{B\}\}$ from MPCOVER 9 10 else 11 remove $\{X, Y\}$ from CANDIDATES; if CANDIDATES is empty or has ISs of arity |R| then 12 13 stop else 14 forall $\{X, Y\}$ of arity 1 greater than that of ISs in CANDIDATES do 15 16 $m \leftarrow 1$: 17 forall $A \in X$ and $B \in Y$ do if $\{X \setminus \{A\}, Y\}$ or $\{X, Y \setminus \{B\}\}$ is not in CANDIDATES then 18 19 $m \leftarrow 0$ if m = 1 then 20 add $\{X, Y\}$ to NEWCANDIDATES 21 CANDIDATES \leftarrow NEWCANDIDATES; 22 $\mathsf{NEWCANDIDATES} \gets \emptyset$ 23 Algorithm 1: Bottom-up Discovery Finder

4.9 The algorithm

Algorithm 1 summarizes these idea into a bottom-up IS discovery algorithm that works in worst-case exponential time in the given number of columns.

Theorem 3 Given a relation r over schema R with k columns, Algorithm 1 terminates in time $2^{O(k)}$ with the minimal quasi-cover of all ISs over R that hold on r.

Proof The correctness of Algorithm 1 is clear from the description above. Algorithm 1 is worst-case exponential in the number k of columns. Assume r has n rows and k attributes. Step 5 takes time $O(n \log)$ per each sorting. This step is iterated at most $O(2^k)$ times during the computation. Hence in total Step 5 will take time $O(2^k n \log n)$.

In step 6, as there are at most n rows, the input of this computation is of length $2 \log n$. For example, schoolbook multiplication takes time $O(n^2)$ so we get an upper bound of $O((\log n)^2)$. Again, there is at most $O(2^k)$ iterations. Hence, we obtain an upper bound $O(2^k (\log n)^2)$.

Step 16 has at most 2^k iterations, step 18 at most k^2 iterations, each search through at most 2^k many candidates. Hence, the complexity is $2^{O(k)}$ at most.

5 Experiments

So far we have established the NP-completeness and W[3]-completeness of the discovery problem for independence statements, as well as the first algorithm that is worst-case exponential in the number of columns. As a means to illustrate practical relevance, we will

12

apply our algorithm to several real-world data sets that have served as benchmarks for other popular classes of data dependencies.

5.1 Data Sets

As our algorithm is the first for the discovery of ISs, it is natural to apply it to data sets that serve as benchmark for discovery algorithms of other popular classes of data dependencies. The arguably most popular class are functional dependencies [34], for which the discovery problem is W[2]-complete in the arity. Although it often makes little sense to compare results for one class to another, the situation is a bit different here. In fact, independence and functional dependence are opposites in the sense that the former require all combinations of left-hand side and right-hand side values, while the latter enforce unique right-hand side values for fixed left hand-side values. In total, we consider 17 data sets with various numbers of rows (from 150 to 250,000) and columns (from 5 columns to 223 columns). Some of the full data sets have been limited to just 1000 rows for functional dependencies already, and even that proves to be a challenge for FD discovery algorithms and our algorithm. Note that all data sets are publicly available¹.

5.2 Main Results

Table 4 shows our main results. We say that a column is *constant* if only one value appears in it. We list for each data set the numbers of its columns (#c), rows (#r), constant columns (#c-c), ISs in the quasi-minimal cover (#IS) together with the maximum arity among any discovered IS (inside parentheses), FDs in a LHS-reduced cover (#FD), and the best times to find the latter two numbers, respectively. In particular, IS time lists the runtime of Algorithm 1 in seconds, and FD time is the fastest time to find #FD by the algorithms in [34].

Data set	#c	#r	#c-c	#IS	#FD	IS time	FD time
iris	5	150	0	0	4	0.02	0.1
balance	5	625	0	11 (4)	1	0.19	0.1
chess	7	28,056	0	22 (4)	1	4.36	1
abalone	9	4,177	0	0	137	0.37	0.6
nursery	9	12,960	0	127 (8)	1	132.89	0.9
breast	11	699	0	0	46	0.047	0.5
bridges	13	108	0	0	142	0.03	0.2
echo	13	132	1	0	538	0.06	0.2
adult	14	48,842	0	9 (3)	78	8.89	5.9
letter	17	20,000	0	0	61	1.51	6.0
ncvoter	19	1,000	1	0	758	0.18	1.1
hepatitis	20	155	0	21 (4)	8,250	15.45	0.8
horse	27	368	0	39 (3)	128,726	4.07	7.2
fd-red	30	250,000	0	0	89,571	186.02	41.1
plista	63	1,000	24	? (5)	178,152	ML	26.9
flight	109	1,000	39	? (4)	982,631	ML	216.5
uniprot	223	1,000	22	0	?	16.61	ML

Table 4: Results of IS discovery and comparison

¹ hpi.de/naumann/projects/repeatability/data-profiling/fds.html

Our first main observation is that the algorithm performs according to its design within the computational limits we have established for the problem. Indeed, the runtime of the algorithm blows up with the arity of the ISs that are being discovered as well as the columns that need to be processed. Larger row numbers means that the candidate ISs require longer validation times. In particular, the algorithm terminates quickly when no ISs can be discovered for small arities. The best example is *uniprot* which does not exhibit any non-trivial ISs, and this can be verified within 16.61 seconds despite being given 223 columns (201 after removal of the columns that have a constant value). In sharp contrast, no FD discovery algorithm is known that can discover all FDs that hold on the same data set since there are too many.

During these main experiments we made several other observations that are worth further commenting on in subsequent subsections. Firstly, several of the real-world data sets contain constant columns, so the impact of those is worth investigating. Secondly, most of the data sets contain missing values, just like in practice. Hence, we would like to say something about the different ways of handling missing values. Finally, the semantic meaningfulness of the discovered ISs can be discussed. While the decision about the meaningfulness will always require a domain expert, a ranking of the discovered ISs appears to be beneficial in practice and interesting in theory.

5.3 Constant Columns

Out of the 17 test data sets, five have columns with constant values. Table 5 compares runtime and results when constant columns are kept and removed, respectively, from the input data set.

Table 5: Illustrating the effect of constant column removal

	I	Before rem	oval		Af	ter remov	al
Data set	#c	time	#IS	#c-c	#nc-c	time	#ISs
echo	13	2082.5	1(13)	1	12	0.06	0
ncvoter	19	TL	1(19)	1	18	0.21	0
plista	63	ML	? (4)	24	39	ML	? (5)
flight	109	ML	? (4)	39	70	ML	? (4)
uniprot	223	TL	1(223)	22	201	16.61	0

Indeed, the table provides clear evidence that the removal of constant columns from the input data set to independence discovery algorithms is necessary. Evidently, every data set over schema R trivially satisfies the IS

$$A \perp R - A$$

whenever A is a constant column. Hence, our algorithm would need to explore all arity levels until all columns of the schema are covered. This, however, is prohibitively expensive as illustrated in Table 5.

5.4 Missing Values

Out of the 17 data sets nine have missing values. The number of these missing values is indicated in the table below. There are different ways in which missing values can be handled, and we have investigated two basic approaches to illustrate differences. In the first approach, we simply treat occurrences of missing values as any other value. In the second approach, we do not consider tuples whenever they feature a missing value in some column that occurs in a candidate IS. For the purpose of stating the precise semantics, we denote an occurrence of a missing value by the special marker symbol "NA" and distinguish the revised IS from the previous semantics by writing \perp_0 instead of \perp . An IS $X \perp_0 Y$ is satisfied by r if and only if for every two tuples $t_1, t_2 \in r$ such that $t_1(A) \neq$ "NA" and $t_2(A) \neq$ "NA" for all $A \in X \cup Y$, there is some $t \in r$ such that $t(X) = t_1(X)$ and $t(Y) = t_2(Y)$.

Table 6: Differences of semantics for missing values

				-	L	1	0
dataset	#c	#r	#miss	time	#IS	time	#IS
breast	11	699	16	0.04	0	0.04	0
bridges	13	108	77	0.03	0	0.18	4(3)
echo	13	132	132	0.06	0	0.38	5(4)
ncvoter	19	1,000	2863	0.18	0	0.18	0
hepatitis	20	155	167	15.45	21 (4)	1597.23	855 (6)
horse	27	368	1605	4.07	39 (3)	35.56	112 (3)
plista	63	1,000	23317	ML	? (5)	ML	? (5)
flight	109	1,000	51938	ML	? (4)	ML	? (4)
uniprot	223	1,000	179129	16.61	0	16.61	0

The main message is that the choice of semantics for missing values clearly affects the output and runtime of discovery algorithms. It is therefore important for the users of these algorithms to make the right choice for the applications they have in mind. In general it is difficult to pick a particular interpretation for missing values, and relying just on the non-missing values might be the most robust approach under different interpretations.

5.5 Redundant independence statements

It is possible that some of the IS atoms that our algorithm discovers are already implied by other ISs that have been discovered. Here, a set Σ of ISs is said to imply an IS φ if and only if every relation that satisfies all ISs in Σ will also satisfy φ . Hence, if Σ does imply φ , then it is not necessary to list φ explicitly. In other words, if we list all ISs in Σ it would be redundant to list φ as well. The question arises how we can decide whether Σ implies φ . Table 7 shows an axiomatic characterization of the implication problem for ISs [31].

Table 7: Axiomatization \Im of Independence in Database Relations

$\overline{X \bot \emptyset}$ (trivial independence, \mathcal{T})	$\frac{X \bot Y}{Y \bot X}$ (symmetry, S)
$\frac{X \bot YZ}{X \bot Y}$ (decomposition, \mathcal{D})	$\frac{X \bot Y XY \bot Z}{\substack{X \bot YZ \\ (\text{exchange}, \mathcal{E})}}$

As an illustration, we mention a valid IS of arity 8 from the *nursery* data set. Indeed, the IS

$$\varphi = \{1\} \perp \{2, 3, 4, 5, 6, 7, 8\}$$

is implied by the following four ISs:

 $\begin{array}{l} \{1,5,6,7\} \bot \{2,3,4,8\}, \{1,5,6,8\} \bot \{2,3,4,7\}, \\ \{1,5,7,8\} \bot \{2,3,4,6\}, \text{ and } \{1,6,7,8\} \bot \{2,3,4,5\}, \end{array}$

using repetitive application of the decomposition and exchange rule. Therefore,

$$\{1\} \perp \{2, 3, 4, 5, 6, 7, 8\}$$

is redundant and can be removed without loss of information. This illustrates that there is still scope to reduce the set of discovered ISs without loss of information.

5.6 Semantical Meaningfulness

Algorithms cannot determine if a discovered atom is semantically meaningful for the given application domain, or only holds accidentally on the given data set. Ultimately, this decision requires a domain expert. For example, the output for the *adult* data set includes *education* \perp *sex* and *relationship* \perp *sex*. Considering the *adult* data set was collected in 1994 in the United States, the IS *education* \perp *sex* makes sense semantically. However, *relationship* \perp *sex* is not really semantically meaningful when the *relationship* column contains values such as *husband* and *wife*. Same sex marriage was not legalized in the United States until 2015, so if a person has the value *husband* for *relationship*, then he should also have the value *male* for *sex*, and similarly for *wife* and *female*. However, there is one tuple in the data set which contains the values *husband* and *female* and three tuples with the combination *wife* and *male*, which is why the IS was validated. With 48,842 tuples in total and only four with these value combinations, it is likely that the entries are mistakes and *relationship* \perp *sex* really should not have been satisfied.

5.7 Arity, Column, and Row Efficiency

It is further interesting to illustrate impacts on the runtime and number of candidate ISs with growing numbers of arity, columns, and rows. As an example, we have conducted such experiments on the data set *nursery*.

Figure 3 shows unsurprisingly that the runtime increases as the arity of the candidate ISs increases. Indeed, the algorithm first tests all the ISs of lower arity. The rate of increase is reasonably flat at the start, then quite drastic, and then reasonably flat again. This is correlated to the number of ISs at the current arity level, since the more ISs there are the more candidate ISs the algorithm needs to validate. As arity increases, multiple valid ISs may be covered by fewer IS with higher arity, thus decreasing the IS count. For example, one IS of arity five on *nursery* is $\{1\} \perp \{2, 3, 4, 5\}$, covering

$$\{1\} \perp \{2, 3, 4\}, \{1\} \perp \{2, 3, 5\}, \{1\} \perp \{2, 4, 5\}, \text{ and } \{1\} \perp \{3, 4, 5\}$$

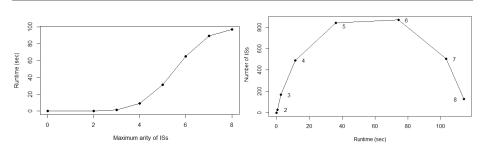


Fig. 3: Runtime and valid IS numbers under arity increases

from the arity level 4.

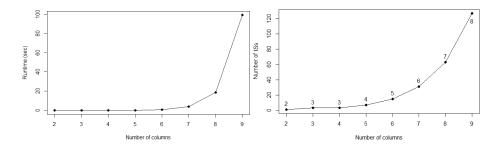


Fig. 4: Runtime and valid IS numbers under column increases

For experiments with column efficiency we run our algorithm on projections of *nursery* on the following randomly created subsets of columns:

 $\begin{array}{l} \{7,8\},\,\{7,8,9\},\,\{7,8,9,3\},\,\{7,8,9,3,1\},\,\{7,8,9,3,1,6\},\,\{7,8,9,3,1,6,4\},\\ \{7,8,9,3,1,6,4,2\},\,\text{and}\,\,\{7,8,9,3,1,6,4,2,5\}. \end{array}$

Figure 4 shows an exponential blow up of the runtime and number of valid ISs in the growing number of columns.

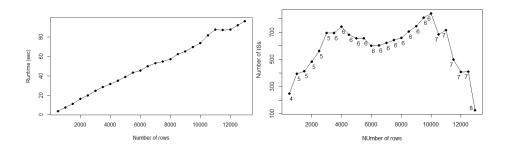


Fig. 5: Runtime and valid IS numbers under row increases

For experiments with row efficiency we run our algorithm on 26 randomly created subsets of *nursery*. Starting with 500 rows, the next data set is created from the previous one by adding 500 additional randomly selected rows from the remaining data set. As can be seen in Figure 5, the runtime grows linearly in the growing number of rows. This is because an increase in rows does i) not affect the number of candidate ISs the algorithm needs to validate, but ii) only slows down the validation process of candidate ISs.

Figure 5 shows a steady increase in the number of ISs as the number of rows increases, but a decline as the rows approximate the full data set. Indeed, with more rows, the subsets are more likely to contain all the combinations of values to satisfy independence. Moreover, ISs of higher arity cover multiple ISs of lower arity, and this coverage eventually results in a decline for the number of valid ISs.

6 Approximate Independence

In practice, independence is a strong assumption. Even in cases where an independence statement should hold, it may not hold because of data quality or other problems. For many important tasks it is not necessary that an independence statement holds, but it is more useful to know to which degree the IS holds. This can be formalized by the notion of approximate independence. We will use this section to formally introduce this notion, and conduct experiments on our benchmark data to illustrate how the degree of independence affects the number of discovered approximate independence statements as well as the runtime efficiency of the algorithm that discovers them. We conclude this section with some examples that provide some qualitative analysis of approximate independence statements in our benchmark data.

6.1 Introducing Approximate Independence

The intuition of an approximate independence statement is as follows. We know that a relation r satisfies the IS $X \perp Y$ if and only if $|r(XY)| = |r(X)| \times |r(Y)|$. In fact, as $|r(XY)| \le |r(X)| \times |r(Y)|$ is always satisfied, r satisfies $X \perp Y$ if and only if $|r(XY)| \ge |r(X)| \times |r(Y)|$ holds. Hence, the ratio

$$\epsilon_r = \frac{|r(XY)|}{|r(X)| \times |r(Y)|}$$

quantifies the degree by which an IS holds on a given data set. If the ratio is 1, then the IS holds. Consequently, we can relax the IS assumption according to our needs by stipulating that the ratio ϵ_r is not smaller than some threshold $\epsilon \in [0, 1]$.

Definition 2 For a relation schema R, subsets $X, Y \subseteq R$, and a real $\epsilon \in [0, 1]$, we call the statement $X \perp_{\epsilon} Y$ an *approximate independence statement* (aIS). The aIS $X \perp_{\epsilon} Y$ is said to hold on a relation r over R if and only if

$$\epsilon_r = \frac{|r(XY)|}{|r(X)| \times |r(Y)|} \ge \epsilon$$

holds. We call ϵ_r the independence ratio of $X \perp Y$ in r.

During cardinality estimation in query planning it is prohibitively expensive to compute the cardinality of projections, which means that independence between (sets of) attributes is often simply assumed to ease computation. Hence, cardinalities are only estimated. However, knowing what the independence ratio of a given IS in a given data set is, means that we can replace the estimation by a precise computation. Consequently, we would like to know which approximate ISs hold on a given data set. This, however, is a task of data profiling, and we can adapt Algorithm 1 to compute all aISs for a given threshold ϵ . Instead of checking in line 6 whether $|r(X)| \cdot |r(Y)| = |r(XY)|$ holds, we simply check whether $\epsilon_r \ge \epsilon$ holds.

The computational limitations of IS discovery carry over to the approximate case. The approximate variant of ISD asks to determine whether r satisfies some k-ary aIS $X \perp_{\epsilon} Y$ for a given relation r, a natural number k, and a threshold $\epsilon \in [0, 1]$. An immediate consequence of our earlier results is that this problem is NP-hard and W[3]-hard in the arity since setting $\epsilon = 1$ brings us back to ISD. Whether some reduction works vice versa is not so clear. However, that this problem is in NP follows again by a simple argument; the only difference is, as stated above, that one now has to verify an inequality statement instead of an equality statement.

6.2 Experiments

With this simple adaptation of Algorithm 1, we conducted additional experiments to discover all aIAs whose independence ratio in a given benchmark data set meet a given threshold ϵ .

Firstly, the experiments demonstrate that the number of aISs typically increases with lower thresholds. This is not surprising since the aISs that hold with a threshold ϵ will also hold with a threshold $\epsilon' \leq \epsilon$. However, if new aISs are added for lower thresholds, then these may capture multiple aISs, typically but not exclusively when the new aISs have higher arity. In such cases the actual number in the representation of the output can be lower than that for bigger thresholds. In all of the subsequent figures, the left-hand side shows the different numbers of aISs for different choices of the threshold ϵ . The data labels on these figures refer to the maximum arity across all of the aISs that have been discovered for the given threshold.

Secondly, the experiments demonstrate that the runtime of the algorithm increases when the threshold ϵ is lowered. Again, this is not surprising because of the increasing numbers of candidate and valid aISs that occur with lower thresholds. The right-hand side of all the subsequent figures illustrates the runtime behavior for different choices of the thresholds. As before, there are also cases in which the runtime becomes faster with lower thresholds. This typically occurs when new aISs are found (quickly) that cover many other valid aISs.

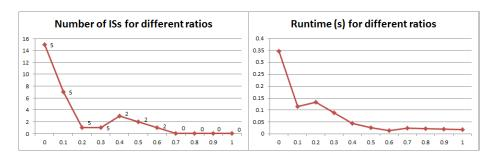


Fig. 6: Iris: IS numbers and runtime under different ratios

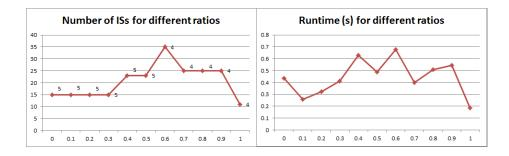


Fig. 7: Balance: IS numbers and runtime under different ratios

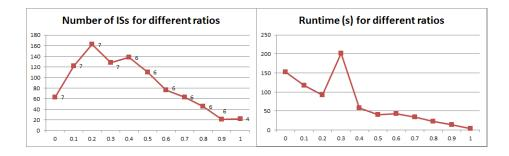


Fig. 8: Chess: IS numbers and runtime under different ratios

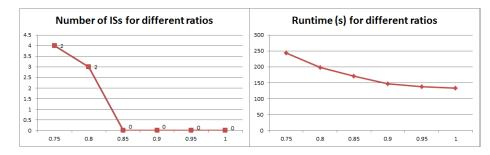


Fig. 9: Abalone: IS numbers and runtime under different ratios

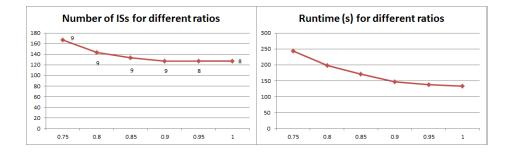


Fig. 10: Nursery: IS numbers and runtime under different ratios

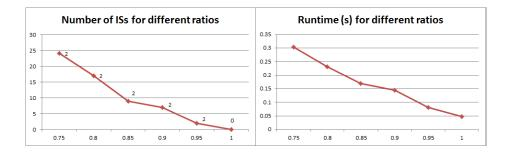


Fig. 11: Breast: IS numbers and runtime under different ratios

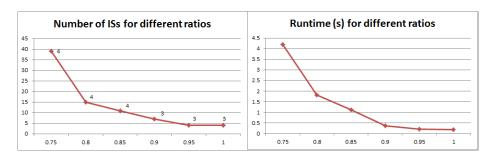


Fig. 12: Bridges: IS numbers and runtime under different ratios

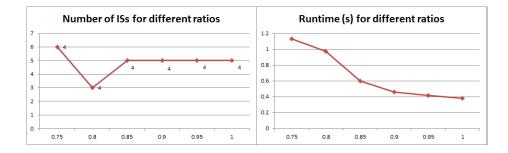


Fig. 13: Echo: IS numbers and runtime under different ratios

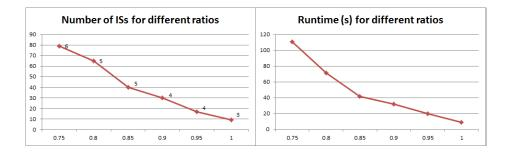


Fig. 14: Adult: IS numbers and runtime under different ratios

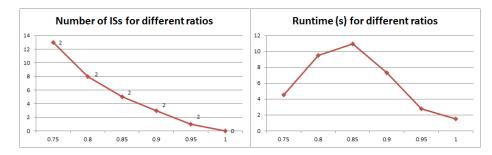


Fig. 15: Letter: IS numbers and runtime under different ratios

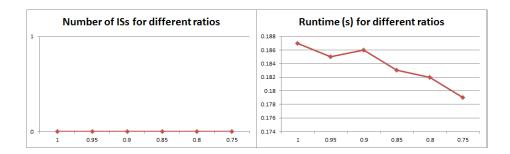


Fig. 16: NCVoter: IS numbers and runtime under different ratios

6.3 Some qualitative analysis

One motivation for approximate independence statements is their ability to recall actual independence statements that are not satisfied on the given data set due to some dirty data. In fact, Algorithm 1 for the discovery of ISs can only discover ISs that hold on the data set, so even when there are ISs that should but do not hold, then the unmodified algorithm cannot discover them. However, after modifying Algorithm 1 to discover all aISs for some given threshold ϵ , some ISs that should actually hold can be discovered.

One example occurs in the data set *hepatitis*. For the data set to be representative the columns *age* and *sex* should really be independent, but they are not. In fact, there are 49 distinct values for *age* in the data set, and 2 distinct values for *sex* in the data set, but 60 distinct value combinations on the projection onto $\{age, sex\}$, so $49 \cdot 2 = 98 \neq 60$. Hence, the IS $age \perp sex$ became only discoverable after choosing $\epsilon = 0.6$, because its independence ratio in *hepatitis* is ≈ 0.612 .

Ultimately, only a domain expert can make the decision whether an (approximate) IS is or should actually be valid. However, without looking at aISs, domain experts may never be guided towards considering an aIS that might be valid. On the other hand, the smaller the threshold the larger the number of aISs to consider. So, ultimately the choice of the threshold ϵ is important, too. For example, in the data set *nursery* the ISs 6 ± 11 and 9 ± 11 have independence ratio $\epsilon_{nursery} = 0.95$, so are not discoverable as ISs. Column 11 indicates

whether a cancer is *benign* or *malign*, while columns 6 and 9 indicate a *single epithelial cell size* and *normal nucleoli*, so could potentially be actual ISs, but it requires some domain expertise whether that is the case.

Apart from these considerations, however, approximate ISs have other uses as the approximation ratio ϵ_r is important for other tasks, such as cardinality estimation in query planning.

7 Related Work

Our research is the first to study the discovery problem for the simplest notion of independence. This is surprising for several reasons: 1) notions of independence are essential in many areas, in particular databases, artificial intelligence, and computer science, 2) the discovery problem has been an important computational problem for decades, and has recently gained new popularity in the context of artificial intelligence (under the name learning), big data, data mining, and data science, and 3) data profiling is an area of interest for researchers and practitioners, and while the discovery problem of many database constraints has been extensively studied in the past, this has not been the case for independence statements. Indeed, in the context of databases different popular notions of independence have been studied. The concept of ISs that we use here has been studied as early as 1980 by Jan Paredaens [37]. He used the name crosses instead, most likely as a reference to one of the most fundamental query operators: the cross product. The axiomatization from Table 7 is essentially the same as established in [37], except that the attribute sets in crosses are defined to be disjoint while they do not need to be disjoint in ISs. As a foundation for distributed computing, graphical reasoning, and Bayesian networks, Geiger, Pearl, and Paz axiomatized so-called pure independence statements [19], which are the probabilistic variants of ISs. Notably, the axioms for probabilistic pure independence are very similar to those for crosses. In the context of database schema design, multivalued dependencies (MVDs) were introduced by Ronald Fagin as an expressive class of data dependencies that cause a majority of redundant data values. Indeed, a relation satisfied an MVD if and only if the relation is the lossless join between two of its projections [15]. This fundamental decomposition property serves as a foundation for the well-known Fourth Normal Form (4NF) [15]. Embedded multivalued dependencies (EMVDs) are MVDs that hold on a projection of given relation, and are therefore even more expressive. Unfortunately, the finite and unrestricted implication problems are undecidable [25,26]. In the context of artificial intelligence and statistics, the concept of an MVD is equivalent to the concept of saturated conditional independence. However, the more general and more important concept of conditional independence is not equivalent to the concept of embedded MVDs [44], and the decidability of the implication problem for conditional independence is still open. The duality/similarity between concepts of independence continue even further. In data cleaning, the concept of conditional dependencies were introduced recently [16]. In this context, the word conditional refers to the fact that the dependency must not necessarily hold for all values of the involved attributes, but only conditional on specific values. In AI, this extension is known as *context-specific* independencies [6].

Much attention has been devoted to discovering conditional independencies in AI. The task of learning Bayesian networks to encode the underlying dependence structure of data sets is NP-complete and has been the topic of numerous articles and books [9,22,33]. Many algorithms employ so-called independence-based approach in which conditional independence tests are performed on the data sets and successively used to constrain the search

space for the underlying graphical structure (e.g., the PC and SGS algorithms for Bayesian networks [43], or the GSMN algorithm for Markov networks [7]). Vice versa, assuming that the Bayesian network is given, the method of d-separation provides a tool for tractable identification of conditional independencies between random variables [20].

Despite the fact that the discovery algorithms for various popular classes of data dependencies perform well in practice, there are usually no theoretical performance guarantees. This is not very surprising as all three problems are known to be likely intractable: finding a minimum unique column combination is NP-complete [4] and cannot be approximated within a factor of $1/4 \log n$ (under reasonable complexity assumptions) [2], finding a minimum functional dependency is also NP-complete [10] and finding a maximum inclusion dependency is NP-complete even for restricted cases [28]. The parameterized complexity for the discovery of unique column combinations, functional and inclusion dependencies was recently studied in [5]. Parameterized on the arity, that is, the size of X for all, a unique column combination u(X), a functional dependency (FD) $X \to A$, and an inclusion dependency (IND) $r[X] \subseteq r'[Y]$, it was shown that the discovery problems are complete for the second and third levels of the W hierarchy, respectively. The case for inclusion dependencies is particularly interesting as many natural fixed-parameter problems usually belong to either W[1] or W[2]. Our results about the W[3]-completeness of the discovery problem for independence statements in their arity is therefore completing the picture by another interesting class.

In data profiling, for a recent survey see [1], investigations on the discovery problem have mostly been targeted at unique column combination [23,29,42,46], functional dependencies [36,47,48], and inclusion dependencies [45], and due to the rise of data quality problems also on their conditional/context-specific variants such as conditional functional dependencies [17] and conditional inclusion dependencies [3]. In contrast, notions of independence have only received restricted attention in data profiling. In fact, only MVDs have been considered so far and only by few authors [41]. Neither independence statements, nor their approximate nor their context-specific variants have been explored in terms of the discovery problem. Our article closes this gap, and hopes to initiate research on the discovery problem for more sophisticated notions of independence.

8 Future Work

For future work we encourage research on the discovery of other notions of independence, their context-specific variants, their uncertain variants and the combination of those. Figure 17 illustrates the dimensions that lead to complex notions of independence that can be explored. For example, embedded multivalued dependencies (EMVDs) are an expressive class of data dependencies. Knowledge about which EMVDs hold on a given relational database would provide various options for query optimization. Context-specific variants form an orthogonal dimension, which refer to the specialization for a given notion of independence in the sense that the statement is not necessarily satisfied for all values of an attribute, but maybe only for specified fixed values on those attributes. For example, approximate context-specific ISs would be very helpful for cardinality estimation in query planning. Yet another orthogonal dimension can be considered by different choices of a data model. While we have limited our exposition to the relational model of data, other interesting data models include Web models such as JSON, RDF, or XML, or uncertain data models such as probabilistic and possibilistic data models. Of course, in artificial intelligence, ma-

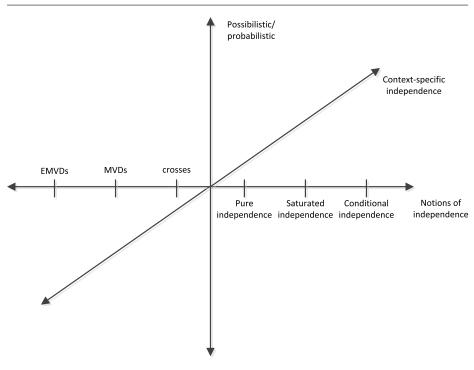


Fig. 17: Dimensions of notions for independence

chine learning, and statistics, the concepts of pure, saturated, and conditional independence are fundamental, specifically for distributed computations and graphical models.

9 Conclusion

We have initiated research on the discovery of independence concepts from data. As a starting point, we investigated the problem to compute the set of all independence statements that hold on a given data set. We showed that the decision variant of this problem is NPcomplete and W[3]-complete in the arity. Under these fundamental limitations of general tractability, we designed an algorithm that discovers valid independence statements of incrementing arity. Once no valid statements can be found for a given arity, we are assured that no more valid statements exist. The behavior of the algorithm has been illustrated on various real-world benchmark data sets, showing that valid statements of low arity can be found efficiently on larger data sets, while identifying valid statements of higher arity is costly as expected from the hardness results of the problem. We have further illustrated how to adapt our algorithm to the new notion of an approximate independence statement, which only needs to hold with a given threshold. Approximate independence statements indicate with which ratio an independence statement holds on a given data set, which is useful knowledge for many applications such as cardinality estimation in query planning. We have outlined various directions of future research with more advanced notions of independence that have huge application potential in relational and probabilistic databases, but also for graphical models in artificial intelligence.

References

- Abedjan, Z., Golab, L., Naumann, F., Papenbrock, T.: Data Profiling. Synthesis Lectures on Data Management. Morgan & Claypool Publishers (2018)
- Akutsu, T., Bao, F.: Approximating minimum keys and optimal substructure screens. In: Computing and Combinatorics, Second Annual International Conference, COCOON '96, Hong Kong, June 17-19, 1996, Proceedings, pp. 290–299 (1996)
- Bauckmann, J., Abedjan, Z., Leser, U., Müller, H., Naumann, F.: Discovering conditional inclusion dependencies. In: 21st ACM International Conference on Information and Knowledge Management, CIKM'12, Maui, HI, USA, October 29 - November 02, 2012, pp. 2094–2098 (2012)
- Beeri, C., Dowd, M., Fagin, R., Statman, R.: On the structure of armstrong relations for functional dependencies. J. ACM 31(1), 30–46 (1984)
- Bläsius, T., Friedrich, T., Schirneck, M.: The parameterized complexity of dependency detection in relational databases. In: 11th International Symposium on Parameterized and Exact Computation, IPEC 2016, August 24-26, 2016, Aarhus, Denmark, pp. 6:1–6:13 (2016)
- Boutilier, C., Friedman, N., Goldszmidt, M., Koller, D.: Context-specific independence in bayesian networks. In: Proceedings of the Twelfth International Conference on Uncertainty in Artificial Intelligence, UAI'96, pp. 115–123 (1996)
- Bromberg, F., Margaritis, D., Honavar, V.: Efficient markov network structure discovery using independence tests. J. Artif. Int. Res. 35(1), 449–484 (2009). URL http://dl.acm.org/citation.cfm?id=1641503. 1641513
- Chaudhuri, S., Narasayya, V.R., Ramamurthy, R.: Exact cardinality query optimization for optimizer testing. PVLDB 2(1), 994–1005 (2009). DOI 10.14778/1687627.1687739. URL http://www.vldb.org/ pvldb/2/vldb09-294.pdf
- Chickering, D.M.: Learning Bayesian Networks is NP-Complete, pp. 121–130. Springer New York, New York, NY (1996). DOI 10.1007/978-1-4612-2404-4_12. URL https://doi.org/10.1007/ 978-1-4612-2404-4_12
- Davies, S., Russell, S.: Np-completeness of searches for smallest possible feature sets. In: AAAI Technical Report FS-94-02, pp. 37–39 (1994)
- Dawid, A.P.: Conditional independence in statistical theory. Journal of the Royal Statistical Society. Series B (Methodological) 41(1), pp. 1–31 (1979). URL http://www.jstor.org/stable/2984718
- Downey, R., Fellows, M.: Fixed-parameter tractability and completeness. Congressus Numerantium 87, 161–178 (1992)
- Downey, R.G., Fellows, M.R.: Fixed-parameter tractability and completeness I: basic results. SIAM J. Comput. 24(4), 873–921 (1995). DOI 10.1137/S0097539792228228. URL http://dx.doi.org/10.1137/ S0097539792228228
- Downey, R.G., Fellows, M.R.: Fixed-parameter tractability and completeness II: on completeness for W[1]. Theor. Comput. Sci. 141(1&2), 109–131 (1995). DOI 10.1016/0304-3975(94)00097-3. URL https://doi.org/10.1016/0304-3975(94)00097-3
- Fagin, R.: Multivalued dependencies and a new normal form for relational databases. ACM Transactions on Database Systems 2, 262–278 (1977). DOI http://doi.acm.org/10.1145/320557.320571
- Fan, W., Geerts, F., Jia, X., Kementsietsidis, A.: Conditional functional dependencies for capturing data inconsistencies. ACM Trans. Database Syst. 33(2), 6:1–6:48 (2008)
- Fan, W., Geerts, F., Li, J., Xiong, M.: Discovering conditional functional dependencies. IEEE Trans. Knowl. Data Eng. 23(5), 683–698 (2011)
- Garey, M.R., Johnson, D.S.: Computers and Intractability: A Guide to the Theory of NP-Completeness. W. H. Freeman (1979)
- Geiger, D., Paz, A., Pearl, J.: Axioms and algorithms for inferences involving probabilistic independence. Information and Computation 91(1), 128–141 (1991)
- Geiger, D., Verma, T., Pearl, J.: Identifying independence in bayesian networks. Networks 20(5), 507–534. DOI 10.1002/net.3230200504. URL https://onlinelibrary.wiley.com/doi/abs/10.1002/net. 3230200504
- 21. Halpern, J.Y.: Reasoning about uncertainty. MIT Press (2005)
- Heckerman, D., Geiger, D., Chickering, D.M.: Learning bayesian networks: The combination of knowledge and statistical data. Machine Learning 20(3), 197–243 (1995). DOI 10.1023/A:1022623210503. URL https://doi.org/10.1023/A:1022623210503
- Heise, A., Quiané-Ruiz, J., Abedjan, Z., Jentzsch, A., Naumann, F.: Scalable discovery of unique column combinations. PVLDB 7(4), 301–312 (2013)
- Heise, A., Quiané-Ruiz, J.A., Abedjan, Z., Jentzsch, A., Naumann, F.: Scalable discovery of unique column combinations. Proc. VLDB Endow. 7(4), 301–312 (2013). DOI 10.14778/2732240.2732248. URL http://dx.doi.org/10.14778/2732240.2732248

- Herrmann, C.: On the undecidability of implications between embedded multivalued database dependencies. Information and Computation 122(2), 221 – 235 (1995)
- Herrmann, C.: Corrigendum to "on the undecidability of implications between embedded multivalued database dependencies" [inform. and comput. 122(1995) 221-235]. Inf. Comput. 204(12), 1847–1851 (2006)
- Hochbaum, D.S.: Approximating clique and biclique problems. J. Algorithms 29(1), 174–200 (1998). DOI 10.1006/jagm.1998.0964. URL https://doi.org/10.1006/jagm.1998.0964
- Kantola, M., Mannila, H., Räihä, K., Siirtola, H.: Discovering functional and inclusion dependencies in relational databases. Int. J. Intell. Syst. 7(7), 591–607 (1992)
- Köhler, H., Leck, U., Link, S., Zhou, X.: Possible and certain keys for SQL. VLDB J. 25(4), 571–596 (2016)
- Koller, D., Friedman, N.: Probabilistic Graphical Models: Principles and Techniques Adaptive Computation and Machine Learning. The MIT Press (2009)
- Kontinen, J., Link, S., Väänänen, J.A.: Independence in database relations. In: L. Libkin, U. Kohlenbach, R.J.G.B. de Queiroz (eds.) WoLLIC, *Lecture Notes in Computer Science*, vol. 8071, pp. 179–193. Springer (2013)
- Lewis, D.D.: Naive (bayes) at forty: The independence assumption in information retrieval. In: Machine Learning: ECML-98, 10th European Conference on Machine Learning, Chemnitz, Germany, April 21-23, 1998, Proceedings, pp. 4–15 (1998)
- 33. Neapolitan, R.E.: Learning Bayesian Networks. Prentice-Hall, Inc., Upper Saddle River, NJ, USA (2003)
- Papenbrock, T., Ehrlich, J., Marten, J., Neubert, T., Rudolph, J., Schönberg, M., Zwiener, J., Naumann, F.: Functional dependency discovery: An experimental evaluation of seven algorithms. PVLDB 8(10), 1082–1093 (2015). DOI 10.14778/2794367.2794377. URL http://www.vldb.org/pvldb/vol8/p1082-papenbrock.pdf
- Papenbrock, T., Ehrlich, J., Marten, J., Neubert, T., Rudolph, J.P., Schönberg, M., Zwiener, J., Naumann, F.: Functional dependency discovery: An experimental evaluation of seven algorithms. Proc. VLDB Endow. 8(10), 1082–1093 (2015). DOI 10.14778/2794367.2794377. URL https://doi.org/10.14778/ 2794367.2794377
- Papenbrock, T., Naumann, F.: A hybrid approach to functional dependency discovery. In: Proceedings of the 2016 International Conference on Management of Data, SIGMOD Conference 2016, San Francisco, CA, USA, June 26 - July 01, 2016, pp. 821–833 (2016)
- Paredaens, J.: The interaction of integrity constraints in an information system. J. Comput. Syst. Sci. 20(3), 310–329 (1980)
- Pearl, J.: Probabilistic reasoning in intelligent systems networks of plausible inference. Morgan Kaufmann (1989)
- Pednault, E.P.D., Zucker, S.W., Muresan, L.V.: On the independence assumption underlying subjective bayesian updating. Artif. Intell. 16(2), 213–222 (1981)
- Poosala, V., Ioannidis, Y.E.: Selectivity estimation without the attribute value independence assumption. In: VLDB'97, Proceedings of 23rd International Conference on Very Large Data Bases, August 25-29, 1997, Athens, Greece, pp. 486–495 (1997)
- Savnik, I., Flach, P.A.: Discovery of multivalued dependencies from relations. Intell. Data Anal. 4(3-4), 195–211 (2000)
- Sismanis, Y., Brown, P., Haas, P.J., Reinwald, B.: GORDIAN: efficient and scalable discovery of composite keys. In: Proceedings of the 32nd International Conference on Very Large Data Bases, Seoul, Korea, September 12-15, 2006, pp. 691–702 (2006)
- 43. Spirtes, P., Glymour, C., Scheines, R.: Causation, Prediction, and Search, 2nd edn. MIT press (2000)
- Studený, M.: Conditional independence relations have no finite complete characterization. pp. 377–396. Kluwer (1992)
- Tschirschnitz, F., Papenbrock, T., Naumann, F.: Detecting inclusion dependencies on very many tables. ACM Trans. Database Syst. 42(3), 18:1–18:29 (2017)
- Wei, Z., Link, S.: Discovery and ranking of embedded uniqueness constraints. PVLDB 12(13), 14 pages (2019)
- Wei, Z., Link, S.: Discovery and ranking of functional dependencies. In: 35th IEEE International Conference on Data Engineering, ICDE 2019, Macao, China, April 8-11, 2019, pp. 1526–1537 (2019)
- Wei, Z., Link, S.: Embedded functional dependencies and data-completeness tailored database design. PVLDB 12(11), 1458–1470 (2019)
- Yannakakis, M.: Node-deletion problems on bipartite graphs. SIAM J. Comput. 10(2), 310–327 (1981). DOI 10.1137/0210022. URL https://doi.org/10.1137/0210022
- Zhang, M., Hadjieleftheriou, M., Ooi, B.C., Procopiuc, C.M., Srivastava, D.: On multi-column foreign key discovery. Proc. VLDB Endow. 3(1-2), 805–814 (2010). DOI 10.14778/1920841.1920944. URL http://dx.doi.org/10.14778/1920841.1920944