

Josef Leutgeb and Anton Rebhan*

Institut für Theoretische Physik, Technische Universität Wien, Wiedner Hauptstrasse 8-10, A-1040 Vienna, Austria E-mail: josef.leutgeb@tuwien.ac.at, anton.rebhan@tuwien.ac.at

Whereas the theoretical results for the dominant contributions to hadronic light-by-light scattering coming from pseudoscalar meson exchange have converged over the past years, the various published estimates of the contribution due to axial vector meson exchange differ wildly. Since holographic AdS/QCD models have proved to provide rather good models of singly and doubly virtual pion transition form factors, which reproduce remarkably well the known low-energy data and also the asymptotic leading-order pQCD behavior, it is of interest to consider their predictions for axial vector transition form factors. Indeed, we find that these reproduce also very well existing data from the L3 experiment for $f_1 \rightarrow \gamma \gamma^*$. Including the full infinite tower of axial vector mesons of the AdS/QCD models we moreover show that the Melnikov-Vainshtein shortdistance constraint can be satisfied, while almost all existing models for hadronic light-by-light scattering fail to incorporate it. The contribution to g - 2, which is dominated by the first few resonances, turns out to be significantly larger than estimated previously.

40th International Conference on High Energy physics - ICHEP2020 July 28 - August 6, 2020 Prague, Czech Republic (virtual meeting)

*Speaker

© Copyright owned by the author(s) under the terms of the Creative Commons Attribution-NonCommercial-NoDerivatives 4.0 International License (CC BY-NC-ND 4.0).

1. Introduction

The long-standing discrepancy between the experimental and the theoretical Standard Model (SM) result for the anomalous magnetic moment of the muon $a_{\mu} \equiv (g_{\mu}-2)/2$ is currently estimated to be at the level of 3.7 standard deviations [1]: $\Delta a_{\mu} := a_{\mu}^{exp} - a_{\mu}^{SM} = 279(76) \times 10^{-11}$. The estimated error of the SM result, which comes almost exclusively from hadronic contributions, is dominated by the error in the hadronic vacuum polarization (HVP) part, 40×10^{-11} according to [1]. While the hadronic light-by-light (HLBL) scattering contribution is about two orders of magnitude smaller, its uncertainties contribute an error that is about half of the HVP one, 19×10^{-11} . There has been quite some progress in determining the leading HLBL contributions due to the exchange of neutral pseudoscalars with a convergence of refined phenomenological models, the dispersive approach, and lattice calculations (cf. the recent review [1]). However, there is still a great uncertainty concerning the size of the contributions of axial vector meson exchanges and the as we shall see related problem of a failure of most phenomenological models to satisfy the known short-distance constraints (SDC) of the HLBL tensor, in particular the one implied by the axial anomaly, which has been derived by Melnikov and Vainshtein [2] and which the latter have estimated to require a substantial increase of previous HLBL results.

In [3], we have recently shown that three of the simplest and most popular holographic QCD (hQCD) models, the two hard-wall models HW1 [5, 6], HW2 [7], and a simple soft-wall model (SW) [8–10], see Fig. 1, reproduce remarkably well the available low-energy data for the single virtual pion

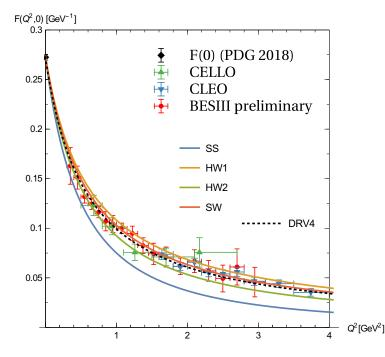


Figure 1: Experimental data for the single-virtual pion TFF compared to the predictions of two hardwall models HW1, HW2, and a simple soft-wall model (SW) [3]. Also included is the prediction of the holographic Sakai-Sugimoto (SS) model, which is a top-down string theoretic construction meant to cover only the low-energy limit of QCD and which misses the short-distance constraints of QCD. The dashed line is a recent fit by Danilkin et al. [4]. (Figure partially taken from Ref. [4].)

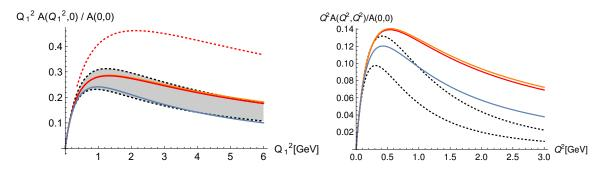


Figure 2: Left: Single-virtual axial vector TFFs from holographic models (SS: blue, HW1: orange, HW2: red, HW2(UV-fit): red dotted) compared with dipole fit of L3 data for $f_1(1285)$ (grey band). The parameters of all models except HW2(UV-fit) are fixed by matching f_{π} and m_{ρ} . (The results for HW1 and HW2 almost coincide here, but A(0,0) differs; see [11].) Right: Double-virtual case with equal virtualities. The black dashed lines correspond to the dipole model used in [12].

transition form factor (TFF) while also reproducing (partially or fully) the short-distance constraints for doubly virtual TFFs due to Brodsky and Lepage (which conventional phenomenological models fail to do, except for the interpolator proposed recently in [4]). In this paper we report the results obtained in [11], where we obtained axial vector TFFs from these hQCD models and evaluated their contribution to a_{μ} .

2. Axial vector TFFs and a_{μ}

In hQCD models, the axial anomaly is included by a five-dimensional Chern-Simons action involving five-dimensional flavor gauge fields whose normalizable modes correspond to the pseudoscalar Goldstone bosons and infinite towers of vector and axial vector fields; photons are included through non-normalizable modes. Pion and axial vector TFFs are therefore unambiguously determined once a hQCD model has been constructed. In hard-wall models where the holographic coordinate z is cut off at z_0 , the axial vector TFF A, corresponding to the (symmetric) function A in [12] has the form [11] (nicely realizing the Lee-Yang theorem by $d\mathcal{J}(0, z)/dz = 0$)

$$A(Q_1^2, Q_2^2) \propto \frac{2}{Q_1^2} \int_0^{z_0} dz \left[\frac{d}{dz} \mathcal{J}(Q_1, z) \right] \mathcal{J}(Q_2, z) \psi^A(z), \tag{1}$$

where \mathcal{J} is the bulk-to-boundary propagator of photons and ψ^A is the holographic wave function of one of the axial vector mesons. In contrast to the usual simple model for the axial vector TFF involving a factorized dipole ansatz [12], the holographic result (1) is asymmetric in the photon virtualities Q_1^2 , Q_2^2 . Its high-energy limit coincides with the asymmetric asymptotic form following from perturbative QCD, which has only most recently been derived in [13].

Experimental data for the singly virtual axial vector $f_1(1285)$ TFF have been obtained by the L3 experiment [14] in the form of a dipole fit, which is represented by the grey band in the left panel of Fig. 2 and compared with the results from the HW1 and HW2 models as well as the top-down SS model. The latter are right on top of the experimental results within errors. As shown in right panel of Fig. 2, for the doubly virtual case (where no experimental data are so far available) the

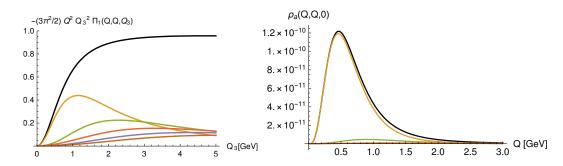


Figure 3: Axial-vector contribution to $Q_3^2 Q^2 \overline{\Pi}_1(Q, Q, Q_3)$ as a function of Q_3 at Q = 50 GeV in the HW2 model and the integrand of a_{μ}^{AV} [11]. The black line corresponds to the infinite sum over the tower of axial vector mesons, and the other lines give the contributions of the 1st to 5th lightest axial vector mesons.

	<i>j</i> = 1	$j \leq 2$	$j \le 3$	$j \le 4$	$j \le 5$	$a_{\mu}^{\rm AV}$
						40.6×10^{-11}
HW2	23.0	26.2	27.4	27.9	28.2	28.7×10^{-11}

Table 1: The contribution of the infinite tower of axial vector mesons to a_{μ}^{AV} in the two hard-wall AdS/QCD models considered in [11].)

holographic prediction deviates substantially from the simple ansatz used in [12]. As a result, the holographic result for the axial-vector $f_1(1285)$ contribution to a_{μ} deviates significantly from [12].

A theoretically even more important aspect of the holographic result for the axial-vector contributions to a_{μ} arises when the whole tower of axial vector mesons present in hQCD models is summed up. In the left panel of Fig. 3 the component of the HLBL tensor involved in the Melnikov-Vainshtein SDC is considered, showing that each individual axial vector mode gives a vanishing contribution at infinite momenta, but the infinite sum does approach a finite value as required by the SDC. However, as shown in the right panel of Fig. 3, the integrand ρ_a of the two-loop integral for a_{μ} receives significant contributions only from the first few axial vector modes. The corresponding numerical results for a_{μ} are given in Table 1.

3. Discussion

In Table 2 the results for a_{μ}^{PS} obtained in [3] and the new results for a_{μ}^{AV} are combined for the two hard-wall models considered by us. The parameters of these models have been fixed to reproduce the right values for the ρ meson mass and the pion decay constant which led to the results shown in Fig. 1. Doing so, the model HW2 cannot be matched to the full value of the various asymptotic constraints, but instead satisfies them at the level of only 62%. Model HW1 contains one more free parameter so that the SDCs can be satisfied fully. However, neither has a running coupling constant. Therefore at large but finite momenta where NLO effects are important, the actual behavior in real QCD may well be in between that of HW1 and HW2, so that the two holographic results may be taken to delimit a plausible range of predictions.¹

¹In Ref. [15] results similar to ours have been obtained by using only the HW2 model, where two sets of parameters have been used that also span the range of 62% and 100% SDC saturation. For the latter the mass of the rho meson can

	HW1 (100% MV-SDC)	HW2 (62% MV-SDC)
$a_{\mu}^{\rm PS}[\pi^0 + \eta + \eta'] \times 10^{11}$	92.2 [61.3+16.7+14.2]	83.7 [59.2+15.9+13.4]
$a_{\mu}^{\rm AV}[L+T]\times 10^{11}$	40.6 [23.2+17.4]	28.7 [16.6+12.0]
$a_{\mu}^{\text{PS+AV}} \times 10^{11}$	133	112

Table 2: Summary of the results of our previous calculation of the pseudoscalar pole contribution of Ref. [3] and the results obtained in [11] for the contribution of axial vector mesons in the models HW1 and HW2.

In the White Paper [1] the contribution from axial vector mesons and the SDC have been estimated as $a_{\mu}^{\text{SDC}} = 15(10) \times 10^{-11}$, $a_{\mu}^{\text{axials}} = 6(6) \times 10^{-11}$, and it was suggested to add their errors linearly. The sum, $21(16) \times 10^{-11}$, may be compared to our combined HW1-HW2 results [11]²

$$a_{\mu}^{\text{AV}}[L+T] = 35(6) [20(3) + 15(3)] \times 10^{-11},$$
 (2)

where the longitudinal (L) part is responsible for the saturation of the Melnikov-Vainshtein SDC. The holographic results thus overlap those of the White Paper [1] within errors, but are significantly³ larger, in particular as concerns the contribution from (transverse) axial vector mesons.⁴ In our opinion, the hQCD models provide a more plausible model for axial vector TFFs than previous phenomenological models, because they reproduce rather well the experimental results at low energies while matching the very nontrivial doubly virtual form [13] of leading-order perturbative QCD at high energies. It would be very interested to have them further tested by experiment.

Acknowledgments

J. L. was supported by the FWF doctoral program Particles & Interactions, project no. W1252.

References

- T. Aoyama et al., *The anomalous magnetic moment of the muon in the Standard Model*, *Phys. Rept.* 887 (2020) 1–166, [arXiv:2006.04822].
- [2] K. Melnikov and A. Vainshtein, Hadronic light-by-light scattering contribution to the muon anomalous magnetic moment revisited, Phys. Rev. D70 (2004) 113006, [hep-ph/0312226].

no longer be fitted, so that neither the pion TFF nor the axial vector TFF is reproduced well (the latter is displayed by the red dotted line in Fig. 2). In fact, both choices yield a result for a_{μ}^{AV} which agrees with our HW2 result.

²In Ref. [11] we have also considered a phenomenological matching of the holographic axial vector TFF to the L3 results resulting in $a_{\mu}^{AV} = 22(5) \times 10^{-11}$ at the expense of the SDC. The latter deficiency should then be compensated by excited pseudoscalar contributions (which are not present in our HW models, because they are chiral), so that a final value close to (2) may result. In fact, in Ref. [16] a model involving an infinite tower of pseudoscalars has been constructed to account for the Melnikov-Vainshtein SDC.

³An increase of $a_{\mu}^{\text{axials+SDC}} \times 10^{11}$ from 21 to 35 would reduce the current discrepancy between theory and experiment from 3.7 to 3.5 σ .

⁴Note, however, that estimates such as the one of Ref. [12] did not remove the longitudinal axial-vector contributions.

- [3] J. Leutgeb, J. Mager, and A. Rebhan, Pseudoscalar transition form factors and the hadronic light-by-light contribution to the anomalous magnetic moment of the muon from holographic QCD, Phys. Rev. D100 (2019) 094038, [arXiv:1906.11795].
- [4] I. Danilkin, C. F. Redmer, and M. Vanderhaeghen, *The hadronic light-by-light contribution to the muon's anomalous magnetic moment*, *Prog. Part. Nucl. Phys.* **107** (2019) 20–68, [arXiv:1901.10346].
- [5] J. Erlich, E. Katz, D. T. Son, and M. A. Stephanov, QCD and a holographic model of hadrons, Phys. Rev. Lett. 95 (2005) 261602, [hep-ph/0501128].
- [6] L. Da Rold and A. Pomarol, *Chiral symmetry breaking from five-dimensional spaces*, *Nucl. Phys.* B721 (2005) 79–97, [hep-ph/0501218].
- [7] J. Hirn and V. Sanz, Interpolating between low and high energy QCD via a 5-D Yang-Mills model, JHEP 12 (2005) 030, [hep-ph/0507049].
- [8] A. Karch, E. Katz, D. T. Son, and M. A. Stephanov, *Linear confinement and AdS/QCD*, *Phys. Rev.* D74 (2006) 015005, [hep-ph/0602229].
- [9] H. R. Grigoryan and A. V. Radyushkin, Anomalous Form Factor of the Neutral Pion in Extended AdS/QCD Model with Chern-Simons Term, Phys. Rev. D77 (2008) 115024, [arXiv:0803.1143].
- [10] L. Cappiello, O. Catà, and G. D'Ambrosio, *The hadronic light by light contribution to the* (g 2)_μ with holographic models of QCD, Phys. Rev. D83 (2011) 093006,
 [arXiv:1009.1161].
- [11] J. Leutgeb and A. Rebhan, Axial vector transition form factors in holographic QCD and their contribution to the anomalous magnetic moment of the muon, Phys. Rev. D 101 (2020) 114015, [arXiv:1912.01596].
- [12] V. Pauk and M. Vanderhaeghen, Single meson contributions to the muon's anomalous magnetic moment, Eur. Phys. J. C74 (2014) 3008, [arXiv:1401.0832].
- [13] M. Hoferichter and P. Stoffer, Asymptotic behavior of meson transition form factors, JHEP 05 (2020) 159, [arXiv:2004.06127].
- [14] L3 Collaboration, P. Achard et al., f₁(1285) formation in two-photon collisions at LEP, Phys. Lett. B526 (2002) 269–277, [hep-ex/0110073].
- [15] L. Cappiello, O. Catà, G. D'Ambrosio, D. Greynat, and A. Iyer, Axial-vector and pseudoscalar mesons in the hadronic light-by-light contribution to the muon (g – 2), Phys. Rev. D 102 (2020) 016009, [arXiv:1912.02779].
- [16] G. Colangelo, F. Hagelstein, M. Hoferichter, L. Laub, and P. Stoffer, *Longitudinal* short-distance constraints for the hadronic light-by-light contribution to $(g 2)_{\mu}$ with large-N_c Regge models, JHEP **03** (2020) 101, [arXiv:1910.13432].