Revealing Efficient Dust-Formation at Low Metallicity in Extragalactic Carbon-Rich Wolf-Rayet Binaries

Ryan M. Lau,¹ Matthew J. Hankins,^{2,3} Mansi M. Kasliwal,³ Howard E. Bond,^{4,5} Kishalay De,³ Jacob E. Jencson,³ Anthony F. J. Moffat,⁶ Nathan Smith,⁷ and Peredur M. Williams⁸

¹Institute of Space & Astronautical Science, Japan Aerospace Exploration Agency, 3-1-1 Yoshinodai, Chuo-ku, Sagamihara, Kanagawa 252-5210, Japan

²Department of Physical Sciences, Arkansas Tech University, 1701 N. Boulder Avenue, Russellville, AR 72801, USA

³Division of Physics, Mathematics, and Astronomy, California Institute of Technology, Pasadena, CA 91125, USA

⁴Department of Astronomy & Astrophysics, Pennsylvania State University, University Park, PA 16802, USA

⁵Space Telescope Science Institute, 3700 San Martin Drive, Baltimore, MD 21218, USA

⁶Département de physique, Université de Montréal, C.P. 6128, succ. centre-ville, Montréal (Qc) H3C 3J7, Canada; Centre de Recherche en Astrophysique du Québec, Canada

⁷ University of Arizona, Steward Observatory, 933 N. Cherry Avenue, Tucson, AZ 85721, USA

⁸Institute for Astronomy, University of Edinburgh, Royal Observatory, Edinburgh EH9 3HJ, UK

(Accepted January 4, 2021)

Submitted to ApJ

ABSTRACT

We present Spitzer/IRAC observations of dust formation from six extragalactic carbon-rich Wolf-Rayet (WC) binary candidates in low-metallicity ($Z \leq 0.65 Z_{\odot}$) environments using multi-epoch midinfrared (IR) imaging data from the SPitzer InfraRed Intensive Transients Survey (SPIRITS). Optical follow-up spectroscopy of SPIRITS 16ln, 19q, 16df, 18hb, and 14apu reveals emission features from C IV λ 5801-12 and/or the CIII-IV λ 4650/He II λ 4686 blend that are consistent with early-type WC stars. We identify SPIRITS 16ln as the variable mid-IR counterpart of the recently discovered colliding-wind WC4+O binary candidate, N604-WRXc, located in the sub-solar metallicity NGC 604 H II region in M33. We interpret the mid-IR variability from SPIRITS 16ln as a dust-formation episode in an eccentric colliding-wind WC binary. SPIRITS 19q, 16df, 14apu, and 18hb exhibit absolute [3.6] magnitudes exceeding one of most IR-luminous dust-forming WC systems known, WR 104 ($M_{[3,6]} \lesssim -12.3$). An analysis of dust formation in the mid-IR outburst from SPIRITS 19q reveals a high dust production rate of $\dot{M}_d \gtrsim 2 \times 10^{-6} \,\mathrm{M}_{\odot} \,\mathrm{yr}^{-1}$, which may therefore exceed that of the most efficient dust-forming WC systems known. We demonstrate that efficient dust-formation is feasible from early-type WC binaries in the theoretical framework of colliding-wind binary dust formation if the systems host an O-type companion with a high mass-loss rate ($\dot{M} \gtrsim 1.6 \times 10^{-6} \text{ M}_{\odot} \text{ yr}^{-1}$). This efficient dust-formation from early-type WC binaries highlights their potential role as significant sources of dust in low-metallicity environments.

Keywords: infrared: ISM — stars: Wolf-Rayet — (stars:) circumstellar matter — (ISM:) dust, extinction

1. INTRODUCTION

A classical Wolf-Rayet (WR) star is thought to be the He-rich descendant of a massive O-type star. WR stars are characterized by fast stellar winds ($\gtrsim 1000 \text{ km s}^{-1}$),

Corresponding author: Ryan Lau ryanlau@ir.isas.jaxa.jp hot temperatures ($T_* \gtrsim 40000$ K), and high luminosities ($L_* \gtrsim 10^5 L_{\odot}$; Crowther 2007). Despite the extreme conditions around WR stars that seem inhospitable for dust, there is a subset of carbon-rich WR (WC) stars that exhibit active dust formation (Allen et al. 1972; Gehrz & Hackwell 1974; Williams et al. 1987). The earliest recorded dust-formation episode around a WC star was based on observations of infrared (IR) variability from the WC7+O5 system WR 140 (as HD 193793;

Williams et al. 1978; Hackwell et al. 1979). Dust formation in WC stars is facilitated by colliding-wind interactions between WC star and an OB-star companion (Usov 1991). Dust formation from WC+OB binaries is therefore regulated by the orbital properties of the binary system. The link between the orbital configuration and dust formation has been directly observed in several WC+OB-star binaries. One of the most iconic WC binary dust-makers is WR 140, which is a highly eccentric system that exhibits a dust-formation episode every 7.9-yr orbital period when the stars are at their closest orbital separation (Williams et al. 1990a; Usov 1991; Williams et al. 2009a). Dust-formation has been observed from WC binaries that exhibit orbital periods ranging from 0.7 to ~ 100 yr (Tuthill et al. 2008; Williams 2019; Han et al. 2020).

Given their capability to output dust at a high rate $(\dot{M}_d \sim 10^{-10} - 10^{-6} \,\mathrm{M_{\odot} \, yr^{-1}}$; Zubko 1998; Lau et al. 2020a) and the short timescales associated with the evolutionary onset of the WR phase (\leq Myr), WC binaries present a potentially significant and early source of dust. Importantly, WC stars with a binary companion should be common based on the results from the recent spectroscopic survey by Dsilva et al. (2020), who predict that the intrinsic multiplicity fraction of the Galactic WC population is at least 70%.

Recently, Lau et al. (2020a) revisited the impact of dust production from WC binaries on the interstellar medium (ISM) of galaxies in different metallicity environments representative of different epochs in cosmic time. They incorporated dust production into Binary Population and Spectral Synthesis (BPASS; Eldridge et al. 2017) models and compared the dust input rates from WC binaries, asymptotic-giant-branch stars (AGBs), red supergiants (RSGs), and core-collapse supernova (SNe) at different metallicities. SNe were shown to be likely net destroyers of dust which reaffirmed results from previous studies (e.g. Temim et al. 2015); however, the efficiency of dust destruction from SN shocks is still disputed (e.g. Martínez-González et al. 2019). Lau et al. (2020a) identified the population of WC binaries as significant sources of dust with total dust production rates comparable to the population of AGB stars in solar and Large Magellanic Cloud (LMC)like (~ 0.5 Z_{\odot}) metallicities with constant star formation histories. However, they acknowledged the dearth of known efficient dust-forming WC binaries in the LMC or sub-solar environments, which precludes the ability to test model predictions at sub-solar metallicities. This issue is exacerbated by the fact that most of the known dust-forming WC binaries are located within the solar circle of our Galaxy (e.g. Rosslowe & Crowther 2015;

Williams 2019) indicating a bias towards studying WC systems at solar or super-solar metallicities.

There is indeed a notable trend in the spectral subtype of WC stars at different metallicities: the cooler, late-type WC stars (WC7-9) are found in high metallicity environments, whereas the hotter, early-type WC stars (WC4-5) are found at lower metallicities (Massey & Johnson 1998; Hadfield & Crowther 2007; Crowther 2007). The early-type WC stars exhibit faster wind velocities ($v_{\infty} \sim 3000 \text{ km s}^{-1}$) and hotter temperatures ($T_* \sim 80000 \text{ K}$) than their late-type counterparts (Sander et al. 2019), which likely impacts the dustformation efficiency from the colliding-wind mechanism (Usov 1991). Notably, only a few of the 84 known dustforming WC systems in the Galaxy host early-type WC stars according to the Galactic Wolf Rayet Calalogue V 1.25 (Rosslowe & Crowther 2015)¹.

Prior to the work presented in this paper, there were only two known dust-forming WC systems beyond our Galaxy. Both of these systems host early-type WC4 stars and are located in the Large Magellanic Cloud (LMC; Bartzakos et al. 2001; Williams et al. 2013; Williams 2019). One of these systems, HD 36402 (= BAT99-38), exhibits correlated mid-IR and X-ray variability, which is a strong indicator of dust-formation via colliding winds (Williams et al. 2013). Spectroscopic observations of HD 36402 indicate that it is a triple system consistent with a WC4(+O?) + O8I spectral type, where the inner binary WC4+O? has a 3.03-day orbital period (Moffat et al. 1990). Multi-epoch mid-IR observations revealed variations in dust-formation from HD 36402 with a 5.1-yr period, which is presumably associated with the outer orbit with the more-distant O8 supergiant (Williams et al. 2013; Williams 2019). The only other extragalactic dust-forming WC system, HD 38030 (= BAT99-84), was recently identified from a mid-IR brightening event in 2018 (Williams 2019). The dearth of information on extragalactic and early-type dust-forming WC binaries motivates our search to discover and characterize more of these systems.

Dust formation from extragalactic WC binaries is difficult to identify due to the limitations on spatial resolution and sensitivity of mid-IR observations. Williams (2019), however, demonstrated the utility of a multiepoch search for mid-IR variability from colliding-wind WC binaries in our Galaxy and the LMC using ~ 5 years of archival data from the Near-Earth Object Wide-field Infrared Survey Explorer Reactivation (NEOWISE-R; Mainzer et al. 2014) mission. We are able to drastically

¹ http://pacrowther.staff.shef.ac.uk/WRcat/




Figure 1. (*Left*) False color 3.6 (blue), 4.5 (green), and 8.0 (red) μ m *Spitzer*/IRAC images of dust-forming WC candidate spiral galaxy hosts M33, NGC 2403, M101, and NGC 6946. (*Right*) $25 \times 25''$ *Spitzer*/IRAC Channel 1 (3.6 μ m) image cutout pairs of candidates SPIRITS 16ln, 19q, 16df, 14apu, and 18hb at observed IR peak and with reference image subtraction. The cutout pairs are overlaid with a 2".4-radius circle centered on the coordinates of the reference-subtracted candidate point-spread function.

expand the search for dust formation from extragalactic WC binaries by utilizing the higher spatial resolution, deeper sensitivity, and 16-yr lifetime of the *Spitzer Space Telescope*.

In this paper, we present mid-IR light curves of six extragalactic dust-forming WC candidates identified from *Spitzer*/IRAC 3.6 and 4.5 μ m imaging observations in the SPitzer InfraRed Intensive Transients Survey (SPIR-ITS; Kasliwal et al. 2017; Karambelkar et al. 2019). One of these candidates includes the recently discovered WC+O colliding-wind binary candidate in M33, N604-WRXc (Garofali et al. 2019). For five of the six candidates, we present follow-up optical spectroscopy that reveals emission features consistent with early-type WC stars. We perform a mid-IR color-magnitude diagram (CMD) analysis to determine if the colors exhibited by the candidates are consistent with dust formation and also compare them to other dust-forming and non dust-forming WC stars. Lastly, we derive the dustformation properties for the brightest mid-IR source in our sample, SPIRITS 19q, and discuss the implications and feasibility of dust formation in early-type WC binaries based on the theoretical framework of colliding-wind dust-formation presented by Usov (1991).

2. OBSERVATIONS

2.1. Mid-IR Photometry from SPIRITS: the SPitzer InfraRed Intensive Transients Survey

Mid-IR variability from extragalactic dust-forming WC candidates was identified from the imaging data taken in the SPIRITS survey (Kasliwal et al. 2017). SPIRITS was a systematic, targeted survey of 194 nearby galaxies within 20 Mpc using Channels 1 (3.6 μ m) and 2 (4.5 μ m) of the InfraRed Array Camera (IRAC, Fazio et al. 2004) on the Spitzer Space Telescope (Werner et al. 2004; Gehrz et al. 2007) during its Warm Mission. SPIRITS ran from 2014 until the decommissioning of Spitzer in Jan 2020. Observations in




Figure 2. (*Left*) Spitzer/IRAC Ch1 and (*Center*) reference-subtracted images of SPIRITS 14bqe at IR peak. (*Right*) WIRC K_s-band, image of SPIRITS 14bqe in IC 1613. The images cover the same 25×25 " field of view and are overlaid with two circles centered on SPIRITS 14bqe corresponding to the 2σ (0."6) positional uncertainty (dashed) and the 2."4-radius aperture used for photometry (solid). The "+" corresponds to the position of the near-IR south-east neighbor of SPIRITS 14bqe. North is up and east is to the left in all images.

SPIRITS were performed with cadence baselines ranging from 1 week to 6 months and achieved a 5σ depth of 20 mag at 3.6 μ m and 19.1 mag at 4.5 μ m in the Vega system. All magnitudes provided in this work are given in the Vega units.

The six dust-forming WC candidates SPIRITS 14apu, 14bqe, 16df, 16ln, 18hb, and 19q were identified from their eruptive or irregular variability and possible associations with H II regions. These candidates have also been vetted through the SPIRITS image subtraction pipeline (See Kasliwal et al. 2017), which also included archival *Spitzer* Post Basic Calibrated (PBCD) imaging data from the *Spitzer Heritage Archive*². The coordinates and host galaxies of the six SPIRITS sources are summarized in Tab. 1.

Spitzer/IRAC $25'' \times 25''$ image cutouts and the locations of SPIRITS 16ln, 16df, 19q, 14apu, and 18hb within their host galaxies are shown in Fig. 1. The Spitzer/IRAC cutouts for SPIRITS 14bqe are shown in Fig. 2. SPIRITS 16ln is located in the H II region NGC 604 on the outskirts of M33. SPIRITS 16df and SPIR-ITS 19q are both located in bright, dusty H II regions in NGC 2403. SPIRITS 14apu and SPIRITS 18hb are located within the dusty spiral arms in the outer regions of M101 and NGC 6946, respectively. Unlike the other five candidates with spiral host galaxies, SPIRITS 14bqe is located in the nearby irregular dwarf galaxy IC 1613.

Photometry was obtained using an aperture with a 4.0 PBCD mosaic pixel (2".4) radius centered on the coordinates of the sources (Fig. 1 & 2). For SPIRITS 14bqe, 16df, 19q, 14apu, and 18hb a sky background annulus extending from 4.0 to 12.0 mosaic pixels $(2''_4 - 7''_2)$ was used to subtract the diffuse galaxy background emission. Given the bright emission and crowded region around SPIRITS 16ln, a 24.0 to 40.0 mosaic pixel (40".0 - 66".7) sky annulus was used to subtract the background emission. The Ch1 and Ch2 aperture correction factors for SPIRITS 16ln photometry were 1.208 and 1.220, respectively. For the other five candidates with the 4.0 to 12.0 mosaic pixel background sky annuli, aperture correction factors of 1.215 and 1.233 were adopted for the Ch1 and Ch2 photometry, respectively. These aperture correction factors are consistent with the values provided in the *Spitzer*/IRAC manual for the adopted aperture radii and background annuli. Spitzer/IRAC Ch1 and Ch2 photometry and observation dates of all six dustforming WC candidates are provided in Tab. 2.

2.2. Optical Follow-up Spectroscopy 2.2.1. Keck I/LRIS

Optical follow-up spectroscopy of SPIRITS 19q, 16df, and 14apu were obtained using the Low Resolution Imaging Spectrometer (LRIS; Goodrich & Cohen 2003) on the Keck I telescope. LRIS observations of SPIR-ITS 19q were conducted on 2019 Apr 3, and the observations of SPIRITS 16df and 14apu were both taken on 2020 Mar 23. All three observations used the D560 dichroic with the standard 1".0 × 175" longslit slitmask and the 400/3400 grism on the blue side and the 400/8500 grating on the red side. The resulting spectral resolving power on the blue ($\lambda = 3500 - 6000$ Å) and red

² https://sha.ipac.caltech.edu/applications/Spitzer/SHA/

 Table 1. SPIRITS Dust-Forming WC Candidates

SPIRITS ID	J2000 Coordinates	Galaxy	Distance (μ)	Distance Ref.	Follow-up Obs.
14bqe	01:05:01.95 + 02:08:51.3	IC 1613	724 kpc (24.30)	Ha17	WIRC (Imaging)
16ln	01:34:32.61 + 30:47:04.3	Messier 33	840 kpc (24.63)	Gi13	LRS2
19q	07:37:18.21 + 65:33:49.0	NGC 2403	3.2 Mpc (27.51)	Ra11	LRIS, NIRES, LRS2
16df	07:36:58.08 + 65:37:23.9	NGC 2403	3.2 Mpc (27.51)	Ra11	LRIS
14apu	14:03:31.77 + 54:22:25.1	$Messier \ 101$	6.4 Mpc (29.04)	Sh11	LRIS
$18 \mathrm{hb}$	$20{:}35{:}07.68 + 60{:}11{:}16.2$	NGC 6946	7.72 Mpc (29.44)	An18	LRS2

NOTE—Coordinates, galaxy hosts, galaxy host distances, and follow-up observations conducted of the six SPIRITS dust-forming WC candidates. Abbreviations correspond to the following references: Ha17 - Hatt et al. (2017), Gi13 - Gieren et al. (2013), Ra11 - Radburn-Smith et al. (2011), Sh11 - Shappee & Stanek (2011), An18 - Anand et al. (2018).

 $(\lambda = 5500 - 10300 \text{ Å})$ sides were $R \sim 600$ and $R \sim 1000$, respectively.

The total exposure times averaged between the red and blue sides for SPIRITS 19q, 16df, and 14apu were 580 s, 750 s, and 300 s respectively. Data were reduced using the fully automated Keck/LRIS reduction software reduction package "LPipe" (Perley 2019). The flux calibration for SPIRITS 19q was performed using the standard star G191-B2B, and the flux calibrations for SPIRITS 16df and SPIRITS 14apu were performed using Feige34. The reduced and flux-calibrated LRIS spectra of SPIRITS 199, 16df, and 14apu are shown in Fig. 3. The spectra reveal broad features corresponding to the C IV λ 5801-12 and/or the C III λ 4650/C IV $\lambda 4658/\text{He\,II} \lambda 4686$ blend as well as a series of narrow emission lines likely originating from underlying/nearby HII regions. Hereafter, we refer to the combined CIII $\lambda 4650/C$ IV $\lambda 4658$ components as C III-IV $\lambda 4650$.

2.2.2. Hobby-Eberly Telescope/LRS2

Optical follow-up spectroscopy was also conducted with the Low-Resolution Spectrograph 2 (LRS2; Chonis et al. 2016), an integral field spectrograph with a field of view of $6'' \times 12''$ on the 10-m Hobby-Eberly Telescope (HET). Observations of SPIRITS 16ln, 18hb and 19q were obtained with the blue spectrograph of LRS2, LRS2-B, which covers 3700 - 4700 Å ($R \approx 1900$) and 4600 - 7000 Å ($R \approx 1100$) in its "UV Arm" and "Orange Arm," respectively. The observations centered on SPIRITS 16ln, 18hb and 19q were taken on 2019 Sept 8, 2019 Aug 20, and 2019 Oct 29, respectively. The total exposure times for SPIRITS 16ln, 18hb and 19q were 750 s, 3×1400 s, and 2×750 s, respectively.

The spectra from the UV and Orange channels were reduced separately using the LRS2 pipeline "Panacea³." Since observations were obtained in non-photometric conditions, the analysis of the LRS2 spectra of SPIR-ITS 16ln, 18hb, and 19g focuses on the relative flux rather than the absolute flux. The spectra were normalized to the peak emission of the C III-IV $\lambda 4650/\text{He II}$ λ 4686 emission complex in the Orange channel. Due to normalization offsets between the UV and Orange channels, the UV channel emission is offset to match the slope of the continuum emission in the Orange channel. The reduced and normalized LRS2 spectra of SPIR-ITS 16ln, 18hb, and 19q are shown in Fig. 4. Similar to the Keck I/LRIS spectra, the LRS2 spectra show broad features corresponding to the C IV λ 5801-12 and/or the CIII-IV $\lambda 4650/\text{He}$ II $\lambda 4686$ blend as well as a series of narrow emission lines that likely originate from underlying/nearby HII regions.

2.3. Near-IR Spectroscopy with Keck II/NIRES

We obtained a near-IR spectrum of SPIRITS 19q with the Near-Infrared Echellette Spectrometer⁴ (NIRES) on the Keck II Telescope on 2019 March 13. NIRES uses a 0".55 slit and provides wavelength coverage from 9500 to 24600 Å across five spectral orders with a mean spectral resolving power of R = 2700. During the observations, we obtained eight individual 300 s exposures for a total integration time of 2400 s. The target was nodded along the slit between exposures in a standard ABBA pattern to allow for accurate subtraction of the sky background. Observations of the A0V telluric standard star HIP 32549 near the target position were also taken immediately preceding the science target observation for

³ https://github.com/grzeimann/Panacea

⁴ https://www2.keck.hawaii.edu/inst/nires/

Table 2. Spitzer/IRAC Photometry of SPIRITS Dust-Forming WC Candidates

MJD	$F_{3.6} (mJy)$	$F_{4.5}$ (mJy)	[3.6]	[4.5]	[3.6] - $[4.5]$	$M_{[3.6]}$	$M_{[4.5]}$	PI (Prog ID)
SPIRITS16ln								
53001.39	0.632 ± 0.030	0.600 ± 0.026	14.12 ± 0.05	13.69 ± 0.05	0.43 ± 0.07	-10.50	-10.93	Houck (63)
53013.72	0.615 ± 0.029	0.593 ± 0.026	14.15 ± 0.05	13.70 ± 0.05	0.45 ± 0.07	-10.47	-10.92	Gehrz (5)
53208.96	0.646 ± 0.030	0.624 ± 0.026	14.10 ± 0.05	13.65 ± 0.05	0.45 ± 0.07	-10.52	-10.97	Gehrz (5)
53233.18	0.646 ± 0.030	0.603 ± 0.026	14.10 ± 0.05	13.69 ± 0.05	0.41 ± 0.07	-10.52	-10.93	Gehrz (5)
53391.68	0.618 ± 0.029	0.597 ± 0.026	14.14 ± 0.05	13.70 ± 0.05	0.45 ± 0.07	-10.48	-10.92	Gehrz (5)
53607.18	0.645 ± 0.030	0.595 ± 0.026	14.10 ± 0.05	13.70 ± 0.05	0.40 ± 0.07	-10.52	-10.92	Gehrz (5)
53770.66	0.621 ± 0.030	0.573 ± 0.026	14.14 ± 0.05	13.74 ± 0.05	0.40 ± 0.07	-10.48	-10.88	Gehrz (5)
57111.70	0.973 ± 0.029	0.979 ± 0.026	13.65 ± 0.03	13.16 ± 0.03	0.49 ± 0.04	-10.97	-11.46	Kasliwal (11063)
57118.84	0.969 ± 0.029	0.971 ± 0.025	13.66 ± 0.03	13.17 ± 0.03	0.49 ± 0.04	-10.96	-11.45	Kasliwal (11063)
57139.32	0.952 ± 0.028	0.942 ± 0.025	13.68 ± 0.03	13.20 ± 0.03	0.47 ± 0.04	-10.94	-11.42	Kasliwal (11063)
57314.62	0.798 ± 0.029	0.777 ± 0.025	13.87 ± 0.04	13.41 ± 0.04	0.46 ± 0.05	-10.75	-11.21	Kasliwal (11063)
57322.09	0.809 ± 0.029	0.780 ± 0.025	13.85 ± 0.04	13.41 ± 0.04	0.45 ± 0.05	-10.77	-11.21	Kasliwal (11063)
57336.48	0.780 ± 0.029	0.770 ± 0.025	13.89 ± 0.04	13.42 ± 0.04	0.47 ± 0.05	-10.73	-11.20	Kasliwal (11063)
57491.30	0.711 ± 0.029	0.682 ± 0.026	13.99 ± 0.04	13.55 ± 0.04	0.44 ± 0.06	-10.63	-11.07	Kasliwal (11063)
SPIRITS19q								
53285.07	0.353 ± 0.009	0.324 ± 0.008	14.75 ± 0.03	14.36 ± 0.03	0.39 ± 0.04	-12.76	-13.15	Van Dyk (226)

NOTE—Spitzer/IRAC 3.6 and 4.5 μ m photometry (in Jy and magnitudes), [3.6] – [4.5] color, and absolute magnitudes with 1σ uncertainties of the six dust-forming WC candidates SPIRITS 16ln, 19q, 16df, 14apu, 18hb, and 14bqe. The PI names and program ID numbers of the Spitzer/IRAC programs associated with the observations are also provided. All magnitudes are given in the Vega system. A full version of this table is shown in Tab. 5.

flux calibration and correction of the strong near-IR telluric absorption features. The data were reduced, including flat-fielding, wavelength calibration, background subtraction, and 1D spectral extractions steps, using a version of the IDL-based data reduction package Spextool developed by Cushing et al. (2004), updated by M. Cushing specifically for NIRES. Telluric corrections and flux calibrations were performed with the standard-star observations using the method developed by Vacca et al. (2003) implemented with the IDL tools XTELLCOR or XTELLCOR_GENERAL developed by Cushing et al. (2004) as part of Spextool. The reduced spectrum normalized to the J-band (1.1 - 1.3 μ m) continuum flux is shown in Fig. 5 with zoomed panels on the broadened 10830-Å He I line and molecular CO bands in absorption.

2.4. Near-IR Imaging with P200/WIRC

Near-IR imaging of SPIRITS 14bqe in IC 1613 were taken as part of the ground-based near-IR follow-up campaign for SPIRITS using the Wide Field Infrared Camera (WIRC; Wilson et al. 2003) on the 200-inch telescope at Palomar Observatory (P200). Images of IC 1613 were obtained in the J- and Ks-band filters on WIRC on 2016 Oct 11. The data were sky subtracted and then calibrated using 2MASS stars in the field of view. The measured J and Ks magnitude (in Vega) of SPIRITS 14bqe was $J = 18.94 \pm 0.04$ and $K_s = 17.90 \pm 0.06$. The Ks-band image of SPIR-ITS 14bqe is shown in Fig. 2 overlaid with its 2σ (0'.6) positional uncertainty and the 2'.4 aperture used for the *Spitzer*/IRAC photometry.

3. RESULTS AND ANALYSIS

3.1. Identifying Dust-Formation from Spitzer/IRAC Mid-IR Colors

Mid-IR photometry is valuable for distinguishing hot dust ($T_{\rm d} \sim 800 \text{ K}$) from the free-free emission by the ionized stellar winds of WC stars (Williams 2019). Here, we demonstrate how the *Spitzer*/IRAC Ch1 and Ch2 color can be used to identify an IR excess around WC stars consistent with thermal emission from circumstellar dust.

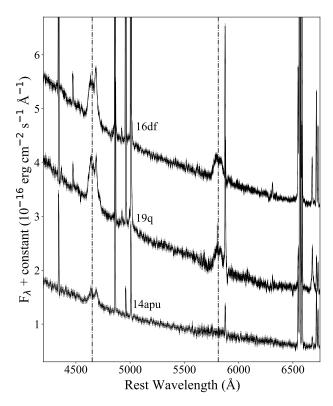


Figure 3. Reduced and flux calibrated Keck I/LRIS spectra of SPIRITS 16df, 19q, and 14apu overlaid with dashed lines corresponding to the wavelengths of C IV λ 5801-12 and the C III-IV λ 4650/He II λ 4686 blend. Narrow emission features are likely associated with the underlying or nearby H II regions. The spectrum of SPIRITS 16df is shown with a continuum offset of 2×10^{-16} erg cm⁻¹ s⁻¹ Å⁻¹.

The *Spitzer* Ch1 and Ch2 color ([3.6] – [4.5]) corresponding to measured Ch1 and Ch2 fluxes of $F_{\nu,Ch1}$ and $F_{\nu,Ch2}$ can be expressed as

$$[3.6] - [4.5] = 2.5 \operatorname{Log}\left(\frac{F_{\nu, Ch2}}{F_{\nu, Ch1}}\right) + 2.5 \operatorname{Log}\left(\frac{F_{\nu0, Ch1}}{F_{\nu0, Ch2}}\right),$$
(1)

where $F_{\nu 0,Ch1}$ and $F_{\nu 0,Ch2}$ are the zero magnitude fluxes at Ch1 and Ch2, respectively⁵. Free-free emission from ionized dense winds dominates the IR emission from dust-free WC stars and can be approximated as a powerlaw: $F_{\nu}^{ff} \propto \nu^{0.96}$ (Morris et al. 1993). Based on this free-free emission power-law, the *Spitzer* [3.6] – [4.5] color from a dust-free WC star wind can be approximated as

$$([3.6] - [4.5])_{ff} \approx 0.24. \tag{2}$$

This is consistent with the observed mid-IR colors of dust-free WC stars in the LMC (Bonanos et al. 2009; Williams 2019).

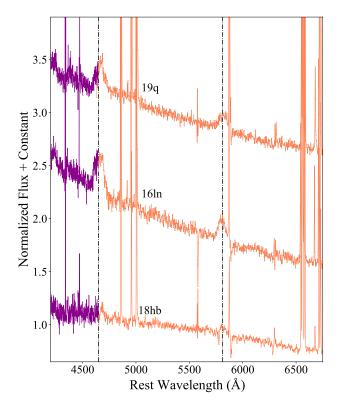


Figure 4. Reduced HET/LRS2 spectra of SPIRITS 19q, 16ln, and 18hb showing the flux normalized to the peak emission of the CIII-IV λ 4650/He II λ 4686 blend and offset for clarity. The overlaid with dashed lines corresponding to the wavelengths of CIV λ 5801-12 and the CIII-IV λ 4650/He II λ 4686 blend. Narrow emission features are likely associated with the underlying or nearby H II regions.

Optically thin, mid-IR thermal dust emission at a temperature $T_{\rm d}$ can be expressed as a modified blackbody with a power-law: $F_{\nu}^{\rm d} \propto B_{\nu}(T_d) \nu^{\beta}$, where β is the power-law emissivity index and B_{ν} is the Planck function. Since the circumstellar dust around WC stars is believed to be carbon-rich (Cherchneff et al. 2000), an emissivity index consistent with amorphous carbon dust is adopted: $\beta = 1.2$ (Zubko et al. 1996). Note that dust-forming WC stars do not exhibit prominent mid-IR CO emission (van der Hucht et al. 1996) and thus do not expect any contamination from these features in the observed [4.5] photometry. From Eq. 1, the predicted *Spitzer* [3.6] – [4.5] for thermal dust emission at a temperature $T_{\rm d} \leq 800$ K can be approximated as

$$([3.6] - [4.5])_{\rm d} \gtrsim 0.57,$$
 (3)

which is redder than the dust-free WC stars dominated by free-free emission. We therefore use Eq. 3 as a criterion for identifying thermal emission from circumstellar dust.

 $^{^{5}}$ F_{\nu0.Ch1} = 280.9 Jy and F_{\nu0.Ch1} = 179.7 Jy

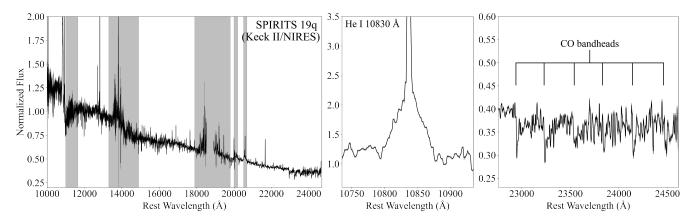


Figure 5. Reduced Keck II/NIRES spectrum of SPIRITS 19q normalized to the J-band continuum emission and overlaid with telluric absorption bands (in gray). Zoomed panels of the normalized spectrum on the 10830-Å HeI feature and CO bandheads are shown to the right.

Due to the spatial resolution of *Spitzer*/IRAC (FWHM ~ 1.77) and the location of the dust-forming WC candidates in crowded and/or dusty regions, the mid-IR photometry is likely contaminated by emission from nearby stars or nebulosity. The absolute mid-IR magnitudes from the aperture photometry of the WC candidates (Tab. 5) indeed exceed the absolute magnitudes of individual WC stars in the Large Magellanic Cloud measured by *Spitzer*/IRAC in the Surveying the Agents of the Galaxy's Evolution (SAGE) program (Meixner et al. 2006; Bonanos et al. 2009). In order to remove the contaminating emission from the WC candidates with excessive mid-IR brightness, we utilize the multi-epoch Spitzer coverage to characterize and subtract the "quiescent", non-variable emission. Table 3 provides the nearby H II or star-forming regions and summarizes the properties of the dust-forming WC candidates.

3.2. Episodic Dust-Formation from the WC Binary SPIRITS16ln/N604-WRXc in M33

SPIRITS 16ln is located in the massive HII region NGC 604 within the nearby galaxy M33 at a distance of 840 kpc ($\mu = 24.63$; Gieren et al. 2013). NGC 604 exhibits a sub-solar metallicity $Z = 0.65 Z_{\odot}$ (Vilchez et al. 1988; Magrini et al. 2007; Garofali et al. 2019) comparable to that of the LMC. The Spitzer-derived position of SPIRITS 16ln is consistent within 0".13 of the WC4+O candidate colliding-wind binary system N604-WRXc (Garofali et al. 2019). The early-type WC emission features shown in the HET/LRS2 spectra of SPIRITS 16ln (Fig. 4) are notably consistent with the spectra of N604-WRXc presented by (Garofali et al. 2019). In Fig. 6, we show the 1σ positional error circle of SPIRITS 16ln after an astrometric alignment between the *Spitzer* image and the *Hubble Space Telescope* (HST) ACS/WFC image of N604-WRXc taken with the

F814W filter on 2017 Aug 4 (Garofali et al. 2019). The position of SPIRITS 16ln is indeed consistent with N604-WRXc, and we therefore claim that SPIRITS 16ln is associated with N604-WRXc.

SPIRITS 16ln was observed by *Spitzer* in quiescence between 2003 Dec 28 - 2006 Feb 4 (MJD 53001 - 53770). Between 2015 Mar 30 - 2016 Apr 13 (MJD 57111 -57491), SPIRITS 16ln was observed to be fading from a mid-IR outburst that should have occurred between 2006 Feb and 2015 Mar. Figure 7 shows the mid-IR light curve of SPIRITS 16ln overplotted with the unabsorbed X-ray fluxes of N604-WRXc reported by Garofali et al. (2019). During quiescence the median 3.6 and 4.5 μ m emission was F_{3.6} = 0.632 ± 0.030 mJy $(M_{[3.6]} = -10.50 \pm 0.05)$ and $F_{4.5} = 0.597 \pm 0.026$ mJy $(M_{[4.5]} = -10.92 \pm 0.05)$, respectively. Unfortunately, the X-ray flux peak from N604-WRXc was observed in 2006 Jun 9, \sim 4 months after the final *Spitzer* observation of SPIRITS 16ln in guiescence. It is therefore unclear if the mid-IR and X-ray emission peaks are correlated.

The peak mid-IR emission from SPIRITS 16ln was observed on 2015 Mar 30 (MJD 57111), where the measured fluxes were $F_{3.6} = 0.973 \pm 0.029$ mJy ($M_{[3.6]} =$ -10.97 ± 0.03) and $F_{4.5} = 0.979 \pm 0.026$ mJy ($M_{[4.5]} =$ -11.46 ± 0.03). Given the rapid fading following the peaks in both the mid-IR and X-ray emission from SPIRITS 16ln/N604-WRXc, it is difficult to constrain a possible recurrence period of the outbursts. However, a lower limit of $\gtrsim 2.2$ yr can be estimated from the timespan of the *Spitzer* observations where SPIRITS 16ln was in quiescence. Semi-contemporaneous mid-IR and X-ray flux peaks are associated with periastron passage in dust-forming colliding-wind binaries (e.g. Williams et al. 1990a). Under the assumption that the mid-IR and X-ray peaks are indeed correlated, the upper limit of the outburst period is ≤ 8.8 yr (Fig. 7).

The Spitzer/IRAC [3.6] – [4.5] color and absolute [3.6] magnitude of SPIRITS 16ln during quiescence and at its emission peak is shown in the mid-IR CMD in Fig. 8. Since the quiescent emission contributes a significant fraction of the observed mid-IR flux at the outburst peak, Fig. 8 also shows the color and magnitude at the outburst peak where the median emission from the quiescent phase has been subtracted. The subtracted absolute [3.6] magnitude at peak emission is $M_{[3.6]} = -9.8$ and the mid-IR color is $[3.6] - [4.5] \sim 0.6$, which is consistent with hot dust emission (Eq. 3). The red-ward shift in the mid-IR colors during outburst is also indicative of dust formation. The subtracted [3.6] - [4.5] color and absolute [3.6] magnitude exhibited by SPIRITS 16ln during its observed peak is also consistent with the variable dust-forming WC4 system HD 36402 around its mid-IR peak (Bonanos et al. 2009; Williams et al. 2013).

Based on our analysis and the previously reported X-ray variability (Garofali et al. 2019), we claim that SPIRITS 16ln/N604-WRXc is an episodic dust-forming colliding-wind binary hosting a WC4 star. We attribute the rapid decrease in the mid-IR emission during outburst to the fading and cooling of dust as it disperses after a brief formation period during periastron passage in a highly eccentric binary orbit. This process is demonstrated in several Galactic dust-forming colliding-wind systems such as WR 19 and WR 140 (Williams et al. 2009a,b). The interpretation of a binary with a high orbital eccentricity in SPIRITS 16ln is also supported by the X-ray variability reported by Garofali et al. (2019) since the X-ray luminosity in colliding-wind binaries is highly dependent on orbital separation (e.g. Stevens et al. 1992). SPIRITS 16ln/N604-WRXc is therefore the first extragalactic dust-forming colliding-wind WC binary identified beyond the LMC.

3.3. Candidate Dust-Forming WC Stars in NGC 2403: SPIRITS 19q & SPIRITS 16df

3.3.1. Host HII Region Environments

SPIRITS 19q and 16df are located in dusty and bright H II regions within the spiral galaxy NGC 2403 at a distance of 3.2 Mpc ($\mu = 27.51$; Radburn-Smith et al. 2011). Their locations within NGC 2403 are shown in Fig. 1 and their *Spitzer* mid-IR light curves are presented in Fig. 7. SPIRITS 19q and 16df are coincident with the VS 51 and VS 41 H II regions (Véron & Sauvayre 1965), respectively. VS 51 is located at a deprojected distance of 3.5 kpc from the nuclear core of NGC 2403 and VS 41 is located slightly closer to the

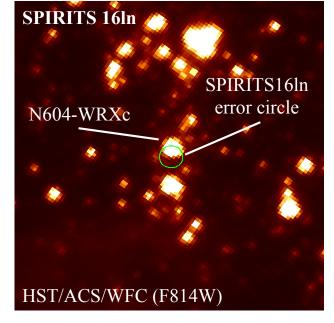


Figure 6. HST/ACS/WFC F814W image of SPIR-ITS 16ln/N604-WRXc taken on 2017 Aug 4 (Garofali et al. 2019) overlaid with the 1σ (0".165) positional error circle of SPIRITS 16ln. The length and width of the image cutout is $2".4 \times 2".4$. North is up and east is to the left.

core at a de-projected distance of 2.6 kpc (Garnett et al. 1997).

VS 51 and VS 41 exhibit oxygen abundances of 12 + $\log(O/H)_{VS51} = 8.43 \pm 0.13$ and $12 + \log(O/H)_{VS41} =$ 8.49 ± 0.04^6 (Moustakas et al. 2010), both of which are less than the solar oxygen abundance of $12 + \log(O/H)_{\odot}$ $= 8.69 \pm 0.05$ (Asplund et al. 2009). This implies that VS 51 and VS 41 host sub-solar metallicity environments where $Z_{VS51} \sim 0.6 \ Z_{\odot}$ and $Z_{VS41} \sim 0.5 \ Z_{\odot}$, which are similar to the LMC and NGC 604. Both regions also exhibit high 0.5 - 2.0 keV X-ray luminosities of $L_X >$ $10^{35} \text{ erg s}^{-1}$ that are most likely powered by supernovae and/or stellar winds from massive stars (Yukita et al. 2010). Optical spectroscopy of VS 41 (as NGC 2403-V) obtained by Drissen et al. (1999) reveal WR features consistent with emission from the C IV λ 5801-12 and the CIII-IV $\lambda 4650/\text{HeII} \lambda 4686$ blend. Drissen et al. (1999) notably identify six WR stars in VS 41, four of which are confined to the $\sim 1.5^{\circ}$ around the bright central core of the H_{II} region that also contains a compact star cluster.

3.3.2. SPIRITS 19q

 6 These are the oxygen abundances derived by Moustakas et al. (2010) from the Pilyugin & Thuan (2005) calibration, which is applicable to high excitation star-forming regions such as VS 51 and VS 41.

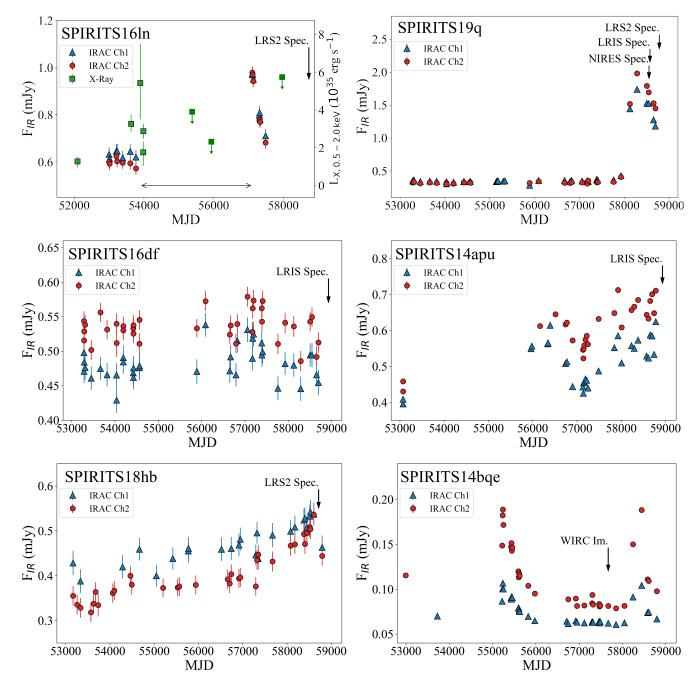


Figure 7. Spitzer/IRAC light curves at Channel 1 (3.6 μ m) and 2 (4.5 μ m) of the six dust-forming WC candidates identified in SPIRITS. The Spitzer light curve of SPIRITS 16ln/N604-WRXc is overlaid with the unabsorbed X-ray luminosity (0.5 - 2.0 keV) measurements and upper limits from Chandra and XMM-Newton of N604-WRXc by Garofali et al. (2019); the horizontal double-sided arrow corresponds to the length of time (~ 8.8 yr) between the X-ray and mid-IR emission peaks. Dates of follow-up observations with LRIS, LRS2, and/or WIRC are indicated on the light curves.

Rising mid-IR emission from SPIRITS 19q was captured by *Spitzer* on 2017 Jun 26 (MJD 57930) which peaked almost exactly a year later on 2018 Jun 20 (MJD 58289) where it exhibited absolute mid-IR magnitudes of $M_{[3.6]} = -14.49 \pm 0.01$ and $M_{[4.5]} = -15.12 \pm 0.01$ (Fig. 7, Tab. 5). The final *Spitzer* observations of SPIR-ITS 19q were obtained on 2019 Aug 2 (MJD 58697) and show that its mid-IR emission has faded at a rate of $\sim 0.4 \text{ mag yr}^{-1}$ at 3.6 μm and $\sim 0.3 \text{ mag yr}^{-1}$ at 4.5 μm after the peak.

SPIRITS 19q was in a quiescent phase for at least ~ 12 years between 2004 Oct 7 - 2017 Jan 10 (MJD 53285 - 57764) before the 2018 outburst. During quiescence, the median mid-IR emission from SPIRITS 19q was $F_{3.6}=$

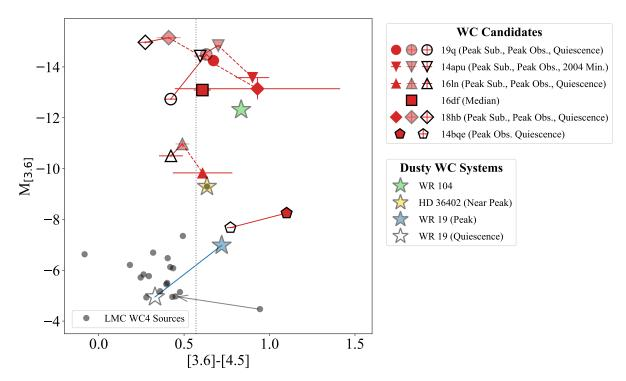


Figure 8. Mid-IR color-magnitude diagram of the six dust-forming WC candidates, LMC WC4 sources (Bonanos et al. 2009), and three known dusty WC systems: WR 104, HD 36402 near its IR peak, and WR 19 at its IR peak. Sources to the right of the vertical dotted line exhibit colors consistent with thermal dust emission at a temperature $T_d \leq 800$ K ([3.6] – [4.5] ≥ 0.57 , Eq. 1). Unfilled markers correspond to source colors and magnitudes at quiescence or IR minimum. For SPIRITS 19q, 14apu, 16ln, 18hb, 14bqe and WR 19, the filled markers with borders correspond to observed magnitudes and colors at their IR peaks, whereas border-less markers indicate where the quiescent and/or underlying background emission has been subtracted. The values of [3.6] – [4.5] and M_[3.6] for WR 104 were derived from IR spectroscopy taken by the Short Wavelength Spectrometer (SWS) on the Infrared Space Observatory (ISO) (van der Hucht et al. 1996). IR peak and quiescent mid-IR colors and absolute magnitudes of WR 19 were obtained from L'- and M-band images taken by the IRAC1 camera on the ESO 2.2m telescope in 1998 March (Veen et al. 1998) and from NEOWISE-R W1 and W2 photometry (Williams 2019), respectively. Distances toward WR 19 and WR 104 were adopted from Rate & Crowther (2020). The revised *Spitzer* [3.6] – [4.5] and M_[3.6] of the apparent red LMC WC4 outlier, HD 32125, is indicated by the arrow (See Sec. 3.5).

 0.345 ± 0.009 mJy and $F_{4.5} = 0.326\pm0.008$ mJy (M_[3.6] = -12.73 ± 0.03 and M_[4.5] = -13.16 ± 0.03). The bright mid-IR absolute magnitudes during quiescence (M_[3.6] < -12.5 and M_[4.5] = -13.0) suggest that SPIRITS 19q is located within an H II region or star cluster (e.g. Lau et al. 2019), which is also supported by *Spitzer* imaging observations that reveal slightly extended emission from 19q (Fig. 1).

Figure 8 shows the absolute [3.6] magnitude and [3.6] - [4.5] color of SPIRITS 19q during quiescence and at its mid-IR peak with and without the quiescent emission subtracted. SPIRITS 19q demonstrates a clear redward shift in its [3.6] - [4.5] color from quiescence to its outburst phase, which suggests dust formation is associated with the outburst. The quiescence-subtracted mid-IR color at its emission peak is $[3.6] - [4.5] = 0.67 \pm 0.01$, consistent with thermal dust emission as well as the mid-IR colors exhibited by SPIRITS 16ln during its outburst and HD 36402. Figure 8 also shows the observed mid-IR

color and magnitude of WR 104, a well-studied persistent dust-forming WC9+OB binary in our Galaxy that is one of the most IR-luminous dust-forming WC systems known (Tuthill et al. 1999; Soulain et al. 2018; Lau et al. 2020a). Interestingly, the quiescence-subtracted absolute [3.6] magnitude of SPIRITS 19q during outburst, $M_{[3.6]} = -14.25 \pm 0.01$, exceeds WR 104 by almost two magnitudes. This suggests substantial dust formation from SPIRITS 19q during its outburst.

Optical Keck/LRIS spectra of SPIRITS 19q were obtained within a year of the 2018 outburst peak. In addition to narrow emission lines likely associated with the nearby H II region, the spectrum reveals clear detections of broad emission features from C IV λ 5801-12 and the C III-IV λ 4650/He II λ 4686 blend (Fig. 3). These features are consistent with a WC star, and the absence of the lower excitation 5696-Å C III line suggests an early WC sub-type (Crowther et al. 1998). SPIRITS 19q notably exhibits the same broad WC emission features as

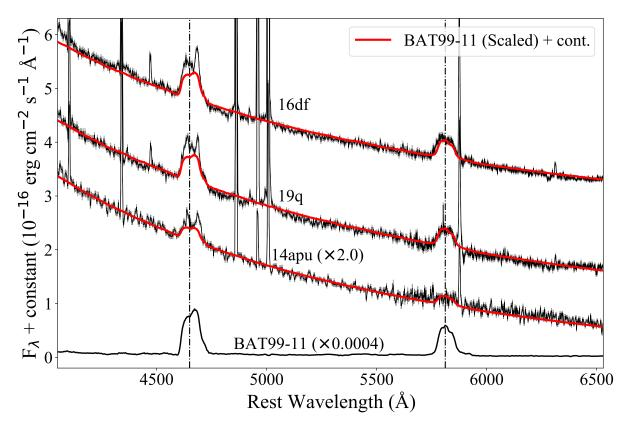


Figure 9. Keck I/LRIS spectra of SPIRITS 16df, 19q, and 14apu with the wavelength of the C IV λ 5801-12 and C III-IV λ 4650/He II λ 4686 features indicated by the dot-dashed line. The spectrum of SPIRITS 16df is shown with a continuum offset of 2×10^{-16} erg cm⁻¹ s⁻¹ Å⁻¹, and the spectrum of SPIRITS 14apu is scaled up by a factor of two and is shown with a continuum offset of -0.6×10^{-16} erg cm⁻¹ s⁻¹ Å⁻¹. Each candidate is overlaid with the spectrum of the dust-free LMC WC4 star BAT99-11 scaled to the distance of the candidate host galaxies and combined with a power-law fit of the continuum emission of the LRIS spectra.

the WC4 star in N604-WRXc (Fig. 4; Garofali et al. 2019). The observed continuum emission at $\lambda = 5500$ Å in the LRIS spectrum of SPIRITS 19q corresponds to a V-band magnitude of $V \approx 18.0$ and an absolute magnitude of $M_V \approx -9.5$. The absolute V-band magnitude exceeds that of the brightest supergiants in the LMC ($M_V \approx -8.5$; Bonanos et al. 2009), which indicates that SPIRITS 19q is most likely associated with a luminous stellar cluster.

In Fig. 9, the LRIS spectrum of SPIRITS 19q is overlaid with the spectrum of the dust-free LMC WC4 star BAT99-11 (= Brey 10, HD 32402; Torres & Massey 1987; Neugent et al. 2018) that has been scaled to the distance of NGC 2403⁷ and combined with a powerlaw fit of the continuum emission from the 19q spectrum. The amplitude and profile of the WC features in the distance-scaled and continuum offset spectrum of BAT99-11 show a close agreement with the features from SPIRITS 19q. We therefore claim that SPIRITS 19q hosts a WC4 star.

The near-IR spectrum of SPIRITS 19q in Fig. 5 shows a narrow 10830-Å HeI feature combined with a broad component. This broad component appears consistent with the profile of the 10830-Å HeI feature exhibited by Galactic WR stars (Howarth & Schmutz 1992; Groh et al. 2007). The detection of CO absorption bands as well as a possible CN absorption feature at around 1.1 μ m suggests that cooler supergiants (Rayner et al. 2009) are also present in the VS 51 H II region.

Since SPIRITS 19q is likely associated with a star cluster in the VS 51 H II region we must consider other possible origins of the 2018 outburst beyond episodic dust-formation from a WC4 binary system. We can rule out several possibilities based on its optical and near-IR spectra. Given the mid-IR magnitude and color of SPIRITS 19q, one of the most plausible origins of the outburst would be a highly obscured core-collapse supernova (Jencson et al. 2019). The optical and near-IR spectra, however, show no clear evidence of broadened

 $^{^{7}}$ Assuming an LMC distance of 50 kpc

 $(\gtrsim 2000 \text{ km s}^{-1})$ hydrogen emission lines that are characteristic of core-collapse supernovae. SPIRITS 19q is therefore unlikely associated with an obscured supernova. The lack of broad hydrogen emission features also suggests SPIRITS 19q is not associated with a giant eruption from a luminous blue variable (LBV; e.g. Smith 2014). Other possible origins include a massive stellar merger like NGC 4490 OT2011 (Smith et al. 2016) or an intermediate-luminosity red transient (ILRT) like NGC 300 OT2008 (Bond et al. 2009), but these events should be much rarer than a dust formation episode in a WC binary. We therefore consider SPIRITS 19q as a candidate episodic dust-forming WC system that ex-

3.3.3. SPIRITS 16df

hibits efficient dust-formation.

SPIRITS 16df exhibits irregular and low-amplitude mid-IR variability in the *Spitzer* observations that span 2004 Oct 7 - 2019 Aug 2 (MJD 53285 - 58697; Fig. 7). The median mid-IR emission from SPIRITS 16df was $F_{3.6} = 0.479 \pm 0.017$ mJy and $F_{4.5} = 0.536 \pm 0.015$ mJy $(M_{[3.6]} = -13.09 \pm 0.04$ and $M_{[4.5]} = -13.70 \pm 0.03)$, and the maximum amplitude of the observed variability from the median mid-IR emission was ~ 10% (~ 0.1 mag). The amplitude and timing of the variability is consistent at both 3.6 and 4.5 μ m. Extended emission surrounding SPIRITS 16df in the non-subtracted *Spitzer* image (Fig. 1) suggests it is associated with an H II region (i.e. VS 41).

Optical spectroscopy of SPIRITS 16df shown in Fig. 3 was obtained on 2020 Mar 23 (MJD 58931) with Keck/LRIS and shows the C IV λ 5801-12 and the C III-IV $\lambda 4650/\text{HeII} \lambda 4686$ emission features. This LRIS spectrum of SPIRITS 16df is consistent with the optical spectrum of VS 41 presented by Drissen et al. (1999). The observed continuum emission from the LRIS spectrum of SPIRITS 16df at $\lambda = 5500$ Å corresponds to a V-band magnitude of $V \approx 18.2$ and an absolute magnitude of $M_V \approx -9.3$. Similar to the LRIS spectrum of SPIRITS 19q, the bright absolute V-band magnitude from the SPIRITS 16df spectrum indicates it is associated with a luminous stellar cluster. HST/WFPC2 imaging of SPIRITS 16df's host HII region by Drissen et al. (1999) indeed identify a compact cluster adjacent to the WR stars in VS 41.

The spectrum of SPIRITS 16df shows a strong resemblance to the WC features from SPIRITS 19q and SPIRITS 16ln/N604-WRXc (Garofali et al. 2019). In Fig. 9, the LRIS spectrum of SPIRITS 16df is overlaid with the distance-scaled spectrum of the LMC WC4 star BAT99-11 combined with a power-law fit of the continuum emission from 16df. The close agreement with the WC4 features from BAT99-11 indicates that SPIR-ITS 16df hosts a WC4 star.

Since the mid-IR light curve of SPIRITS 16df does not exhibit obvious quiescent and outburst states like SPIRITS 19q or 16ln, the color magnitude diagram in Fig. 8 only shows its median absolute [3.6] magnitude and median *Spitzer* mid-IR color ($[3.6] - [4.5] = 0.61 \pm$ 0.05). This mid-IR color is consistent with emission from hot dust and is also similar to that of SPIRITS 19q, 16ln, and HD 36402 (Fig. 8). However, it is difficult to determine what fraction of the emission might originate from the WC star compared to the H II region or other nearby stars. We consider SPIRITS 16df as a possible dust-forming WC binary, but further multi-wavelength monitoring observations will be crucial to confirm this hypothesis.

3.4. Candidate Dust-Forming WC Stars in Messier 101, NGC 6946, and IC 1613: SPIRITS 14apu, SPIRITS 18hb, and SPIRITS 14bqe

3.4.1. SPIRITS 14apu

SPIRITS 14apu was identified in the nearby spiral galaxy M101 (Fig. 1) at d = 6.4 Mpc ($\mu = 29.04$; Shappee & Stanek 2011) and is located within 3".7 of the H II region NGC5457+166.4+86.3 at a deprojected galactocentric radius of ~ 5.8 kpc (Croxall et al. 2016). This H II region exhibits an oxygen abundance of 12 + log(O/H) = 8.42 ± 0.05 (Croxall et al. 2016), which implies an LMC-like sub-solar metallicity environment with Z ~ 0.5 Z_☉. Croxall et al. (2016) also indicate the presence of WR features in optical spectroscopy of this H II region. Although SPIRITS 14apu may not be located within this H II region given the 3".7 (~ 120 pc) offset, we assume that the surrounding environment of 14apu hosts a similar sub-solar metallicity.

Spitzer observations of SPIRITS 14apu (Fig. 7) revealed slow, irregular mid-IR variability with a prominent dip around late 2014/early 2015 (MJD ~ 57000) followed by a gradual brightening that continued until the final observation taken on 2019 Oct 25 (MJD 58781). At this final epoch, SPIRITS 14apu exhibited its maximum observed emission at 3.6 μ m with F_{3.6} = 0.62±0.01 mJy (M_[3.6] = -14.91±0.02) and F_{4.5} = 0.71±0.01 mJy (M_[4.5] = -15.53±0.01). Given its bright absolute mid-IR magnitudes, SPIRITS 14apu is likely associated with a star cluster and/or dusty HI region.

Two observations from 2004 Mar 8 (MJD 53072) captured SPIRITS 14apu at its minimum observed mid-IR brightness, where the average 3.6 and 4.5 μ m emission was $F_{3.6} = 0.40 \pm 0.01$ mJy ($M_{[3.6]} = -14.43 \pm 0.03$) and $F_{4.5} = 0.44 \pm 0.01$ mJy ($M_{[4.5]} = -15.02 \pm 0.02$),

 Table 3. Dust-Forming WC Candidate Properties

ID	Nearby H II/SF region	Ref.	${\rm Z}/{\rm Z}_{\odot}$	Ref.	WR Class	Var. Type	Period P (yr)
16ln	NGC 604	Ga19	0.65	Vi88, Ga19	WC4	Episodic	8.8 > P > 2.2
19q	NGC 2403 VS 51	VS65	0.6	Mo10	WC4	Episodic	$P\gtrsim 12$
16 df	NGC 2403 VS 41	VS65	0.5	Mo10	WC4	Irregular	?
14apu	NGC5457 + 166.4 + 86.3	Cr16	0.5	Cr16	WCE?	Irregular	?
$18 \mathrm{hb}$	NGC 6946-26	Kh14	0.5	Kh14	WCE	Episodic?	?
14bqe	$IC \ 1613 \ Reg \ 155$	Me09	0.16	Br07	?	Episodic	$P\sim 8.5$

NOTE—Summary of dust-forming WC candidate properties including nearby H II/star-forming region in their host galaxy, environment metallicity, WR classification, mid-IR variability type (e.g. Williams 2019), and period estimate or constraints based on the *Spitzer*/IRAC light curve. Abbreviations correspond to the following references: Ga19 - Garofali et al. (2019), Vi88 - Vilchez et al. (1988), VS65 - Véron & Sauvayre (1965), Mo10 - Moustakas et al. (2010), Cr16 - Croxall et al. (2016), Kh14 - Khramtsova et al. (2014), Me09 - Melena et al. (2009), Br07 - Bresolin et al. (2007).

respectively. At this minimum brightness phase, SPIR-ITS 14apu exhibited a mid-IR color of [3.6] - [4.5] = 0.59 ± 0.04 (Fig. 8). It is assumed that the mid-IR emission at this observed minimum captures the non-variable emission from the nearby HII region and/or cluster associated with SPIRITS 14apu. The cluster/HII regionsubtracted absolute [3.6] magnitude and mid-IR color of SPIRITS 14apu at its peak mid-IR brightness on 2019 Oct 25 is $M_{[3.6]} = -13.58 \pm 0.08$ and [3.6] - [4.5] = 0.90 ± 0.10 . Between the observed phases of minimum and maximum mid-IR emission, SPIRITS 14apu exhibited a red-ward shift in its mid-IR color consistent with the formation of hot dust. The absolute [3.6] magnitude of SPIRITS 14apu at its mid-IR peak was greater than WR 104 even after subtraction of the underlying cluster/H II region emission, which suggests a high dustformation rate relative to WR 104.

Spectroscopic observations of SPIRITS 14apu were obtained with Keck/LRIS on 2020 Mar 23 (MJD 58931) and show the CIII-IV λ 4650/He II λ 4686 emission complex but present no significant detection of the CIV λ 5801-12 emission feature (Fig. 3). The observed continuum emission at $\lambda = 5500$ Å corresponds to a V-band magnitude of $V \approx 19.1$ and an absolute magnitude of $M_V \approx -10.0$. This is consistent with the interpretation that SPIRITS 14apu is associated with a luminous stellar cluster.

Figure 9 shows the LRIS spectrum of SPIRITS 14apu overlaid with spectrum of BAT99-11, which has been scaled to the distance of M101 and combined with a power-law fit of the continuum emission from 14apu. The width of the CIII-IV $\lambda 4650/\text{He\,II} \lambda 4686$ emission complex in SPIRITS 14apu closely matches that of the distance-scaled and continuum-offset spectrum of BAT99-11. The non-detection of the C IV $\lambda 5801-12$ fea-

ture from 14apu is consistent with the low amplitude expected from this feature based on the spectrum of BAT99-11. We therefore consider SPIRITS 14apu to be a candidate dust-forming WC system. Although the CIII-IV $\lambda 4650/\text{He II} \lambda 4686$ emission complex is indicative of a WC star, it is difficult to determine a specific WC classification for SPIRITS 14apu since the CIV $\lambda 5801-12$ feature is an important feature for distinguishing WC subtypes (e.g. Crowther et al. 1998). Given the apparent link between early spectral sub-types and low metallicities (e.g. Crowther 2007), the sub-solar metallicity of its surrounding environment implies that SPIR-ITS 14apu likely hosts an early-type WC star.

3.4.2. SPIRITS 18hb

SPIRITS 18hb is located in a spiral arm ~ 2.8' from the central core of the galaxy NGC 6946 at a distance d = 7.72 Mpc ($\mu = 29.44$; Anand et al. 2018). An H II region complex, NGC 6946-26, is located 3''.9 from SPIRITS 18hb and exhibits an oxygen abundance of 12 + log(O/H) = 8.37 ± 0.01 (Khramtsova et al. 2014). This implies SPIRITS 18hb is in an LMC-like, sub-solar metallicity environment with Z ~ 0.5 Z_☉.

Spitzer/IRAC observations of SPIRITS 18hb span from 2004 Jun 10 to 2019 Nov 8 (MJD 53167 - 58795) and show relatively steady mid-IR emission from 18hb until 2017 Nov 23 (MJD 58080; Fig. 7). On 2017 Nov 23, the emission increased rapidly for ~ 1 yr and had faded at both 3.6 and 4.5 μ m in the last observation taken in 2019 Nov 8. This spike in mid-IR emission appears more consistent with episodic variability observed from WC candidates such as SPIRITS 16ln and 19q as opposed to the irregular variability observed from SPIR-ITS 16df and 14apu (Fig. 7, Tab. 3) The peak 3.6 μ m emission from SPIRITS 18hb was observed on 2019 Feb 15 (MJD 58529) where $F_{3.6} = 0.54 \pm 0.03 \text{ mJy} (M_{[3.6]} = -15.15 \pm 0.05)$ and $F_{4.5} = 0.50 \pm 0.02 \text{ mJy} (M_{[4.5]} = -15.56 \pm 0.05)$. The median mid-IR emission from SPIRITS 18hb between 2004 Jun - 2017 Nov was $F_{3.6} = 0.46 \pm 0.02 \text{ mJy} (M_{[3.6]} = -14.98 \pm 0.04)$ and $F_{4.5} = 0.38 \pm 0.02 \text{ mJy} (M_{[4.5]} = -15.24 \pm 0.06)$. The bright mid-IR emission during this low-variability, quiescent phase and the extended emission around SPIR-ITS 18hb (Fig. 1) indicates that 18hb is likely associated with a stellar cluster and/or dusty H II region.

The mid-IR CMD in Fig. 8 shows the red-ward shift of SPIRITS 18hb between its steady quiescent phase, where $[3.6] - [4.5] = 0.27 \pm 0.05$, and its IR peak. The absolute [3.6] magnitude and mid-IR color at its IR peak subtracted by the quiescent phase emission is $M_{[3.6]} = -13.14 \pm 0.42$ and $[3.6] - [4.5] = 0.93 \pm 0.48$, respectively. The shift in the mid-IR color from SPIR-ITS 18hb appears consistent with dust formation, but the uncertainties are large due to nearby extended emission and the crowded surrounding environment (Fig. 1). Similar to SPIRITS 19q, 16df, and 14apu, the absolute [3.6] magnitude from SPIRITS 18hb during its IR peak exceeds that of the heavy dust-maker WR 104, which suggests a high dust-formation rate.

Optical spectra of SPIRITS 18hb were taken on 2019 Aug 20 (MJD 58715) with HET/LRS2 (Fig. 4) and reveal detections of the C IV λ 5801-12 feature and C III-IV $\lambda 4650/\text{He II} \lambda 4686$ emission complex. Unfortunately, the CIII-IV $\lambda 4650/\text{He}$ II $\lambda 4686$ blend falls in the transition region between the UV and Orange channels of the LRS2 spectrograph which affects its emission profile. It is also difficult to compare the LRS2 spectra of SPIR-ITS 18hb to the WC4 star BAT99-11 (e.g. Fig. 9) due to the non-photometric conditions of LRS2 spectra observations. However, the presence of these WC features and the absence of the lower excitation 5696-Å C III emission line implies that SPIRITS 18hb hosts an early-type WC star. We therefore consider SPIRITS 18hb as a candidate dust-forming early-type WC system that exhibits episodic dust formation.

3.4.3. SPIRITS 14bqe

SPIRITS 14bqe is located in the nearby dwarf galaxy IC 1613 at a distance of 724 kpc ($\mu = 24.30$; Hatt et al. 2017). The position of SPIRITS 14bqe is consistent with the star-forming region IC 1613 Region 155 identified by Melena et al. (2009). IC 1613 hosts a low-metallicity environment where the mean oxygen abundance of massive stars and H II regions is $12 + \log(O/H) = 7.90 \pm 0.08$ (Bresolin et al. 2007). This implies SPIRITS 14bqe is in a low-metallicity environment with Z ~ 0.16 Z_☉, which

is the lowest metallicity of all 6 dust-forming WC candidates (Tab. 3).

Spitzer/IRAC observations of SPIRITS 14bqe between 2010 Jan 26 and 2019 Nov 8 (MJD 55222 - 58795) show two mid-IR outburst peaks separated by ~ 8.5 yr. The measured mid-IR emission was consistent at both mid-IR peaks, where $F_{3.6} = 0.107 \pm 0.001$ mJy $(M_{[3.6]} = -8.25 \pm 0.01)$ and $F_{4.5} = 0.189 \pm 0.001$ mJy $(M_{[4.5]} = -9.35 \pm 0.01)$ at the 2010 Feb 14 (MJD 55241) peak. The 2010 Feb mid-IR peak faded on a timescale of 2 years back to quiescence, where the median emission was $F_{3.6} = 0.063 \pm 0.001$ mJy $(M_{[3.6]} = -7.68 \pm 0.01)$ and $F_{4.5} = 0.082 \pm 0.001$ mJy $(M_{[4.5]} = -8.45 \pm 0.01)$. The absolute mid-IR magnitude exhibited by SPIR-ITS 14bqe during quiescence is consistent with emission from an individual stellar source as opposed to a stellar cluster or dusty H II region.

Near-IR imaging of SPIRITS 14bqe taken on 2016 Oct 11 (MJD 57672) during mid-IR quiescence (Fig. 7) with WIRC show a point-like IR counterpart at the Spitzerderived coordinates of 14bqe (Fig. 2). WIRC imaging also shows a nearby near-IR point source 1".8 south-east of the SPIRITS 14bge that falls within the 2".4 aperture used for measuring Spitzer/IRAC photometry. However, Spitzer imaging shows there is no significant mid-IR emission associated with the south-east near-IR point source. The Spitzer photometry of SPIRITS 14bqe is therefore dominated by the emission from the central near-IR point source associated with 14bge. The WIRC photometry measured from this near-IR counterpart is $J = 18.94 \pm 0.04$ and $K_s = 17.90 \pm 0.06$, which indicates absolute J and K_s magnitudes of $M_J = -5.36$ and $M_{Ks} = -6.40$. The average absolute K_s magnitudes of Galactic non-dusty WC stars range from $M_{Ks} = -4.3$ to -5.3, but for Galactic dusty WC9 stars the average absolute K_s magnitude is $M_{Ks} = -6.6 \pm 0.8$ (Rate & Crowther 2020). The near-IR brightness from SPIR-ITS 14bge therefore exceeds that of non-dusty WC stars but is consistent with the brightness of dusty WC stars.

The mid-IR CMD in Fig. 8 shows the red-ward shift from SPIRITS 14bqe between quiescence and its mid-IR peak, where $[3.6] - [4.5] = 0.77 \pm 0.02$ and 1.10 ± 0.01 , respectively. Interestingly, the red mid-IR color from SPIRITS 14bqe during quiescence suggests it forms dust persistently and undergoes enhanced dust-formation episodes during the mid-IR outbursts. SPIRITS 14bqe is fainter than the peak emission from the persistent, variable dust-forming WC4 system HD 36402 but is brighter than the peak emission from the episodic, dustforming WC5+O9 binary system WR 19.

Figure 10 shows a comparison of the absolute mid-IR magnitude light curves from SPIRITS 14bqe and WR 19

over the 10.1-yr orbital period of WR 19 (Williams et al. 1990b; Veen et al. 1998; Williams 2019). Both systems show a similar decrease in mid-IR emission that returns to quiescence over a timescale of ≤ 2 yr following the outburst peak. Unlike SPIRITS 14bge, the mid-IR emission from WR 19 is dominated by dust only during the periodic dust-formation events that correspond to periastron passage. During quiescence, mid-IR emission from WR 19 is largely due to the free-free emission from the stellar wind of the WC star (Williams 2019). The absence of persistent dust formation in WR 19 is apparent in the discrepancy between the absolute mid-IR magnitudes of WR 19 and SPIRITS 14bge in their quiescent phases. In quiescence, WR 19 notably exhibits a similar mid-IR color and absolute magnitude as the dust-free WC4 stars in the LMC (Fig. 8).

Figure 10 also shows the mid-IR light curve of WR 19 with a constant flux offset added to match the quiescent mid-IR emission from SPIRITS 14bqe. This approximates the emission from persistent dust formation in addition to the observed periodic dust formation in WR 19. The dust-formation peak in this modified light curve of WR 19 closely resembles the observed light curve of SPIRITS 14bqe. It is therefore plausible that SPIRITS 14bqe is a WC system exhibiting persistent and episodic dust formation. However, the lack of optical spectroscopy precludes a firm classification of SPIR-ITS 14bqe.

3.5. The Apparent Red WC4 Outlier in the LMC: HD 32125

In the mid-IR CMD (Fig. 8), there are two LMC WC4 sources that exhibit red [3.6] - [4.5] colors consistent with dust emission: HD 36402 (= BAT99-38) and HD 32125(= BAT99-9). HD 36402 is a known dusty WC system (Williams et al. 2013), but no evidence of circumstellar dust or mid-IR variability has been reported for HD 32125 (Williams 2019). Upon closer inspection of the SAGE IRAC Epoch 1 and Epoch 2 catalog, the apparent [3.6] magnitudes of HD 32125 present discrepant values of $[3.6] = 14.05 \pm 0.09$ from Epoch 1 (2005 Jul) and $[3.6] = 13.55 \pm 0.05$ from Epoch 2 (2005 Oct/Nov); however, the apparent [4.5], [5.8], and [8.0] magnitudes are consistent between both Epochs. The average W1 $(\lambda_c = 3.35 \ \mu \text{m})$ magnitude of HD 32125 reported by Williams (2019), who found no significant mid-IR variability from HD 32125, was $W1 = 13.52 \pm 0.03$, which is consistent with the [3.6] magnitude from SAGE Epoch 2.

The [3.6] magnitude of HD 32125 in Fig. 8 and from Bonanos et al. (2009) is identical to the discrepant Epoch 1 [3.6] magnitude reported in the SAGE IRAC

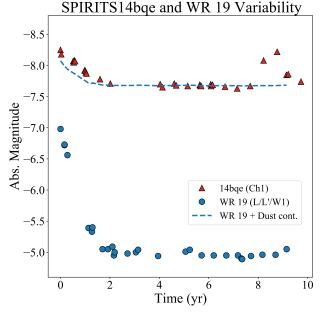


Figure 10. Mid-IR light curve of SPIRITS 14bqe between 2010 Jan and 2019 Nov (MJD 55222 - 58796) plotted with the phase-folded mid-IR light curve of WR 19 over its 10.1 yr orbital period (Williams et al. 1990b; Veen et al. 1998; Williams 2019). The origin t = 0 yr corresponds to the date of the maximum observed mid-IR emission from SPIR-ITS 14bqe and WR 19. The dashed line shows the WR 19 light curve with a constant flux offset added to match the quiescent mid-IR emission from SPIRITS 14bqe.

Epoch 1 and Epoch 2 Catalog. The fainter [3.6] magnitude would account for its apparent red mid-IR color of [3.6] - [4.5] = 0.94 in the CMD. If we instead adopt the SAGE Epoch 2 apparent [3.6] magnitude, the absolute [3.6] magnitude and mid-IR color of HD 32125 is $M_{[3.6]} = -4.97$ and [3.6] - [4.5] = 0.45. The SAGE Epoch 2 photometry of HD 32125 is therefore consistent with the dust-free WC4 stars in the LMC (Fig. 8). Given the observational evidence, we conclude that HD 32125 unlikely exhibited circumstellar dust emission and suggest that the fainter [3.6] measurement in SAGE Epoch 1 did not arise from any intrinsic astrophysical variability associated with HD 32125.

4. DISCUSSION

4.1. Efficient Dust-Formation from SPIRITS 19q

Out of all the six source in our sample, SPIRITS 19q exhibited the most luminous mid-IR emission at its IR peak after subtraction of the quiescent emission (Fig. 8). This suggests that SPIRITS 19q exhibits the most dust production of the sources in our sample. With the 3.6 and 4.5 μ m *Spitzer* photometry of SPIRITS 19q, we can estimate the dust production rate during its IR outburst and compare it against other known dust-forming WC

Grain Composition	$a~(\mu m)$	$T_{\rm d}$ (K)	$M_{ m d}~({ m M}_{\odot})$	$\dot{M}_{ m d}~({ m M}_{\odot}~{ m yr}^{-1})$	$\dot{M}_{\rm d}/\dot{M}_{\rm WR}{}^{\rm a}$	$\langle \dot{M}_d \rangle^{\rm b} \; ({\rm M}_\odot \; {\rm yr}^{-1})$
Amorphous Carbon	0.01	710^{+10}_{-10}	$6.3^{+0.4}_{-0.4} \times 10^{-6}$	$6.4^{+0.4}_{-0.4} \times 10^{-6}$	30%	$\lesssim 5.2 \times 10^{-7}$
$(\rho_b = 1.8 \text{ g cm}^{-3})$	0.1	690^{+10}_{-10}	$6.6^{+0.4}_{-0.4} \times 10^{-6}$	$6.7^{+0.4}_{-0.4} \times 10^{-6}$	30%	$\lesssim 5.5\times 10^{-7}$
	0.5	680^{+10}_{-10}	$2.0^{+0.1}_{-0.1} \times 10^{-6}$	$2.0^{+0.1}_{-0.1} \times 10^{-6}$	10%	$\lesssim 1.7 \times 10^{-7}$
Graphite	0.01	680^{+10}_{-10}	$21.6^{+1.3}_{-1.4} \times 10^{-6}$	$22.0^{+1.4}_{-1.5} \times 10^{-6}$	100%	$\lesssim 18.0 \times 10^{-7}$
$(\rho_b = 2.2 \text{ g cm}^{-3})$	0.1	10	$19.9^{+1.2}_{-1.3} \times 10^{-6}$	$20.2^{+1.2}_{-1.3} \times 10^{-6}$	90%	$\lesssim 16.6 \times 10^{-7}$
	0.5	760^{+10}_{-10}	$2.7^{+0.2}_{-0.2} \times 10^{-6}$	$2.8^{+0.2}_{-0.2} \times 10^{-6}$	10%	$\lesssim 2.3 \times 10^{-7}$

Table 4. SPIRITS 19q Dust Properties with Different Grain Assumptions

NOTE—Derived SPIRITS 19q dust temperature (T_d) , dust mass (M_d) , dust production rate (\dot{M}_d) , dust-to-gas mass fraction $(\dot{M}_d/\dot{M}_{\rm WR})$, and the limit on the period-averaged dust input rate $(\langle \dot{M}_d \rangle)$ assuming amorphous carbon or graphite compositions with a grain radius $a = 0.01, 0.1, \text{ and } 0.5 \ \mu\text{m}$. The amorphous carbon grain emissivity model is adopted from Zubko et al. (1996) and the graphite grain emissivity model is adopted from Draine & Li (2001) and Li & Draine (2001). The dust properties are determined from the quiescence-subtracted Spitzer flux on 2018 Jun 20 (MJD 58289) of $F_{3.6} = 1.393 \pm 0.013$ mJy and $F_{4.5} = 1.655 \pm 0.008$ mJy. The dust production rate \dot{M}_d is derived assuming the dust mass M_d is produced over a $\Delta t = 0.98$ yr timescale.

a. The mean WC4 mass loss rate of 2.14×10^{-5} M_{\odot} yr⁻¹ derived by Sander et al. (2019) is adopted for $\dot{M}_{\rm WR}$.

b. The periodicity of the dust formation event in SPIRITS 19q is assumed to be $\gtrsim 12$ yr.

systems. Since the mid-IR dust emission from SPIR-ITS 19q's IR outburst is significantly brighter than its quiescent emission, we are able to obtain more robust estimates of the dust properties associated with the outburst.

The hot dust mass around SPIRITS 19q can be estimated from the 3.6 and 4.5 μ m flux measured by *Spitzer*. Assuming the mid-IR emission is optically thin, the mass of the emitting dust with a grain radius *a* and temperature T_d can be expressed as

$$M_d = \frac{(4/3) \, a \, \rho_b \, F_\nu \, d^2}{Q_d(\nu, a) \, B_\nu(T_d)},\tag{4}$$

where ρ_b is the dust grain bulk density, F_{ν} is the observed flux, d is the distance to SPIRITS 19q, $Q_d(\nu, a)$ is the dust emission efficiency, and B_{ν} is the Planck function (See Williams et al. 1990a). The dust temperature T_d can be derived from the ratio of the measured fluxes at 3.6 and 4.5 μ m, where the profile of the IR emission is defined by $F_{\nu} \propto B_{\nu}(T_d) Q_d(\nu, a)$. Observations of dust-formation from Galactic WC stars suggest that the newly formed dust can have a range of grain sizes from 0.01 μm to $\gtrsim 0.5 \mu m$ (Williams et al. 2009a; Rajagopal et al. 2007; Lau et al. 2020a). The C-rich winds of WC stars and observed featureless mid-IR continuum emission imply that WC dust grains are composed of amorphous carbon and/or graphite (Cherchneff et al. 2000; Zubko et al. 2004; Gupta & Sahijpal 2020). Given the range of WC dust properties, we estimate the dust properties from SPIRITS 19q assuming grain emissivity models for amorphous carbon (Zubko et al. 1996) and

graphite (Draine & Li 2001; Li & Draine 2001) with a uniform grain size radius of 0.01, 0.1, and 0.5 μ m.

The quiescence-subtracted *Spitzer* flux during SPIR-ITS 19q's peak IR emission on 2018 Jun 20 (MJD 58289) was and $F_{3.6} = 1.393 \pm 0.013$ mJy and $F_{4.5} =$ 1.655 ± 0.008 mJy. The observed onset of the rising mid-IR emission on 2017 Jun 26 (MJD 57930) provides a temporal baseline, Δt , to estimate the dust production rate from SPIRITS 19q during its IR outburst. The time between the onset of the IR outburst and the IR peak is $\Delta t = 0.98$ vr. We estimate the dust production rates from SPIRITS 19q with the different grain assumptions based on these flux measurements and summarize the results in Table 4. The SPIRITS 19q dust production rates range from $\dot{M}_d \approx (2-7) \times 10^{-6} \text{ M}_{\odot} \text{ yr}^{-1}$ for an amorphous carbon composition and $\dot{M}_d \approx (3-22) \times 10^{-6} M_{\odot}$ yr^{-1} for a graphite composition. SPIRITS 19q's dust production rate during outburst may therefore exceed the most efficient Galactic WC dust-makers, WR 112 and WR 104, which exhibit persistent dust production rates of $3-4 \times 10^{-6} M_{\odot} \text{ yr}^{-1}$ (Lau et al. 2020a,b).

It is important to address that SPIRITS 19q exhibits episodic, as opposed to persistent, dust formation. Our observational constraints on the periodicity of dust-formation episodes from SPIRITS 19q provide a lower limit of $\gtrsim 12$ yr (Tab. 3). The total, periodaveraged dust output rate, which is relevant to its contribution to the local dust budget, is therefore a factor of $\gtrsim 12$ less than the dust production rate measured during the outburst (Tab. 4). Although the episodic nature of dust-formation in SPIRITS 19q reduces the total dust input rate, this does not preclude our observations of enhanced, instantaneous dust-formation relative to known Galactic WC dust-makers.

The outflow dust-to-gas mass fraction can be estimated for SPIRITS 19q by adopting a WC wind massloss rate of $\dot{M}_{\rm WR} = 2.14 \times 10^{-5} \ {\rm M}_{\odot} \ {\rm yr}^{-1}$, which is consistent with the mean mass-loss rate derived from Galactic WC4 stars by Sander et al. (2019). The derived dust production rates imply dust-to-gas mass fractions of $\sim 10 - 30\%$ for amorphous carbon and $\sim 10 - 100\%$ for graphite (Tab. 4). Since it is highly unlikely that 90 - 100% of the WC wind is forming dust, either the a = 0.1 and 0.01 μ m graphite dust models are not valid or the WC star in SPIRITS 19q exhibits a higher mass-loss rate than the mean WC4 mass-loss rate. However, even a $\sim 10\%$ dust-to-gas mass fraction implies a high dust condensation efficiency given that LMC WC4 stars exhibit carbon surface abundances of 20 - 45%(Crowther et al. 2002). Interestingly, this challenges the observational evidence that suggests late-type WC stars (i.e. WC8 and WC9) are the most efficient and heavy dust-forming WC systems (Lau et al. 2020a), which may have major implications on the impact of the dust input from early-type WC stars.

4.2. Colliding-wind Dust-formation in Early-type WC Binaries

Dust-formation in early-type WC stars, which exhibit hotter temperatures and higher wind velocities than their late-type counterparts, is currently poorly understood given the dearth of known dust-forming WCE systems. Given that these early-type WC stars are likely the dominant population of WC stars in low-metallicity environments, it is important to understand their dust formation and mass-loss properties in order to characterize their impact on the dust abundance and chemistry of their host galaxy's ISM, especially in the early Universe. Based on the results of our dust-forming early-type WC candidates and our in-depth analysis on SPIRITS 19q, it is clear that the hot photospheres and high wind velocities from WC4 stars do not completely impede the formation of dust.

Due to higher wind velocities, early-type WC stars should exhibit reduced dust-formation efficiency relative to late-type WC stars based on the theoretical model of colliding-wind dust-formation in WR+OB binaries by Usov (1991). Usov (1991) determine that α , the fraction of the WR wind that is compressed and rapidly cooled in the wind-collision shock to form dust, can be characterized as

$$\alpha \propto \eta^2 (1 + \eta^{1/2})^2 \dot{M}_{\rm WR}^2 \, v_{\rm WR}^{-6} \, D^{-2}, \tag{5}$$

where η is the momentum ratio between the OB and WR star winds $\left(\eta = \frac{\dot{M}_{OB} v_{OB}}{\dot{M}_{WR} v_{WR}}\right)$, $\dot{M}_{WR/OB}$ is the massloss rate of the WR/OB star, $v_{WR/OB}$ is the terminal velocity of the WR/OB star wind, and D is the separation distance between the WR and OB stars. In this colliding-wind dust-formation framework, we will demonstrate that it is feasible for an early-type WC binary to achieve the same dust-formation efficiency as a late-type WC binary with an identical orbital separation D if the OB companion in the early-type WC binary exhibits a higher mass-loss rate. We note that clumping in the WC and OB-companion winds (e.g. Smith 2014) may also influence the colliding-wind dust-production efficiency; however, characterizing the effects of clumping is beyond the scope of this work.

Although the average $\dot{M}_{\rm WR}$ derived for Galactic WC4 stars are consistent with that of Galactic WC9 stars $(2.2 \times 10^{-5} \,\mathrm{M_{\odot} \ yr^{-1}};$ Sander et al. 2019), the terminal velocity of a WC4 wind $(v_{\infty} = 3310 \,\mathrm{km \ s^{-1}})$ exceeds that of a WC9 wind $(v_{\infty} = 1390 \,\mathrm{km \ s^{-1}})$ by more than factor of 2 (Sander et al. 2019). For dustforming WC4+OB and WC9+OB binaries with identical orbital separations, the wind momentum ratio η must be enhanced in the WC4+OB system relative to the WC9+OB system by a factor of ~ 11 in order to exhibit an equivalent dust formation efficiency (Eq. 5).

For example, $\eta \sim 0.01$ in the dust-forming WC9+OB binary WR 104 (Soulain et al. 2018), where the OBcompanion exhibits a mass-loss rate of $6 \times 10^{-8} M_{\odot}$ yr^{-1} (Harries et al. 2004). Therefore, a WC4+OB binary with the same D, v_{OB} , and M_{WR} as WR 104 would match its condensation efficiency if the OB-companion possessed a mass-loss rate of $\dot{M}_{\rm OB} \sim 1.6 \times 10^{-6} {\rm M}_{\odot}$ yr^{-1} . This mass-loss rate is consistent with that of an O supergiant or an early O giant (Muijres et al. 2012). Even at $1/3 \, \mathrm{Z}_{\odot}$ metallicity, luminous O stars are predicted to exhibit mass-loss rates greater than 10^{-6} M_{\odot} yr^{-1} (Vink et al. 2001). The dust-forming WC system HD 36402 in the LMC notably hosts an O8 supergiant companion (Moffat et al. 1990). Not only is it plausible for a WC4 binary to host such a companion, but it is possible for an O supergiant companion to possess a mass loss rate greater than $\sim 1.6 \times 10^{-6} M_{\odot} \text{ yr}^{-1}$ such that the dust condensation efficiency exceeds that of WR 104. We suggest that this is the reason for the efficient dust production rate measured from SPIRITS 19q (Sec. 4.1). A high mass-loss rate companion may also explain the efficient dust formation from SPIRITS 16df, 14apu, and 18hb inferred from their high absolute [3.6] magnitudes (Fig. 8).

It is instructive to address the implications of the limit on the orbital period of SPIRITS 19q ($P \gtrsim 12$

yr) on its dust-formation efficiency. This long orbital period implies the semi-major axis of its orbit should be larger than that of WR 104, which exhibits a nearcircular orbit with a period of $P \approx 0.66$ yr (Tuthill et al. 2008). If SPIRITS 19q had a circular orbit, this orbital period constraint should lead to a substantially lower dust-formation efficiency relative to WR 104 given that $\alpha \propto D^{-2}$ (Eq. 5). However, SPIRITS 19q's sharp IR outburst (Fig. 7) indicates a highly eccentric orbit and thus a time-varying dust-formation efficiency. Dustformation from SPIRITS 19q should therefore peak near periastron passage when the WC star is closest to its companion. This is the mechanism that we claim is responsible for its IR outburst. Orbital eccentricity is therefore an important parameter that regulates dust formation in long-period WC systems (e.g. Williams et al. 2009a).

Individual WC systems that exhibit high dust formation rates could have a significant impact on the dust input rate in the ISM of galaxies, including those with low-metallicities. For example, the dust production rate estimates of SPIRITS 19q during its outburst (Tab. 4) range between the total dust production rates from the population of RSGs in the LMC ($\dot{M}_{d,RSG} = 1.4 \times 10^{-6}$ $M_{\odot} \text{ yr}^{-1}$) to the population of AGB stars in the LMC $(\dot{M}_{d,AGB} = 1.4 \times 10^{-5} \text{ M}_{\odot} \text{ yr}^{-1};$ Riebel et al. 2012; Srinivasan et al. 2016). Efficient dust production from WC binaries in LMC-like metallicities supports the results from the dust input and binary population synthesis models from Lau et al. (2020a). At LMC-like metallicities with a constant star formation history, Lau et al. (2020a) predicted that WC binaries input dust at a comparable rate to AGB stars within factors of a few.

5. CONCLUSIONS

We have presented *Spitzer* mid-IR light curves of six extragalactic dust-forming WC candidates in lowmetallicity environments from the SPIRITS survey (Fig. 7). Over the 10+ year temporal baselines of Spitzer/IRAC observations at 3.6 and 4.5 μ m, these sources exhibited irregular or episodic mid-IR variability similar to that of known dust-forming WC systems (e.g. Williams 2019). Follow-up optical spectroscopy with Keck/LRIS and HET/LRS2 of SPIRITS 16ln, 19q, 16df, 14apu, and 18hb confirmed emission from the CIV λ 5801-12 and/or the CIII-IV λ 4650/HeII λ 4686 blend consistent with early-type WC stars. SPIRITS 14bge, the only candidate without spectroscopic follow-up, exhibited periodic variability with repeating mid-IR emission peaks on ~ 8.5 yr timescales. SPIRITS 14bge's periodic mid-IR variability resembles that of the highly eccentric WC5+O9 binary system WR 19 (Fig. 10),

which shows repeating dust formation and IR brightening episodes during periastron passage in its 10.1-yr orbit (Williams et al. 2009b).

We identified dust formation from the WC candidates based on their *Spitzer* [3.6] – [4.5] color. *Spitzer*/IRAC photometry of all candidates except for SPIRITS 14bqe, which is the most nearby candidate, appeared to suffer from confusion with nearby dusty H II regions or stellar clusters. After subtracting the quiescent, non-variable emission, the mid-IR colors from SPIRITS 16ln, 19q, 14apu, and 18hb at their mid-IR peak were consistent with dust formation (Fig. 8). During quiescence and outburst, the mid-IR colors of SPIRITS 14bqe were consistent with the presence and formation of dust. Although the irregular mid-IR variability from SPIR-ITS 16df made it difficult to define and subtract the quiescent mid-IR emission component, its median mid-IR color was consistent with the presence of hot dust.

We presented SPIRITS 16ln as the variable mid-IR counterpart of the WC4+O system N604-WRXc, which also exhibits X-ray variability consistent with a colliding-wind binary (Garofali et al. 2019). This colliding-wind mechanism is associated with dustformation in WC+OB binaries, which supports our interpretation of SPIRITS 16ln's mid-IR outburst as a dust-formation episode. Based on the spectroscopic classification, X-ray variability, and mid-IR variability, we claimed that SPIRITS 16ln/N604-WRXc is a dust-forming colliding-wind WC binary. SPIR-ITS 16ln/N604-WRXc is the therefore first dust-forming colliding-wind WC binary to be identified beyond the LMC.

The absolute [3.6] magnitudes of SPIRITS 19q, 16df, 14apu, and 18hb exceeded those of one of the brightest known dusty WC systems, WR 104 (Fig. 8), which suggests these candidates may be exhibiting highly efficient dust formation for a WC binary. SPIRITS 199 exhibited a luminous mid-IR outburst that was significantly brighter than its mid-IR emission in quiescence. We investigated the dust properties from SPIRITS 19q during outburst using the 3.6 and 4.5 μ m emission measured from Spitzer. We derived dust production rates for SPIRITS 19q ranging from $\dot{M}_d \approx (2-7) \times 10^{-6}$ $\rm M_{\odot}\ yr^{-1}$ for an amorphous carbon composition and $\dot{M}_d \approx (3-22) \times 10^{-6} \ {\rm M}_{\odot} \ {\rm yr}^{-1}$ for a graphite composition (Tab. 4). The SPIRITS 19q dust production rate during its outburst may therefore exceed that of the most efficient known dust-forming WC systems $(\dot{M}_d \approx 3 - 4 \times 10^{-6} \text{ M}_{\odot} \text{ yr}^{-1}; \text{ Lau et al. 2020a,b}).$

Based on the theoretical framework of dust production in colliding-wind WR-OB binaries by Usov (1991), we show that efficient dust-formation from early-type WC binaries is plausible with a high mass-loss rate companion such as an O supergiant or early O giant star. We therefore suggest that early-type WC systems, which are more common than late-type WC systems in lowmetallicity environments, may indeed have a significant impact on the dust input in the ISM of low-metallicity galaxies. This supports the model results from Lau et al. (2020a) that show the dust production rate the population of WC binaries is comparable to that of the AGB star population at LMC-like metallicities with constant star formation histories.

Our results underscore the value of investigating dust formation from early-type WC systems in lowmetallicity environments. We also emphasize the importance of the continued exploration of dust production from WC systems within our Galaxy, where spatially resolved observations allow us to study the interplay between dust formation and the orbital and mass-loss properties of the central WC binary (e.g. Callingham et al. 2019; Han et al. 2020; Lau et al. 2020b). Spatially resolved observations of dust formed by WC binaries are also crucial for probing how the newly-formed dust evolves as it expands and integrates into the surrounding ISM (e.g. Marchenko et al. 2002; Williams et al. 2009a). Lastly, our results demonstrate the necessity of on-going long-term IR photometric monitoring programs like the recently-commissioned Palomar Gattini-IR (De et al. 2020) for detecting episodic variations that would otherwise be missed.

Acknowledgements. We acknowledge S. Anand and C. Fremling for their support on the observations obtained with Keck I/LRIS. We thank N. Morrell, P. Mudumba, and R. Gehrz for their valuable feedback on our study. We also thank the anonymous referee for their insightful review and comments that have improved the quality of our work. RML acknowledges the Japan Aerospace Exploration Agency's International Top Young Fellowship (ITYF). AFJM is grateful for financial assistance from NSERC (Canada). This work is based on observations and archival data obtained with the Spitzer Space Telescope, which was operated by the Jet Propulsion Laboratory, California Institute of Technology under a contract with NASA. Support for this work was provided by NASA through an award issued by JPL/Caltech. Some of the data presented herein were obtained at the W. M. Keck Observatory, which is operated as a scientific partnership among the California Institute of Technology, the University of California and the National Aeronautics and Space Administration. The Observatory was made possible by the generous financial support of the W. M. Keck Foundation. The authors wish to recognize and acknowledge the very significant cultural role and reverence that the summit of Maunakea has always had within the indigenous Hawaiian community. We are most fortunate to have the opportunity to conduct observations from this mountain. The Hobby-Eberly Telescope (HET) is a joint project of the University of Texas at Austin, the Pennsylvania State University, Ludwig-Maximilians-Universität München, and Georg-August-Universität Göttingen. The HET is named in honor of its principal benefactors, William P. Hobby and Robert E. Eberly. The Low Resolution Spectrograph 2 (LRS2) was developed and funded by the University of Texas at Austin McDonald Observatory and Department of Astronomy and by Pennsylvania State University. We thank the Leibniz-Institut für Astrophysik Potsdam (AIP) and the Institut für Astrophysik Göttingen (IAG) for their contributions to the construction of the integral field units. Based partially on observations made with the NASA/ESA Hubble Space Telescope, obtained from the data archive at the Space Telescope Science Institute. STScI is operated by the Association of Universities for Research in Astronomy, Inc. under NASA contract NAS 5-26555.

Facilities: Spitzer(IRAC), Keck:I (LRIS), Keck:II (NIRES), HET(LRS2), P200(WIRC), HST(ACS/WFC)

Software: Astropy (Astropy Collaboration et al. 2013, 2018), LPipe (Perley 2019), Spex-tool (Cushing et al. 2004), Panacea (https://github.com/grzeimann/Panacea)

REFERENCES

- Allen, D. A., Swings, J. P., & Harvey, P. M. 1972, A&A, 20, 333
- Anand, G. S., Rizzi, L., & Tully, R. B. 2018, AJ, 156, 105
- Asplund, M., Grevesse, N., Sauval, A. J., et al. 2009, ARA&A, 47, 481
- Astropy Collaboration, Robitaille, T. P., Tollerud, E. J., et al. 2013, A&A, 558, A33
- Astropy Collaboration, Price-Whelan, A. M., Sipőcz, B. M., et al. 2018, AJ, 156, 123
- Bartzakos, P., Moffat, A. F. J., & Niemela, V. S. 2001, MNRAS, 324, 18
- Bond, H. E., Bedin, L. R., Bonanos, A. Z., et al. 2009, ApJL, 695, L154

- Bonanos, A. Z., Massa, D. L., Sewilo, M., et al. 2009, AJ, 138, 1003
- Bresolin, F., Urbaneja, M. A., Gieren, W., et al. 2007, ApJ, 671, 2028
- Callingham, J. R., Tuthill, P. G., Pope, B. J. S., et al. 2019, Nature Astronomy, 3, 82
- Cherchneff, I., Le Teuff, Y. H., Williams, P. M., et al. 2000, A&A, 357, 572
- Chonis, T. S., Hill, G. J., Lee, H., et al. 2016, Proc. SPIE, 9908, 99084C
- Crowther, P. A., De Marco, O., & Barlow, M. J. 1998, MNRAS, 296, 367
- Crowther, P. A., Dessart, L., Hillier, D. J., et al. 2002, A&A, 392, 653. doi:10.1051/0004-6361:20020941
- Crowther, P. A. 2007, ARA&A, 45, 177
- Croxall, K. V., Pogge, R. W., Berg, D. A., et al. 2016, ApJ, 830, 4
- Cushing, M. C., Vacca, W. D., & Rayner, J. T. 2004, PASP, 116, 362
- De, K., Hankins, M. J., Kasliwal, M. M., et al. 2020, PASP, 132, 025001. doi:10.1088/1538-3873/ab6069
- Draine, B. T. & Li, A. 2001, ApJ, 551, 807. doi:10.1086/320227
- Drissen, L., Roy, J.-R., Moffat, A. F. J., et al. 1999, AJ, 117, 1249
- Dsilva, K., Shenar, T., Sana, H., et al. 2020, A&A, 641, A26
- Eldridge, J. J., Stanway, E. R., Xiao, L., et al. 2017, PASA, 34, e058
- Fazio, G. G., Hora, J. L., Allen, L. E., et al. 2004, ApJS, 154, 10
- Garnett, D. R., Shields, G. A., Skillman, E. D., et al. 1997, ApJ, 489, 63
- Garofali, K., Levesque, E. M., Massey, P., et al. 2019, ApJ, 880, 8
- Gehrz, R. D., & Hackwell, J. A. 1974, ApJ, 194, 619
- Gehrz, R. D., Roellig, T. L., Werner, M. W., et al. 2007, Review of Scientific Instruments, 78, 011302. doi:10.1063/1.2431313
- Gieren, W., Górski, M., Pietrzyński, G., et al. 2013, ApJ, 773, 69
- Goodrich, R., & Cohen, M. 2003, Proc. SPIE, 146
- Groh, J. H., Damineli, A., & Jablonski, F. 2007, A&A, 465, 993. doi:10.1051/0004-6361:20066401
- Gupta, A. & Sahijpal, S. 2020, MNRAS, 492, 2058. doi:10.1093/mnras/stz3468
- Hackwell, J. A., Gehrz, R. D., & Grasdalen, G. L. 1979, ApJ, 234, 133. doi:10.1086/157479
- Hadfield, L. J. & Crowther, P. A. 2007, MNRAS, 381, 418
- Han, Y., Tuthill, P. G., Lau, R. M., et al. 2020, MNRAS, 498, 5604. doi:10.1093/mnras/staa2349

- Harries, T. J., Monnier, J. D., Symington, N. H., et al. 2004, MNRAS, 350, 565
- Hatt, D., Beaton, R. L., Freedman, W. L., et al. 2017, ApJ, 845, 146
- Howarth, I. D. & Schmutz, W. 1992, A&A, 261, 503
- Jencson, J. E., Kasliwal, M. M., Adams, S. M., et al. 2019, ApJ, 886, 40
- Karambelkar, V. R., Adams, S. M., Whitelock, P. A., et al. 2019, ApJ, 877, 110
- Kasliwal, M. M., Bally, J., Masci, F., et al. 2017, ApJ, 839, 88
- Khramtsova, M. S., Wiebe, D. S., Lozinskaya, T. A., et al. 2014, MNRAS, 444, 757
- Lau, R. M., Heida, M., Walton, D. J., et al. 2019, ApJ, 878, 71
- Lau, R. M., Eldridge, J. J., Hankins, M. J., et al. 2020, ApJ, 898, 74
- Lau, R. M., Hankins, M. J., Han, Y., et al. 2020, ApJ, 900, 190
- Li, A. & Draine, B. T. 2001, ApJ, 554, 778. doi:10.1086/323147
- Magrini, L., Vílchez, J. M., Mampaso, A., et al. 2007, A&A, 470, 865
- Mainzer, A., Bauer, J., Cutri, R. M., et al. 2014, ApJ, 792, 30
- Marchenko, S. V., Moffat, A. F. J., Vacca, W. D., et al. 2002, ApJL, 565, L59. doi:10.1086/339138
- Martínez-González, S., Wünsch, R., Silich, S., et al. 2019, ApJ, 887, 198. doi:10.3847/1538-4357/ab571b
- Massey, P. & Johnson, O. 1998, ApJ, 505, 793
- Meixner, M., Gordon, K. D., Indebetouw, R., et al. 2006, AJ, 132, 2268
- Melena, N. W., Elmegreen, B. G., Hunter, D. A., et al. 2009, AJ, 138, 1203
- Moffat, A. F. J., Niemela, V. S., & Marraco, H. G. 1990, ApJ, 348, 232
- Morris, P. W., Brownsberger, K. R., Conti, P. S., et al. 1993, ApJ, 412, 324
- Moustakas, J., Kennicutt, R. C., Tremonti, C. A., et al. 2010, ApJS, 190, 233
- Muijres, L. E., Vink, J. S., de Koter, A., et al. 2012, A&A, 537, A37
- Neugent, K. F., Massey, P., & Morrell, N. 2018, ApJ, 863, 181
- Perley, D. A. 2019, PASP, 131, 084503
- Pilyugin, L. S., & Thuan, T. X. 2005, ApJ, 631, 231
- Radburn-Smith, D. J., de Jong, R. S., Seth, A. C., et al. 2011, ApJS, 195, 18
- Rajagopal, J., Menut, J.-L., Wallace, D., et al. 2007, ApJ, 671, 2017. doi:10.1086/522515

- Rate, G. & Crowther, P. A. 2020, MNRAS, 493, 1512
- Rayner, J. T., Cushing, M. C., & Vacca, W. D. 2009, ApJS, 185, 289. doi:10.1088/0067-0049/185/2/289
- Riebel, D., Srinivasan, S., Sargent, B., et al. 2012, ApJ, 753, 71
- Rosslowe, C. K. & Crowther, P. A. 2015, MNRAS, 447, 2322
- Sander, A. A. C., Hamann, W.-R., Todt, H., et al. 2019, A&A, 621, A92
- Shappee, B. J. & Stanek, K. Z. 2011, ApJ, 733, 124
- Smith, N. 2014, ARA&A, 52, 487
- Smith, N., Andrews, J. E., Van Dyk, S. D., et al. 2016, MNRAS, 458, 950
- Soulain, A., Millour, F., Lopez, B., et al. 2018, A&A, 618, A108
- Srinivasan, S., Boyer, M. L., Kemper, F., et al. 2016, MNRAS, 457, 2814
- Stevens, I. R., Blondin, J. M., & Pollock, A. M. T. 1992, ApJ, 386, 265
- Temim, T., Dwek, E., Tchernyshyov, K., et al. 2015, ApJ, 799, 158. doi:10.1088/0004-637X/799/2/158
- Torres, A. V., & Massey, P. 1987, ApJS, 65, 459
- Tuthill, P. G., Monnier, J. D., & Danchi, W. C. 1999, Nature, 398, 487
- Tuthill, P. G., Monnier, J. D., Lawrance, N., et al. 2008, ApJ, 675, 698
- Usov, V. V. 1991, MNRAS, 252, 49
- Vacca, W. D., Cushing, M. C., & Rayner, J. T. 2003, PASP, 115, 389
- van der Hucht, K. A., Morris, P. W., Williams, P. M., et al. 1996, A&A, 315, L193
- Veen, P. M., van der Hucht, K. A., Williams, P. M., et al. 1998, A&A, 339, L45

- Véron, P., & Sauvayre, A. 1965, Annales d'Astrophysique, 28, 698
- Vilchez, J. M., Pagel, B. E. J., Diaz, A. I., et al. 1988, MNRAS, 235, 633
- Vink, J. S., de Koter, A., & Lamers, H. J. G. L. M. 2001, A&A, 369, 574. doi:10.1051/0004-6361:20010127
- Werner, M. W., Roellig, T. L., Low, F. J., et al. 2004, ApJS, 154, 1. doi:10.1086/422992
- Williams, P. M., Beattie, D. H., Lee, T. J., et al. 1978, MNRAS, 185, 467. doi:10.1093/mnras/185.3.467
- Williams, P. M., van der Hucht, K. A., & Thé, P. S. 1987, A&A, 182, 91
- Williams, P. M., van der Hucht, K. A., Pollock, A. M. T., et al. 1990, MNRAS, 243, 662
- Williams, P. M., van der Hucht, K. A., The, P. S., et al. 1990, MNRAS, 247, 18P
- Williams, P. M., Marchenko, S. V., Marston, A. P., et al. 2009, MNRAS, 395, 1749
- Williams, P. M., Rauw, G., & van der Hucht, K. A. 2009, MNRAS, 395, 2221
- Williams, P. M., Chu, Y.-H., Gruendl, R. A., et al. 2013, MNRAS, 431, 1160
- Williams, P. M. 2019, MNRAS, 488, 1282
- Wilson, J. C., Eikenberry, S. S., Henderson, C. P., et al. 2003, Proc. SPIE, 4841, 451
- Yukita, M., Swartz, D. A., Tennant, A. F., et al. 2010, AJ, 139, 1066
- Zubko, V. G., Mennella, V., Colangeli, L., et al. 1996, MNRAS, 282, 1321
- Zubko, V. G. 1998, MNRAS, 295, 109
- Zubko, V., Dwek, E., & Arendt, R. G. 2004, ApJS, 152, 211

 ${\bf Table \ 5.} \ Spitzer/{\rm IRAC \ Photometry \ of \ SPIRITS \ Dust-Forming \ WC \ Candidates}$

	- / - `		r	F . 3	r1 r · -			
MJD	$F_{3.6}$ (mJy)	$F_{4.5}$ (mJy)	[3.6]	[4.5]	[3.6] - $[4.5]$	$M_{[3.6]}$	$M_{[4.5]}$	PI (Prog ID)
SPIRITS16ln								
53001.39	0.632 ± 0.030	0.600 ± 0.026	14.12 ± 0.05	13.69 ± 0.05	0.43 ± 0.07	-10.50	-10.93	Houck (63)
53013.72	0.615 ± 0.029	0.593 ± 0.026	14.15 ± 0.05	13.70 ± 0.05	0.45 ± 0.07	-10.47	-10.92	Gehrz (5)
53208.96	0.646 ± 0.030	0.624 ± 0.026	14.10 ± 0.05	13.65 ± 0.05	0.45 ± 0.07	-10.52	-10.97	Gehrz (5)
53233.18	0.646 ± 0.030	0.603 ± 0.026	14.10 ± 0.05	13.69 ± 0.05	0.41 ± 0.07	-10.52	-10.93	Gehrz (5)
53391.68	0.618 ± 0.029	0.597 ± 0.026	14.14 ± 0.05	13.70 ± 0.05	0.45 ± 0.07	-10.48	-10.92	Gehrz (5)
53607.18	0.645 ± 0.030	0.595 ± 0.026	14.10 ± 0.05	13.70 ± 0.05	0.40 ± 0.07	-10.52	-10.92	Gehrz (5)
53770.66	0.621 ± 0.030	0.573 ± 0.026	14.14 ± 0.05	13.74 ± 0.05	0.40 ± 0.07	-10.48	-10.88	Gehrz (5)
57111.70	0.973 ± 0.029	0.979 ± 0.026	13.65 ± 0.03	13.16 ± 0.03	0.49 ± 0.04	-10.97	-11.46	Kasliwal (11063)
57118.84	0.969 ± 0.029	0.971 ± 0.025	13.66 ± 0.03	13.17 ± 0.03	0.49 ± 0.04	-10.96	-11.45	Kasliwal (11063)
57139.32	0.952 ± 0.028	0.942 ± 0.025	13.68 ± 0.03	13.20 ± 0.03	0.47 ± 0.04	-10.94	-11.42	Kasliwal (11063)
57314.62	0.798 ± 0.029	0.777 ± 0.025	13.87 ± 0.04	13.41 ± 0.04	0.46 ± 0.05	-10.75	-11.21	Kasliwal (11063)
57322.09	0.809 ± 0.029	0.780 ± 0.025	13.85 ± 0.04	13.41 ± 0.04	0.45 ± 0.05	-10.77	-11.21	Kasliwal (11063)
57336.48	0.780 ± 0.029	0.770 ± 0.025	13.89 ± 0.04	13.42 ± 0.04	0.47 ± 0.05	-10.73	-11.20	Kasliwal (11063)
57491.30	0.711 ± 0.029	0.682 ± 0.026	13.99 ± 0.04	13.55 ± 0.04	0.44 ± 0.06	-10.63	-11.07	Kasliwal (11063)
SPIRITS19q								
53285.07	0.353 ± 0.009	0.324 ± 0.008	14.75 ± 0.03	14.36 ± 0.03	0.39 ± 0.04	-12.76	-13.15	Van Dyk (226)
53286.42	0.346 ± 0.009	0.328 ± 0.008	14.77 ± 0.03	14.35 ± 0.03	0.42 ± 0.04	-12.74	-13.16	Kennicutt (159)
53290.08	0.346 ± 0.009	0.330 ± 0.009	14.77 ± 0.03	14.34 ± 0.03	0.43 ± 0.04	-12.74	-13.17	Kennicutt (159)
53310.11	0.364 ± 0.008	0.334 ± 0.008	14.72 ± 0.03	14.33 ± 0.03	0.39 ± 0.04	-12.79	-13.18	Van Dyk (226)
53453.94	0.340 ± 0.009	0.311 ± 0.008	14.79 ± 0.03	14.40 ± 0.03	0.39 ± 0.04	-12.72	-13.11	Van Dyk (226)
53663.71	0.347 ± 0.008	0.323 ± 0.008	14.77 ± 0.03	14.36 ± 0.03	0.41 ± 0.04	-12.74	-13.15	Meikle (20256)
53817.89	0.343 ± 0.008	0.318 ± 0.008	14.78 ± 0.03	14.38 ± 0.03	0.40 ± 0.04	-12.73	-13.13	Meikle (20256)
54036.16	0.337 ± 0.009	0.319 ± 0.008	14.80 ± 0.03	14.38 ± 0.03	0.42 ± 0.04	-12.71	-13.13	Meikle (30292)
54039.12	0.306 ± 0.012	0.303 ± 0.014	14.91 ± 0.04	14.43 ± 0.05	0.48 ± 0.07	-12.60	-13.08	Sugerman (30494)
54192.83	0.330 ± 0.008	0.307 ± 0.008	14.82 ± 0.03	14.42 ± 0.03	0.40 ± 0.04	-12.69	-13.09	Sugerman (30494)
54192.84	0.328 ± 0.008	0.310 ± 0.008	14.83 ± 0.03	14.41 ± 0.03	0.42 ± 0.04	-12.68	-13.10	Meikle (30292)
54423.33	0.336 ± 0.008	0.325 ± 0.008	14.80 ± 0.03	14.36 ± 0.03	0.44 ± 0.04	-12.71	-13.15	Sugerman (30494)
54427.14	0.342 ± 0.008	0.326 ± 0.008	14.79 ± 0.03	14.35 ± 0.03	0.44 ± 0.04	-12.72	-13.16	Meixner (40010)
54428.01	0.337 ± 0.009	0.326 ± 0.008	14.80 ± 0.03	14.35 ± 0.03	0.45 ± 0.04	-12.71	-13.16	Kotak (40619)
54563.79	0.341 ± 0.008	0.329 ± 0.008	14.79 ± 0.03	14.34 ± 0.03	0.45 ± 0.04	-12.72	-13.17	Kotak (40619)
54568.21	0.342 ± 0.008	0.321 ± 0.008	14.79 ± 0.03	14.37 ± 0.03	0.42 ± 0.04	-12.72	-13.14	Meixner (40010)
55149.91	0.336 ± 0.009	- ± -	14.81 ± 0.03	- ± -	- ± -	-12.70	_	Freedman (61002)
55168.68	0.345 ± 0.008	- ± -	14.78 ± 0.03	- ± -	- ± -	-12.73	_	Freedman (61002)
55185.89	0.351 ± 0.008	- ± -	14.76 ± 0.03	- ± -	- ± -	-12.75	-	Freedman (61002)
55302.67	0.344 ± 0.008	- ± -	14.78 ± 0.03	- ± -	- ± -	-12.73	-	Freedman (61002)
55339.50	0.350 ± 0.008	- ± -	14.76 ± 0.03	- ± -	- ± -	-12.75	_	Freedman (61002)
55890.71	0.283 ± 0.013	0.318 ± 0.008	14.99 ± 0.05	14.38 ± 0.03	0.61 ± 0.06	-12.52	-13.13	Kochanek (80015)
56092.54	0.356 ± 0.009	0.342 ± 0.007	14.74 ± 0.03	14.30 ± 0.02	0.44 ± 0.04	-12.77	-13.21	Kochanek (80015)

 $Table \ 5 \ continued$

Lau et al.

 Table 5 (continued)

54192.83 0.491 ± 0.018 0.536 ± 0.014 14.39 ± 0.04 13.81 ± 0.03 0.58 ± 0.05 -13.12 -13.70 Sugerman (30494)54192.84 0.484 ± 0.017 0.530 ± 0.014 14.41 ± 0.04 13.83 ± 0.03 0.58 ± 0.05 -13.10 -13.68 Meikle (30292)54423.33 0.469 ± 0.017 0.533 ± 0.014 14.44 ± 0.04 13.82 ± 0.03 0.62 ± 0.05 -13.07 -13.69 Sugerman (30494)54427.14 0.476 ± 0.017 0.538 ± 0.015 14.43 ± 0.04 13.81 ± 0.03 0.62 ± 0.05 -13.08 -13.70 Meixner (40010)54428.01 0.462 ± 0.017 0.525 ± 0.014 14.46 ± 0.04 13.83 ± 0.03 0.63 ± 0.05 -13.08 -13.68 Kotak (40619)54563.79 0.476 ± 0.018 0.511 ± 0.015 14.43 ± 0.04 13.87 ± 0.03 0.56 ± 0.05 -13.09 -13.64 Kotak (40619)54568.21 0.479 ± 0.017 0.545 ± 0.014 14.42 ± 0.04 13.82 ± 0.03 0.63 ± 0.05 -13.09 -13.72 Meixner (40010)55890.71 0.470 ± 0.018 0.533 ± 0.013 14.44 ± 0.04 13.82 ± 0.03 0.62 ± 0.05 -13.07 -13.69 Kochanek (80015)56092.54 0.538 ± 0.017 0.572 ± 0.014 14.29 ± 0.03 13.74 ± 0.03 0.55 ± 0.04 -13.22 -13.77 Kochanek (80015)									
56795.32 0.341 ± 0.008 0.319 ± 0.008 14.79 ± 0.03 14.38 ± 0.03 0.41 ± 0.04 -12.72 -13.13 Kasliwal (10136)56827.40 0.356 ± 0.008 0.321 ± 0.008 14.74 ± 0.03 14.34 ± 0.03 0.44 ± 0.04 -12.77 -13.17 Kasliwal (10163)57061.94 0.336 ± 0.008 0.322 ± 0.008 14.75 ± 0.03 14.33 ± 0.03 0.41 ± 0.04 -12.76 -13.18 Kasliwal (11063)57180.80 0.336 ± 0.009 0.309 ± 0.009 14.80 ± 0.03 14.31 ± 0.03 0.53 ± 0.04 -12.71 -13.18 Kasliwal (11063)57291.79 0.338 ± 0.008 0.351 ± 0.008 14.70 ± 0.02 14.33 ± 0.03 0.37 ± 0.04 -12.81 1.318 Kasliwal (11063)57395.55 0.363 ± 0.009 0.326 ± 0.008 14.72 ± 0.03 14.32 ± 0.03 0.37 ± 0.04 -12.78 -13.18 Kasliwal (11063)57692.00 0.428 ± 0.009 0.408 ± 0.009 14.72 ± 0.03 14.32 ± 0.03 0.40 ± 0.04 -12.78 -13.17 Kasliwal (13053)57792.00 0.428 ± 0.009 0.408 ± 0.009 14.52 ± 0.01 14.32 ± 0.01 0.43 ± 0.01 -14.35 Kasliwal (13053)57892.73 1.443 ± 0.01 1.516 ± 0.009 13.22 ± 0.01 12.66 ± 0.01 0.44 ± 0.01 1.516 ± 0.019 12.39 ± 0.01 0.63 ± 0.01 -14.35 14.95 58907.41 1.527 ± 0.010 1.528 ± 0.010 13.46 ± 0.01 12.59 ± 0.01 0.66 ± 0.01 -14.35 14.95 58697.23 1.5	MJD	F _{3.6} (mJy)	$\overline{F}_{4.5}$ (mJy)	[3.6]	[4.5]	[3.6] - [4.5]	$M_{[3.6]}$	$M_{[4.5]}$	PI (Prog ID)
56827.40 0.356 ± 0.008 0.331 ± 0.008 14.74 ± 0.03 14.34 ± 0.03 0.40 ± 0.04 -12.77 -13.17 Kasiwal (10136)57016.04 0.346 ± 0.008 0.325 ± 0.008 14.75 ± 0.03 14.33 ± 0.03 0.41 ± 0.04 -12.74 -13.15 Kasiwal (11063)57110.06 0.333 ± 0.008 0.332 ± 0.009 14.80 ± 0.03 14.32 ± 0.03 0.32 ± 0.04 -12.74 -13.16 Kasiwal (11063)57201.79 0.338 ± 0.008 0.351 ± 0.008 14.80 ± 0.03 14.27 ± 0.03 0.33 ± 0.04 -12.71 -13.24 Kasiwal (11063)57395.55 0.363 ± 0.009 0.326 ± 0.008 14.72 ± 0.03 14.33 ± 0.03 0.37 ± 0.04 -12.87 -13.18 Kasiwal (11063)57400.70 0.361 ± 0.009 0.326 ± 0.008 14.72 ± 0.03 14.32 ± 0.03 0.40 ± 0.04 -12.77 -13.19 Kasiwal (11063)57409.70 0.361 ± 0.009 0.326 ± 0.008 14.72 ± 0.03 14.34 ± 0.03 0.39 ± 0.04 -12.77 -13.19 Kasiwal (11063)57409.70 0.364 ± 0.009 0.326 ± 0.009 14.72 ± 0.03 14.34 ± 0.03 0.40 ± 0.04 -12.77 -13.19 Kasiwal (11063)57409.70 0.364 ± 0.009 13.62 ± 0.01 14.34 ± 0.01 0.40 ± 0.01 -12.77 -13.49 Kasiwal (11063)57409.70 0.428 ± 0.010 1.56 ± 0.019 14.22 ± 0.01 12.66 ± 0.01 0.41 ± 0.01 -14.29 -14.38 Kasiwal (12033)58120.30 1.434 ± 0.009 13.64 ± 0.01	56671.43	0.358 ± 0.009	0.320 ± 0.008	14.74 ± 0.03	14.37 ± 0.03	0.37 ± 0.04	-12.77	-13.14	Kasliwal (10136)
57061.94 0.346 ± 0.008 0.325 ± 0.008 14.77 ± 0.03 14.36 ± 0.03 0.41 ± 0.04 -12.74 -13.15 Kasliwal (11063)5714.60 0.336 ± 0.008 0.302 ± 0.009 14.80 ± 0.03 14.32 ± 0.03 0.32 ± 0.04 -12.76 -13.18 Kasliwal (11063)57180.80 0.336 ± 0.009 0.309 ± 0.009 14.80 ± 0.03 14.41 ± 0.03 0.37 ± 0.04 -12.71 -13.16 Kasliwal (11063)57385.85 0.370 ± 0.008 0.334 ± 0.008 14.72 ± 0.03 14.33 ± 0.03 0.37 ± 0.04 -12.81 -13.16 Kasliwal (11063)57395.55 0.363 ± 0.008 0.326 ± 0.008 14.72 ± 0.03 14.32 ± 0.03 0.04 ± 0.147 -13.16 Kasliwal (11063)57409.70 0.364 ± 0.009 0.366 ± 0.008 14.72 ± 0.03 14.32 ± 0.03 0.04 ± 0.04 -12.78 -13.16 Kasliwal (11063)57409.70 0.364 ± 0.009 0.366 ± 0.008 14.72 ± 0.03 14.32 ± 0.03 0.04 ± 0.04 -12.78 -13.16 Kasliwal (11063)57409.70 0.428 ± 0.009 0.408 ± 0.009 13.22 ± 0.01 12.68 ± 0.01 0.64 ± 0.01 -14.35 -14.39 Kasliwal (11063)5828.90 1.738 ± 0.010 1.594 ± 0.019 12.29 ± 0.01 0.65 ± 0.01 -14.49 -14.35 Kasliwal (13053)5828.90 1.738 ± 0.010 1.693 ± 0.06 13.22 ± 0.01 12.69 ± 0.01 0.66 ± 0.01 -14.43 -15.12 Kasliwal (14089)5849.28 1.523 ± 0.010 1.693 ± 0.064 <t< td=""><td>56795.32</td><td>0.341 ± 0.008</td><td>0.319 ± 0.008</td><td>14.79 ± 0.03</td><td>14.38 ± 0.03</td><td>0.41 ± 0.04</td><td>-12.72</td><td>-13.13</td><td>Kasliwal (10136)</td></t<>	56795.32	0.341 ± 0.008	0.319 ± 0.008	14.79 ± 0.03	14.38 ± 0.03	0.41 ± 0.04	-12.72	-13.13	Kasliwal (10136)
57174.60 0.353 ± 0.008 0.332 ± 0.008 14.75 ± 0.03 14.33 ± 0.03 0.42 ± 0.04 -12.76 -13.18 Kasliwal (11063)57180.80 0.336 ± 0.009 0.309 ± 0.009 14.41 ± 0.03 0.39 ± 0.04 -12.71 -13.24 Kasliwal (11063)57201.79 0.338 ± 0.008 0.351 ± 0.008 14.72 ± 0.03 14.32 ± 0.03 0.37 ± 0.04 -12.71 -13.24 Kasliwal (11063)57395.55 0.363 ± 0.009 0.326 ± 0.008 14.72 ± 0.03 14.35 ± 0.03 0.37 ± 0.04 -12.78 -13.18 Kasliwal (11063)57190.70 0.364 ± 0.009 0.326 ± 0.008 14.72 ± 0.03 14.35 ± 0.03 0.37 ± 0.04 -12.78 -13.18 Kasliwal (11063)57020.60 0.428 ± 0.009 0.364 ± 0.009 14.72 ± 0.03 14.32 ± 0.03 0.40 ± 0.04 -12.79 -13.19 Kasliwal (13053)57292.60 0.428 ± 0.009 0.408 ± 0.009 13.22 ± 0.01 12.68 ± 0.01 0.44 ± 0.01 -14.49 -15.12 Kasliwal (13053)58293.31 1.434 ± 0.01 1.516 ± 0.009 13.02 ± 0.01 12.50 ± 0.01 0.66 ± 0.01 -14.45 -14.49 -14.55 58492.81 1.522 ± 0.011 1.508 ± 0.01 12.65 ± 0.01 0.66 ± 0.01 -14.45 -14.85 Kasliwal (14089)58657.40 1.277 ± 0.010 1.528 ± 0.010 13.66 ± 0.01 12.68 ± 0.01 -14.15 -14.15 -14.15 58280.72 0.498 ± 0.018 0.513 ± 0.014 14.38 ± 0.04 13.80 ± 0.03 <td>56827.40</td> <td>0.356 ± 0.008</td> <td>0.331 ± 0.008</td> <td>14.74 ± 0.03</td> <td>14.34 ± 0.03</td> <td>0.40 ± 0.04</td> <td>-12.77</td> <td>-13.17</td> <td>Kasliwal (10136)</td>	56827.40	0.356 ± 0.008	0.331 ± 0.008	14.74 ± 0.03	14.34 ± 0.03	0.40 ± 0.04	-12.77	-13.17	Kasliwal (10136)
57180.80 0.336 ± 0.009 0.309 ± 0.009 14.80 ± 0.03 14.41 ± 0.03 0.39 ± 0.04 12.71 -13.10 Kaliwal (11063)5720.79 0.338 ± 0.008 0.351 ± 0.008 14.70 ± 0.02 14.33 ± 0.03 0.37 ± 0.04 -12.81 -13.18 Kaliwal (11063)57385.85 0.364 ± 0.009 0.326 ± 0.008 14.72 ± 0.03 14.33 ± 0.03 0.37 ± 0.04 -12.81 -13.18 Kaliwal (11063)57409.70 0.361 ± 0.008 0.329 ± 0.008 14.72 ± 0.03 14.33 ± 0.03 0.37 ± 0.04 -12.79 -13.16 Kaliwal (11063)57763.83 0.364 ± 0.009 0.336 ± 0.008 14.72 ± 0.03 14.34 ± 0.03 0.40 ± 0.04 -12.79 -13.16 Kaliwal (11053)58129.33 1.443 ± 0.010 1.516 ± 0.009 13.22 ± 0.01 12.68 ± 0.01 0.63 ± 0.01 -14.49 -14.81 Kaliwal (11063)58129.33 1.434 ± 0.010 1.516 ± 0.009 13.22 ± 0.01 12.39 ± 0.01 0.63 ± 0.01 -14.49 -15.12 Kaliwal (11083)58057.74 1.527 ± 0.010 1.592 ± 0.010 12.66 ± 0.01 0.66 ± 0.01 -14.35 -16.18 Kaliwal (11089)58652.03 1.180 ± 0.010 1.494 ± 0.09 13.44 ± 0.01 12.78 ± 0.01 0.68 ± 0.01 -14.35 -16.18 52286.24 0.471 ± 0.017 0.515 ± 0.015 14.44 ± 0.04 13.80 ± 0.03 0.58 ± 0.05 -13.16 Kaliwal (14089)53290.08 0.484 ± 0.017 0.529 ± 0.015 14.44 ± 0.04 $13.80 \pm$	57061.94	0.346 ± 0.008	0.325 ± 0.008	14.77 ± 0.03	14.36 ± 0.03	0.41 ± 0.04	-12.74	-13.15	Kasliwal (11063)
57201.79 0.338 ± 0.008 0.351 ± 0.008 14.80 ± 0.03 14.27 ± 0.03 0.53 ± 0.04 -12.71 -13.24 Kasliwal (1103)57385.55 0.363 ± 0.009 0.326 ± 0.008 14.72 ± 0.03 14.35 ± 0.03 0.37 ± 0.04 -12.79 -13.18 Kasliwal (11063)57395.55 0.363 ± 0.009 0.326 ± 0.008 14.72 ± 0.03 14.34 ± 0.03 0.37 ± 0.04 -12.79 -13.16 Kasliwal (11063)57763.83 0.364 ± 0.009 0.366 ± 0.009 14.72 ± 0.03 14.34 ± 0.03 0.9 ± 0.04 -12.79 -13.16 Kasliwal (13053)57029.00 0.428 ± 0.009 0.408 ± 0.009 13.22 ± 0.01 12.68 ± 0.01 0.54 ± 0.01 -14.49 -15.27 Kasliwal (13053)5828.90 1.738 ± 0.010 1.791 ± 0.009 13.22 ± 0.01 12.56 ± 0.01 0.66 ± 0.01 -14.45 -15.27 Kasliwal (14089)5859.74 1.527 ± 0.010 1.791 ± 0.009 13.46 ± 0.01 12.56 ± 0.01 0.66 ± 0.01 -14.35 -14.88 Kasliwal (14089)5869.73 1.190 ± 0.010 1.49 ± 0.009 13.46 ± 0.01 12.56 ± 0.01 0.66 ± 0.01 -14.35 -13.48 Kasliwal (14089)5828.07 0.498 ± 0.018 0.543 ± 0.014 13.86 ± 0.03 0.58 ± 0.05 -13.13 -13.68 Kennicut (159)53290.08 0.484 ± 0.017 0.529 ± 0.015 14.41 ± 0.04 13.86 ± 0.03 0.58 ± 0.05 -13.07 -13.68 Kennicut (159)53290.08 0.484 ± 0.017 0.529 ± 0.0	57174.60	0.353 ± 0.008	0.332 ± 0.008	14.75 ± 0.03	14.33 ± 0.03	0.42 ± 0.04	-12.76	-13.18	Kasliwal (11063)
57388.85 0.370 ± 0.008 0.334 ± 0.008 14.70 ± 0.02 14.33 ± 0.03 0.37 ± 0.04 -12.81 -13.18 Kasliwal (1103)57395.55 0.363 ± 0.009 0.326 ± 0.008 14.72 ± 0.03 14.35 ± 0.03 0.37 ± 0.04 -12.79 -13.16 Kasliwal (11063)57409.70 0.361 ± 0.009 0.336 ± 0.008 14.72 ± 0.03 14.34 ± 0.03 0.39 ± 0.04 -12.79 -13.17 Kasliwal (11053)57723.60 0.428 ± 0.009 0.408 ± 0.009 14.54 ± 0.02 14.11 ± 0.02 0.43 ± 0.01 -14.29 -14.83 Kasliwal (13053)58129.33 1.443 ± 0.010 1.516 ± 0.009 3.22 ± 0.01 12.68 ± 0.01 0.64 ± 0.01 -14.49 -15.12 Kasliwal (13053)58580.0 1.738 ± 0.010 1.698 ± 0.009 13.02 ± 0.01 12.56 ± 0.01 0.66 ± 0.01 -14.45 -14.83 Kasliwal (14089)58654.02 1.277 ± 0.010 1.698 ± 0.01 13.66 ± 0.01 12.56 ± 0.01 0.66 ± 0.01 -14.15 -14.83 Kasliwal (14089)58657.03 1.89 ± 0.010 1.528 ± 0.010 13.66 ± 0.01 12.68 ± 0.01 0.66 ± 0.05 -13.17 Kasliwal (14089)58657.04 1.277 ± 0.010 1.528 ± 0.010 13.46 ± 0.03 0.58 ± 0.05 -13.13 -13.17 Kasliwal (14089)58657.05 1.898 ± 0.018 0.543 ± 0.014 14.48 ± 0.04 13.80 ± 0.03 0.58 ± 0.05 -13.13 -13.17 Kasliwal (14089)582862.05 0.471 ± 0.017 0.515 ± 0.015 <t< td=""><td>57180.80</td><td>0.336 ± 0.009</td><td>0.309 ± 0.009</td><td>14.80 ± 0.03</td><td>14.41 ± 0.03</td><td>0.39 ± 0.04</td><td>-12.71</td><td>-13.10</td><td>Kasliwal (11063)</td></t<>	57180.80	0.336 ± 0.009	0.309 ± 0.009	14.80 ± 0.03	14.41 ± 0.03	0.39 ± 0.04	-12.71	-13.10	Kasliwal (11063)
57395.55 0.363 ± 0.009 0.326 ± 0.008 14.72 ± 0.03 14.35 ± 0.03 0.37 ± 0.04 -12.79 -13.16 Kasliwal (11063)57409.70 0.361 ± 0.009 0.329 ± 0.008 14.73 ± 0.03 14.34 ± 0.03 0.39 ± 0.04 -12.78 -13.17 Kasliwal (11063)57763.83 0.364 ± 0.009 0.366 ± 0.008 14.72 ± 0.03 14.32 ± 0.03 $0.404 = 0.14$ -12.79 -13.40 Kasliwal (13053)58129.33 1.443 ± 0.010 1.516 ± 0.009 13.22 ± 0.01 12.68 ± 0.01 0.64 ± 0.01 -14.29 -14.38 Kasliwal (13053)58288.90 1.738 ± 0.010 1.980 ± 0.009 13.02 ± 0.01 12.39 ± 0.01 0.66 ± 0.01 -14.49 -15.12 Kasliwal (14089)58654.01 1.277 ± 0.010 1.593 ± 0.008 13.16 ± 0.01 12.56 ± 0.01 0.66 ± 0.01 -14.45 -14.83 Kasliwal (14089)58654.01 1.277 ± 0.010 1.528 ± 0.010 12.68 ± 0.01 0.68 ± 0.01 -14.45 -14.83 Kasliwal (14089)58654.02 1.277 ± 0.010 1.528 ± 0.010 12.68 ± 0.01 0.68 ± 0.01 -14.45 -14.83 Kasliwal (14089)58654.03 0.498 ± 0.018 0.543 ± 0.014 13.86 ± 0.03 0.58 ± 0.05 -13.17 -14.78 Kasliwal (14089)53280.64 0.471 ± 0.017 0.529 ± 0.015 14.41 ± 0.04 13.86 ± 0.03 0.58 ± 0.05 -13.07 -13.65 Kennicutt (159)53280.64 0.471 ± 0.017 0.52 ± 0.014 14.41 ± 0.04	57201.79	0.338 ± 0.008	0.351 ± 0.008	14.80 ± 0.03	14.27 ± 0.03	0.53 ± 0.04	-12.71	-13.24	Kasliwal (11063)
57409.70 0.361 ± 0.008 0.329 ± 0.008 14.73 ± 0.03 14.34 ± 0.03 0.39 ± 0.04 -12.78 -13.17 Kasliwal (1103)57763.83 0.364 ± 0.009 0.336 ± 0.008 14.72 ± 0.03 14.32 ± 0.03 0.40 ± 0.04 -12.79 -13.19 Kasliwal (13053)5792.060 0.428 ± 0.009 0.408 ± 0.009 14.54 ± 0.02 14.11 ± 0.02 0.43 ± 0.03 -12.79 -13.40 Kasliwal (13053)58129.33 1.443 ± 0.010 1.506 ± 0.009 13.22 ± 0.01 12.39 ± 0.01 0.63 ± 0.01 -14.49 -12.78 Kasliwal (13053)5828.90 1.738 ± 0.010 1.908 ± 0.009 13.16 ± 0.01 12.39 ± 0.01 0.66 ± 0.01 -14.49 -12.78 Kasliwal (14089)58549.28 1.523 ± 0.010 1.633 ± 0.008 13.16 ± 0.01 12.56 ± 0.01 0.66 ± 0.01 -14.45 -14.83 Kasliwal (14089)58697.23 1.277 ± 0.010 1.528 ± 0.010 13.44 ± 0.01 12.78 ± 0.01 0.68 ± 0.01 -14.15 -14.83 Kasliwal (14089)5828.07 0.498 ± 0.018 0.543 ± 0.014 14.38 ± 0.04 13.80 ± 0.03 0.58 ± 0.05 -13.13 -13.71 Van Dyk (226)5328.07 0.498 ± 0.018 0.543 ± 0.014 14.43 ± 0.04 13.80 ± 0.03 0.58 ± 0.05 -13.06 -13.06 Kennicut (159)5328.07 0.498 ± 0.017 0.523 ± 0.015 14.41 ± 0.04 13.83 ± 0.03 0.58 ± 0.05 -13.06 -13.06 Kennicut (159)5328.07 0.498 ± 0.017	57388.85	0.370 ± 0.008	0.334 ± 0.008	14.70 ± 0.02	14.33 ± 0.03	0.37 ± 0.04	-12.81	-13.18	Kasliwal (11063)
57763.83 0.364 ± 0.009 0.336 ± 0.008 14.72 ± 0.03 14.32 ± 0.03 0.40 ± 0.04 -12.79 -13.19 Kasliwal (1305)57929.60 0.428 ± 0.009 0.408 ± 0.009 14.54 ± 0.02 14.11 ± 0.02 0.43 ± 0.03 -12.97 -13.40 Kasliwal (13053)58129.33 1.443 ± 0.010 1.516 ± 0.009 13.22 ± 0.01 12.28 ± 0.01 0.54 ± 0.01 -14.29 -14.83 Kasliwal (13053)58289.00 1.738 ± 0.010 1.980 ± 0.009 13.02 ± 0.01 12.250 ± 0.01 0.66 ± 0.01 -14.35 -1.50 Kasliwal (14089)58549.28 1.523 ± 0.010 1.693 ± 0.008 13.16 ± 0.01 12.56 ± 0.01 0.60 ± 0.01 -14.35 -1.49 Kasliwal (14089)58655.40 1.277 ± 0.010 1.528 ± 0.010 13.36 ± 0.01 12.68 ± 0.01 0.68 ± 0.01 -14.35 -14.78 Kasliwal (14089)58697.23 1.180 ± 0.010 1.449 ± 0.009 13.44 ± 0.01 12.73 ± 0.01 0.71 ± 0.01 -14.78 Kasliwal (14089)53286.42 0.471 ± 0.017 0.515 ± 0.015 14.44 ± 0.04 13.80 ± 0.03 0.58 ± 0.05 -13.13 -13.71 Van Dyk (226)53286.31 0.476 ± 0.018 0.538 ± 0.014 14.43 ± 0.04 13.81 ± 0.03 0.62 ± 0.05 -13.08 -13.68 Kennicutt (159)53290.08 0.484 ± 0.017 0.529 ± 0.015 14.41 ± 0.04 13.89 ± 0.03 0.57 ± 0.05 -13.06 -13.69 Kennicutt (159)53453.94 0.461 ± 0.017 0	57395.55	0.363 ± 0.009	0.326 ± 0.008	14.72 ± 0.03	14.35 ± 0.03	0.37 ± 0.04	-12.79	-13.16	Kasliwal (11063)
57929.60 0.428 ± 0.009 0.408 ± 0.009 14.54 ± 0.02 14.11 ± 0.02 0.43 ± 0.03 -12.97 -13.40 Kasliwal (1305)58129.33 1.443 ± 0.010 1.516 ± 0.009 13.22 ± 0.01 12.68 ± 0.01 0.54 ± 0.01 -14.29 -14.83 Kasliwal (1305)58288.90 1.738 ± 0.010 1.980 ± 0.009 13.02 ± 0.01 12.59 ± 0.01 0.66 ± 0.01 -14.49 -15.12 Kasliwal (14089)58549.28 1.523 ± 0.010 1.693 ± 0.008 13.16 ± 0.01 12.56 ± 0.01 0.66 ± 0.01 -14.45 -14.48 Kasliwal (14089)5865.40 1.277 ± 0.010 1.288 ± 0.01 12.68 ± 0.01 0.66 ± 0.01 -14.45 -14.48 Kasliwal (14089)58697.23 1.180 ± 0.010 1.449 ± 0.009 13.44 ± 0.01 12.73 ± 0.01 0.71 ± 0.01 -14.07 -14.78 Kasliwal (14089)52285.07 0.498 ± 0.018 0.543 ± 0.014 14.38 ± 0.04 13.80 ± 0.03 0.58 ± 0.05 -13.13 -13.71 Van Dyk (226)53286.42 0.471 ± 0.017 0.515 ± 0.015 14.41 ± 0.04 13.81 ± 0.03 0.52 ± 0.05 -13.06 $A.70$ $An Dyk (226)$ 5330.11 0.476 ± 0.018 0.538 ± 0.014 14.43 ± 0.04 13.81 ± 0.03 0.52 ± 0.05 -13.06 $A.70$ $An Dyk (226)$ 5345.394 0.461 ± 0.017 0.556 ± 0.014 14.45 ± 0.04 13.89 ± 0.03 0.57 ± 0.05 -13.06 $A.70$ $An Dyk (226)$ 5345.394 0.466 ± 0.017 0.531 ± 0.014 <	57409.70	0.361 ± 0.008	0.329 ± 0.008	14.73 ± 0.03	14.34 ± 0.03	0.39 ± 0.04	-12.78	-13.17	Kasliwal (11063)
58129.33 1.443 ± 0.01 1.516 ± 0.00 13.22 ± 0.01 12.68 ± 0.01 0.54 ± 0.01 $1.4.29$ 14.38 Kaslival (1303) 58288.90 1.738 ± 0.01 1.980 ± 0.009 13.02 ± 0.01 12.39 ± 0.01 0.63 ± 0.01 14.49 15.12 Kaslival (1408) 58507.74 1.527 ± 0.010 1.693 ± 0.008 13.16 ± 0.01 12.50 ± 0.01 0.66 ± 0.01 14.35 14.95 Kaslival (1408) 58697.23 1.277 ± 0.010 1.528 ± 0.010 13.36 ± 0.01 12.68 ± 0.01 0.68 ± 0.01 -14.15 -14.38 Kaslival (1408) 58697.23 1.80 ± 0.010 1.449 ± 0.009 13.44 ± 0.01 12.73 ± 0.01 0.71 ± 0.01 -14.07 -14.78 Kaslival (1408) 58285.07 0.498 ± 0.018 0.543 ± 0.014 14.38 ± 0.04 13.80 ± 0.03 0.58 ± 0.05 -13.13 -13.71 Van Dyk (226) 53285.04 0.471 ± 0.017 0.515 ± 0.015 14.44 ± 0.04 13.80 ± 0.03 0.58 ± 0.05 -13.06 -13.66 Kennicutt (159) 53290.08 0.484 ± 0.017 0.529 ± 0.015 14.41 ± 0.04 13.81 ± 0.03 0.65 ± 0.05 -13.06 -13.06 $A62$ 53453.94 0.461 ± 0.017 0.529 ± 0.015 14.41 ± 0.04 13.89 ± 0.03 0.57 ± 0.5 -13.06 -13.06 $A62$ 53453.94 0.461 ± 0.017 0.529 ± 0.015 14.45 ± 0.04 13.89 ± 0.03 0.64 ± 0.05 -13.06 $A62$ $A62$ 53453.94 0.461 ± 0.017 $0.554 \pm 0.$	57763.83	0.364 ± 0.009	0.336 ± 0.008	14.72 ± 0.03	14.32 ± 0.03	0.40 ± 0.04	-12.79	-13.19	Kasliwal (13053)
58288.90 1.738 ± 0.010 1.980 ± 0.009 13.02 ± 0.01 12.39 ± 0.01 0.63 ± 0.01 -14.49 -15.12 Kasliwal (1305) 58507.74 1.527 ± 0.010 1.691 ± 0.009 13.16 ± 0.01 12.50 ± 0.01 0.66 ± 0.01 -14.35 -15.01 Kasliwal (14089) 58549.28 1.227 ± 0.010 1.528 ± 0.010 13.36 ± 0.01 12.56 ± 0.01 0.60 ± 0.01 -14.35 -14.95 Kasliwal (14089) 58697.23 1.180 ± 0.01 1.49 ± 0.009 13.44 ± 0.01 12.73 ± 0.01 0.71 ± 0.01 -14.78 Kasliwal (14089) 53285.07 0.498 ± 0.018 0.543 ± 0.014 14.38 ± 0.04 13.80 ± 0.03 0.58 ± 0.05 -13.13 -13.71 Van Dyk (226) 53285.07 0.498 ± 0.018 0.543 ± 0.014 14.43 ± 0.04 13.80 ± 0.03 0.58 ± 0.05 -13.10 -13.68 Kennicutt (159) 53290.08 0.484 ± 0.017 0.529 ± 0.015 14.41 ± 0.04 13.83 ± 0.03 0.58 ± 0.05 -13.10 -13.68 Kennicutt (159) 53310.11 0.476 ± 0.018 0.538 ± 0.014 14.43 ± 0.04 13.81 ± 0.03 0.62 ± 0.05 -13.08 -13.62 Van Dyk (226) 53453.94 0.461 ± 0.017 0.592 ± 0.014 14.45 ± 0.04 13.89 ± 0.03 0.64 ± 0.05 -13.06 -13.69 Meikle (20256) 53417.89 0.466 ± 0.017 0.514 ± 0.02 14.45 ± 0.04 13.82 ± 0.03 0.64 ± 0.05 -13.06 -13.69 Meikle (20256) 54039.12 0.466 ± 0.01	57929.60	0.428 ± 0.009	0.408 ± 0.009	14.54 ± 0.02	14.11 ± 0.02	0.43 ± 0.03	-12.97	-13.40	Kasliwal (13053)
58507.74 1.527 ± 0.010 1.791 ± 0.009 13.16 ± 0.01 12.50 ± 0.01 0.66 ± 0.01 -14.35 -15.01 Kasliwal (14089)58549.28 1.523 ± 0.010 1.693 ± 0.008 13.16 ± 0.01 12.56 ± 0.01 0.60 ± 0.01 -14.35 -14.95 Kasliwal (14089)58657.23 1.180 ± 0.010 1.449 ± 0.009 13.44 ± 0.01 12.73 ± 0.01 0.68 ± 0.01 -14.15 -14.83 Kasliwal (14089)58697.23 1.180 ± 0.010 1.449 ± 0.009 13.44 ± 0.01 12.73 ± 0.01 0.71 ± 0.01 -14.07 -14.78 Kasliwal (14089)58285.07 0.498 ± 0.018 0.543 ± 0.014 14.38 ± 0.04 13.80 ± 0.03 0.58 ± 0.05 -13.13 -13.71 Van Dyk (226)53286.42 0.471 ± 0.017 0.515 ± 0.015 14.41 ± 0.04 13.86 ± 0.03 0.58 ± 0.05 -13.10 -13.65 Kennicutt (159)53290.08 0.484 ± 0.017 0.529 ± 0.015 14.41 ± 0.04 13.83 ± 0.03 0.62 ± 0.05 -13.06 Kennicutt (159)53453.94 0.461 ± 0.017 0.502 ± 0.014 14.43 ± 0.04 13.89 ± 0.03 0.57 ± 0.05 -13.06 13.62 Van Dyk (226)53663.71 0.475 ± 0.017 0.554 ± 0.014 14.45 ± 0.04 13.82 ± 0.03 0.64 ± 0.05 -13.06 -13.69 Meikle (20256)54036.16 0.465 ± 0.017 0.540 ± 0.015 14.45 ± 0.04 13.81 ± 0.03 0.64 ± 0.05 -13.06 -13.70 Meikle (20256)54033.12 0.466 ± 0.017 $0.534 \pm$	58129.33	1.443 ± 0.010	1.516 ± 0.009	13.22 ± 0.01	12.68 ± 0.01	0.54 ± 0.01	-14.29	-14.83	Kasliwal (13053)
58549.281.523 \pm 0.0101.693 \pm 0.00813.16 \pm 0.0112.56 \pm 0.010.60 \pm 0.01-14.35-14.95Kasliwal (14089)58655.401.277 \pm 0.0101.528 \pm 0.01013.36 \pm 0.0112.68 \pm 0.010.68 \pm 0.01-14.15-14.83Kasliwal (14089)58697.231.180 \pm 0.0101.449 \pm 0.00913.44 \pm 0.0112.73 \pm 0.010.71 \pm 0.01-14.07-14.78Kasliwal (14089)5285.070.498 \pm 0.0180.543 \pm 0.01414.38 \pm 0.0413.80 \pm 0.030.58 \pm 0.05-13.03-13.65Kennicutt (159)53286.420.471 \pm 0.0170.515 \pm 0.01514.41 \pm 0.0413.83 \pm 0.030.58 \pm 0.05-13.07-13.66Kennicutt (159)53290.080.484 \pm 0.0170.592 \pm 0.01514.41 \pm 0.0413.83 \pm 0.030.58 \pm 0.05-13.08-13.07Van Dyk (226)53453.940.461 \pm 0.0170.502 \pm 0.01414.43 \pm 0.0413.81 \pm 0.030.62 \pm 0.05-13.08-13.62Van Dyk (226)53663.710.475 \pm 0.0170.556 \pm 0.01414.43 \pm 0.0413.81 \pm 0.030.63 \pm 0.05-13.06-13.69Meikle (20256)54036.160.465 \pm 0.0170.514 \pm 0.0113.84 \pm 0.030.64 \pm 0.05-13.06-13.69Meikle (20256)54036.160.465 \pm 0.0170.514 \pm 0.0213.81 \pm 0.030.64 \pm 0.05-13.06-13.69Meikle (20256)54036.160.465 \pm 0.0170.534 \pm 0.01414.43 \pm 0.0413.83 \pm 0.030.58 \pm 0.	58288.90	1.738 ± 0.010	1.980 ± 0.009	13.02 ± 0.01	12.39 ± 0.01	0.63 ± 0.01	-14.49	-15.12	Kasliwal (13053)
58655.40 1.277 ± 0.010 1.528 ± 0.010 13.36 ± 0.01 12.68 ± 0.01 0.68 ± 0.01 -14.15 -14.83 Kasliwal (14089) 58697.23 1.180 ± 0.010 1.449 ± 0.009 13.44 ± 0.01 12.73 ± 0.01 0.71 ± 0.01 -14.07 -14.78 Kasliwal (14089) $591R17516df$ 53285.07 0.498 ± 0.018 0.543 ± 0.014 14.38 ± 0.04 13.80 ± 0.03 0.58 ± 0.05 -13.13 -13.71 Van Dyk (226) 53285.42 0.471 ± 0.017 0.515 ± 0.015 14.44 ± 0.04 13.83 ± 0.03 0.58 ± 0.05 -13.10 -13.68 Kennicutt (159) 53290.08 0.484 ± 0.017 0.529 ± 0.015 14.41 ± 0.04 13.83 ± 0.03 0.58 ± 0.05 -13.10 -13.68 Kennicutt (159) 53310.11 0.476 ± 0.018 0.538 ± 0.014 14.43 ± 0.04 13.81 ± 0.03 0.62 ± 0.05 -13.06 -13.62 Van Dyk (226) 53453.94 0.461 ± 0.017 0.556 ± 0.014 14.45 ± 0.04 13.89 ± 0.03 0.57 ± 0.05 -13.06 -13.62 Van Dyk (226) 53663.71 0.475 ± 0.017 0.556 ± 0.014 14.45 ± 0.04 13.82 ± 0.03 0.66 ± 0.05 -13.06 -13.69 Meikle (20256) 5301.61 0.466 ± 0.017 0.531 ± 0.014 14.45 ± 0.04 13.81 ± 0.03 0.64 ± 0.05 -13.06 -13.69 Meikle (20256) 54039.12 0.466 ± 0.017 0.531 ± 0.014 14.45 ± 0.04 13.81 ± 0.03 0.64 ± 0.05 -13.06 -13.07 Meikle (30292) <tr< td=""><td>58507.74</td><td>1.527 ± 0.010</td><td>1.791 ± 0.009</td><td>13.16 ± 0.01</td><td>12.50 ± 0.01</td><td>0.66 ± 0.01</td><td>-14.35</td><td>-15.01</td><td>Kasliwal (14089)</td></tr<>	58507.74	1.527 ± 0.010	1.791 ± 0.009	13.16 ± 0.01	12.50 ± 0.01	0.66 ± 0.01	-14.35	-15.01	Kasliwal (14089)
58697.23 1.180 ± 0.010 1.449 ± 0.009 13.44 ± 0.01 12.73 ± 0.01 0.71 ± 0.01 -14.07 -14.78 Kasliwal (14089)SPIRITS16df53285.07 0.498 ± 0.018 0.543 ± 0.014 14.38 ± 0.04 13.80 ± 0.03 0.58 ± 0.05 -13.13 -13.71 Van Dyk (226)53286.42 0.471 ± 0.017 0.515 ± 0.015 14.44 ± 0.04 13.86 ± 0.03 0.58 ± 0.05 -13.07 -13.65 Kennicutt (159)53290.08 0.484 ± 0.017 0.529 ± 0.015 14.41 ± 0.04 13.83 ± 0.03 0.58 ± 0.05 -13.06 -13.68 Kennicutt (159)53310.11 0.476 ± 0.018 0.538 ± 0.014 14.43 ± 0.04 13.81 ± 0.03 0.62 ± 0.05 -13.08 -13.62 Van Dyk (226)53663.71 0.475 ± 0.017 0.556 ± 0.014 14.43 ± 0.04 13.77 ± 0.03 0.66 ± 0.05 -13.06 -13.69 Meikle (20256)53817.89 0.466 ± 0.017 0.512 ± 0.020 14.54 ± 0.04 13.81 ± 0.03 0.64 ± 0.05 -13.06 -13.69 Meikle (30292)54036.16 0.465 ± 0.017 0.512 ± 0.020 14.54 ± 0.04 13.81 ± 0.03 0.64 ± 0.05 -13.06 -13.69 Meikle (30292)54039.12 0.429 ± 0.019 0.512 ± 0.020 14.54 ± 0.04 13.81 ± 0.03 0.58 ± 0.05 -13.10 -13.68 Meikle (30292)541333 0.491 ± 0.018 0.536 ± 0.014 14.43 ± 0.04 13.81 ± 0.03 0.58 ± 0.05 -13.06 Sugerman (30494)54192.84	58549.28	1.523 ± 0.010	1.693 ± 0.008	13.16 ± 0.01	12.56 ± 0.01	0.60 ± 0.01	-14.35	-14.95	Kasliwal (14089)
SPIRITS16df53285.07 0.498 ± 0.018 0.543 ± 0.014 14.38 ± 0.04 13.80 ± 0.03 0.58 ± 0.05 -13.13 -13.71 Van Dyk (226)53286.42 0.471 ± 0.017 0.515 ± 0.015 14.44 ± 0.04 13.86 ± 0.03 0.58 ± 0.05 -13.07 -13.65 Kennicutt (159)53290.08 0.484 ± 0.017 0.529 ± 0.015 14.41 ± 0.04 13.83 ± 0.03 0.58 ± 0.05 -13.07 -13.68 Kennicutt (159)53310.11 0.476 ± 0.018 0.538 ± 0.014 14.43 ± 0.04 13.81 ± 0.03 0.62 ± 0.05 -13.08 -13.70 Van Dyk (226)53453.94 0.461 ± 0.017 0.502 ± 0.014 14.43 ± 0.04 13.89 ± 0.03 0.57 ± 0.05 -13.06 -13.62 Van Dyk (226)53663.71 0.475 ± 0.017 0.556 ± 0.014 14.43 ± 0.04 13.87 ± 0.03 0.66 ± 0.05 -13.06 -13.69 Meikle (20256)53817.89 0.466 ± 0.017 0.531 ± 0.014 14.45 ± 0.04 13.82 ± 0.03 0.63 ± 0.05 -13.06 -13.69 Meikle (30292)54036.16 0.465 ± 0.017 0.540 ± 0.015 14.45 ± 0.04 13.81 ± 0.03 0.64 ± 0.05 -13.06 -13.70 Meikle (30292)54039.12 0.429 ± 0.019 0.512 ± 0.020 14.54 ± 0.05 13.86 ± 0.04 0.68 ± 0.05 -13.10 -13.68 Meikle (30292)5423.33 0.491 ± 0.018 0.536 ± 0.014 14.39 ± 0.04 13.81 ± 0.03 0.58 ± 0.05 -13.10 -13.69 Sugerman (30494) <t< td=""><td>58655.40</td><td>1.277 ± 0.010</td><td>1.528 ± 0.010</td><td>13.36 ± 0.01</td><td>12.68 ± 0.01</td><td>0.68 ± 0.01</td><td>-14.15</td><td>-14.83</td><td>Kasliwal (14089)</td></t<>	58655.40	1.277 ± 0.010	1.528 ± 0.010	13.36 ± 0.01	12.68 ± 0.01	0.68 ± 0.01	-14.15	-14.83	Kasliwal (14089)
53285.070.498 ± 0.0180.543 ± 0.01414.38 ± 0.0413.80 ± 0.030.58 ± 0.05-13.13-13.71Van Dyk (226)53286.420.471 ± 0.0170.515 ± 0.01514.44 ± 0.0413.86 ± 0.030.58 ± 0.05-13.00-13.68Kennicutt (159)53290.080.484 ± 0.0170.529 ± 0.01514.41 ± 0.0413.83 ± 0.030.58 ± 0.05-13.08-13.70Van Dyk (226)53310.110.476 ± 0.0180.538 ± 0.01414.43 ± 0.0413.89 ± 0.030.57 ± 0.05-13.08-13.68Kennicutt (159)53453.940.461 ± 0.0170.502 ± 0.01414.43 ± 0.0413.89 ± 0.030.57 ± 0.05-13.08-13.62Van Dyk (226)53663.710.475 ± 0.0170.556 ± 0.01414.43 ± 0.0413.82 ± 0.030.66 ± 0.05-13.08-13.69Meikle (20256)53817.890.466 ± 0.0170.531 ± 0.01414.45 ± 0.0413.81 ± 0.030.64 ± 0.05-13.06-13.69Meikle (30292)54036.160.465 ± 0.0170.540 ± 0.01514.45 ± 0.0413.81 ± 0.030.64 ± 0.05-13.1013.65Sugerman (30494)54192.830.491 ± 0.0180.536 ± 0.01414.43 ± 0.0413.81 ± 0.030.58 ± 0.05-13.10-13.69Sugerman (30494)54192.840.469 ± 0.0170.533 ± 0.01414.41 ± 0.0413.82 ± 0.030.62 ± 0.05-13.08-13.70Meikle (30292)54423.330.469 ± 0.0170.533 ± 0.01514.43 ± 0.0413.81 ± 0.030.62 ± 0.05-13.08-13.69Sugerman (30494) <td>58697.23</td> <td>1.180 ± 0.010</td> <td>1.449 ± 0.009</td> <td>13.44 ± 0.01</td> <td>12.73 ± 0.01</td> <td>0.71 ± 0.01</td> <td>-14.07</td> <td>-14.78</td> <td>Kasliwal (14089)</td>	58697.23	1.180 ± 0.010	1.449 ± 0.009	13.44 ± 0.01	12.73 ± 0.01	0.71 ± 0.01	-14.07	-14.78	Kasliwal (14089)
53286.42 0.471 ± 0.017 0.515 ± 0.015 14.44 ± 0.04 13.86 ± 0.03 0.58 ± 0.05 -13.07 -13.65 Kennicutt (159)53290.08 0.484 ± 0.017 0.529 ± 0.015 14.41 ± 0.04 13.83 ± 0.03 0.58 ± 0.05 -13.10 -13.68 Kennicutt (159)53310.11 0.476 ± 0.018 0.538 ± 0.014 14.43 ± 0.04 13.81 ± 0.03 0.62 ± 0.05 -13.08 -13.62 Van Dyk (226)53453.94 0.461 ± 0.017 0.502 ± 0.014 14.46 ± 0.04 13.89 ± 0.03 0.57 ± 0.05 -13.06 -13.62 Van Dyk (226)53663.71 0.475 ± 0.017 0.556 ± 0.014 14.43 ± 0.04 13.77 ± 0.03 0.66 ± 0.05 -13.06 -13.69 Meikle (20256)53817.89 0.466 ± 0.017 0.531 ± 0.014 14.45 ± 0.04 13.82 ± 0.03 0.63 ± 0.05 -13.06 -13.69 Meikle (20256)54036.16 0.465 ± 0.017 0.540 ± 0.015 14.45 ± 0.04 13.81 ± 0.03 0.64 ± 0.05 -13.06 -13.70 Meikle (20256)54039.12 0.429 ± 0.019 0.512 ± 0.020 14.54 ± 0.05 13.86 ± 0.04 0.68 ± 0.06 -12.97 -13.65 Sugerman (30494)54192.83 0.491 ± 0.018 0.536 ± 0.014 14.43 ± 0.04 13.81 ± 0.03 0.58 ± 0.05 -13.07 -13.69 Meikle (30292)5423.33 0.469 ± 0.017 0.533 ± 0.014 14.44 ± 0.04 13.83 ± 0.03 0.52 ± 0.05 -13.06 -13.08 -13.69 Sugerman (30494)54428.01 0	SPIRITS16df								
53290.08 0.484 ± 0.017 0.529 ± 0.015 14.41 ± 0.04 13.83 ± 0.03 0.58 ± 0.05 -13.10 -13.68 Kennicut (159)53310.11 0.476 ± 0.018 0.538 ± 0.014 14.43 ± 0.04 13.81 ± 0.03 0.62 ± 0.05 -13.08 -13.70 Van Dyk (226)53453.94 0.461 ± 0.017 0.502 ± 0.014 14.46 ± 0.04 13.89 ± 0.03 0.57 ± 0.05 -13.06 -13.62 Van Dyk (226)53663.71 0.475 ± 0.017 0.556 ± 0.014 14.43 ± 0.04 13.77 ± 0.03 0.66 ± 0.05 -13.06 -13.69 Meikle (20256)53817.89 0.466 ± 0.017 0.531 ± 0.014 14.45 ± 0.04 13.82 ± 0.03 0.63 ± 0.05 -13.06 -13.69 Meikle (20256)54036.16 0.465 ± 0.017 0.540 ± 0.015 14.45 ± 0.04 13.81 ± 0.03 0.64 ± 0.05 -13.06 -13.70 Meikle (30292)54039.12 0.429 ± 0.019 0.512 ± 0.020 14.54 ± 0.05 13.86 ± 0.04 0.68 ± 0.06 -12.97 -13.65 Sugerman (30494)54192.83 0.491 ± 0.018 0.536 ± 0.014 14.43 ± 0.04 13.83 ± 0.03 0.58 ± 0.05 -13.10 -13.68 Meikle (30292)54423.33 0.469 ± 0.017 0.533 ± 0.014 14.44 ± 0.04 13.83 ± 0.03 0.62 ± 0.05 -13.06 Sugerman (30494)54428.01 0.462 ± 0.017 0.538 ± 0.015 14.43 ± 0.04 13.83 ± 0.03 0.62 ± 0.05 -13.08 -13.68 Kotak (40619)54428.01 0.462 ± 0.017 0.525 ± 0.014	53285.07	0.498 ± 0.018	0.543 ± 0.014	14.38 ± 0.04	13.80 ± 0.03	0.58 ± 0.05	-13.13	-13.71	Van Dyk (226)
53310.11 0.476 ± 0.018 0.538 ± 0.014 14.43 ± 0.04 13.81 ± 0.03 0.62 ± 0.05 -13.08 -13.70 Van Dyk (226)53453.94 0.461 ± 0.017 0.502 ± 0.014 14.46 ± 0.04 13.89 ± 0.03 0.57 ± 0.05 -13.08 -13.74 Meikle (2026)53663.71 0.475 ± 0.017 0.556 ± 0.014 14.43 ± 0.04 13.77 ± 0.03 0.66 ± 0.05 -13.08 -13.74 Meikle (2026)53817.89 0.466 ± 0.017 0.531 ± 0.014 14.45 ± 0.04 13.82 ± 0.03 0.63 ± 0.05 -13.06 -13.69 Meikle (20256)54036.16 0.465 ± 0.017 0.540 ± 0.015 14.45 ± 0.04 13.81 ± 0.03 0.64 ± 0.05 -13.06 -13.70 Meikle (30292)54039.12 0.429 ± 0.019 0.512 ± 0.020 14.54 ± 0.05 13.86 ± 0.04 0.68 ± 0.06 -12.97 -13.65 Sugerman (30494)54192.83 0.491 ± 0.018 0.536 ± 0.014 14.49 ± 0.04 13.81 ± 0.03 0.58 ± 0.05 -13.10 -13.69 Sugerman (30494)54192.84 0.484 ± 0.017 0.533 ± 0.014 14.44 ± 0.04 13.83 ± 0.03 0.58 ± 0.05 -13.06 -13.70 Meikle (30292)54423.33 0.469 ± 0.017 0.538 ± 0.015 14.43 ± 0.04 13.81 ± 0.03 0.62 ± 0.05 -13.06 -13.69 Sugerman (30494)54427.14 0.476 ± 0.017 0.538 ± 0.015 14.43 ± 0.04 13.81 ± 0.03 0.62 ± 0.05 -13.08 -13.70 Meixner (40010)54563.79 0.476 ± 0.018 <td>53286.42</td> <td>0.471 ± 0.017</td> <td>0.515 ± 0.015</td> <td>14.44 ± 0.04</td> <td>13.86 ± 0.03</td> <td>0.58 ± 0.05</td> <td>-13.07</td> <td>-13.65</td> <td>Kennicutt (159)</td>	53286.42	0.471 ± 0.017	0.515 ± 0.015	14.44 ± 0.04	13.86 ± 0.03	0.58 ± 0.05	-13.07	-13.65	Kennicutt (159)
53453.94 0.461 ± 0.017 0.502 ± 0.014 14.46 ± 0.04 13.89 ± 0.03 0.57 ± 0.05 -13.05 -13.62 Van Dyk (226)53663.71 0.475 ± 0.017 0.556 ± 0.014 14.43 ± 0.04 13.77 ± 0.03 0.66 ± 0.05 -13.08 -13.74 Meikle (20256)53817.89 0.466 ± 0.017 0.531 ± 0.014 14.45 ± 0.04 13.82 ± 0.03 0.63 ± 0.05 -13.06 -13.69 Meikle (20256)54036.16 0.465 ± 0.017 0.540 ± 0.015 14.45 ± 0.04 13.81 ± 0.03 0.64 ± 0.05 -13.06 -13.70 Meikle (30292)54039.12 0.429 ± 0.019 0.512 ± 0.020 14.54 ± 0.05 13.86 ± 0.04 0.68 ± 0.06 -12.97 -13.65 Sugerman (30494)54192.83 0.491 ± 0.018 0.536 ± 0.014 14.43 ± 0.04 13.83 ± 0.03 0.58 ± 0.05 -13.10 -13.68 Meikle (30292)54423.33 0.469 ± 0.017 0.533 ± 0.014 14.41 ± 0.04 13.83 ± 0.03 0.62 ± 0.05 -13.07 -13.68 Meikle (30494)54427.14 0.476 ± 0.017 0.538 ± 0.015 14.43 ± 0.04 13.81 ± 0.03 0.62 ± 0.05 -13.08 -13.64 Meixner (40010)54563.79 0.476 ± 0.017 0.525 ± 0.014 14.43 ± 0.04 13.87 ± 0.03 0.63 ± 0.05 -13.08 -13.64 Kotak (40619)54568.21 0.479 ± 0.017 0.545 ± 0.014 14.42 ± 0.04 13.87 ± 0.03 0.63 ± 0.05 -13.09 -13.69 Meixner (40010)55890.71 0.470 ± 0.018	53290.08	0.484 ± 0.017	0.529 ± 0.015	14.41 ± 0.04	13.83 ± 0.03	0.58 ± 0.05	-13.10	-13.68	Kennicutt (159)
53663.71 0.475 ± 0.017 0.556 ± 0.014 14.43 ± 0.04 13.77 ± 0.03 0.66 ± 0.05 -13.08 -13.74 Meikle (20256)53817.89 0.466 ± 0.017 0.531 ± 0.014 14.45 ± 0.04 13.82 ± 0.03 0.63 ± 0.05 -13.06 -13.69 Meikle (20256)54036.16 0.465 ± 0.017 0.540 ± 0.015 14.45 ± 0.04 13.81 ± 0.03 0.64 ± 0.05 -13.06 -13.70 Meikle (30292)54039.12 0.429 ± 0.019 0.512 ± 0.020 14.54 ± 0.05 13.86 ± 0.04 0.68 ± 0.06 -12.97 -13.65 Sugerman (30494)54192.83 0.491 ± 0.018 0.536 ± 0.014 14.39 ± 0.04 13.81 ± 0.03 0.58 ± 0.05 -13.10 -13.68 Meikle (30292)5423.33 0.469 ± 0.017 0.530 ± 0.014 14.41 ± 0.04 13.83 ± 0.03 0.52 ± 0.05 -13.06 -13.69 Sugerman (30494)54127.14 0.476 ± 0.017 0.538 ± 0.015 14.43 ± 0.04 13.82 ± 0.03 0.62 ± 0.05 -13.08 -13.70 Meikle (30292)54428.01 0.462 ± 0.017 0.538 ± 0.015 14.43 ± 0.04 13.83 ± 0.03 0.62 ± 0.05 -13.08 -13.68 Kotak (40619)54563.79 0.476 ± 0.018 0.511 ± 0.015 14.43 ± 0.04 13.87 ± 0.03 0.63 ± 0.05 -13.09 -13.64 Kotak (40619)54568.21 0.479 ± 0.017 0.545 ± 0.014 14.42 ± 0.04 13.82 ± 0.03 0.63 ± 0.05 -13.09 -13.69 Kochanek (80015)56092.54 0.538 ± 0.017 <td>53310.11</td> <td>0.476 ± 0.018</td> <td>0.538 ± 0.014</td> <td>14.43 ± 0.04</td> <td>13.81 ± 0.03</td> <td>0.62 ± 0.05</td> <td>-13.08</td> <td>-13.70</td> <td>Van Dyk (226)</td>	53310.11	0.476 ± 0.018	0.538 ± 0.014	14.43 ± 0.04	13.81 ± 0.03	0.62 ± 0.05	-13.08	-13.70	Van Dyk (226)
53817.89 0.466 ± 0.017 0.531 ± 0.014 14.45 ± 0.04 13.82 ± 0.03 0.63 ± 0.05 -13.06 -13.69 Meikle (20256)54036.16 0.465 ± 0.017 0.540 ± 0.015 14.45 ± 0.04 13.81 ± 0.03 0.64 ± 0.05 -13.06 -13.70 Meikle (30292)54039.12 0.429 ± 0.019 0.512 ± 0.020 14.54 ± 0.05 13.86 ± 0.04 0.68 ± 0.06 -12.97 -13.65 Sugerman (30494)54192.83 0.491 ± 0.018 0.536 ± 0.014 14.39 ± 0.04 13.81 ± 0.03 0.58 ± 0.05 -13.10 -13.68 Meikle (30292)5423.33 0.469 ± 0.017 0.530 ± 0.014 14.41 ± 0.04 13.82 ± 0.03 0.52 ± 0.05 -13.06 -13.69 Sugerman (30494)54427.14 0.476 ± 0.017 0.538 ± 0.015 14.43 ± 0.04 13.81 ± 0.03 0.62 ± 0.05 -13.06 -13.68 Kotak (40619)54428.01 0.462 ± 0.017 0.538 ± 0.015 14.43 ± 0.04 13.83 ± 0.03 0.63 ± 0.05 -13.06 -13.68 Kotak (40619)54563.79 0.476 ± 0.018 0.511 ± 0.015 14.43 ± 0.04 13.87 ± 0.03 0.63 ± 0.05 -13.08 -13.64 Kotak (40619)54568.21 0.479 ± 0.017 0.545 ± 0.014 14.42 ± 0.04 13.82 ± 0.03 0.62 ± 0.05 -13.09 -13.69 Kotak (40010)55890.71 0.470 ± 0.018 0.533 ± 0.013 14.44 ± 0.04 13.82 ± 0.03 0.62 ± 0.05 -13.07 -13.69 Kochanek (80015)56092.54 0.538 ± 0.017 <	53453.94	0.461 ± 0.017	0.502 ± 0.014	14.46 ± 0.04	13.89 ± 0.03	0.57 ± 0.05	-13.05	-13.62	Van Dyk (226)
54036.16 0.465 ± 0.017 0.540 ± 0.015 14.45 ± 0.04 13.81 ± 0.03 0.64 ± 0.05 -13.06 -13.70 Meikle (30292) 54039.12 0.429 ± 0.019 0.512 ± 0.020 14.54 ± 0.05 13.86 ± 0.04 0.68 ± 0.06 -12.97 -13.65 Sugerman (30494) 54192.83 0.491 ± 0.018 0.536 ± 0.014 14.39 ± 0.04 13.81 ± 0.03 0.58 ± 0.05 -13.12 -13.70 Sugerman (30494) 54192.84 0.484 ± 0.017 0.530 ± 0.014 14.41 ± 0.04 13.83 ± 0.03 0.58 ± 0.05 -13.07 -13.68 Meikle (30292) 54423.33 0.469 ± 0.017 0.533 ± 0.014 14.44 ± 0.04 13.82 ± 0.03 0.62 ± 0.05 -13.07 -13.69 Sugerman (30494) 54427.14 0.476 ± 0.017 0.538 ± 0.015 14.43 ± 0.04 13.81 ± 0.03 0.62 ± 0.05 -13.08 -13.70 Meixner (40010) 54428.01 0.462 ± 0.017 0.525 ± 0.014 14.43 ± 0.04 13.83 ± 0.03 0.63 ± 0.05 -13.08 -13.68 Kotak (40619) 54563.79 0.476 ± 0.018 0.511 ± 0.015 14.43 ± 0.04 13.87 ± 0.03 0.63 ± 0.05 -13.09 -13.27 Meixner (40010) 54568.21 0.479 ± 0.017 0.545 ± 0.014 14.42 ± 0.04 13.82 ± 0.03 0.62 ± 0.05 -13.07 -13.69 Kotak (40619) 55890.71 0.470 ± 0.018 0.533 ± 0.013 14.44 ± 0.04 13.82 ± 0.03 0.62 ± 0.05 -13.07 -13.69 Kochanek (80015) 56092.54 <	53663.71	0.475 ± 0.017	0.556 ± 0.014	14.43 ± 0.04	13.77 ± 0.03	0.66 ± 0.05	-13.08	-13.74	Meikle (20256)
54039.12 0.429 ± 0.019 0.512 ± 0.020 14.54 ± 0.05 13.86 ± 0.04 0.68 ± 0.06 -12.97 -13.65 Sugerman (30494) 54192.83 0.491 ± 0.018 0.536 ± 0.014 14.39 ± 0.04 13.81 ± 0.03 0.58 ± 0.05 -13.12 -13.70 Sugerman (30494) 54192.84 0.484 ± 0.017 0.530 ± 0.014 14.41 ± 0.04 13.83 ± 0.03 0.58 ± 0.05 -13.10 -13.68 Meikle (30292) 54423.33 0.469 ± 0.017 0.533 ± 0.014 14.44 ± 0.04 13.82 ± 0.03 0.62 ± 0.05 -13.07 -13.69 Sugerman (30494) 54427.14 0.476 ± 0.017 0.538 ± 0.015 14.43 ± 0.04 13.81 ± 0.03 0.62 ± 0.05 -13.06 -13.70 Meixner (40010) 54428.01 0.462 ± 0.017 0.525 ± 0.014 14.44 ± 0.04 13.83 ± 0.03 0.63 ± 0.05 -13.06 -13.68 Kotak (40619) 54563.79 0.476 ± 0.018 0.511 ± 0.015 14.43 ± 0.04 13.87 ± 0.03 0.56 ± 0.05 -13.08 -13.64 Kotak (40619) 54568.21 0.479 ± 0.017 0.545 ± 0.014 14.42 ± 0.04 13.87 ± 0.03 0.63 ± 0.05 -13.09 -13.72 Meixner (40010) 55890.71 0.470 ± 0.018 0.533 ± 0.013 14.44 ± 0.04 13.82 ± 0.03 0.62 ± 0.05 -13.07 -13.69 Kochanek (80015) 56092.54 0.538 ± 0.017 0.572 ± 0.014 14.29 ± 0.03 13.74 ± 0.03 0.55 ± 0.04 -13.22 -13.77 Kochanek (80015)	53817.89	0.466 ± 0.017	0.531 ± 0.014	14.45 ± 0.04	13.82 ± 0.03	0.63 ± 0.05	-13.06	-13.69	Meikle (20256)
54192.83 0.491 ± 0.018 0.536 ± 0.014 14.39 ± 0.04 13.81 ± 0.03 0.58 ± 0.05 -13.12 -13.70 Sugerman (30494) 54192.84 0.484 ± 0.017 0.530 ± 0.014 14.41 ± 0.04 13.83 ± 0.03 0.58 ± 0.05 -13.10 -13.68 Meikle (30292) 54423.33 0.469 ± 0.017 0.533 ± 0.014 14.44 ± 0.04 13.82 ± 0.03 0.62 ± 0.05 -13.07 -13.69 Sugerman (30494) 54427.14 0.476 ± 0.017 0.538 ± 0.015 14.43 ± 0.04 13.81 ± 0.03 0.62 ± 0.05 -13.08 -13.70 Meixner (40010) 54428.01 0.462 ± 0.017 0.525 ± 0.014 14.46 ± 0.04 13.83 ± 0.03 0.63 ± 0.05 -13.08 -13.68 Kotak (40619) 54563.79 0.476 ± 0.018 0.511 ± 0.015 14.43 ± 0.04 13.87 ± 0.03 0.56 ± 0.05 -13.09 -13.64 Kotak (40619) 54568.21 0.479 ± 0.017 0.545 ± 0.014 14.42 ± 0.04 13.82 ± 0.03 0.63 ± 0.05 -13.09 -13.22 Meixner (40010) 55890.71 0.470 ± 0.018 0.533 ± 0.013 14.44 ± 0.04 13.82 ± 0.03 0.62 ± 0.05 -13.07 Hoixner (40010) 56092.54 0.538 ± 0.017 0.572 ± 0.014 14.29 ± 0.03 13.74 ± 0.03 0.55 ± 0.04 -13.22 -13.77 Kochanek (80015)	54036.16	0.465 ± 0.017	0.540 ± 0.015	14.45 ± 0.04	13.81 ± 0.03	0.64 ± 0.05	-13.06	-13.70	Meikle (30292)
54192.84 0.484 ± 0.017 0.530 ± 0.014 14.41 ± 0.04 13.83 ± 0.03 0.58 ± 0.05 -13.10 -13.68 Meikle (30292)54423.33 0.469 ± 0.017 0.533 ± 0.014 14.44 ± 0.04 13.82 ± 0.03 0.62 ± 0.05 -13.07 -13.69 Sugerman (30494)54427.14 0.476 ± 0.017 0.538 ± 0.015 14.43 ± 0.04 13.81 ± 0.03 0.62 ± 0.05 -13.08 -13.70 Meixner (40010)54428.01 0.462 ± 0.017 0.525 ± 0.014 14.46 ± 0.04 13.83 ± 0.03 0.63 ± 0.05 -13.08 -13.68 Kotak (40619)54563.79 0.476 ± 0.018 0.511 ± 0.015 14.43 ± 0.04 13.87 ± 0.03 0.56 ± 0.05 -13.08 -13.64 Kotak (40619)54568.21 0.479 ± 0.017 0.545 ± 0.014 14.42 ± 0.04 13.79 ± 0.03 0.63 ± 0.05 -13.09 -13.72 Meixner (40010)55890.71 0.470 ± 0.018 0.533 ± 0.013 14.44 ± 0.04 13.82 ± 0.03 0.62 ± 0.05 -13.07 -13.69 Kochanek (80015)56092.54 0.538 ± 0.017 0.572 ± 0.014 14.29 ± 0.03 13.74 ± 0.03 0.55 ± 0.04 -13.22 -13.77 Kochanek (80015)	54039.12	0.429 ± 0.019	0.512 ± 0.020	14.54 ± 0.05	13.86 ± 0.04	0.68 ± 0.06	-12.97	-13.65	Sugerman (30494)
54423.33 0.469 ± 0.017 0.533 ± 0.014 14.44 ± 0.04 13.82 ± 0.03 0.62 ± 0.05 -13.07 -13.69 Sugerman (30494) 54427.14 0.476 ± 0.017 0.538 ± 0.015 14.43 ± 0.04 13.81 ± 0.03 0.62 ± 0.05 -13.08 -13.70 Meixner (40010) 54428.01 0.462 ± 0.017 0.525 ± 0.014 14.46 ± 0.04 13.83 ± 0.03 0.63 ± 0.05 -13.08 -13.68 Kotak (40619) 54563.79 0.476 ± 0.018 0.511 ± 0.015 14.43 ± 0.04 13.87 ± 0.03 0.56 ± 0.05 -13.08 -13.64 Kotak (40619) 54568.21 0.479 ± 0.017 0.545 ± 0.014 14.42 ± 0.04 13.79 ± 0.03 0.63 ± 0.05 -13.09 -13.72 Meixner (40010) 55890.71 0.470 ± 0.018 0.533 ± 0.013 14.44 ± 0.04 13.82 ± 0.03 0.52 ± 0.05 -13.07 -13.69 Kochanek (80015) 56092.54 0.538 ± 0.017 0.572 ± 0.014 14.29 ± 0.03 13.74 ± 0.03 0.55 ± 0.04 -13.22 -13.77 Kochanek (80015)	54192.83	0.491 ± 0.018	0.536 ± 0.014	14.39 ± 0.04	13.81 ± 0.03	0.58 ± 0.05	-13.12	-13.70	Sugerman (30494)
54427.14 0.476 ± 0.017 0.538 ± 0.015 14.43 ± 0.04 13.81 ± 0.03 0.62 ± 0.05 -13.08 -13.70 Meixner (40010) 54428.01 0.462 ± 0.017 0.525 ± 0.014 14.46 ± 0.04 13.83 ± 0.03 0.63 ± 0.05 -13.05 -13.68 Kotak (40619) 54563.79 0.476 ± 0.018 0.511 ± 0.015 14.43 ± 0.04 13.87 ± 0.03 0.56 ± 0.05 -13.08 -13.64 Kotak (40619) 54568.21 0.479 ± 0.017 0.545 ± 0.014 14.42 ± 0.04 13.79 ± 0.03 0.63 ± 0.05 -13.09 -13.72 Meixner (40010) 55890.71 0.470 ± 0.018 0.533 ± 0.013 14.44 ± 0.04 13.82 ± 0.03 0.62 ± 0.05 -13.07 -13.69 Kochanek (80015) 56092.54 0.538 ± 0.017 0.572 ± 0.014 14.29 ± 0.03 13.74 ± 0.03 0.55 ± 0.04 -13.22 -13.77 Kochanek (80015)	54192.84	0.484 ± 0.017	0.530 ± 0.014	14.41 ± 0.04	13.83 ± 0.03	0.58 ± 0.05	-13.10	-13.68	Meikle (30292)
54428.01 0.462 ± 0.017 0.525 ± 0.014 14.46 ± 0.04 13.83 ± 0.03 0.63 ± 0.05 -13.05 -13.68 Kotak (40619)54563.79 0.476 ± 0.018 0.511 ± 0.015 14.43 ± 0.04 13.87 ± 0.03 0.56 ± 0.05 -13.08 -13.64 Kotak (40619)54568.21 0.479 ± 0.017 0.545 ± 0.014 14.42 ± 0.04 13.79 ± 0.03 0.63 ± 0.05 -13.09 -13.72 Meixner (40010)55890.71 0.470 ± 0.018 0.533 ± 0.013 14.44 ± 0.04 13.82 ± 0.03 0.62 ± 0.05 -13.07 -13.69 Kochanek (80015)56092.54 0.538 ± 0.017 0.572 ± 0.014 14.29 ± 0.03 13.74 ± 0.03 0.55 ± 0.04 -13.22 -13.77 Kochanek (80015)	54423.33	0.469 ± 0.017	0.533 ± 0.014	14.44 ± 0.04	13.82 ± 0.03	0.62 ± 0.05	-13.07	-13.69	Sugerman (30494)
54563.79 0.476 ± 0.018 0.511 ± 0.015 14.43 ± 0.04 13.87 ± 0.03 0.56 ± 0.05 -13.08 -13.64 Kotak (40619)54568.21 0.479 ± 0.017 0.545 ± 0.014 14.42 ± 0.04 13.79 ± 0.03 0.63 ± 0.05 -13.09 -13.72 Meixner (40010)55890.71 0.470 ± 0.018 0.533 ± 0.013 14.44 ± 0.04 13.82 ± 0.03 0.62 ± 0.05 -13.07 -13.69 Kochanek (80015)56092.54 0.538 ± 0.017 0.572 ± 0.014 14.29 ± 0.03 13.74 ± 0.03 0.55 ± 0.04 -13.22 -13.77 Kochanek (80015)	54427.14	0.476 ± 0.017	0.538 ± 0.015	14.43 ± 0.04	13.81 ± 0.03	0.62 ± 0.05	-13.08	-13.70	Meixner (40010)
54568.21 0.479 ± 0.017 0.545 ± 0.014 14.42 ± 0.04 13.79 ± 0.03 0.63 ± 0.05 -13.09 -13.72 Meixner (40010)55890.71 0.470 ± 0.018 0.533 ± 0.013 14.44 ± 0.04 13.82 ± 0.03 0.62 ± 0.05 -13.07 -13.69 Kochanek (80015)56092.54 0.538 ± 0.017 0.572 ± 0.014 14.29 ± 0.03 13.74 ± 0.03 0.55 ± 0.04 -13.22 -13.77 Kochanek (80015)	54428.01	0.462 ± 0.017	0.525 ± 0.014	14.46 ± 0.04	13.83 ± 0.03	0.63 ± 0.05	-13.05	-13.68	Kotak (40619)
55890.71 0.470 ± 0.018 0.533 ± 0.013 14.44 ± 0.04 13.82 ± 0.03 0.62 ± 0.05 -13.07 -13.69 Kochanek (80015)56092.54 0.538 ± 0.017 0.572 ± 0.014 14.29 ± 0.03 13.74 ± 0.03 0.55 ± 0.04 -13.22 -13.77 Kochanek (80015)	54563.79	0.476 ± 0.018	0.511 ± 0.015	14.43 ± 0.04	13.87 ± 0.03	0.56 ± 0.05	-13.08	-13.64	Kotak (40619)
56092.54 0.538 ± 0.017 0.572 ± 0.014 14.29 ± 0.03 13.74 ± 0.03 0.55 ± 0.04 -13.22 -13.77 Kochanek (80015)	54568.21	0.479 ± 0.017	0.545 ± 0.014	14.42 ± 0.04	13.79 ± 0.03	0.63 ± 0.05	-13.09	-13.72	Meixner (40010)
	55890.71	0.470 ± 0.018	0.533 ± 0.013	14.44 ± 0.04	13.82 ± 0.03	0.62 ± 0.05	-13.07	-13.69	Kochanek (80015)
	56092.54	0.538 ± 0.017	0.572 ± 0.014	14.29 ± 0.03	13.74 ± 0.03	0.55 ± 0.04	-13.22	-13.77	Kochanek (80015)
56650.66 $0.471 \pm 0.018 0.524 \pm 0.014 14.44 \pm 0.04 13.84 \pm 0.03 0.60 \pm 0.05 -13.07 -13.67 \text{Kochanek} (10001)$	56650.66	0.471 ± 0.018	0.524 ± 0.014	14.44 ± 0.04	13.84 ± 0.03	0.60 ± 0.05	-13.07	-13.67	Kochanek (10001)
56671.43 0.492 ± 0.017 0.537 ± 0.015 14.39 ± 0.04 13.81 ± 0.03 0.58 ± 0.05 -13.12 -13.70 Kasliwal (10136)	56671.43	0.492 ± 0.017	0.537 ± 0.015	14.39 ± 0.04	13.81 ± 0.03	0.58 ± 0.05	-13.12	-13.70	Kasliwal (10136)
56795.32 0.466 ± 0.017 0.511 ± 0.014 14.45 ± 0.04 13.87 ± 0.03 0.58 ± 0.05 -13.64 Kasliwal (10136)	56795.32	0.466 ± 0.017	0.511 ± 0.014	14.45 ± 0.04	13.87 ± 0.03	0.58 ± 0.05	-13.06	-13.64	Kasliwal (10136)
56827.40 0.515 ± 0.017 0.539 ± 0.014 14.34 ± 0.04 13.81 ± 0.03 0.53 ± 0.05 -13.17 -13.70 Kasliwal (10136)	56827.40	0.515 ± 0.017	0.539 ± 0.014	14.34 ± 0.04	13.81 ± 0.03	0.53 ± 0.05	-13.17	-13.70	Kasliwal (10136)
57061.94 0.531 ± 0.018 0.579 ± 0.014 14.31 ± 0.04 13.73 ± 0.03 0.58 ± 0.05 -13.20 -13.78 Kasliwal (11063)	57061.94	0.531 ± 0.018	0.579 ± 0.014	$\underline{14.31}\pm0.04$	$\underline{13.73}\pm0.03$	0.58 ± 0.05	-13.20	-13.78	Kasliwal (11063)

EXTRAGALACTIC DUST-FORMING WC BINARIES

				inaca)				
MJD	F _{3.6} (mJy)	$F_{4.5}$ (mJy)	[3.6]	[4.5]	[3.6] - [4.5]	$M_{[3.6]}$	$M_{[4.5]}$	PI (Prog ID)
57174.60	0.490 ± 0.017	0.528 ± 0.015	14.40 ± 0.04	13.83 ± 0.03	0.57 ± 0.05	-13.11	-13.68	Kasliwal (11063)
57180.80	0.519 ± 0.017	0.562 ± 0.014	14.33 ± 0.04	13.76 ± 0.03	0.57 ± 0.04	-13.18	-13.75	Kasliwal (11063)
57201.79	0.525 ± 0.018	0.574 ± 0.015	14.32 ± 0.04	13.74 ± 0.03	0.58 ± 0.05	-13.19	-13.77	Kasliwal (11063)
57388.85	0.512 ± 0.017	0.562 ± 0.014	14.35 ± 0.04	13.76 ± 0.03	0.59 ± 0.05	-13.16	-13.75	Kasliwal (11063)
57395.55	0.494 ± 0.017	0.543 ± 0.014	14.39 ± 0.04	13.80 ± 0.03	0.59 ± 0.05	-13.12	-13.71	Kasliwal (11063)
57409.70	0.499 ± 0.017	0.573 ± 0.015	14.38 ± 0.04	13.74 ± 0.03	0.64 ± 0.05	-13.13	-13.77	Kasliwal (11063)
57763.83	0.446 ± 0.017	0.510 ± 0.015	14.50 ± 0.04	13.87 ± 0.03	0.63 ± 0.05	-13.01	-13.64	Kasliwal (13053)
57929.60	0.482 ± 0.017	0.541 ± 0.015	14.41 ± 0.04	13.80 ± 0.03	0.61 ± 0.05	-13.10	-13.71	Kasliwal (13053)
58129.33	0.480 ± 0.017	0.536 ± 0.015	14.42 ± 0.04	13.81 ± 0.03	0.61 ± 0.05	-13.09	-13.70	Kasliwal (13053)
58288.90	0.446 ± 0.017	0.486 ± 0.015	14.50 ± 0.04	13.92 ± 0.03	0.58 ± 0.05	-13.01	-13.59	Kasliwal (13053)
58507.74	0.494 ± 0.017	0.543 ± 0.014	14.39 ± 0.04	13.80 ± 0.03	0.59 ± 0.05	-13.12	-13.71	Kasliwal (14089)
58549.28	0.494 ± 0.018	0.549 ± 0.014	14.39 ± 0.04	13.79 ± 0.03	0.60 ± 0.05	-13.12	-13.72	Kasliwal (14089)
58655.40	0.466 ± 0.017	0.492 ± 0.015	14.45 ± 0.04	13.91 ± 0.03	0.54 ± 0.05	-13.06	-13.60	Kasliwal (14089)
58697.23	0.455 ± 0.018	0.513 ± 0.015	14.48 ± 0.04	13.86 ± 0.03	0.62 ± 0.05	-13.03	-13.65	Kasliwal (14089)
SPIRITS14apu								
53072.09	0.395 ± 0.010	0.430 ± 0.009	14.63 ± 0.03	14.05 ± 0.02	0.58 ± 0.04	-14.41	-14.99	Rieke (60)
53072.49	0.408 ± 0.009	0.458 ± 0.008	14.59 ± 0.02	13.98 ± 0.02	0.61 ± 0.03	-14.45	-15.06	Rieke (60)
55960.72	0.549 ± 0.009	- ± -	14.27 ± 0.02	- ± -	- ± -	-14.77	_	Kasliwal (80196)
55980.99	0.556 ± 0.009	- ± -	14.26 ± 0.02	- ± -	- ± -	-14.78	_	Kasliwal (80196)
56165.01	- ± -	0.612 ± 0.008	- ± -	13.67 ± 0.01	- ± -	_	-15.37	Garnavich (80126)
56337.07	0.563 ± 0.010	- ± -	14.25 ± 0.02	- ± -	- ± -	-14.79	_	Kasliwal (90240)
56348.11	0.565 ± 0.010	- ± -	14.24 ± 0.02	- ± -	- ± -	-14.80	_	Garnavich (80126)
56393.76	0.614 ± 0.010	- ± -	14.15 ± 0.02	- ± -	- ± -	-14.89	_	Kasliwal (90240)
56516.35	- ± -	0.645 ± 0.008	- ± -	13.61 ± 0.01	- ± -	_	-15.43	Kasliwal (90240)
56742.84	0.508 ± 0.009	0.617 ± 0.007	14.36 ± 0.02	13.66 ± 0.01	0.70 ± 0.02	-14.68	-15.38	Kasliwal (10136)
56771.83	0.512 ± 0.009	0.622 ± 0.007	14.35 ± 0.02	13.65 ± 0.01	0.70 ± 0.02	-14.69	-15.39	Kasliwal (10136)
56902.01	0.443 ± 0.010	0.572 ± 0.008	14.50 ± 0.02	13.74 ± 0.02	0.76 ± 0.03	-14.54	-15.30	Kasliwal (10136)
57136.69	0.442 ± 0.009	0.546 ± 0.008	14.51 ± 0.02	13.79 ± 0.02	0.72 ± 0.03	-14.53	-15.25	Kasliwal (11063)
57144.06	0.425 ± 0.009	0.522 ± 0.008	14.55 ± 0.02	13.84 ± 0.02	0.71 ± 0.03	-14.49	-15.20	Kasliwal (11063)
57150.17	0.454 ± 0.010	0.549 ± 0.008	14.48 ± 0.02	13.79 ± 0.02	0.69 ± 0.03	-14.56	-15.25	Kasliwal (11063)
57163.71	0.457 ± 0.009	0.558 ± 0.008	14.47 ± 0.02	13.77 ± 0.02	0.70 ± 0.03	-14.57	-15.27	Kasliwal (11063)
57191.82	0.465 ± 0.009	0.574 ± 0.008	14.45 ± 0.02	13.74 ± 0.01	0.71 ± 0.03	-14.59	-15.30	Kasliwal (11063)
57220.79	0.461 ± 0.009	0.585 ± 0.007	14.46 ± 0.02	13.72 ± 0.01	0.74 ± 0.02	-14.58	-15.32	Kasliwal (11063)
57247.82	0.439 ± 0.009	0.561 ± 0.007	14.51 ± 0.02	13.76 ± 0.01	0.75 ± 0.03	-14.53	-15.28	Kasliwal (11063)
57486.85	0.487 ± 0.009	0.632 ± 0.007	14.40 ± 0.02	13.63 ± 0.01	0.77 ± 0.02	-14.64	-15.41	Kasliwal (11063)
57843.93	0.552 ± 0.010	0.648 ± 0.008	14.27 ± 0.02	13.61 ± 0.01	0.66 ± 0.02	-14.77	-15.43	Kasliwal (13053)
57926.90	0.585 ± 0.010	0.713 ± 0.009	14.20 ± 0.02	13.50 ± 0.01	0.70 ± 0.02	-14.84	-15.54	Kasliwal (13053)
58009.67	0.509 ± 0.009	0.609 ± 0.008	14.35 ± 0.02	13.68 ± 0.01	0.67 ± 0.02	-14.69	-15.36	Kasliwal (13053)
58232.95	0.557 ± 0.009	0.657 ± 0.007	14.26 ± 0.02	13.59 ± 0.01	0.67 ± 0.02	-14.78	-15.45	Kasliwal (13053)
58292.87	0.550 ± 0.010	0.666 ± 0.008	14.27 ± 0.02	13.58 ± 0.01	0.69 ± 0.02	-14.77	-15.46	Kasliwal (13053)
58380.22	0.573 ± 0.009	0.685 ± 0.008	14.23 ± 0.02	13.55 ± 0.01	0.68 ± 0.02	-14.81	-15.49	Kasliwal (13053)
58572.08	0.529 ± 0.009	0.644 ± 0.008	14.31 ± 0.02	13.61 ± 0.01	0.70 ± 0.02	-14.73	-15.43	Kasliwal (14089)
58232.95 58292.87 58380.22	$\begin{array}{c} 0.557 \pm 0.009 \\ 0.550 \pm 0.010 \\ 0.573 \pm 0.009 \end{array}$	$\begin{array}{c} 0.657 \pm 0.007 \\ 0.666 \pm 0.008 \\ 0.685 \pm 0.008 \end{array}$	$\begin{array}{l} 14.26 \pm 0.02 \\ 14.27 \pm 0.02 \\ 14.23 \pm 0.02 \end{array}$	$\begin{array}{l} 13.59\pm0.01\\ 13.58\pm0.01\\ 13.55\pm0.01\end{array}$	0.67 ± 0.02 0.69 ± 0.02 0.68 ± 0.02	-14.78 -14.77 -14.81	-15.45 -15.46 -15.49	Kasliwal (13053) Kasliwal (13053) Kasliwal (13053)

 $Table \ 5 \ continued$

26

LAU ET AL.

Table 5 (continued)

			Table 5 (con					
MJD	F _{3.6} (mJy)	F _{4.5} (mJy)	[3.6]	[4.5]	[3.6] - [4.5]	$M_{[3.6]}$	$M_{[4.5]}$	PI (Prog ID)
58614.39	0.523 ± 0.009	0.633 ± 0.008	14.33 ± 0.02	13.63 ± 0.01	0.70 ± 0.02	-14.71	-15.41	Kasliwal (14089)
58655.68	0.587 ± 0.009	0.682 ± 0.008	14.20 ± 0.02	13.55 ± 0.01	0.65 ± 0.02	-14.84	-15.49	Kasliwal (14089)
58697.50	0.585 ± 0.010	0.701 ± 0.008	14.20 ± 0.02	13.52 ± 0.01	0.68 ± 0.02	-14.84	-15.52	Kasliwal (14089)
58740.01	0.533 ± 0.009	0.648 ± 0.008	14.30 ± 0.02	13.61 ± 0.01	0.69 ± 0.02	-14.74	-15.43	Kasliwal (14089)
58781.31	0.624 ± 0.010	0.711 ± 0.008	14.13 ± 0.02	13.51 ± 0.01	0.62 ± 0.02	-14.91	-15.53	Kasliwal (14089)
SPIRITS18hb								
53166.76	0.428 ± 0.027	0.355 ± 0.022	14.54 ± 0.07	14.26 ± 0.07	0.28 ± 0.10	-14.90	-15.18	Kennicutt (159)
53260.29	- ± -	0.335 ± 0.022	- ± -	14.32 ± 0.07	- ± -	_	-15.12	Meikle (3248)
53334.74	0.388 ± 0.026	0.328 ± 0.022	14.65 ± 0.07	14.35 ± 0.07	0.30 ± 0.10	-14.79	-15.09	Kennicutt (159)
53571.24	$-\pm -$	0.318 ± 0.021	- ± -	14.38 ± 0.07	- ± -	_	-15.06	Meikle (20256)
53630.81	- ± -	0.337 ± 0.021	- ± -	14.32 ± 0.07	- ± -	_	-15.12	Sugerman (20320
53676.05	- ± -	0.364 ± 0.022	- ± -	14.23 ± 0.06	- ± -	_	-15.21	Meikle (20256)
53734.89	- ± -	0.334 ± 0.025	- ± -	14.33 ± 0.08	- ± -	_	-15.11	Sugerman (20320
54065.89	- ± -	0.361 ± 0.022	- ± -	14.24 ± 0.07		_	-15.20	Meikle (30292)
54098.03	- ± -	0.367 ± 0.021	- ± -	14.23 ± 0.06		_	-15.21	Sugerman (30494
54284.97	0.419 ± 0.026	- ± -	14.56 ± 0.07	- ± -	- ± -	-14.88	_	Sugerman (30494
54461.07	- ± -	0.400 ± 0.021	- ± -	14.13 ± 0.06		_	-15.31	Meixner (40010)
54492.85	- ± -	0.380 ± 0.022	- ± -	14.19 ± 0.06		_	-15.25	Kotak (40619)
54665.79	0.459 ± 0.025	- ± -	14.47 ± 0.06	- ± -	- ± -	-14.97	_	Meixner (40010)
55049.01	0.400 ± 0.024		14.62 ± 0.07	- ± -	- ± -	-14.82	_	Andrews (60071)
55201.62	- ± -	0.373 ± 0.021	- ± -	14.21 ± 0.06		_	-15.23	Andrews (60071)
55421.58	0.438 ± 0.025	- ± -	14.52 ± 0.06	- ± -	- ± -	-14.92	_	Andrews (70008)
55531.43	- ± -	- 0.374 ± 0.020	- ± -	14.21 ± 0.06		_	-15.23	Kochanek (70040
55566.90	- ± -	0.376 ± 0.021	_ ± _	14.20 ± 0.06		_	-15.24	Andrews (70008)
55769.87	- 0.455 ± 0.026	- ± -	14.48 ± 0.06	- ± -	_ ± _	-14.96	_	Kochanek (80015
55774.83	0.461 ± 0.026	_ _ ± _	14.46 ± 0.06	_ ± _	_ ± _	-14.98	_	Andrews (80131)
55939.12	- ± -	- 0.379 ± 0.021	- ± -	14.19 ± 0.06		_	-15.25	Andrews (80131)
56521.15	$-$ 0.459 \pm 0.026	- ± -	14.47 ± 0.06	- ± -	_ ± _	-14.97	_	Andrews (90178)
56660.59	- ± -	- 0.392 ± 0.021	- ± -	14.15 ± 0.06		_	-15.29	Kochanek (10081
56705.62	- ± -	0.383 ± 0.021		14.18 ± 0.06		_		Sugerman (10002
56742.56	0.461 ± 0.026	0.403 ± 0.021	14.46 ± 0.06	14.12 ± 0.06	0.34 ± 0.08	-14.98	-15.32	Kasliwal (10136)
56916.20	0.468 ± 0.026	0.394 ± 0.021	14.45 ± 0.06	14.15 ± 0.06	0.30 ± 0.08	-14.99	-15.29	Kasliwal (10136)
56945.57	0.481 ± 0.026	0.396 ± 0.021	14.42 ± 0.06	14.14 ± 0.06	0.28 ± 0.08	-15.02	-15.30	Kasliwal (10136)
57293.99	0.446 ± 0.023	0.376 ± 0.020	14.50 ± 0.06	14.20 ± 0.06	0.30 ± 0.08	-14.94	-15.24	Kasliwal (11063)
57322.05	0.495 ± 0.024	0.435 ± 0.022	14.38 ± 0.05	14.04 ± 0.05	0.34 ± 0.08	-15.06	-15.40	Kasliwal (11063)
57351.45	0.438 ± 0.024	0.447 ± 0.021	14.52 ± 0.06	14.01 ± 0.05	0.51 ± 0.08	-14.92	-15.43	Kasliwal (11063)
57673.30	0.490 ± 0.027	0.432 ± 0.022	14.39 ± 0.06	14.05 ± 0.06	0.34 ± 0.08	-15.05	-15.39	Kasliwal (13053)
58080.79	0.499 ± 0.026	0.467 ± 0.022	14.38 ± 0.06	13.96 ± 0.05	0.42 ± 0.08	-15.06	-15.48	Krafton (13239)
58178.15	0.508 ± 0.026	0.470 ± 0.021	14.36 ± 0.06	13.96 ± 0.05	0.40 ± 0.07	-15.08	-15.48	Krafton (13239)
58381.85	0.524 ± 0.026	0.493 ± 0.022	14.32 ± 0.05	13.90 ± 0.05	0.42 ± 0.07	-15.12	-15.54	Krafton (13239)
58404.83	0.528 ± 0.024	0.471 ± 0.022	14.31 ± 0.05	13.95 ± 0.05 13.95 ± 0.05	0.36 ± 0.07	-15.13	-15.49	Fox (14098)
58449.30	0.520 ± 0.021 0.507 ± 0.025	0.495 ± 0.022	14.36 ± 0.05	13.90 ± 0.05 13.90 ± 0.05	0.36 ± 0.07 0.46 ± 0.07	-15.08	-15.54	Kasliwal (14089)

 $Table \ 5 \ continued$

EXTRAGALACTIC DUST-FORMING WC BINARIES

MJD $F_{4.6}$ (mJy) $F_{4.5}$ (mJy) $[3.6]$ $[4.5]$ $[3.6] - [4.5]$ $M_{15.6}$ $M_{14.5}$ PI (Prog ID) 58515.57 0.533 ± 0.026 0.508 ± 0.023 14.31 ± 0.05 13.81 ± 0.06 0.44 ± 0.07 -15.15 15.57 Kafkua (14088) 58670.54 0.543 ± 0.026 0.414 ± 0.072 1.416 ± 0.06 1.42 ± 0.05 0.41 ± 0.07 -15.15 5.848 $M_{15.61}$ 10.83 ± 0.026 0.414 ± 0.022 $1.4.16 \pm 0.06$ $1.4.9 \pm 0.05$ 0.41 ± 0.02 $1.4.16 \pm 0.01$ $-+$ $$ -8.82 Gehra (128) 58705.76 0.007 ± 0.001 $-\pm 16.51 \pm 0.02$ $-\pm -7.79$ -7.09 Gehra (128) 53727.66 0.007 ± 0.001 0.182 ± 0.01 16.52 ± 0.01 1.07 ± 0.01 -8.12 ± 0.02 1.07 ± 0.01 -8.12 ± 0.01 1.07 ± 0.01 -8.12 ± 0.02 1.07 ± 0.01 -8.12 ± 0.01 1.07 ± 0.01 -8.18 -9.25 Preedman (61001) 5532.40 1.07 ± 0.01 1.04 ± 0.01 1.04 ± 0.01 1.04 ± 0.01 1									
$\begin{array}{cccccccccccccccccccccccccccccccccccc$	MJD	F _{3.6} (mJy)	$F_{4.5}$ (mJy)	[3.6]	[4.5]	[3.6] - [4.5]	$M_{[3.6]}$	$M_{[4.5]}$	PI (Prog ID)
58007.95 0.537 ± 0.025 0.536 ± 0.021 14.30 ± 0.05 13.81 ± 0.04 0.49 ± 0.07 15.14 -15.63 Kasilwal (14089)58705 0.43 ± 0.026 0.444 ± 0.022 14.46 ± 0.06 14.02 ± 0.05 0.44 ± 0.08 -15.48 Kasilwal (14089)59727.66 0.70 ± 0.001 $-\pm 15.48 \pm 0.01$ $-\pm -\pm -\pi^{-1}$ $-\pi^{-1}$ π^{-1}	58515.57	0.533 ± 0.026	0.508 ± 0.023	14.31 ± 0.05	13.87 ± 0.05	0.44 ± 0.07	-15.13	-15.57	Krafton (13239)
$ \begin{array}{cccccccccccccccccccccccccccccccccccc$	58529.84	0.542 ± 0.027	0.504 ± 0.022	14.29 ± 0.05	13.88 ± 0.05	0.41 ± 0.07	-15.15	-15.56	Kasliwal (14089)
SPIRITS14bqe 52994.85 $-\pm$ 0.115 ± 0.001 $-\pm$ 15.48 ± 0.01 $-\pm$ - 8.82 Gehrz (128) 53727.66 0.070 ± 0.001 $-\pm$ 16.51 ± 0.02 $-\pm$ - - - 7.79 - Gehrz (128) 55222.14 0.087 ± 0.001 0.149 ± 0.001 16.22 ± 0.01 1.498 ± 0.01 1.14 ± 0.01 8.18 -9.32 Freedman (61001) 55252.0 0.100 ± 0.001 0.172 ± 0.001 16.12 ± 0.01 1.495 ± 0.01 1.01 ± 0.01 -8.18 -9.25 Freedman (61001) 55252.0 0.100 ± 0.001 0.172 ± 0.001 16.22 ± 0.01 1.01 ± 0.01 -8.07 -9.08 Freedman (61001) 55466.01 0.090 ± 0.001 0.147 ± 0.001 16.22 ± 0.02 1.52 ± 0.01 0.97 ± 0.01 8.80 Freedman (61001) 55456.01 0.091 ± 0.001 0.148 ± 0.001 16.38 ± 0.02 15.44 ± 0.01 0.94 ± 0.02 -7.92 -8.86 Freedman (61001) 55655.12 0.079 ± 0.001 0.113 ± 0.001 16.43 ± 0.02 15.48 ± 0.01 </td <td>58607.95</td> <td>0.537 ± 0.025</td> <td>0.536 ± 0.021</td> <td>14.30 ± 0.05</td> <td>13.81 ± 0.04</td> <td>0.49 ± 0.07</td> <td>-15.14</td> <td>-15.63</td> <td>Kasliwal (14089)</td>	58607.95	0.537 ± 0.025	0.536 ± 0.021	14.30 ± 0.05	13.81 ± 0.04	0.49 ± 0.07	-15.14	-15.63	Kasliwal (14089)
52994.85 $-\pm$ 0.115 ± 0.001 $-\pm$ 15.48 ± 0.01 $-\pm$ $ -8.82$ Gehrz (128)53727.66 0.070 ± 0.001 $-\pm$ 16.51 ± 0.02 $-\pm$ $-\pm$ $-\pi$ <t< td=""><td>58795.40</td><td>0.463 ± 0.026</td><td>0.444 ± 0.022</td><td>14.46 ± 0.06</td><td>14.02 ± 0.05</td><td>0.44 ± 0.08</td><td>-14.98</td><td>-15.42</td><td>Kasliwal (14089)</td></t<>	58795.40	0.463 ± 0.026	0.444 ± 0.022	14.46 ± 0.06	14.02 ± 0.05	0.44 ± 0.08	-14.98	-15.42	Kasliwal (14089)
$\begin{array}{cccccccccccccccccccccccccccccccccccc$	SPIRITS14bqe								
55222.14 0.087 ± 0.001 0.149 ± 0.001 16.28 ± 0.01 15.21 ± 0.01 1.07 ± 0.01 -8.02 -9.09 Freedman (61001)5523.09 0.100 ± 0.001 0.182 ± 0.001 16.12 ± 0.01 1.48 ± 0.01 1.14 ± 0.01 -8.18 -9.32 Freedman (61001)55252.0 0.100 ± 0.001 0.172 ± 0.001 16.22 ± 0.01 1.07 ± 0.01 -8.18 -9.25 Freedman (61001)55428.67 0.090 ± 0.001 0.174 ± 0.001 16.23 ± 0.01 15.22 ± 0.01 1.07 ± 0.01 -8.05 -9.08 Freedman (61001)55436.10 0.092 ± 0.001 0.147 ± 0.001 16.23 ± 0.02 15.22 ± 0.01 1.06 ± 0.01 -8.05 -9.08 Freedman (61001)55456.01 0.091 ± 0.001 0.146 ± 0.001 16.23 ± 0.02 15.22 ± 0.01 1.01 ± 0.01 -8.08 -9.08 Freedman (61001)55555.33 0.079 ± 0.001 0.112 ± 0.001 16.38 ± 0.02 15.52 ± 0.01 0.48 ± 0.02 -7.92 -8.80 Freedman (61001)55615.60 0.076 ± 0.001 0.117 ± 0.001 16.41 ± 0.02 15.46 ± 0.01 0.95 ± 0.02 -7.87 -8.82 Freedman (61001)55625.55 0.075 ± 0.001 0.115 ± 0.001 16.42 ± 0.02 15.48 ± 0.01 0.95 ± 0.02 -7.87 -8.82 Freedman (61001)55625.55 0.075 ± 0.001 0.114 ± 0.001 16.52 ± 0.02 15.69 ± 0.01 0.92 ± 0.02 -7.87 -8.82 Freedman (61001)55625.55 0.075 ± 0.001 0.014 ± 0.001	52994.85	- ± -	0.115 ± 0.001	- ± -	15.48 ± 0.01	- ± -	_	-8.82	Gehrz (128)
55233.99 0.100 ± 0.001 0.182 ± 0.001 16.12 ± 0.01 14.98 ± 0.01 1.14 ± 0.01 -8.18 -9.32 Freedman (61001)55241.02 0.107 ± 0.001 0.189 ± 0.001 16.05 ± 0.01 14.95 ± 0.01 1.10 ± 0.01 -8.18 -9.32 Freedman (61001)5528.67 0.090 ± 0.001 0.172 ± 0.001 16.23 ± 0.01 15.05 ± 0.01 1.07 ± 0.01 -8.08 -9.08 Freedman (61001)55436.71 0.099 ± 0.001 0.147 ± 0.001 16.23 ± 0.02 15.22 ± 0.01 1.01 ± 0.01 -8.05 -9.08 Freedman (61001)55436.01 0.092 ± 0.001 0.144 ± 0.001 16.23 ± 0.02 15.22 ± 0.01 1.01 ± 0.01 -8.05 -9.08 Freedman (61001)55456.01 0.091 ± 0.001 0.146 ± 0.001 16.23 ± 0.02 15.22 ± 0.01 1.01 ± 0.01 -8.07 -9.08 Freedman (61001)55605.12 0.079 ± 0.001 0.113 ± 0.001 16.38 ± 0.02 15.42 ± 0.01 0.94 ± 0.02 -7.92 -8.80 Freedman (61001)55615.06 0.076 ± 0.001 0.117 ± 0.001 16.41 ± 0.02 15.46 ± 0.01 0.95 ± 0.02 -7.87 -8.82 Freedman (61001)55825.25 0.075 ± 0.001 0.115 ± 0.001 16.59 ± 0.02 15.49 ± 0.01 0.92 ± 0.02 -7.71 -8.61 Boyer (80063)56971.41 0.065 ± 0.001 0.49 ± 0.001 16.59 ± 0.02 15.77 ± 0.01 0.83 ± 0.02 -7.61 -8.51 Kasliwal (10136)56972.78 0.065 ± 0.001 $0.$	53727.66	0.070 ± 0.001	- ± -	16.51 ± 0.02	- ± -	- ± -	-7.79	_	Gehrz (128)
55241.02 0.107 ± 0.001 0.189 ± 0.001 16.05 ± 0.01 14.95 ± 0.01 1.10 ± 0.01 -8.25 -9.35 Freedman (61001)55252.40 0.100 ± 0.001 0.172 ± 0.001 16.22 ± 0.01 15.05 ± 0.01 1.07 ± 0.01 -8.18 -9.25 Freedman (61001)55436.71 0.099 ± 0.001 0.147 ± 0.001 16.22 ± 0.02 15.22 ± 0.01 1.01 ± 0.01 -8.05 -9.11 Freedman (61001)55446.80 0.092 ± 0.001 0.143 ± 0.001 16.22 ± 0.02 15.22 ± 0.01 1.01 ± 0.01 -8.05 -9.08 Freedman (61001)55456.01 0.091 ± 0.001 0.146 ± 0.001 16.23 ± 0.02 15.22 ± 0.01 1.01 ± 0.02 -7.92 -8.86 Freedman (61001)5565.01 0.079 ± 0.001 0.114 ± 0.001 16.38 ± 0.02 15.44 ± 0.01 0.94 ± 0.02 -7.92 -8.86 Freedman (61001)55615.06 0.076 ± 0.001 0.117 ± 0.001 16.43 ± 0.02 15.44 ± 0.01 0.95 ± 0.02 -7.88 -8.48 Freedman (61001)55625.55 0.075 ± 0.010 0.115 ± 0.001 16.43 ± 0.02 15.69 ± 0.01 0.95 ± 0.02 -7.87 -8.80 Freedman (61001)55825.25 0.070 ± 0.001 0.114 ± 0.001 16.59 ± 0.02 15.69 ± 0.01 0.95 ± 0.02 -7.87 -8.78 Kasi5671.41 0.065 ± 0.001 0.095 ± 0.021 15.77 ± 0.01 0.88 ± 0.02 -7.66 -8.33 Kasilwal (1036)56745.93 0.062 ± 0.001 0.089 ± 0.001 16.65 ± 0.0	55222.14	0.087 ± 0.001	0.149 ± 0.001	16.28 ± 0.01	15.21 ± 0.01	1.07 ± 0.01	-8.02	-9.09	Freedman (61001)
55252.40 0.100 ± 0.001 0.172 ± 0.001 16.12 ± 0.01 15.05 ± 0.01 1.07 ± 0.01 8.18 -9.25 Freedman (61001)55428.67 0.090 ± 0.001 0.147 ± 0.001 16.23 ± 0.01 15.22 ± 0.01 1.01 ± 0.01 -8.07 -9.08 Freedman (61001)55436.01 0.092 ± 0.001 0.143 ± 0.001 16.22 ± 0.02 15.19 ± 0.01 1.06 ± 0.01 -8.05 -9.11 Freedman (61001)55456.01 0.091 ± 0.001 0.143 ± 0.001 16.23 ± 0.02 15.22 ± 0.01 1.01 ± 0.01 -8.07 -9.08 Freedman (61001)55505.93 0.079 ± 0.001 0.114 ± 0.001 16.38 ± 0.02 15.22 ± 0.01 0.94 ± 0.02 -7.92 -8.80 Freedman (61001)55615.06 0.079 ± 0.001 0.117 ± 0.001 16.38 ± 0.02 15.46 ± 0.01 0.94 ± 0.02 -7.92 -8.80 Freedman (61001)55625.55 0.075 ± 0.001 0.115 ± 0.001 16.43 ± 0.02 15.46 ± 0.01 0.92 ± 0.02 -7.87 -8.82 Freedman (61001)55625.55 0.075 ± 0.001 0.104 ± 0.001 16.52 ± 0.02 15.69 ± 0.01 0.90 ± 0.02 -7.78 -8.61 Boyer (80063)55977.41 0.065 ± 0.001 0.095 ± 0.001 16.59 ± 0.02 15.76 ± 0.01 0.88 ± 0.02 -7.71 -8.61 Boyer (80063)56748.93 0.062 ± 0.001 0.089 ± 0.001 16.59 ± 0.02 15.76 ± 0.01 0.88 ± 0.02 -7.71 -8.54 Kasliwal (10136)56921.33 0.063 ± 0.001 0.08	55233.99	0.100 ± 0.001	0.182 ± 0.001	16.12 ± 0.01	14.98 ± 0.01	1.14 ± 0.01	-8.18	-9.32	Freedman (61001)
5428.67 0.090 ± 0.001 0.147 ± 0.001 16.23 ± 0.01 15.22 ± 0.01 1.01 ± 0.01 8.07 9.08 Freedman (61001) 55436.71 0.089 ± 0.001 0.151 ± 0.001 16.25 ± 0.02 15.19 ± 0.01 1.06 ± 0.01 8.05 9.11 Freedman (61001) 55456.01 0.091 ± 0.001 0.143 ± 0.001 16.23 ± 0.02 15.25 ± 0.01 0.71 ± 0.01 8.08 9.06 Freedman (61001) 55595.93 0.079 ± 0.001 0.120 ± 0.001 16.38 ± 0.02 15.42 ± 0.01 0.94 ± 0.02 -7.92 8.86 Freedman (61001) 55605.12 0.079 ± 0.001 0.117 ± 0.001 16.43 ± 0.02 15.46 ± 0.01 0.95 ± 0.02 -7.87 8.82 Freedman (61001) 55625.55 0.075 ± 0.001 0.115 ± 0.001 16.43 ± 0.02 15.46 ± 0.01 0.95 ± 0.02 -7.87 8.82 Freedman (61001) 55825.25 0.070 ± 0.001 0.114 ± 0.02 15.46 ± 0.01 0.95 ± 0.02 -7.87 8.82 Freedman (61001) 55977.41 0.065 ± 0.001 0.095 ± 0.001 16.59 ± 0.02 15.69 ± 0.01 0.90 ± 0.02 -7.71 8.84 Radiwal (10136) 56714.37 0.064 ± 0.001 $-=$ 16.69 ± 0.02 15.76 ± 0.01 0.88 ± 0.02 7.65 8.53 Kasliwal (10136) 56922.78 0.065 ± 0.001 0.089 ± 0.001 16.62 ± 0.02 15.76 ± 0.01 0.76 8.44 Kasliwal (10136) 57305.62 0.063 ± 0.001 0.084 ± 0.001 16.62 ± 0.02 15	55241.02	0.107 ± 0.001	0.189 ± 0.001	16.05 ± 0.01	14.95 ± 0.01	1.10 ± 0.01	-8.25	-9.35	Freedman (61001)
55436.71 0.089 ± 0.001 0.151 ± 0.001 16.25 ± 0.02 15.19 ± 0.01 1.06 ± 0.01 -8.05 -9.11 Freedman (61001)55446.80 0.092 ± 0.001 0.143 ± 0.001 16.22 ± 0.02 15.25 ± 0.01 0.97 ± 0.01 -8.08 -9.05 Freedman (61001)55595.31 0.079 ± 0.001 0.146 ± 0.001 16.32 ± 0.02 15.22 ± 0.01 1.01 ± 0.01 -8.07 -9.08 Freedman (61001)55595.31 0.079 ± 0.001 0.113 ± 0.001 16.38 ± 0.02 15.50 ± 0.01 0.88 ± 0.02 -7.29 -8.86 Freedman (61001)55605.12 0.076 ± 0.001 0.117 ± 0.001 16.41 ± 0.02 15.64 ± 0.01 0.95 ± 0.02 -7.87 -8.82 Freedman (61001)55625.55 0.075 ± 0.001 0.117 ± 0.001 16.43 ± 0.02 15.64 ± 0.01 0.92 ± 0.02 -7.87 -8.82 Freedman (61001)55825.25 0.070 ± 0.001 0.104 ± 0.001 16.52 ± 0.02 15.69 ± 0.01 0.92 ± 0.02 -7.87 -8.82 Freedman (61001)55825.25 0.070 ± 0.001 0.095 ± 0.001 16.59 ± 0.02 15.69 ± 0.01 0.92 ± 0.02 -7.87 -8.53 Kasilwal (10130)5597.41 0.065 ± 0.001 0.99 ± 0.001 16.59 ± 0.02 15.77 ± 0.01 0.88 ± 0.02 -7.65 -8.53 Kasilwal (10136)5692.78 0.065 ± 0.001 0.99 ± 0.001 16.62 ± 0.02 15.76 ± 0.01 0.78 ± 0.02 -7.66 -8.44 Kasilwal (10136)5712.12 0.062 ± 0.001 $0.$	55252.40	0.100 ± 0.001	0.172 ± 0.001	16.12 ± 0.01	15.05 ± 0.01	1.07 ± 0.01	-8.18	-9.25	Freedman (61001)
55446.80 0.092 ± 0.00 0.143 ± 0.00 16.22 ± 0.02 15.25 ± 0.01 0.97 ± 0.01 -8.08 -9.05 Freedman (61001)55595.93 0.079 ± 0.001 0.120 ± 0.001 16.33 ± 0.02 15.22 ± 0.01 1.01 ± 0.01 -8.07 -9.08 Freedman (61001)55695.93 0.079 ± 0.001 0.113 ± 0.001 16.38 ± 0.02 15.44 ± 0.01 0.94 ± 0.02 -7.92 -8.86 Freedman (61001)55615.06 0.076 ± 0.001 0.117 ± 0.001 16.41 ± 0.02 15.64 ± 0.01 0.95 ± 0.02 -7.87 -8.82 Freedman (61001)55625.55 0.075 ± 0.001 0.115 ± 0.001 16.42 ± 0.02 15.66 ± 0.01 0.92 ± 0.02 -7.87 -8.82 Freedman (61001)55625.55 0.070 ± 0.001 0.114 ± 0.001 16.52 ± 0.02 15.60 ± 0.01 0.92 ± 0.02 -7.87 -8.82 Freedman (61001)55825.25 0.070 ± 0.001 0.104 ± 0.001 16.52 ± 0.02 15.60 ± 0.01 0.92 ± 0.02 -7.87 -8.82 Freedman (61001)55825.25 0.070 ± 0.001 0.089 ± 0.001 16.59 ± 0.02 15.69 ± 0.01 0.90 ± 0.02 -7.71 -8.61 Boyer (8063)56714.37 0.064 ± 0.001 $-\pm 16.69 \pm 0.02$ 15.77 ± 0.01 0.88 ± 0.02 -7.67 -8.53 Kasiwal (10136)56925.33 0.063 ± 0.001 0.081 ± 0.001 16.62 ± 0.02 15.76 ± 0.01 0.77 ± 0.02 -7.67 -8.45 Kasiwal (1063)57121.20 0.062 ± 0.001 0.081 ± 0.001 <	55428.67	0.090 ± 0.001	0.147 ± 0.001	16.23 ± 0.01	15.22 ± 0.01	1.01 ± 0.01	-8.07	-9.08	Freedman (61001)
55456.01 0.091 ± 0.001 0.146 ± 0.001 16.23 ± 0.02 15.22 ± 0.01 1.01 ± 0.01 -8.07 -9.08 Freedman (61001)55595.93 0.079 ± 0.001 0.120 ± 0.001 16.38 ± 0.02 15.44 ± 0.01 0.94 ± 0.02 -7.92 -8.86 Freedman (61001)55605.12 0.076 ± 0.001 0.117 ± 0.001 16.41 ± 0.02 15.46 ± 0.01 0.95 ± 0.02 -7.89 -8.84 Freedman (61001)55615.06 0.076 ± 0.001 0.117 ± 0.001 16.41 ± 0.02 15.46 ± 0.01 0.95 ± 0.02 -7.87 -8.82 Freedman (61001)55625.25 0.075 ± 0.001 0.104 ± 0.001 16.52 ± 0.02 15.60 ± 0.01 0.92 ± 0.02 -7.78 -8.82 Freedman (61001)55825.25 0.070 ± 0.001 0.095 ± 0.001 16.59 ± 0.02 $1-5.0 \pm 0.01$ 0.90 ± 0.02 -7.71 -8.61 Boyer (80063)56714.37 0.064 ± 0.001 $-\pm 16.60 \pm 0.02$ $-\pm -\pm -7.70$ $-$ Colbert (90230)56748.93 0.062 ± 0.001 0.090 ± 0.001 16.59 ± 0.02 15.76 ± 0.01 0.88 ± 0.02 -7.67 -8.48 Kasliwal (10136)5692.78 0.065 ± 0.001 0.091 ± 0.001 16.62 ± 0.02 15.86 ± 0.01 0.76 ± 0.02 -7.67 -8.45 Kasliwal (1063)57320.45 0.063 ± 0.001 0.081 ± 0.001 16.62 ± 0.02 15.85 ± 0.02 0.76 -8.45 Kasliwal (11063)57320.45 0.063 ± 0.001 0.084 ± 0.001 16.63 ± 0.02 $15.81 \pm$	55436.71	0.089 ± 0.001	0.151 ± 0.001	16.25 ± 0.02	15.19 ± 0.01	1.06 ± 0.01	-8.05	-9.11	Freedman (61001)
55595.93 0.079 ± 0.001 0.120 ± 0.001 16.38 ± 0.02 15.44 ± 0.01 0.94 ± 0.02 -7.92 -8.86 Freedman (61001)55605.12 0.079 ± 0.001 0.113 ± 0.001 16.38 ± 0.02 15.50 ± 0.01 0.88 ± 0.02 -7.92 -8.80 Freedman (61001)55615.06 0.076 ± 0.001 0.117 ± 0.001 16.41 ± 0.02 15.46 ± 0.01 0.95 ± 0.02 -7.82 -8.84 Freedman (61001)55625.55 0.075 ± 0.001 0.115 ± 0.001 16.43 ± 0.02 15.48 ± 0.01 0.92 ± 0.02 -7.87 -8.82 Freedman (61001)55825.25 0.070 ± 0.001 0.104 ± 0.001 16.52 ± 0.02 15.69 ± 0.01 0.92 ± 0.02 -7.77 -8.61 Boyer (80063)56714.37 0.064 ± 0.001 $-\pm 16.60 \pm 0.02$ $-\pm -\pm -7.70$ $-$ Colbert (90230)56748.33 0.062 ± 0.001 0.099 ± 0.001 16.59 ± 0.02 15.77 ± 0.01 0.88 ± 0.02 -7.67 -8.48 Kasliwal (10136)56922.78 0.065 ± 0.001 0.090 ± 0.001 16.62 ± 0.02 15.76 ± 0.01 0.76 ± 0.02 -7.67 -8.48 Kasliwal (10136)5712.12.0 0.062 ± 0.001 0.084 ± 0.001 16.62 ± 0.02 15.85 ± 0.01 0.79 ± 0.02 -7.67 -8.48 Kasliwal (1063)57302.62 0.063 ± 0.001 0.094 ± 0.001 16.62 ± 0.02 15.81 ± 0.01 0.79 ± 0.02 -7.67 -8.46 Kasliwal (11063)57469.00 0.062 ± 0.001 0.083 ± 0.001 16.63	55446.80	0.092 ± 0.001	0.143 ± 0.001	16.22 ± 0.02	15.25 ± 0.01	0.97 ± 0.01	-8.08	-9.05	Freedman (61001)
55605.12 0.079 ± 0.001 0.113 ± 0.001 16.38 ± 0.02 15.50 ± 0.01 0.88 ± 0.02 -7.92 -8.80 Freedman (61001)55615.06 0.076 ± 0.001 0.117 ± 0.001 16.41 ± 0.02 15.46 ± 0.01 0.95 ± 0.02 -7.89 -8.84 Freedman (61001)55625.55 0.075 ± 0.001 0.115 ± 0.001 16.43 ± 0.02 15.48 ± 0.01 0.95 ± 0.02 -7.87 -8.82 Freedman (61001)55825.25 0.070 ± 0.001 0.104 ± 0.001 16.52 ± 0.02 15.69 ± 0.01 0.92 ± 0.02 -7.78 -8.70 Boyer (80063)56714.37 0.064 ± 0.001 $-\pm 16.69 \pm 0.02$ $-\pm -\pm -7.70$ $-$ Colbert (90230)56748.93 0.062 ± 0.001 0.099 ± 0.001 16.59 ± 0.02 15.77 ± 0.01 0.88 ± 0.02 -7.67 -8.54 Kasliwal (10136)56922.78 0.065 ± 0.001 0.091 ± 0.001 16.65 ± 0.02 15.76 ± 0.01 0.83 ± 0.02 -7.67 -8.54 Kasliwal (10163)57121.20 0.062 ± 0.001 0.081 ± 0.001 16.61 ± 0.02 15.85 ± 0.02 0.78 ± 0.02 -7.67 -8.45 Kasliwal (10163)57305.62 0.063 ± 0.001 0.94 ± 0.001 16.62 ± 0.02 15.84 ± 0.01 0.79 ± 0.02 -7.67 -8.46 Kasliwal (1063)57469.00 0.062 ± 0.001 0.084 ± 0.001 16.61 ± 0.02 15.84 ± 0.01 0.79 ± 0.02 -7.67 -8.46 Kasliwal (1063)57305.62 0.063 ± 0.001 0.084 ± 0.001 $16.61 \pm $	55456.01	0.091 ± 0.001	0.146 ± 0.001	16.23 ± 0.02	15.22 ± 0.01	1.01 ± 0.01	-8.07	-9.08	Freedman (61001)
55615.06 0.076 ± 0.001 0.117 ± 0.001 16.41 ± 0.02 15.46 ± 0.01 0.95 ± 0.02 7.89 -8.84 Freedman (61001)55625.55 0.075 ± 0.001 0.115 ± 0.001 16.43 ± 0.02 15.48 ± 0.01 0.95 ± 0.02 -7.87 -8.82 Freedman (61001)55825.25 0.070 ± 0.001 0.104 ± 0.001 16.52 ± 0.02 15.60 ± 0.01 0.92 ± 0.02 -7.87 -8.70 Boyer (80063)55977.41 0.065 ± 0.001 -0.95 ± 0.001 16.59 ± 0.02 -5.69 ± 0.01 0.90 ± 0.02 -7.71 -8.61 Boyer (80063)56714.37 0.064 ± 0.001 $-\pm 16.60 \pm 0.02$ $-\pm -\pm -7.70$ $-$ Colbert (90230)56784.93 0.062 ± 0.001 0.099 ± 0.001 16.65 ± 0.02 15.77 ± 0.01 0.88 ± 0.02 -7.67 -8.53 Kasliwal (10136)56922.78 0.065 ± 0.001 0.99 ± 0.001 16.62 ± 0.02 15.76 ± 0.01 0.83 ± 0.02 -7.67 -8.44 Kasliwal (10136)57121.20 0.062 ± 0.001 0.88 ± 0.002 15.85 ± 0.02 0.78 ± 0.02 -7.67 -8.45 Kasliwal (11063)57305.62 0.63 ± 0.001 0.99 ± 0.001 16.62 ± 0.02 15.85 ± 0.01 0.79 ± 0.02 -7.67 -8.46 Kasliwal (11063)57462.10 0.064 ± 0.001 0.98 ± 0.001 16.62 ± 0.02 15.81 ± 0.01 0.77 ± 0.02 -7.67 -8.46 Kasliwal (11063)57462.10 0.064 ± 0.001 0.98 ± 0.001 16.62 ± 0.02 15.81 ± 0.01 </td <td>55595.93</td> <td>0.079 ± 0.001</td> <td>0.120 ± 0.001</td> <td>16.38 ± 0.02</td> <td>15.44 ± 0.01</td> <td>0.94 ± 0.02</td> <td>-7.92</td> <td>-8.86</td> <td>Freedman (61001)</td>	55595.93	0.079 ± 0.001	0.120 ± 0.001	16.38 ± 0.02	15.44 ± 0.01	0.94 ± 0.02	-7.92	-8.86	Freedman (61001)
55625.55 0.075 ± 0.001 0.115 ± 0.001 16.43 ± 0.02 15.48 ± 0.01 0.95 ± 0.02 -7.87 -8.82 Freedman (f1001)55825.25 0.070 ± 0.001 0.104 ± 0.001 16.52 ± 0.02 15.60 ± 0.01 0.92 ± 0.02 -7.87 -8.70 Boyer (8003)55977.41 0.065 ± 0.001 0.95 ± 0.001 16.59 ± 0.02 15.69 ± 0.01 0.90 ± 0.02 -7.71 -8.61 Boyer (8003)56714.37 0.064 ± 0.001 $-\pm 16.60 \pm 0.02$ $-\pm -\pm -7.70$ $-$ Colbert (90230)56748.93 0.062 ± 0.001 0.099 ± 0.001 16.59 ± 0.02 15.75 ± 0.01 0.88 ± 0.02 -7.65 -8.53 Kasiwal (10136)56922.78 0.065 ± 0.001 0.090 ± 0.001 16.62 ± 0.02 15.76 ± 0.01 0.76 ± 0.02 -7.67 -8.54 Kasiwal (10136)5712.120 0.062 ± 0.001 0.081 ± 0.001 16.62 ± 0.02 15.85 ± 0.02 0.78 ± 0.02 -7.67 -8.45 Kasiwal (11063)57305.62 0.063 ± 0.001 0.084 ± 0.001 16.62 ± 0.02 15.85 ± 0.02 0.79 ± 0.02 -7.67 -8.46 Kasiwal (11063)57462.10 0.064 ± 0.001 0.084 ± 0.001 16.63 ± 0.02 15.84 ± 0.01 0.79 ± 0.02 -7.67 -8.46 Kasiwal (11063)57305.62 0.063 ± 0.001 0.083 ± 0.001 16.64 ± 0.02 15.84 ± 0.01 0.79 ± 0.02 -7.67 -8.46 Kasiwal (11063)57462.10 0.064 ± 0.001 0.083 ± 0.001 16.64 ± 0.02 <td>55605.12</td> <td>0.079 ± 0.001</td> <td>0.113 ± 0.001</td> <td>16.38 ± 0.02</td> <td>15.50 ± 0.01</td> <td>0.88 ± 0.02</td> <td>-7.92</td> <td>-8.80</td> <td>Freedman (61001)</td>	55605.12	0.079 ± 0.001	0.113 ± 0.001	16.38 ± 0.02	15.50 ± 0.01	0.88 ± 0.02	-7.92	-8.80	Freedman (61001)
58825.25 0.070 ± 0.001 0.104 ± 0.001 16.52 ± 0.02 15.60 ± 0.01 0.92 ± 0.02 -7.78 -8.70 Boyer (8003) 55977.41 0.065 ± 0.001 0.095 ± 0.001 16.59 ± 0.02 15.69 ± 0.01 0.90 ± 0.02 -7.71 -8.61 Boyer (8003) 56714.37 0.064 ± 0.001 $-\pm 16.60 \pm 0.02$ $-\pm -\pm -7.70$ $-$ Colbert (90230) 56748.93 0.062 ± 0.001 0.089 ± 0.001 16.65 ± 0.02 15.77 ± 0.01 0.88 ± 0.02 -7.65 -8.53 Kasliwal (10136) 56922.78 0.065 ± 0.001 0.090 ± 0.001 16.62 ± 0.02 15.76 ± 0.01 0.83 ± 0.02 -7.67 -8.54 Kasliwal (10136) 56921.33 0.063 ± 0.001 0.081 ± 0.001 16.62 ± 0.02 15.85 ± 0.02 0.78 ± 0.02 -7.67 -8.45 Kasliwal (10163) 57121.20 0.062 ± 0.001 0.081 ± 0.001 16.61 ± 0.02 15.82 ± 0.01 0.79 ± 0.02 -7.67 -8.45 Kasliwal (10163) 57300.46 0.064 ± 0.001 0.084 ± 0.001 16.62 ± 0.02 15.82 ± 0.01 0.79 ± 0.02 -7.67 -8.46 Kasliwal (1063) 57320.45 0.63 ± 0.001 0.083 ± 0.001 16.62 ± 0.02 15.87 ± 0.01 0.79 ± 0.02 -7.67 -8.46 Kasliwal (1063) 57462.10 0.664 ± 0.001 0.083 ± 0.001 16.63 ± 0.02 15.87 ± 0.01 0.75 ± 0.02 -7.67 -8.44 Kasliwal (1063) 57452.02 0.664 ± 0.001 0.082 ± 0.001 </td <td>55615.06</td> <td>0.076 ± 0.001</td> <td>0.117 ± 0.001</td> <td>16.41 ± 0.02</td> <td>15.46 ± 0.01</td> <td>0.95 ± 0.02</td> <td>-7.89</td> <td>-8.84</td> <td>Freedman (61001)</td>	55615.06	0.076 ± 0.001	0.117 ± 0.001	16.41 ± 0.02	15.46 ± 0.01	0.95 ± 0.02	-7.89	-8.84	Freedman (61001)
55977.41 0.065 ± 0.01 0.095 ± 0.001 16.59 ± 0.02 15.69 ± 0.01 0.90 ± 0.02 -7.71 -8.61 Boyer (80063)56714.37 0.064 ± 0.001 $-\pm 16.60 \pm 0.02$ $-\pm -\pm -7.70$ $-$ Colbert (90230)56748.93 0.062 ± 0.001 0.089 ± 0.001 16.65 ± 0.02 15.77 ± 0.01 0.88 ± 0.02 -7.65 -8.53 Kaslival (10136)56922.78 0.065 ± 0.001 0.909 ± 0.001 16.59 ± 0.02 15.76 ± 0.01 0.83 ± 0.02 -7.71 -8.54 Kaslival (10136)56951.33 0.063 ± 0.001 0.981 ± 0.001 16.62 ± 0.02 15.86 ± 0.01 0.76 ± 0.02 -7.68 -8.44 Kaslival (10136)57121.20 0.062 ± 0.001 0.084 ± 0.001 16.61 ± 0.02 15.85 ± 0.02 0.78 ± 0.02 -7.67 -8.45 Kaslival (11063)57305.62 0.063 ± 0.001 0.94 ± 0.001 16.62 ± 0.02 15.71 ± 0.01 0.91 ± 0.02 -7.67 -8.46 Kaslival (11063)57302.45 0.063 ± 0.001 0.081 ± 0.001 16.63 ± 0.02 15.81 ± 0.01 0.77 ± 0.02 -7.67 -8.44 Kaslival (11063)57462.10 0.064 ± 0.001 0.83 ± 0.001 16.61 ± 0.02 15.87 ± 0.01 0.77 ± 0.02 -7.67 -8.44 Kaslival (11063)57469.00 0.062 ± 0.001 0.81 ± 0.001 16.61 ± 0.02 15.86 ± 0.01 0.77 ± 0.02 -7.66 -8.44 Kaslival (11063)57488.83 0.064 ± 0.001 0.81 ± 0.001 $16.61 \pm 0.$	55625.55	0.075 ± 0.001	0.115 ± 0.001	16.43 ± 0.02	15.48 ± 0.01	0.95 ± 0.02	-7.87	-8.82	Freedman (61001)
56714.37 0.064 ± 0.001 $-\pm 16.60 \pm 0.02$ $-\pm -\pm -7.70$ $-$ Colbert (90230) 56748.93 0.062 ± 0.001 0.089 ± 0.001 16.55 ± 0.02 15.77 ± 0.01 0.88 ± 0.02 7.65 8.53 Kasliwal (10136) 56922.78 0.065 ± 0.001 0.090 ± 0.001 16.59 ± 0.02 15.76 ± 0.01 0.83 ± 0.02 7.71 8.54 Kasliwal (10136) 56951.33 0.063 ± 0.001 0.081 ± 0.001 16.62 ± 0.02 15.86 ± 0.01 0.76 ± 0.02 7.68 8.44 Kasliwal (10136) 57121.20 0.062 ± 0.001 0.082 ± 0.001 16.63 ± 0.02 15.85 ± 0.02 0.78 ± 0.02 7.67 8.48 Kasliwal (1063) 57305.62 0.063 ± 0.001 0.094 ± 0.001 16.62 ± 0.02 15.71 ± 0.01 0.91 ± 0.02 7.68 8.59 Kasliwal (11063) 57305.62 0.063 ± 0.001 0.094 ± 0.001 16.62 ± 0.02 15.71 ± 0.01 0.91 ± 0.02 7.68 8.59 Kasliwal (11063) 57302.45 0.063 ± 0.001 0.083 ± 0.001 16.62 ± 0.02 15.84 ± 0.01 0.77 ± 0.02 7.67 8.48 Kasliwal (11063) 57469.00 0.062 ± 0.001 0.83 ± 0.001 16.63 ± 0.02 15.87 ± 0.01 0.75 ± 0.02 7.67 8.44 Kasliwal (11063) 57488.83 0.064 ± 0.001 0.81 ± 0.001 16.64 ± 0.02 15.86 ± 0.01 0.75 ± 0.02 7.66 8.44 Kasliwal (13053) 57673.33 0.062 ± 0.001 0.081 ± 0.001 1	55825.25	0.070 ± 0.001	0.104 ± 0.001	16.52 ± 0.02	15.60 ± 0.01	0.92 ± 0.02	-7.78	-8.70	Boyer (80063)
56748.93 0.062 ± 0.001 0.089 ± 0.001 16.65 ± 0.02 15.77 ± 0.01 0.88 ± 0.02 -7.65 -8.53 Kasliwal (10136) 56922.78 0.065 ± 0.001 0.090 ± 0.001 16.59 ± 0.02 15.76 ± 0.01 0.83 ± 0.02 -7.71 -8.54 Kasliwal (10136) 56951.33 0.063 ± 0.001 0.081 ± 0.001 16.62 ± 0.02 15.86 ± 0.01 0.76 ± 0.02 -7.68 -8.44 Kasliwal (10136) 57121.20 0.062 ± 0.001 0.082 ± 0.001 16.63 ± 0.02 15.85 ± 0.02 0.78 ± 0.02 -7.69 -8.48 Kasliwal (1063) 57305.62 0.063 ± 0.001 0.094 ± 0.001 16.62 ± 0.02 15.81 ± 0.01 0.79 ± 0.02 -7.68 -8.59 Kasliwal (11063) 57305.62 0.063 ± 0.001 0.084 ± 0.001 16.62 ± 0.02 15.81 ± 0.01 0.79 ± 0.02 -7.67 -8.46 Kasliwal (11063) 57305.62 0.063 ± 0.001 0.083 ± 0.001 16.62 ± 0.02 15.81 ± 0.01 0.79 ± 0.02 -7.67 -8.46 Kasliwal (11063) 57462.10 0.064 ± 0.001 0.083 ± 0.001 16.63 ± 0.02 15.87 ± 0.01 0.77 ± 0.02 -7.67 -8.43 Kasliwal (11063) 57488.83 0.064 ± 0.001 0.081 ± 0.001 16.61 ± 0.02 15.86 ± 0.01 0.75 ± 0.02 -7.66 -8.44 Kasliwal (10353) 57673.33 0.062 ± 0.001 0.081 ± 0.001 16.61 ± 0.02 15.86 ± 0.01 0.77 ± 0.02 -7.67 -8.44 Kasliwal (13053) 58045.60	55977.41	0.065 ± 0.001	0.095 ± 0.001	16.59 ± 0.02	15.69 ± 0.01	0.90 ± 0.02	-7.71	-8.61	Boyer (80063)
56922.78 0.065 ± 0.001 0.090 ± 0.001 16.59 ± 0.02 15.76 ± 0.01 0.83 ± 0.02 -7.71 -8.54 Kasliwal (10136) 56951.33 0.063 ± 0.001 0.081 ± 0.001 16.62 ± 0.02 15.86 ± 0.01 0.76 ± 0.02 -7.68 -8.44 Kasliwal (10136) 57121.20 0.062 ± 0.001 0.084 ± 0.001 16.63 ± 0.02 15.85 ± 0.02 0.78 ± 0.02 -7.67 -8.45 Kasliwal (11063) 57300.46 0.064 ± 0.001 0.084 ± 0.001 16.61 ± 0.02 15.82 ± 0.01 0.79 ± 0.02 -7.67 -8.48 Kasliwal (11063) 57305.62 0.063 ± 0.001 0.094 ± 0.001 16.62 ± 0.02 15.71 ± 0.01 0.91 ± 0.02 -7.67 -8.46 Kasliwal (11063) 57320.45 0.063 ± 0.001 0.083 ± 0.001 16.62 ± 0.02 15.84 ± 0.01 0.77 ± 0.02 -7.67 -8.46 Kasliwal (11063) 57462.10 0.064 ± 0.001 0.083 ± 0.001 16.63 ± 0.02 15.87 ± 0.01 0.77 ± 0.02 -7.67 -8.43 Kasliwal (11063) 57489.00 0.062 ± 0.001 0.081 ± 0.001 16.61 ± 0.02 15.87 ± 0.01 0.75 ± 0.02 -7.66 -8.44 Kasliwal (11063) 57673.33 0.062 ± 0.001 0.081 ± 0.001 16.67 ± 0.02 15.90 ± 0.01 0.77 ± 0.02 -7.66 -8.44 Kasliwal (13053) 58045.60 0.062 ± 0.001 0.081 ± 0.001 16.63 ± 0.02 15.90 ± 0.01 0.77 ± 0.02 -7.66 -8.44 Kasliwal (13053) 5844.50	56714.37	0.064 ± 0.001	- ± -	16.60 ± 0.02	- ± -	- ± -	-7.70	_	Colbert (90230)
56951.33 0.063 ± 0.001 0.081 ± 0.001 16.62 ± 0.02 15.86 ± 0.01 0.76 ± 0.02 -7.68 -8.44 Kasliwal (10136) 57121.20 0.062 ± 0.001 0.082 ± 0.001 16.63 ± 0.02 15.85 ± 0.02 0.78 ± 0.02 -7.67 -8.45 Kasliwal (11063) 57300.46 0.064 ± 0.001 0.084 ± 0.001 16.61 ± 0.02 15.82 ± 0.01 0.79 ± 0.02 -7.67 -8.48 Kasliwal (11063) 57305.62 0.063 ± 0.001 0.094 ± 0.001 16.62 ± 0.02 15.71 ± 0.01 0.91 ± 0.02 -7.67 -8.46 Kasliwal (11063) 57320.45 0.063 ± 0.001 0.083 ± 0.001 16.63 ± 0.02 15.84 ± 0.01 0.79 ± 0.02 -7.67 -8.46 Kasliwal (11063) 57462.10 0.064 ± 0.001 0.083 ± 0.001 16.60 ± 0.02 15.83 ± 0.01 0.77 ± 0.02 -7.67 -8.43 Kasliwal (11063) 57469.00 0.062 ± 0.001 0.081 ± 0.001 16.61 ± 0.02 15.87 ± 0.01 0.75 ± 0.02 -7.67 -8.43 Kasliwal (11063) 57469.00 0.062 ± 0.001 0.081 ± 0.001 16.61 ± 0.02 15.86 ± 0.01 0.75 ± 0.02 -7.66 -8.44 Kasliwal (11063) 57673.33 0.062 ± 0.001 0.081 ± 0.001 16.64 ± 0.02 15.86 ± 0.01 0.77 ± 0.02 -7.66 -8.44 Kasliwal (13053) 5842.60 0.062 ± 0.001 0.081 ± 0.001 16.63 ± 0.02 15.90 ± 0.01 0.77 ± 0.02 -7.67 -8.44 Kasliwal (13053) 58445.60	56748.93	0.062 ± 0.001	0.089 ± 0.001	16.65 ± 0.02	15.77 ± 0.01	0.88 ± 0.02	-7.65	-8.53	Kasliwal (10136)
57121.20 0.062 ± 0.001 0.082 ± 0.001 16.63 ± 0.02 15.85 ± 0.02 0.78 ± 0.02 -7.67 -8.45 Kasliwal (11063) 57300.46 0.064 ± 0.001 0.084 ± 0.001 16.61 ± 0.02 15.82 ± 0.01 0.79 ± 0.02 -7.69 -8.48 Kasliwal (11063) 57305.62 0.063 ± 0.001 0.094 ± 0.001 16.62 ± 0.02 15.71 ± 0.01 0.91 ± 0.02 -7.67 -8.46 Kasliwal (11063) 57320.45 0.063 ± 0.001 0.083 ± 0.001 16.63 ± 0.02 15.84 ± 0.01 0.79 ± 0.02 -7.67 -8.46 Kasliwal (11063) 57462.10 0.064 ± 0.001 0.083 ± 0.001 16.60 ± 0.02 15.83 ± 0.01 0.77 ± 0.02 -7.67 -8.43 Kasliwal (11063) 57469.00 0.062 ± 0.001 0.081 ± 0.001 16.63 ± 0.02 15.87 ± 0.01 0.75 ± 0.02 -7.67 -8.43 Kasliwal (11063) 57469.00 0.062 ± 0.001 0.081 ± 0.001 16.61 ± 0.02 15.86 ± 0.01 0.75 ± 0.02 -7.67 -8.44 Kasliwal (11063) 57673.33 0.062 ± 0.001 0.081 ± 0.001 16.67 ± 0.02 15.90 ± 0.01 0.77 ± 0.02 -7.67 -8.44 Kasliwal (13053) 5842.60 0.062 ± 0.001 0.081 ± 0.001 16.67 ± 0.02 15.90 ± 0.01 0.77 ± 0.02 -7.67 -8.44 Kasliwal (13053) 58443.65 0.061 ± 0.001 0.079 ± 0.001 16.67 ± 0.02 15.90 ± 0.01 0.77 ± 0.02 -7.67 -8.44 Kasliwal (13053) 58443.65	56922.78	0.065 ± 0.001	0.090 ± 0.001	16.59 ± 0.02	15.76 ± 0.01	0.83 ± 0.02	-7.71	-8.54	Kasliwal (10136)
57300.46 0.064 ± 0.001 0.084 ± 0.001 16.61 ± 0.02 15.82 ± 0.01 0.79 ± 0.02 -7.69 -8.48 Kasliwal (11063)57305.62 0.063 ± 0.001 0.094 ± 0.001 16.62 ± 0.02 15.71 ± 0.01 0.91 ± 0.02 -7.68 -8.59 Kasliwal (11063)57320.45 0.063 ± 0.001 0.083 ± 0.001 16.63 ± 0.02 15.84 ± 0.01 0.79 ± 0.02 -7.67 -8.46 Kasliwal (11063)57462.10 0.064 ± 0.001 0.083 ± 0.001 16.60 ± 0.02 15.83 ± 0.01 0.77 ± 0.02 -7.67 -8.43 Kasliwal (11063)57469.00 0.062 ± 0.001 0.081 ± 0.001 16.63 ± 0.02 15.87 ± 0.01 0.76 ± 0.02 -7.67 -8.44 Kasliwal (11063)57488.83 0.064 ± 0.001 0.081 ± 0.001 16.61 ± 0.02 15.86 ± 0.01 0.75 ± 0.02 -7.66 -8.44 Kasliwal (11063)57673.33 0.062 ± 0.001 0.081 ± 0.001 16.67 ± 0.02 15.90 ± 0.01 0.77 ± 0.02 -7.66 -8.44 Kasliwal (13053)58045.60 0.062 ± 0.001 0.081 ± 0.001 16.67 ± 0.02 15.90 ± 0.01 0.77 ± 0.02 -7.67 -8.44 Kasliwal (13053)58242.81 0.091 ± 0.001 0.150 ± 0.001 16.22 ± 0.02 15.20 ± 0.01 1.02 ± 0.01 -8.08 -9.10 Kasliwal (13053)58443.65 0.104 ± 0.001 0.188 ± 0.001 16.08 ± 0.01 14.95 ± 0.01 1.13 ± 0.01 -8.22 -9.35 Kasliwal (14089)58581.44 0.074 ± 0.001 <t< td=""><td>56951.33</td><td>0.063 ± 0.001</td><td>0.081 ± 0.001</td><td>16.62 ± 0.02</td><td>15.86 ± 0.01</td><td>0.76 ± 0.02</td><td>-7.68</td><td>-8.44</td><td>Kasliwal (10136)</td></t<>	56951.33	0.063 ± 0.001	0.081 ± 0.001	16.62 ± 0.02	15.86 ± 0.01	0.76 ± 0.02	-7.68	-8.44	Kasliwal (10136)
57305.62 0.063 ± 0.001 0.094 ± 0.001 16.62 ± 0.02 15.71 ± 0.01 0.91 ± 0.02 -7.68 -8.59 Kasliwal (11063)57320.45 0.063 ± 0.001 0.083 ± 0.001 16.63 ± 0.02 15.84 ± 0.01 0.79 ± 0.02 -7.67 -8.46 Kasliwal (11063)57462.10 0.064 ± 0.001 0.083 ± 0.001 16.60 ± 0.02 15.83 ± 0.01 0.77 ± 0.02 -7.70 -8.47 Kasliwal (11063)57469.00 0.062 ± 0.001 0.081 ± 0.001 16.63 ± 0.02 15.87 ± 0.01 0.76 ± 0.02 -7.67 -8.43 Kasliwal (11063)57488.83 0.064 ± 0.001 0.082 ± 0.001 16.61 ± 0.02 15.86 ± 0.01 0.75 ± 0.02 -7.66 -8.44 Kasliwal (11063)57673.33 0.062 ± 0.001 0.081 ± 0.001 16.67 ± 0.02 15.90 ± 0.01 0.77 ± 0.02 -7.63 -8.40 Kasliwal (13053)57852.92 0.061 ± 0.001 0.079 ± 0.001 16.67 ± 0.02 15.90 ± 0.01 0.77 ± 0.02 -7.67 -8.44 Kasliwal (13053)58045.60 0.062 ± 0.001 0.081 ± 0.001 16.63 ± 0.02 15.86 ± 0.01 0.77 ± 0.02 -7.67 -8.44 Kasliwal (13053)58242.81 0.091 ± 0.001 0.150 ± 0.001 16.63 ± 0.02 15.20 ± 0.01 1.02 ± 0.01 -8.08 -9.10 Kasliwal (13053)58443.65 0.104 ± 0.001 0.188 ± 0.001 16.95 ± 0.02 15.52 ± 0.01 0.93 ± 0.02 -7.85 -8.78 Kasliwal (14089)585607.97 0.074 ± 0.001 <	57121.20	0.062 ± 0.001	0.082 ± 0.001	16.63 ± 0.02	15.85 ± 0.02	0.78 ± 0.02	-7.67	-8.45	Kasliwal (11063)
57320.45 0.063 ± 0.001 0.083 ± 0.001 16.63 ± 0.02 15.84 ± 0.01 0.79 ± 0.02 -7.67 -8.46 Kasliwal (11063)57462.10 0.064 ± 0.001 0.083 ± 0.001 16.60 ± 0.02 15.83 ± 0.01 0.77 ± 0.02 -7.70 -8.47 Kasliwal (11063)57469.00 0.062 ± 0.001 0.081 ± 0.001 16.63 ± 0.02 15.87 ± 0.01 0.76 ± 0.02 -7.67 -8.43 Kasliwal (11063)57488.83 0.064 ± 0.001 0.082 ± 0.001 16.61 ± 0.02 15.86 ± 0.01 0.75 ± 0.02 -7.66 -8.44 Kasliwal (11063)57673.33 0.062 ± 0.001 0.081 ± 0.001 16.67 ± 0.02 15.86 ± 0.01 0.77 ± 0.02 -7.67 -8.44 Kasliwal (13053)57852.92 0.061 ± 0.001 0.079 ± 0.001 16.67 ± 0.02 15.90 ± 0.01 0.77 ± 0.02 -7.67 -8.44 Kasliwal (13053)58045.60 0.062 ± 0.001 0.081 ± 0.001 16.63 ± 0.02 15.86 ± 0.01 0.77 ± 0.02 -7.67 -8.44 Kasliwal (13053)58242.81 0.091 ± 0.001 0.150 ± 0.001 16.22 ± 0.02 15.20 ± 0.01 1.02 ± 0.01 -8.08 -9.10 Kasliwal (13053)58443.65 0.104 ± 0.001 0.111 ± 0.001 16.45 ± 0.02 15.52 ± 0.01 0.93 ± 0.02 -7.85 -8.76 Kasliwal (14089)58507.97 0.074 ± 0.001 0.109 ± 0.001 16.44 ± 0.02 15.54 ± 0.01 0.90 ± 0.02 -7.86 -8.76 Kasliwal (14089)	57300.46	0.064 ± 0.001	0.084 ± 0.001	16.61 ± 0.02	15.82 ± 0.01	0.79 ± 0.02	-7.69	-8.48	Kasliwal (11063)
57462.10 0.064 ± 0.001 0.083 ± 0.001 16.60 ± 0.02 15.83 ± 0.01 0.77 ± 0.02 -7.70 -8.47 Kasliwal (11063)57469.00 0.062 ± 0.001 0.081 ± 0.001 16.63 ± 0.02 15.87 ± 0.01 0.76 ± 0.02 -7.67 -8.43 Kasliwal (11063)57488.83 0.064 ± 0.001 0.082 ± 0.001 16.61 ± 0.02 15.86 ± 0.01 0.75 ± 0.02 -7.69 -8.44 Kasliwal (11063)57673.33 0.062 ± 0.001 0.081 ± 0.001 16.64 ± 0.02 15.86 ± 0.01 0.78 ± 0.02 -7.66 -8.44 Kasliwal (13053)57852.92 0.061 ± 0.001 0.079 ± 0.001 16.67 ± 0.02 15.90 ± 0.01 0.77 ± 0.02 -7.67 -8.44 Kasliwal (13053)58045.60 0.062 ± 0.001 0.081 ± 0.001 16.63 ± 0.02 15.86 ± 0.01 0.77 ± 0.02 -7.67 -8.44 Kasliwal (13053)58242.81 0.091 ± 0.001 0.150 ± 0.001 16.22 ± 0.02 15.20 ± 0.01 1.02 ± 0.01 -8.08 -9.10 Kasliwal (13053)58443.65 0.104 ± 0.001 0.118 ± 0.001 16.45 ± 0.02 15.52 ± 0.01 0.93 ± 0.02 -7.85 -8.78 Kasliwal (14089)58581.44 0.074 ± 0.001 0.119 ± 0.001 16.44 ± 0.02 15.54 ± 0.01 0.90 ± 0.02 -7.86 -8.76 Kasliwal (14089)58607.97 0.074 ± 0.001 0.109 ± 0.001 16.44 ± 0.02 15.54 ± 0.01 0.90 ± 0.02 -7.86 -8.76 Kasliwal (14089)	57305.62	0.063 ± 0.001	0.094 ± 0.001	16.62 ± 0.02	15.71 ± 0.01	0.91 ± 0.02	-7.68	-8.59	Kasliwal (11063)
57469.00 0.062 ± 0.001 0.081 ± 0.001 16.63 ± 0.02 15.87 ± 0.01 0.76 ± 0.02 -7.67 -8.43 Kasliwal (11063)57488.83 0.064 ± 0.001 0.082 ± 0.001 16.61 ± 0.02 15.86 ± 0.01 0.75 ± 0.02 -7.69 -8.44 Kasliwal (11063)57673.33 0.062 ± 0.001 0.081 ± 0.001 16.64 ± 0.02 15.86 ± 0.01 0.78 ± 0.02 -7.66 -8.44 Kasliwal (13053)57852.92 0.061 ± 0.001 0.079 ± 0.001 16.67 ± 0.02 15.90 ± 0.01 0.77 ± 0.02 -7.67 -8.44 Kasliwal (13053)58045.60 0.062 ± 0.001 0.081 ± 0.001 16.63 ± 0.02 15.86 ± 0.01 0.77 ± 0.02 -7.67 -8.44 Kasliwal (13053)58242.81 0.091 ± 0.001 0.150 ± 0.001 16.22 ± 0.02 15.20 ± 0.01 1.02 ± 0.01 -8.08 -9.10 Kasliwal (13053)58443.65 0.104 ± 0.001 0.188 ± 0.001 16.45 ± 0.02 15.52 ± 0.01 0.93 ± 0.02 -7.85 -8.78 Kasliwal (14089)58581.44 0.074 ± 0.001 0.111 ± 0.001 16.44 ± 0.02 15.54 ± 0.01 0.90 ± 0.02 -7.86 -8.76 Kasliwal (14089)58607.97 0.074 ± 0.001 0.109 ± 0.001 16.44 ± 0.02 15.54 ± 0.01 0.90 ± 0.02 -7.86 -8.76 Kasliwal (14089)	57320.45	0.063 ± 0.001	0.083 ± 0.001	16.63 ± 0.02	15.84 ± 0.01	0.79 ± 0.02	-7.67	-8.46	Kasliwal (11063)
57488.83 0.064 ± 0.001 0.082 ± 0.001 16.61 ± 0.02 15.86 ± 0.01 0.75 ± 0.02 -7.69 -8.44 Kasliwal (11063)57673.33 0.062 ± 0.001 0.081 ± 0.001 16.64 ± 0.02 15.86 ± 0.01 0.78 ± 0.02 -7.66 -8.44 Kasliwal (13053)57852.92 0.061 ± 0.001 0.079 ± 0.001 16.67 ± 0.02 15.90 ± 0.01 0.77 ± 0.02 -7.63 -8.40 Kasliwal (13053)58045.60 0.062 ± 0.001 0.081 ± 0.001 16.63 ± 0.02 15.86 ± 0.01 0.77 ± 0.02 -7.67 -8.44 Kasliwal (13053)58242.81 0.091 ± 0.001 0.150 ± 0.001 16.22 ± 0.02 15.20 ± 0.01 1.02 ± 0.01 -8.08 -9.10 Kasliwal (13053)58443.65 0.104 ± 0.001 0.188 ± 0.001 16.08 ± 0.01 14.95 ± 0.01 1.13 ± 0.01 -8.22 -9.35 Kasliwal (14089)58581.44 0.074 ± 0.001 0.111 ± 0.001 16.45 ± 0.02 15.52 ± 0.01 0.93 ± 0.02 -7.86 -8.76 Kasliwal (14089)58607.97 0.074 ± 0.001 0.109 ± 0.001 16.44 ± 0.02 15.54 ± 0.01 0.90 ± 0.02 -7.86 -8.76 Kasliwal (14089)	57462.10	0.064 ± 0.001	0.083 ± 0.001	16.60 ± 0.02	15.83 ± 0.01	0.77 ± 0.02	-7.70	-8.47	Kasliwal (11063)
57673.33 0.062 ± 0.001 0.081 ± 0.001 16.64 ± 0.02 15.86 ± 0.01 0.78 ± 0.02 -7.66 -8.44 Kasliwal (13053)57852.92 0.061 ± 0.001 0.079 ± 0.001 16.67 ± 0.02 15.90 ± 0.01 0.77 ± 0.02 -7.63 -8.40 Kasliwal (13053)58045.60 0.062 ± 0.001 0.081 ± 0.001 16.63 ± 0.02 15.86 ± 0.01 0.77 ± 0.02 -7.67 -8.44 Kasliwal (13053)58242.81 0.091 ± 0.001 0.150 ± 0.001 16.22 ± 0.02 15.20 ± 0.01 1.02 ± 0.01 -8.08 -9.10 Kasliwal (13053)58443.65 0.104 ± 0.001 0.188 ± 0.001 16.08 ± 0.01 14.95 ± 0.01 1.13 ± 0.01 -8.22 -9.35 Kasliwal (14089)58581.44 0.074 ± 0.001 0.111 ± 0.001 16.45 ± 0.02 15.52 ± 0.01 0.93 ± 0.02 -7.86 -8.76 Kasliwal (14089)58607.97 0.074 ± 0.001 0.109 ± 0.001 16.44 ± 0.02 15.54 ± 0.01 0.90 ± 0.02 -7.86 -8.76 Kasliwal (14089)	57469.00	0.062 ± 0.001	0.081 ± 0.001	16.63 ± 0.02	15.87 ± 0.01	0.76 ± 0.02	-7.67	-8.43	Kasliwal (11063)
57852.92 0.061 ± 0.001 0.079 ± 0.001 16.67 ± 0.02 15.90 ± 0.01 0.77 ± 0.02 -7.63 -8.40 Kasliwal (13053)58045.60 0.062 ± 0.001 0.081 ± 0.001 16.63 ± 0.02 15.86 ± 0.01 0.77 ± 0.02 -7.67 -8.44 Kasliwal (13053)58242.81 0.091 ± 0.001 0.150 ± 0.001 16.22 ± 0.02 15.20 ± 0.01 1.02 ± 0.01 -8.08 -9.10 Kasliwal (13053)58443.65 0.104 ± 0.001 0.188 ± 0.001 16.08 ± 0.01 14.95 ± 0.01 1.13 ± 0.01 -8.22 -9.35 Kasliwal (14089)58581.44 0.074 ± 0.001 0.111 ± 0.001 16.45 ± 0.02 15.52 ± 0.01 0.93 ± 0.02 -7.86 -8.76 Kasliwal (14089)58607.97 0.074 ± 0.001 0.109 ± 0.001 16.44 ± 0.02 15.54 ± 0.01 0.90 ± 0.02 -7.86 -8.76 Kasliwal (14089)	57488.83	0.064 ± 0.001	0.082 ± 0.001	16.61 ± 0.02	15.86 ± 0.01	0.75 ± 0.02	-7.69	-8.44	Kasliwal (11063)
58045.60 0.062 ± 0.001 0.081 ± 0.001 16.63 ± 0.02 15.86 ± 0.01 0.77 ± 0.02 -7.67 -8.44 Kasliwal (13053)58242.81 0.091 ± 0.001 0.150 ± 0.001 16.22 ± 0.02 15.20 ± 0.01 1.02 ± 0.01 -8.08 -9.10 Kasliwal (13053)58443.65 0.104 ± 0.001 0.188 ± 0.001 16.08 ± 0.01 14.95 ± 0.01 1.13 ± 0.01 -8.22 -9.35 Kasliwal (14089)58581.44 0.074 ± 0.001 0.111 ± 0.001 16.45 ± 0.02 15.52 ± 0.01 0.93 ± 0.02 -7.85 -8.78 Kasliwal (14089)58607.97 0.074 ± 0.001 0.109 ± 0.001 16.44 ± 0.02 15.54 ± 0.01 0.90 ± 0.02 -7.86 -8.76 Kasliwal (14089)	57673.33	0.062 ± 0.001	0.081 ± 0.001	16.64 ± 0.02	15.86 ± 0.01	0.78 ± 0.02	-7.66	-8.44	Kasliwal (13053)
58242.81 0.091 ± 0.001 0.150 ± 0.001 16.22 ± 0.02 15.20 ± 0.01 1.02 ± 0.01 -8.08 -9.10 Kasliwal (13053)58443.65 0.104 ± 0.001 0.188 ± 0.001 16.08 ± 0.01 14.95 ± 0.01 1.13 ± 0.01 -8.22 -9.35 Kasliwal (14089)58581.44 0.074 ± 0.001 0.111 ± 0.001 16.45 ± 0.02 15.52 ± 0.01 0.93 ± 0.02 -7.85 -8.78 Kasliwal (14089)58607.97 0.074 ± 0.001 0.109 ± 0.001 16.44 ± 0.02 15.54 ± 0.01 0.90 ± 0.02 -7.86 -8.76 Kasliwal (14089)	57852.92	0.061 ± 0.001	0.079 ± 0.001	16.67 ± 0.02	15.90 ± 0.01	0.77 ± 0.02	-7.63	-8.40	Kasliwal (13053)
58443.65 0.104 ± 0.001 0.188 ± 0.001 16.08 ± 0.01 14.95 ± 0.01 1.13 ± 0.01 -8.22 -9.35 Kasliwal (14089)58581.44 0.074 ± 0.001 0.111 ± 0.001 16.45 ± 0.02 15.52 ± 0.01 0.93 ± 0.02 -7.85 -8.78 Kasliwal (14089)58607.97 0.074 ± 0.001 0.109 ± 0.001 16.44 ± 0.02 15.54 ± 0.01 0.90 ± 0.02 -7.86 -8.76 Kasliwal (14089)	58045.60	0.062 ± 0.001	0.081 ± 0.001	16.63 ± 0.02	15.86 ± 0.01	0.77 ± 0.02	-7.67	-8.44	Kasliwal (13053)
58581.44 0.074 ± 0.001 0.111 ± 0.001 16.45 ± 0.02 15.52 ± 0.01 0.93 ± 0.02 -7.85 -8.78 Kasliwal (14089)58607.97 0.074 ± 0.001 0.109 ± 0.001 16.44 ± 0.02 15.54 ± 0.01 0.90 ± 0.02 -7.86 -8.76 Kasliwal (14089)	58242.81	0.091 ± 0.001	0.150 ± 0.001	16.22 ± 0.02	15.20 ± 0.01	1.02 ± 0.01	-8.08	-9.10	Kasliwal (13053)
58607.97 0.074 ± 0.001 0.109 ± 0.001 16.44 ± 0.02 15.54 ± 0.01 0.90 ± 0.02 -7.86 -8.76 Kasliwal (14089)	58443.65	0.104 ± 0.001	0.188 ± 0.001	16.08 ± 0.01	14.95 ± 0.01	1.13 ± 0.01	-8.22	-9.35	Kasliwal (14089)
	58581.44	0.074 ± 0.001	0.111 ± 0.001	16.45 ± 0.02	15.52 ± 0.01	0.93 ± 0.02	-7.85	-8.78	Kasliwal (14089)
	58607.97	0.074 ± 0.001	0.109 ± 0.001	16.44 ± 0.02	15.54 ± 0.01	0.90 ± 0.02	-7.86	-8.76	Kasliwal (14089)
	58795.85	0.067 ± 0.001	0.098 ± 0.001	16.56 ± 0.02	15.66 ± 0.01	0.90 ± 0.02	-7.74	-8.64	Kasliwal (14089)

 $Table \ 5 \ continued$

LAU ET AL.

Table 5 (continued)

MJD	$F_{3.6} \ (mJy)$	$F_{4.5}$ (mJy)	[3.6]	[4.5]	[3.6] - [4.5]	$M_{[3.6]}$	$M_{[4.5]}$	PI (Prog ID)
-----	-------------------	-----------------	-------	-------	---------------	-------------	-------------	--------------

NOTE—Spitzer/IRAC 3.6 and 4.5 μ m photometry (in Jy and magnitudes), [3.6] – [4.5] color, and absolute magnitudes with 1 σ uncertainties of the six dust-forming WC candidates SPIRITS 16ln, 19q, 16df, 14apu, 18hb, and 14bqe. The PI names and program ID numbers of the Spitzer/IRAC programs associated with the observations are also provided. All magnitudes are given in the Vega system.