## Heat capacity of Holographic screen inspires MOND theory

M. Senay<sup>1\*</sup>, M. Mohammadi Sabet<sup>2†</sup>, H. Moradpour<sup>3‡</sup>

<sup>1</sup> Naval Academy, National Defence University,

34940, Istanbul, Turkey

<sup>2</sup> Ilam University, Ilam, Iran

<sup>3</sup> Research Institute for Astronomy and Astrophysics of Maragha (RIAAM),

University of Maragheh,

P.O. Box 55136-553, Maragheh, Iran

(Dated: October 14, 2020)

It is argued that Planck mass may be considered as a candidate for the mass content of degrees of freedom of holographic screen. In addition, employing the Verlinde hypothesis on emergent gravity and considering holographic screen degrees of freedom as a q-deformed fermionic system, it is obtained that the heat capacity per degree of freedom inspires the MOND interpolating function. Moreover, the MOND acceleration is achieved as a function of Planck acceleration. Both ultrarelativistic and non-relativistic statistics are studied.

### I. INTRODUCTION

The idea of Modified Newton dynamics (MOND theory) is simple, Newtonian dynamics breaks down at low accelerations, and therefore, a new constant is added to physics, usually called MOND acceleration ( $\equiv a_0$ ), [1–6]. Based on MOND theory, the second law of Newton (F = ma) is modified as  $F = ma\tilde{\mu}(a/a_0)$ , where  $\tilde{\mu}(a/a_0(\equiv x))$  is called the interpolating function which should satisfy these conditions [1–4]:

$$\tilde{\mu}(x) \to \begin{cases} 1, & x \gg 1 \text{ (Newtonian limit)} \\ x, & x \ll 1 \text{ (deep MOND limit (DML))} \end{cases},$$

$$\frac{d \ln \tilde{\mu}}{d \ln x} > -1. \tag{1}$$

In this manner, Poisson equation is also modified as [4]

$$\nabla \cdot \left[ \tilde{\mu} \left( \frac{|\nabla \phi|}{a_0} \right) \nabla \phi \right] = 4\pi G \rho. \tag{2}$$

As a consequence, MOND theory has ability to explain the rotational curves of spiral galaxies and their constant luminosity, which are related to each other based on the Renzo Sancisi's prediction [4, 6]. The first approximations, made by Milgorm, say  $a_0$  is of order of  $10^{-8}$  cm  $s^{-2}$  [2], and more studies claim that  $a_0 = 1.2 \times 10^{-8}$  cm  $s^{-2}$  [5, 6].

Moreover, there is not any systematic way to find interpolating function. The only things respected are Eq. (1) and compatibility with observations. On the other, debates on the possible values of MOND acceleration is still ongoing [7–11]. Indeed, while Medium-richness galaxy

groups can help us in testing MOND at very low accelerations, it seems that this theory can not solve the problem of mass in galaxy clusters and also rich galaxy groups [6]. The latter may be considered as a sign for this hypothesis that the mass content of sample is important in getting true interpolating function. In summary, it would mathematically be worthwhile to introduce a systematic way for building interpolating function. In this regard, it is addressed that the existence of a cutoff for acceleration  $(a_0)$  may be due to the quantum statistics satisfied by the degrees of freedom distributed on holographic screen [12], or even, may be considered as a sign of Debye gravity [13]. On the other, it is also shown that MOND theory can be obtained if generalized statistics is obeyed by the degrees of freedom of holographic screen [14].

There are two distinct methods for investigating the statistics and thermodynamics of intermediate states. First method is based on Tsallis non-extensive statistics [15], and in general, the generalized entropies [16]. In the second method, the deformed quantum algebras are employed [17] leading to deformed thermostatistical functions. Recently, the physical meaning of deformation parameters, generalized statistics and their implications have been tried to be understood by applying these deformed functions to various phenomena such as condensed matter physics, solid state physics, nuclear physics, gravitation and related topics [14, 18–28].

Here, adopting the Verlinde hypothesis on the emergence of gravity and spacetime [29], and additionally, by relying on the above arguments, we are looking at the holographic screen as a system obeying q-statistics and study the predictions of this view about MOND and address some related topics. In order to achieve our aim, we begin with providing introductory notes on Verlinde approach and q-statistics in the next two sections, respectively. The effects of applying q-deformed fermion statistics to holographic screen on MOND theory are also studied in the forth section. The last section includes a summary.

<sup>\*</sup>mustafasenav86@hotmail.com

<sup>†</sup>m.mohamadisabet@ilam.ac.ir

<sup>&</sup>lt;sup>‡</sup>Corresponding author: hn.moradpour@maragheh.ac.ir

#### II. VERLINDE GRAVITY

The essence of the Verlinde's idea is that gravity is no longer fundamental and it appears as an entropic force (i.e. it emerges as the tendency of systems to increase their entropy, in agreement with the second law of thermodynamics) [29]. We consider a test particle with mass  $m_t$ . When this particle approaches the holographic screen (it takes the distance  $\Delta x = \frac{\hbar}{m_t c}$  from the holographic screen [29]), the change of entropy of the holographic screen is given by

$$\Delta S = 2\pi k_B \frac{m_t c}{\hbar} \Delta x,\tag{3}$$

where c is the speed of the light, and  $k_B$  denotes Boltzmann constant. There is a relation between temperature and acceleration as [30]

$$T = \frac{1}{2\pi} \frac{\hbar a}{k_B c}.\tag{4}$$

For simplicity we consider energy units such that  $k_B=1$  throughout this paper. The particle feels the force  $F=T\frac{\Delta S}{\Delta x}=m_t a$ . Moreover, since holographic screen is a two-dimensional hypersurface with radius R and area  $A=4\pi R^2$ , the number of bits (N), distributed on it, is calculated by

$$N = \frac{Ac^3}{G\hbar} \equiv \frac{A}{l_p^2},\tag{5}$$

where G and  $l_p \equiv \sqrt{\frac{G\hbar}{c^3}}$  denote the Newtonian gravitational constant and the Planck length, respectively. The total energy of screen may be modelled by a one dimensional Boltzmann gas [29]

$$E = \frac{1}{2}NT,\tag{6}$$

which can also be found by using the mass (M) confined to it as

$$E = Mc^2. (7)$$

Using the Eqs. (4)-(7), the Newtonian gravity can finally be obtained as

$$m_t a = T \frac{\Delta S}{\Delta x} \to a = G \frac{M}{R^2}.$$
 (8)

The classical relation (6), indeed a thermal energy, plays a crucial role in getting the above result. Therefore, according to Verlinde approach [29], gravitational effects are related to the thermal excitations of the degrees of

freedom of holographic screen. Indeed, any modification to thermal energy (6), corresponding to degrees of freedom, can affect Eq. (8). Indeed, because the origin of holographic screen and its degrees of freedom are not known, one may apply quantum statistics or generalized statistics to its degrees of freedom to obtain modifications to Eq. (6) and thus (8) [12, 14, 18–21].

# III. q-DEFORMED FERMION GAS IN TWO DIMENSIONS

In this study, we propose a q-deformed fermionic system, which has crucial application [31], and for example, in Refs. [24, 32] some thermostatistical properties are examined and the connection between fermionic q deformation and thermal effective mass of a quasi-particle are found out.

In terms of creation operator  $a^*$ , annihilation operator a, and number operator  $\hat{N}$ , the symmetric q-deformed fermion oscillators algebra is defined as [22–24]

$$aa^* + qa^*a = q^{-N}, \ [\hat{N}, a^*] = a^*,$$
 (9)  
 $[\hat{N}, a] = -a, \ a^*a = \hat{N}, \ aa^* = 1 - \hat{N},$ 

where we have

$$[x] = \frac{q^x - q^{-x}}{q - q^{-1}},\tag{10}$$

for the basic q-deformed quantum number. Here, q is real deformation parameter, and the Jackson derivative and mean occupation number are as

$$D_x^q f(x) = \frac{f(qx) - f(q^{-1}x)}{x(q - q^{-1})},\tag{11}$$

and

$$f_{k,q} = \frac{1}{2\ln q} \ln \left[ \frac{z^{-1} e^{\beta \varepsilon_k} + q}{z^{-1} e^{\beta \varepsilon_k} + q^{-1}} \right], \tag{12}$$

respectively, in which  $\exp(\beta\mu)$  is used for the fugacity (z). In this statistics, if the degrees of freedom of holographic screen meet the  $\varepsilon = \alpha p^s$  relation, then one can reach [24]

$$N = \frac{gA}{\lambda^2} h_{\eta}(z, q),$$

$$U = \frac{\eta gA}{\lambda^2} T h_{\eta+1}(z, q),$$
(13)

where  $\lambda = \frac{h\alpha^{1/s}}{\pi^{1/2}T^{1/s}} \left[\frac{\Gamma(2)}{\Gamma(2/s+1)}\right]^{1/2}$  is the generalized thermal wavelength [24] and  $\eta = \frac{2}{s}$ , for the number of degrees of freedom and their energy content in two dimensions, respectively.

Defining  $y = \beta \varepsilon$  and  $h_i(z,q) = \frac{1}{\Gamma(n)} \int_0^\infty \frac{y^{n-1}}{2 \ln q} \left[ \ln \left( \frac{z^{-1} \exp(y) + q}{z^{-1} \exp(y) + q^{-1}} \right) \right] dy$ , which denotes the generalized Fermi integral, and by using Eq. (5), one obtains

$$h_{\eta}(z,q) = \frac{\lambda^2}{gl_p^2},\tag{14}$$

as the equation which gives us fugacity z and thus chemical potential corresponding to the degrees of freedom of holographic screen. The same assumption is also obtainable in [12].

In order to bring out the remarkable properties of the behavior of the q-deformed fermion gas model at low temperatures, the generalized Fermi integral can be calculated by using Sommerfeld expansion method. So, we find

$$h_n(z,q) = \frac{(\ln z)^n}{\Gamma(n+1)} \left[ 1 + n(n-1) \frac{\pi^2}{6} \gamma_1(q) \frac{1}{(\ln z)^2} \right], (15)$$

up to the first order, in which

$$\gamma_n(q) = \frac{\int_0^\infty dy \frac{y^n}{2 \ln q} \ln \left[ \frac{e^y + q}{e^y + q^{-1}} \right]}{\int_0^\infty dy \frac{y^n}{e^y + 1}},$$
 (16)

satisfying  $\gamma_n(q) = 1$  when q = 1. At high temperatures and independent of the value of q, Eq. (13) leads to  $U = \eta NT$  and the Boltzmann gas is recovered [24].

The existence of minimum length (the Planck length denoted by  $l_p$ ) signals us to think the holographic screen degrees of freedom as two-dimensional entities [29] meaning that each degree of freedom carries energy  $E_{HS} \simeq \Delta E \approx \frac{\hbar}{t_p} = \frac{\hbar c}{l_p}$  combined with assumption  $E = mc^2$  to reach  $m = m_p$ , where  $t_p$  and  $m_p$  denote the Planck time and the Planck mass, as the mass content of each degree of freedom, respectively. In fact, if we accept  $l_p$  as the minimum length, then it will also be equal to the minimum wave length ( $\equiv \lambda_{min}$ ) meaning that  $E = \frac{\hbar c}{\lambda_{min}} = \frac{\hbar c}{l_p}$  is the energy of this wave. Hence, one can look at E as the energy content corresponding to each degree of freedom with length  $l_p$  (or equally,  $E = E_{HS}$ ) leading to the previous result on mass obtained by relying on energy-time uncertainty relation.

In Ref. [12], by looking at the spacetime degrees of freedom as a non-relativistic fermionic system with spin degeneracy g=1 and Fermi energy  $E_F$ , author shows that the heat capacity of the sample may evoke interpolating function and thus MOND theory. Although author does not say anything about the mass content of these degrees of freedom, we saw that Planck mass is a probable candidate for it. This result can be combined with the MOND acceleration of Pazy work  $(\frac{12cE_F}{\pi\hbar})$  to reach  $\frac{24}{\sqrt{\pi}}a_p$  where  $a_p$  denotes Planck acceleration, as the MOND acceleration of Pazy. Therefore, although his pioneering work

opens a window towards a systematic way to find interpolating function, its estimation of acceleration is not satisfactory unless we do not confine ourselves to Planck mass by considering masses greater than Planck mass. Mathematically, the Pazy's work may be used to find interpolating function, and by fitting its proposal to observations, one can find out some estimations for m and MOND acceleration.

## IV. MOND THEORY AS THE HEAT CAPACITY OF HOLOGRAPHIC SCREEN

In fact, Eq. (4) claims that high temperature limit is equivalent to the high acceleration limit, i.e. the territory of Newtonian physics (or equally,  $\tilde{\mu}=1$ ) compared to the MOND physics (or equally,  $\tilde{\mu}\neq 1$ )) which becomes dominant at low accelerations. Therefore, a true theory (result) should cover the Newtonian gravity at high temperatures (accelerations).

At low temperatures, Eq. (13) implies [24]

$$U = U_0 + \frac{\pi^2}{6} \eta \gamma_1(q) N \frac{T^2}{\varepsilon_F}, \tag{17}$$

where  $U_0 = \frac{\eta}{\eta+1} N \varepsilon_F$  is the ground state energy, and thus the corresponding thermal energy is obtained as

$$U_{th}^{(q)} = \frac{\pi^2}{6} \eta \gamma_1(q) N \frac{T^2}{\varepsilon_E},\tag{18}$$

where,  $\varepsilon_F$  denotes the Fermi energy defined as

$$\varepsilon_F = \left[ \frac{4\pi\hbar^2 \alpha^{\eta} N}{gA} \right]^{1/\eta} = \frac{\varepsilon_F^0}{g^{1/\eta}},\tag{19}$$

in which  $\varepsilon_F^0$  denotes the Fermi energy of the spin-less sample (g=1).

Eq. (18) can be inserted in Eq. (7), to reach

$$T^2 = \frac{6Mc^2\varepsilon_F}{\pi^2\eta\gamma_1(q)N},\tag{20}$$

combined with Unruh relation (4), to get

$$a^2 = \frac{24Mc^4\varepsilon_F}{\hbar^2\eta\gamma_1(q)N} \tag{21}$$

for acceleration recovering the result of Ref. [12] at the limit of  $\gamma_1(q=1)=1$ . Now, using (5) and (21), one easily reaches at

$$a^{2} = \left(\frac{6c\varepsilon_{F}}{\hbar\pi\eta\gamma_{1}(q)}\right)G\frac{M}{R^{2}}.$$
 (22)

Comparing with the MOND equation [1–4, 12] and Eq. (1), we easily see this limit is indeed DML ( $\tilde{\mu}(x) = x$ ) that leads to

$$a\left(\frac{a}{a_{0q}}\right) = G\frac{M}{R^2},$$

$$a_{0q} = \frac{6c\varepsilon_F}{\hbar\pi\eta\gamma_1(q)},$$
(23)

and thus

$$a_{0q}^{s=2} = \frac{6c\varepsilon_F}{\hbar\pi\gamma_1(q)},\tag{24}$$

for  $\eta = 1$  (s = 2), and

$$a_{0q}^{s=1} = \frac{3c\varepsilon_F}{\hbar\pi\gamma_1(q)},\tag{25}$$

for  $\eta=2$  (s=1). In Ref. [12], considering  $N_{Pazy}=\frac{A}{2l_p^2}$  instead of Eq. (5) and applying a non-relativistic Fermi-Dirac statistics (s=2) to holographic screen, it has been obtained that  $a_{0p}=12\frac{c\varepsilon_F}{\pi\hbar}$  in agreement with the  $\gamma_1(q=1)=1$  limit of Eq. (24) (apart from a factor 2 due to  $N_{Pazy}=\frac{N}{2}$ ).

Now, based on Verlinde hypothesis [29], the force experienced by the test particle with mass  $m_t$  is calculable by using

$$F = T \frac{\Delta S}{\Delta x},\tag{26}$$

combined with Eq. (4),  $F = m_t a \tilde{\mu}(a/a_{0q})$ , and  $T\Delta S = \Delta E = C\Delta T$  to reach

$$\tilde{\mu}(a/a_{0q}) = \frac{C(a/a_{0q})}{2\pi} \frac{\Delta a}{a},\tag{27}$$

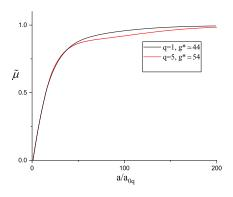
whenever, (using Eq. (4)), a and  $a_{0q}$  are defined as  $\frac{2\pi cT_0}{\hbar}$  and  $\frac{2\pi cT_{0q}}{\hbar}$ , respectively, and C subsequently denotes the heat capacity.

Bearing the first paragraph of this section in mind, and in order to satisfy the Newtonian limit for which  $C=\eta N$ , one should note that Eq. (27) leads to  $\tilde{\mu}=\frac{\eta N}{2\pi}\frac{\Delta a}{a}$  that should become equal to 1 (Newtonian limit for which  $\tilde{\mu}=1$ ). This expectation yields  $\frac{\Delta a}{a}=\frac{2\pi}{\eta N}$  and thus

$$\tilde{\mu}(a/a_{0q}) = \frac{C(a/a_{0q})}{N\eta} = \begin{cases} \frac{C(a/a_{0q})}{N}, & \eta = 1\\ \frac{C(a/a_{0q})}{2N}, & \eta = 2 \end{cases}, \tag{28}$$

a result in agreement with Ref. [12] that estimates  $\tilde{\mu} \simeq \frac{C}{2N_{Pazy}}$  .

As we mentioned in the introduction, while Milgrom found  $a_0$  is of order of  $10^{-8}$  cm  $s^{-2}$  [2], the case of



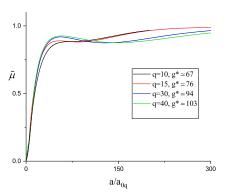


FIG. 1: Interpolating function for ultra-relativistic formula-

 $a_0 = 1.2 \times 10^{-8} \ cm \ s^{-2}$  is the most probable [5, 6], and indeed, the constancy (uniqueness) of the value of MOND acceleration is still controversial [7–10]. On the other, gravity is the result of the existence of mass (energy), and thus, the amount of mass is reflected in the power of gravity. Hence, one may expect different values of q for different samples with distinct mass content.

### Ultra-relativistic case ( $\alpha = c$ , s = 1)

In order to continue, we consider the  $\eta=2$  case, and plot interpolating function for some values of q and g to show the efficiency of idea. In this manner, from Eqs. (5) and (19), we reach

$$\varepsilon_F^0 = \sqrt{4\pi} \frac{\hbar c}{l_p} = \sqrt{\frac{4\pi\hbar c}{G}} \ c^2 = \sqrt{4\pi} m_p \ c^2 = \sqrt{4\pi} E_p, (29)$$

where  $m_p$  and  $E_p$  denote the Planck mass and energy, respectively. Now, we can write

$$a_{0q} = \frac{3c}{\hbar\pi\gamma_1(q)g^{\frac{1}{2}}}\varepsilon_F^0 = \frac{6}{\pi^{\frac{1}{2}}\gamma_1(q)g^{\frac{1}{2}}}a_p,$$

$$T_{0q} = \frac{\hbar a_{0q}}{2\pi c} = \frac{3}{\pi^{\frac{3}{2}}\gamma_1(q)q^{\frac{1}{2}}} T_p, \tag{30}$$

in which  $a_p = \sqrt{\frac{c^7}{G\hbar}} \simeq 5.56 \times 10^{51} m/s^2$  denotes the Planck acceleration,  $T_p = E_p$  is the Planck temperature, and Eq. (4) has been employed to get the last line. Thus, the value of MOND acceleration depends on the value of q and g.

Let us consider  $a_{0q} = a_0 = 1.2 \times 10^{-8} \ cm \ s^{-2}$  [5, 6], and use (30) to obtain a constraint on the values of  $g (\equiv g^* \times 10^{122})$  and q as

$$\gamma_1(q)(g^*)^{\frac{1}{2}} = \frac{6}{\pi^{\frac{1}{2}}a_0}a_p \simeq 15.69.$$
 (31)

For the general case including unknown MOND acceleration  $a_{0q}$  [7], the above equation takes the form

$$\gamma_1(q)g^{\frac{1}{2}} = \frac{6}{\pi^{\frac{1}{2}}a_{0q}}a_p. \tag{32}$$

Simple calculations also lead to

$$\frac{GM}{r} = v^2 \tilde{\mu}(\frac{v^2}{ra_{0a}}),\tag{33}$$

for the velocity v of a particle moving under the effect of source M.

If the value of MOND acceleration is constant, then fitting (33) to observational data, and respecting constraint (31), simultaneously, one can find proper values of  $g^*$  and q. On the other, if the value of MOND acceleration is not constant and known, then this approach has three free parameters including  $a_{0q}$ , g and q, found out by fitting (33) to observations and also using condition (32). Such analysis can give us worthwhile info about g, q and thus, the holographic screen nature.

## Non-relativistic case

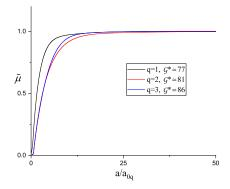
Here,  $\alpha = \frac{1}{2m}$  and s = 2 leading to  $\varepsilon_F^0 = 2\pi \frac{E_p^2}{mc^2}$ , and thus, if we accept our debate on the value of the mass of the degrees of freedom distributed on the holographic screen, presented in the introduction (or equally,  $m = m_p$ ), then  $\varepsilon_F^0 = 2\pi E_p$ . We can also see

$$a_{0q}^{s=2} = \frac{12}{\gamma_1(q)g} \left(\frac{m_p}{m}\right) a_p \Rightarrow a_{0q}^{s=2} = \frac{12}{\gamma_1(q)g} a_p \bigg|_{m=m_p},$$

$$T_{0q}^{s=2} = \frac{\hbar a_{0q}^{s=2}}{2\pi c} = \frac{6}{\pi \gamma_1(q)g} \left(\frac{m_p}{m}\right) T_p$$

$$\Rightarrow T_{0q}^{s=2} = \frac{6}{\pi \gamma_1(q)g} T_p \bigg|_{m=m},$$
(34)

leading to



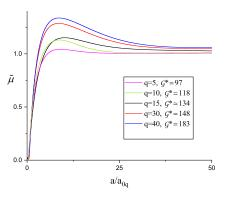


FIG. 2: Interpolating function for non-relativistic formulation.

$$\gamma_1(q)g = \frac{12}{a_0} \left(\frac{m_p}{m}\right) a_p \Rightarrow \gamma_1(q)g = 12 \frac{a_p}{a_0} \Big|_{m=m_p}, \quad (35)$$

$$\gamma_1(q)g = \frac{12}{a_{0q}^{s=2}} \left(\frac{m_p}{m}\right) a_p \Rightarrow \gamma_1(q)g = 12 \frac{a_p}{a_{0q}^{s=2}} \Big|_{m=m_p},$$

as the counterparts of Eqs. (31) and (32), respectively. The counterpart of Eq. (33) is also easily obtained by changing  $a_{0q}$  with  $a_{0q}^{s=2}$ . Therefore, in comparison with the ultra-relativistic case, here, we have a new free parameter m, if we do not accept the  $m = m_p$  hypothesis.

## Some primary solutions

In Fig. 1 (Fig. 2), the Ultra-relativistic (non-relativistic) interpolating function has been plotted for different values of q as well as  $g^*$  ( $\mathcal{G}^* = g \times 10^{-61}$  in non-relativistic case) by considering  $a_q^0 = 1.2 \times 10^{-8} \ cm/s^2$ . In the non-relativistic case, we have considered  $m = m_p$ . It is clear that the overall behavior of interpolating function is in complete agreement with MOND conditions (1). Our calculations show that i) the existence of  $N\eta$  in the denominator of (28) guarantees the satisfaction of the Newtonian limit ( $\tilde{\mu}(x \gg 1) \rightarrow 1$ ), and moreover, ii) in

the ultra-relativistic case and for  $q \gtrsim 10$ , the interpolating function has a maximum at a certain value of x and then tends to unity in such a way that the condition (1) is satisfied. The maximum point occurs at  $q \gtrsim 5$  for non-relativistic interpolating function. It is clear that, compared to ultra-relativistic case, the Newtonian condition is satisfied at smaller values of x meaning that the corresponding interpolating function tends to  $\tilde{\mu} = 1$  faster than the ultra-relativistic one.

### V. CONCLUSION

Applying q-deformed fermionic statistics to the degrees of freedom of holographic screen, and relying on the Verlinde hypothesis, we found out that MOND interpolating function can be understood as the heat capacity per degree of freedom of holographic screen. Consequently, i) there are more free parameters than Ref. [12], useful if one wants to fit the theory with various observations, and ii) the classical statistics (the Boltzmann gas) does only lead to Newtonian gravity, because its heat capacity per degree of freedom is constant.

On the other, it is also seen that the MOND acceleration is a function of Planck acceleration, and additionally, Planck mass may be accepted as a candidate for the mass content of each degree of freedom of holographic screen. Therefore, in general, our approach has two (three) free parameters in ultra-relativistic (non-relativistic) case including q and g (q, g, and m), if we do not limit ourselves to a special MOND acceleration [7–11] and m (in non-relativistic case). In both cases, any restrictions on the value of MOND acceleration (such as accepting a value for it [6]) leads to eliminate one of the parameters q and g with the help of Eqs. (32) and (35) in favor of the other.

It is finally worthwhile to mention that since a fermionic system has been focused, g should be even. Of course, this condition is satisfied in our plots, but proper curves are obtained for very huge amounts of g. Indeed, until we get a comprehensive (at least a better) understanding of holographic screen, we can not say anything about the allowed even values of g. On the other, if we look at the results only as the mathematical functions that meet the MOND requirements (1), then we can even consider odd values for g to achieve a better fitting with observations.

- [1] M. Milgrom, ApJ **270**, 365 (1983).
- [2] M. Milgrom, ApJ 270, 371 (1983).
- [3] M. Milgrom, ApJ **302**, 617 (1986).
- [4] B. Famaey and S. S. McGaugh, Living Rev. Relativity, 15, 10 (2012).
- [5] K. G. Begeman, A. H. Broeils, R. H. Sanders, MNRAS 249, 523 (1991).
- [6] M. Milgrom, Stud. Hist. Phil. Sci. B 71, 170 (2020).
- [7] D. C. Rodrigues, V. Marra, A. del Popolo and Z. Davari, Nature Astron. 2, no.8, 668-672 (2018).
- [8] Z. Chang and Y. Zhou, Mon. Not. Roy. Astron. Soc. 486, no.2, 1658 (2019).
- [9] M. H. Chan and A. Del Popolo, Mon. Not. Roy. Astron. Soc. 492, no.4, 5865 (2020).
- [10] V. Marra, D. C. Rodrigues and A. O. de Almeida, Mon. Not. Roy. Astron. Soc. 494, no.2, 2875 (2020).
- [11] P. Kroupa, I. Banik, H. Haghi, A. H. Zonoozi, J. Dabring-hausen, B. Javanmardi, O. Müller, X. Wu and H. Zhao, Nature Astron. 2, no. 12, 925 (2018).
- [12] E. Pazy and N. Argaman, Phys. Rev. D 85, 104021 (2012).
- [13] C. E. Navia, arXiv:1706.02960.
- [14] H. Moradpour et al., Phys. Lett. B 783, 82 (2018).

- [15] C. Tsallis, J. Stat. Phys. **52**, 479 (1988).
- [16] M. Masi, Phys. Lett. A 338, 217 (2005).
- [17] M. Arik, D. D. Coon, J. Math. Phys. 17, 524 (1979).
- [18] J. A. Neto, Int. J. Theor. Phys. **50**, 3552 (2011).
- [19] E. M. C. Abreu et al., EPL 124, 30003 (2018).
- [20] K. Ourabah, E. M. Barboza, E. M. C. Abreu and J. A. Neto, Phys. Rev. D 100 103516 (2019).
- [21] K. Ourabah, Phys. Scr. 95, 055005 (2020).
- [22] L. C. Biedenharn, J. Phys. A 22, 873 (1989).
- [23] A. J. Macfarlane, J. Phys. A, Math. Gen. 22, 4581 (1989).
- [24] S. Cai et al., J. Phys. A: Math. Theor. 40, 11245 (2007).
- [25] Y. Shu et al., Phys. Lett. A 292, 309 (2002).
- 26 Q. J. Zheng, et.al., Physica A **391**, 563 (2002).
- [27] M. Senay and S. Kibaroğlu , Int. J. Mod. Phys. A 33, 1850218 (2018).
- [28] S. Kibaroğlu and M. Senay, Mod. Phys. Lett A 34, 1950249 (2019).
- [29] E. Verlinde, JHEP 04, 029 (2011).
- [30] W. G. Unruh, Phys. Rev. D 14, 870 (1976).
- [31] A. Algin, Int. J. Theor. Phys. 50, 1554 (2011).
- [32] A. Algin and M. Senay, Physica A 447, 232 (2016).