Gravitational Waves and Dark Radiation from Dark Phase Transition: Connecting NANOGrav Pulsar Timing Data and Hubble Tension

Yuichiro Nakai¹, Motoo Suzuki¹, Fuminobu Takahashi^{2,3}, and Masaki Yamada^{2,4}

¹Tsung-Dao Lee Institute and School of Physics and Astronomy,

Shanghai Jiao Tong University, 800 Dongchuan Road, Shanghai, 200240 China

² Department of Physics, Tohoku University, Sendai, Miyagi 980-8578, Japan

³ Kavli IPMU (WPI), UTIAS, The University of Tokyo, Kashiwa, Chiba 277-8583, Japan

⁴ Frontier Research Institute for Interdisciplinary Sciences,

Tohoku University, Sendai, Miyagi 980-8578, Japan

Recent pulsar timing data reported by the NANOGrav collaboration may indicate the existence of a stochastic gravitational wave background around $f \sim 10^{-8}$ Hz. We explore a possibility to generate such low-frequency gravitational waves from a dark sector phase transition. Assuming that the dark sector is completely decoupled from the visible sector except via the gravitational interaction, we find that some amount of dark radiation should remain until present. The NANOGrav data implies that the amount of dark radiation is close to the current upper bound, which may help mitigate the so-called Hubble tension. If the existence of dark radiation is not confirmed in the future CMB-S4 experiment, it would imply the existence of new particles feebly interacting with the standard model sector at an energy scale of $\mathcal{O}(1-100)$ MeV.

Introduction. – The direct detection of gravitational waves (GWs) by the LIGO and Virgo collaborations [1] has opened up a fascinating era of astronomy and cosmology that looks at our Universe through entirely new eyes. Since GWs propagate without interaction, their detection enables us to probe physics in the early Universe. While ground-based interferometers such as LIGO and Virgo have the best sensitivity at frequencies of around 100 Hz, searches for GWs with lower frequencies have been also conducted or planed in various types of experiments. Future space-based GW observers such as LISA [2], DECIGO [3], and BBO [4, 5] have the best sensitivity at frequencies of order mHz. GWs with even lower frequencies of $\mathcal{O}(10^{-9})$ Hz are searched for by pulsar timing array (PTA) experiments such as EPTA [6]. PPTA [7], and NANOGrav [8, 9]. Now, the discovery of such low frequency GWs may be right around the corner.

Recently, the NANOGrav collaboration of a PTA experiment has analyzed their 12.5 years of data and reported a signal that may be interpreted as a GW background [10]. One possible source of the signal is an astrophysical GW background generated by mergers of supermassive black-hole binaries [11–14]. Another possibility is a stochastic GW background emitted by a cosmicstring network in the early Universe, which can give a favored flat spectrum of frequencies in the GW energy density [15, 16] (see also, e.g., Refs. [17–25] for earlier works). A stochastic GW signal associated to primordial black hole formation has also been investigated [26, 27].

In this paper, we explore an interpretation of the reported NANOGrav signal in terms of a stochastic GW background generated by a new strongly first-order phase transition which occurred in a dark sector. Generation of GWs from a strongly first-order phase transition has been actively discussed. A possible detection of GWs from the QCD phase transition through PTAs was pointed out in Ref. [28]. GWs from a supercooled electroweak phase transition and their detection with PTAs were discussed in Ref. [29] (see also Ref. [30]). Such a supercooled phase transition has been known to be realized in warped extra dimension models or their holographic duals [31–39]. GWs from dark sector phase transitions were explored in Refs. [40–44] though they considered the case in which the dark sector is not completely decoupled from the visible sector. In particular, Ref. [40] discussed a range of GW frequencies covered by PTAs. In this paper, we focus on the first order phase transition in the dark sector decoupled from the visible sector. The production of GW in such a decoupled dark sector was studied in Refs. [45, 46]. As we shall see below, however, the estimated GW amplitude in Ref. [45] was underestimated, and we will also use the updated GW spectrum taking account of the effective lifetime of the GW sources. We derive a consistency relation between the GW energy density to explain the reported NANOGrav signal and the allowed abundance of dark radiation components in a dark sector. If the NANOGrav signal is confirmed, it predicts a future discovery of dark radiation components in our Universe. The amount of dark radiation will provide us with information on details of the phase transition. Interestingly, in some (rather realistic) parameter space our scenario predicts $\Delta N_{\rm eff} \sim 0.4$ -0.5 which can ameliorate the socalled Hubble tension [47–49].

The rest of the paper is organized as follows. In the next section, we derive the relation between the amount of dark radiation and the amplitude of stochastic GWs generated by a first-order phase transition in a dark sector. Then we compare the NANOGrav data with the GWs generated by the phase transition and discuss its implications for the amount of dark radiation. Finally, we conclude and discuss a possible model of the dark sector. In Appendix, we quote and summarize the GW spectrum generated from the first order phase transition that is used in our numerical calculations.

GW and dark radiation.— We consider the case in which the GW signal reported by NANOGrav comes from the first-order phase transition in the dark sector. As we stated in the introduction, we assume that the dark sector is coupled to the visible sector only via the gravitational interaction and study its implications for dark radiation. We do not specify how the first-order phase transition occurs in the dark sector, but describe nature of the phase transition in terms of phenomenological parameters such as the wall velocity v_w , duration of the phase transition β^{-1} , and an efficiency factor κ_i defined later and/or in Appendix.

As the dark sector is decoupled from the visible sector, it is reasonable to assume that the entropy is separately conserved in each sector until the beginning of the phase transition and after the end of the phase transition. We denote the entropy ratio between the two sectors before the phase transition as R_i :

$$R_i \equiv \left. \frac{s_{\rm D}}{s_{\rm vis}} \right|_{T > T_*},\tag{1}$$

where s_D (s_{vis}) is the entropy density in the dark (visible) sector and T_* is the temperature of the visible sector at the time of the first order phase transition. As we will see, we are interested in the case in which the dark sector never dominates the energy density of the Universe, so that the entropy production does not dilute particles in the visible sector much, including the baryon asymmetry. The ratio R_i is considered to be determined by the reheating process after inflation. We take it as a free parameter, but expect it to be neither very small nor very large, as in the case of the universal reheating. When the phase transition is a strong first-order phase transition, a large entropy is generated from the latent heat in the dark sector. Denoting the entropy production factor by $\Delta(>1)$, we can express the entropy ratio after the phase transition as

$$R = \Delta R_i. \tag{2}$$

If one assumes that the phase transition is not a strongly supercooled one, $R \sim R_i$ and is neither very small nor very large.

After the phase transition, some amount of energy (and entropy) should remain in the dark sector that is decoupled from the visible sector. Then, the lightest particle(s) in the dark sector should be (almost) massless and behave as dark radiation, since otherwise the abundance of the remnant in the dark sector would easily exceed the observed dark matter density and overclose the Universe.¹ The amount of dark radiation at the recombination epoch, $\rho_{\mathrm{DR},0}$, is calculated as

$$\rho_{\rm DR,0} = \rho_{\rm rad,0} R^{4/3} \left(\frac{g_{*0}^{\rm (D)}}{g_{*0}}\right) \left(\frac{g_{*s0}}{g_{*s0}^{\rm (D)}}\right)^{4/3}, \qquad (3)$$

where g_{*0} (g_{*s0}) and $g_{*0}^{(D)}$ $(g_{*s0}^{(D)})$ are the effective numbers of relativistic degrees of freedom for the energy (entropy) densities in the visible sector and the dark sector, respectively, and $\rho_{\rm rad,0}$ is the energy density of photons and three neutrinos in the visible sector. The subscript 0 represents the value at the recombination epoch. This gives the extra effective neutrino number of

$$\Delta N_{\rm eff} \simeq 0.49 \times \left(\frac{R}{0.13}\right)^{4/3} \left(\frac{g_{*0}^{\rm (D)}}{g_{*0}}\right) \left(\frac{g_{*s0}}{g_{*s0}^{\rm (D)}}\right)^{4/3}.$$
 (4)

The Planck data combined with the BAO observation and the local Hubble measurement gives the constraint [48, 50]

$$N_{\rm eff} = 3.27 \pm 0.15$$
 (68% C.L.). (5)

The prediction in the standard cosmology is $N_{\rm eff}^{\rm (std)} = 3.046$. Note that there is a tension between the local measurement of the Hubble parameter and the Hubble parameter inferred by the Planck and BAO with $\Delta N_{\rm eff} = 0$. The tension is known to be relaxed if $\Delta N_{\rm eff} \simeq 0.4$ -0.5 [47–49], which roughly amounts to $R \simeq 0.1$ -0.2.

Now we shall relate the entropy ratio and the density parameter of the GW. We define

$$\alpha' \equiv \frac{\rho_{\rm vac}}{\rho_{\rm rad,tot}(T_*)},\tag{6}$$

where $\rho_{\rm vac}$ is the false vacuum energy in the dark sector at the phase transition and $\rho_{\rm rad,tot}(T_*)$ (= $\rho_{\rm rad}(T_*) + \rho_{\rm DR}(T_{*i}^{(\rm D)}) \simeq 3H_*^2M_p^2$) is the total radiation energy density just before the phase transition. Here, we denote $T_{*i}^{(\rm D)}$ and $T_{*f}^{(\rm D)}$ as the temperatures of the dark radiation before and after the phase transition, respectively. After the phase transition, the vacuum energy is converted into the radiation energy in the dark sector. Using the

 $^{^1\,}$ It is possible that dark matter is explained by a fraction of the remnants in the dark sector, but this does not change the following discussion.

entropy production Δ , we can relate α' and R as

$$\alpha' = \left(\frac{r}{1+r}\right) \left(\frac{\alpha}{1+\alpha}\right),\tag{7}$$

$$r \equiv \frac{\rho_{\rm DR}}{\rho_{\rm rad}} = \left(\frac{g_*^{\rm (D)}(T_{*f}^{\rm (D)})}{g_*(T_*)}\right) \left(\frac{g_{*s}(T_*)}{g_{*s}^{\rm (D)}(T_{*f}^{\rm (D)})}\right)^{1/3} R^{4/3}, \quad (8)$$

$$\rho_{\rm vac}$$

$$\alpha \equiv \frac{1}{\rho_{\rm DR}(T_{*i}^{\rm (D)})} = \Delta^{4/3} \left(\frac{g_{*}^{\rm (D)}(T_{*f}^{\rm (D)})}{g_{*}^{\rm (D)}(T_{*i}^{\rm (D)})} \right) \left(\frac{g_{*s}^{\rm (D)}(T_{*i}^{\rm (D)})}{g_{*s}^{\rm (D)}(T_{*f}^{\rm (D)})} \right)^{4/3} - 1, \qquad (9)$$

where we assume the instantaneous reheating after the phase transition and use $\rho_{\text{vac}} + \rho_{\text{DR}}(T_{*i}^{(\text{D})}) = g_*^{(\text{D})}(\pi^2/30)(T_{*f}^{(\text{D})})^4$.

We are interested in the case in which the GW is efficiently emitted. From this consideration, we assume that the phase transition is a strong first-order phase transition, which implies $\Delta \gtrsim \mathcal{O}(1)$. In this case, we can neglect the second parenthesis in Eq. (7). We also note that $R \lesssim 0.1$, which leads to $\alpha' \simeq r \ll 1$. Combining Eqs. (4) and (7), we obtain

$$\alpha' \simeq 0.07 \left(\frac{\Delta N_{\text{eff}}}{0.5}\right) \left(\frac{g_{*0}}{g_*}\right) \left(\frac{g_{*s}}{g_{*s0}}\right)^{4/3} \left(\frac{g_{*}^{(D)}}{g_{*0}^{(D)}}\right) \left(\frac{g_{*s0}^{(D)}}{g_{*s}^{(D)}}\right)^{4/3}$$
(10)

where g_* 's are evaluated at $T = T_*$ or $T_{*f}^{(D)}$ like Eq. (8). We also define κ_i that generically represents the frac-

We also define κ_i that generically represents the fraction of latent heat converted to the GW source labeled by *i*, which we specify later and in Appendix. Since the GW comes from the quadrupole moment, the resulting GW amplitude is proportional to the energy density of the source squared. We also note that the amplitude of stochastic GW is involved with two time integrals. Motivated by this observation and taking into account the redshift factor, we factorize the density parameter of the GW at present as (see, e.g., Refs. [51–53])

$$\Omega_{\rm GW,0} = \sum_{i} \Omega_{\rm rad,0} \left(\frac{g_*(T_*)}{g_{*0}} \right) \left(\frac{g_{*s0}}{g_{*s}(T_*)} \right)^{4/3} \\ \times \left(\frac{H_*}{\beta} \right)^2 \left(\frac{\kappa_i \alpha'}{1 + \alpha'} \right)^2 \tilde{\Omega}_{\rm GW,i}, \quad (11)$$

where $H_* \equiv H(T_*)$ and $\Omega_{\text{rad},0}h^2 = 4.16 \times 10^{-5}$ [54] with h being the reduced Hubble parameter. Here, β^{-1} represents the duration of the phase transition, defined by

$$\beta = \frac{1}{\Gamma} \frac{d\Gamma}{dt},\tag{12}$$

with Γ being the bubble nucleation rate. The remaining factor $\tilde{\Omega}_{\mathrm{GW},i}$ is determined by numerical simulations and/or (semi-)analytic calculations (see Appendix). In

particular, it depends only on k/β and the bubble wall velocity v_w for the GW emission from the bubble collision under a certain assumption [53].

Using Eq. (10), we can see that the density parameter of the GW is proportional to ΔN_{eff}^2 . These are the formula that relates the amplitude of the GW to the amount of dark radiation ΔN_{eff} . This can be applied to any models where the GWs are emitted in a dark sector that is completely decoupled from the visible sector except via the gravitational interaction. Contrary to the ordinary scenario where the phase transition occurs in the visible sector, the amplitude of the GW is determined by α' rather than α . Here α' cannot be much larger than the order 0.1 due to the constraint on the dark radiation (see Eq. (5)).

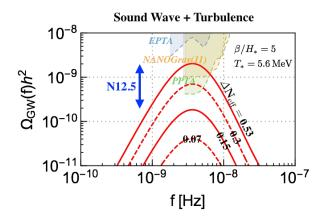
GW and **NANOGrav** Pulsar Timing Data.– There are three possible sources of the GWs from the first-order phase transition; the collision of true-vacuum bubbles [51, 53, 55–66], the sound waves [67–70], and the turbulence [51, 71–75]. For each source, we define κ_i with i = bubble, SW, turb. We summarize the GW spectra produced from these sources in Appendix.

Note that κ_i are determined by the dynamics in the dark sector, so that they are related to parameters in the dark sector such as α rather than α' .² Since α can be larger than of order unity, some κ_i can be as large as of order unity [51, 76]. To compare the NANOGrav data, we provide the GW spectra for two cases using the formula written in Appendix. The first case is the GW spectrum only from the sound wave and turbulence while the second case is the one from all three sources. We take $\kappa_{turb} = 0.1 \kappa_{SW}$ for both cases, as suggested by numerical simulations [77]. We assume the maximal efficiency, such as $\kappa_{SW} = 1/1.1$ in the former case and $\kappa_{bubble} = \kappa_{SW} = 1/2.1$ for the latter case.

In our numerical calculations, we take $v_w \simeq 1$ and $(\alpha/(1+\alpha)) \simeq 1$ and set $g_*^{(D)} = g_{*0}^{(D)}$ and $g_{*s}^{(D)} = g_{*s0}^{(D)}$ for simplicity. The duration of the phase transition, β/H_* , is typically about 100 for $T_* \sim 1-100$ MeV though it can be as small as of order unity depending on models [78]. We take it to be a free parameter within (1-100) to show examples.

Figure 1 shows the GW spectra produced by the firstorder phase transition and the NANOGrav 12.5 year results with older experimental constraints. In the upper figure, we show the GW signals from the sound wave and turbulence with $\beta/H_* = 5$ and $T_* = 5.6$ MeV. In the lower figure, we include all three sources with $\beta/H_* = 2$ and $T_* = 75$ MeV. The red lines represent the GW spectrum for several values of ΔN_{eff} . The double-headed

² In Ref. [45], they assumed that κ_i are determined by α' (corresponding to their α), which led them to use smaller κ_i than the actual values. As a result, their estimated GW was underestimated compared to ours.



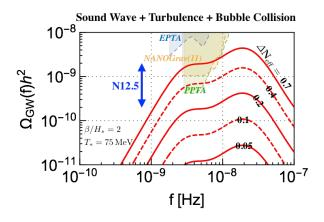
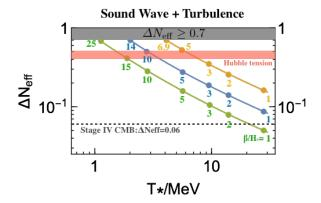


FIG. 1. GW spectra produced from the first-order phase transition in the dark sector with (lower figure) and without (upper figure) the contribution from the bubble collision. The GW amplitude is related to the amount of the dark radiation, which is a remnant in the dark sector. The vertical arrow (blue) represents the range of the amplitude favored by the NANOGrav 12.5 year pulsar timing data.

arrow shows the amplitude favored by the NANOGrav 12.5 year signal within 2- σ posterior contour when the spectrum is assumed to be flat [10]. The blue, yellow and green shaded regions are the previous bounds from EPTA [6], NANOGrav(11yr) [79], and PPTA [80]. While the results of the NANOGrav 12.5yr are not compatible with the older constraints, the tension is understood by the improvement of the pulsar red noise treatment in the NANOGrav 12.5yr [10].

In Ref. [10], they fitted the NANOGrav pulsar timing data by a power law spectrum and a broken power law spectrum and concluded that the data favor spectrum with a power of -0.5-1.5 around $f = 3.7 \times 10^{-9}$. However, the most relevant data are two bins at the first and second lowest frequencies, which can be fitted by a spectrum with a peak at $f \simeq 3.7 \times 10^{-9}$, just like the ones in the upper figure in Fig. 1. The spectrum shown in the lower figure has a slightly positive power in the relevant frequency scale, which is also favored by the NANOGrav data.



Sound Wave + Turbulence + Bubble Collision

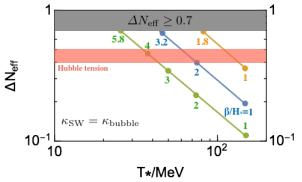


FIG. 2. The parameter region favored by the NANOGrav data on the $\Delta N_{\rm eff}$ - T_* plane. The yellow (top), blue (middle), and green (bottom) lines correspond to the case with the peak amplitude of $\Omega_{\rm GW}(f)h^2 = 2 \times 10^{-9}$, 6×10^{-10} , 2×10^{-10} at the peak frequency of $f = 3.7 \times 10^{-9}$ Hz, respectively. The numbers shown near the dots on each line represent the corresponding β/H_* . The gray-shaded region is excluded by Planck and BAO while the red-shaded regions are favored to ameliorate the Hubble tension.

We also plot β/H_* on the T_* - ΔN_{eff} plane in Fig. 2. The upper figure corresponds to the case for the GW produced by the sound wave and turbulence while the lower one corresponds to the case for all three sources. The yellow, blue, and green lines correspond to the case with the peak amplitude of $\Omega_{\rm GW}(f)h^2 = 2\times 10^{-9}~, 6\times 10^{-10}~, 2\times$ 10^{-10} for the peak frequency of $f = 3.7 \times 10^{-9}$ Hz, respectively, which are implied by the NANOGrav data. In more details, in the lower figure, we require the peak of the bubble collision corresponds to the NANOGrav data implied values. However, we note that the NANOGrav data can also be explained by the highest peak of the spectrum that comes from the sound wave (rather than the one comes from the bubble collision). In this case, the results are almost the same as the one in the upper figure even if we include all three sources.

The numbers shown near the dots on the lines represent β/H_* . We note that β/H_* is typically as large as about 100 for realistic cases but can be as small as $\mathcal{O}(1)$ for the case of, e.g., supercooling phase transition. The gray-shaded region is excluded by the Planck and BAO observations while the red-shaded region is favored to ameliorate the Hubble tension. The black-dotted line in the upper figure is the prospected 2σ sensitivity of the stage-IV ground-based detector, CMB-S4 [81]. Our scenario predicts ΔN_{eff} that can be measured in the near future, by explaining the NANOGrav data by the phase transition in the dark sector. In fact, some parameter space is also favored to ameliorate the Hubble tension.

Discussions and conclusions.– We have discussed the implications of NANOGrav data for the case in which the stochastic GWs are produced from the first order phase transition in the dark sector, assuming that the dark sector is completely decoupled from the visible sector except via the gravitational interaction. Since there must be a remnant in the dark sector after the phase transition, the GW amplitude is related to the amount of dark radiation. Interestingly, the predicted abundance of dark radiation is within the reach of CMB-S4 in the near future. In some parameter space, the amount of dark radiation is as large as the one preferred to ameliorate the Hubble tension. In other words, the signal observed by NANOGrav is closely related to the Hubble tension.

If the dark radiation is not observed in the near future, it may imply that the dark sector is coupled to the visible sector. In this case, T_* should be larger than of order 1-10 MeV so that the phase transition and the subsequent energy injection to the visible sector should not spoil the success of the Big Bang nucleosynthesis. Note that the Big Bang nucleosynthesis bound is significantly weaker in the case of the dark sector completely decoupled from the visible sector.

The peak frequency of the GW is related to the energy scale of the phase transition, which we found is $T_* =$ $\mathcal{O}(1-100)$ MeV. As the energy scale is close to the QCD scale, one may think of a possibility that the GW signal comes from the phase transition of a dark QCD. This is the case, e.g., of a parallel world, where the dark sector has a similar (but not exactly the same) structure to the visible sector [82]. If the parameters in the dark sector are slightly different from the ones in the visible sector, it is possible that the dark-QCD phase transition is the strong first-order phase transition and its energy scale is $T_* = \mathcal{O}(1-100)$ MeV. This scenario also provides a dark-matter candidate, which is the dark neutron. Since the dark neutron can have a sizable self-interaction cross section, this scenario might be confirmed by astrophysical observations for the dark-matter density profile. Also the dark neutrinos behave as hot dark matter, which will mitigate the σ_8 tension when dark radiation is introduced to solve the Hubble tension.

So far we have focused on the GWs generated from a first order phase transition in the dark sector, but it is also possible to generate similar GW spectra by considering decays of topological defects such as domain walls and/or cosmic strings (see e.g. Ref. [83, 84]). Our consistency relation can easily be extended to these cases as well. Also, the clockwork QCD axion [85] is known to have an extremely complicated network of strings and domain walls which store a large amount of energy [86, 87]. The string/wall network annihilate around the QCD phase transition, which may produce sizable GWs with frequencies covered by the PTA experiments [86].

ACKNOWLEDGEMENTS

We thank Kohei Fujikura, Marek Lewicki, and Graham White for pointing out the suppression factor for the sound-wave period. Y.N. would like to thank Kohei Fujikura and Keisuke Harigaya for discussions. Y.N. is grateful to Kavli IPMU for their hospitality during the COVID-19 pandemic. M.S. would like to thank Ryo Namba for discussions. F.T. was supported by JSPS KAKENHI Grant Numbers 17H02878, 20H01894 and by World Premier International Research Center Initiative (WPI Initiative), MEXT, Japan. M.Y. was supported by Leading Initiative for Excellent Young Researchers, MEXT, Japan.

Appendix: GW spectrum.– In this appendix, we quote and summarize explicit values of $\tilde{\Omega}_{GW}$ (see, e.g., Refs. [77, 88] for more detailed discussion).

There are three possible sources of the GWs from the first-order phase transition; the collision of true-vacuum bubbles [51, 53, 55–66], the sound waves [67–70], and the turbulence [51, 71–75]. The parameter κ_i are given by

$$\kappa_{\rm bubble} = \frac{\rho_{\rm bubble}}{\rho_{\rm vac}},\tag{13}$$

$$\kappa_{\rm SW} = \frac{\rho_{\rm SW}}{\rho_{\rm vac}},\tag{14}$$

$$\dot{c}_{\rm turb} = \frac{\rho_{\rm turb}}{\rho_{\rm vac}},\tag{15}$$

where ρ_{bubble} , ρ_{SW} , and ρ_{turb} are the energy densities of a thin shell around the bubble wall, bulk motion of the fluid, and turbulence, respectively. Here, ρ_{bubble} should be evaluated just before the end of the phase transition while ρ_{SW} and ρ_{turb} should be evaluated just after the phase transition.

ĸ

As we stated in the main part of this paper, $\hat{\Omega}_{\rm GW}$ is a function of k/β and v_w for the GW emission from the bubble collision. On the other hand, it includes a factor of β/H_* and other time scales for the GW emission from the sound wave and magnetohydrodynamics turbulence because the duration of the GW emission from these sources is relatively long [72]. It is enhanced by a factor of $(\beta/H_*)(1 - 1/\sqrt{1 + 2t_{\rm sw}H_*})$ for the GW emission from the sound wave, where $t_{\rm sw} \simeq$ $(8\pi)^{1/3} v_w/(\beta U_f)$ is the sound-wave period [89–92] and $U_f^2 \simeq (3/4) \kappa_{\rm sw} \alpha/(1+\alpha)$ is the root-mean-square fourvelocity of the plasma [69, 70]. In our numerical calculation, we take $U_f^2 = \kappa_{\rm sw}$. On another hand, it is enhanced by a factor of $(\beta/H_*)(\rho_{\rm DR}/\rho_{\rm turb})^{1/2}$ for the emission from the turbulence [75].

The GW spectra produced by the bubble collision [60], sound waves [69, 93], and turbulence $[72, 94]^3$ are given by

$$\tilde{\Omega}_{\rm GW, bubble}(f) \simeq 1.0 \, \left(\frac{0.11 v_w^3}{0.42 + v_w^2}\right) F_{\rm bubble}(f),\tag{16}$$

$$\tilde{\Omega}_{\rm GW,sw}(f) \simeq 0.16 \, v_w \left(\frac{\beta}{H_*}\right) \left(1 - \frac{1}{\sqrt{1 + 2t_{\rm sw}H_*}}\right) F_{\rm sw}(f) \tag{17}$$

$$\tilde{\Omega}_{\rm GW,turb}(f) \simeq 20 \, v_w \left(\frac{\beta}{H_*}\right) \left(\frac{\kappa_{\rm turb}\alpha}{1+\alpha}\right)^{-1/2} F_{\rm turb}(f),\tag{18}$$

respectively, where

$$F_{\text{bubble}}(f) = \left(\frac{3.8 \left(f/f_{\text{bubble}}\right)^{2.8}}{1 + 2.8 \left(f/f_{\text{bubble}}\right)^{3.8}}\right),\tag{19}$$

$$F_{\rm sw}(f) = \left(\frac{f}{f_{\rm sw}}\right)^3 \left(\frac{7}{4+3\left(f/f_{\rm sw}\right)^2}\right)^{7/2},\tag{20}$$

$$F_{\rm turb}(f) = \frac{(f/f_{\rm turb})^3}{(1 + (f/f_{\rm turb}))^{11/3}(1 + 8\pi f/h_*)}.$$
 (21)

Here, f is the frequency today and h_* is the Hubble parameter at $T = T_*$ that is redshifted today:

$$h_* \simeq 1.1 \times 10^{-8} \,\mathrm{Hz} \times \left(\frac{T_*}{0.1 \,\mathrm{GeV}}\right) \left(\frac{g_*}{10.75}\right)^{1/2} \left(\frac{g_{*s}}{10.75}\right)^{-1/3}$$
(22)

The peak frequencies f_{bubble} , f_{sw} , and f_{turb} are given by

$$f_{\text{bubble}} \simeq 1.1 \times 10^{-8} \,\text{Hz} \left(\frac{0.62}{1.8 - 0.1v_w + v_w^2}\right) G(\beta/H_*, T_*) \,,$$
(23)

$$f_{\rm sw} \simeq 1.3 \times 10^{-8} \,\mathrm{Hz} \times \frac{1}{v_w} G(\beta/H_*, T_*) \,,$$
 (24)

$$f_{\rm turb} \simeq 1.9 \times 10^{-8} \,\mathrm{Hz} \times \frac{1}{v_w} G(\beta/H_*, T_*) \,,$$
 (25)

where

$$G(\beta/H_*, T_*) = \left(\frac{\beta}{H_*}\right) \left(\frac{T_*}{0.1 \,\text{GeV}}\right) \left(\frac{g_*}{10.75}\right)^{1/2} \left(\frac{g_{*s}}{10.75}\right)^{-1/3}$$
(26)

If the vacuum bubble interacts with the thermal plasma strongly enough and if the energy density of the thermal plasma in the dark sector is large enough, the accelerating bubble wall receives a large friction from the interaction with the thermal plasma [95]. As a result, the bubble wall velocity may reach a terminal velocity to balance between the friction effect and the pressure due to the false-vacuum energy. Then most of the kinetic energy of the accelerating bubble wall is injected into the thermal bath. In this case, sound wave and turbulence of the plasma are the main sources of GWs. On the other hand, if the interaction between the vacuum bubble and the thermal plasma is not strong enough or the energy density of the thermal plasma in the dark sector is not large enough, the bulk energy is negligible and the bubble collision is the dominant source of GWs [77]. This is the case for e.g., a significant supercooling (i.e., the case of $\Delta \gg 1$). In the intermediate case, all three sources are relevant.

- LIGO Scientific, Virgo Collaboration, B. P. Abbott et al., "Observation of Gravitational Waves from a Binary Black Hole Merger," *Phys. Rev. Lett.* 116 no. 6, (2016) 061102, arXiv:1602.03837 [gr-qc].
- [2] eLISA Collaboration, P. A. Seoane *et al.*, "The Gravitational Universe," arXiv:1305.5720 [astro-ph.CO].
- [3] N. Seto, S. Kawamura, and T. Nakamura, "Possibility of direct measurement of the acceleration of the universe using 0.1-Hz band laser interferometer gravitational wave antenna in space," *Phys. Rev. Lett.* 87 (2001) 221103, arXiv:astro-ph/0108011 [astro-ph].
- [4] J. Crowder and N. J. Cornish, "Beyond LISA: Exploring future gravitational wave missions," *Phys. Rev.* D72 (2005) 083005, arXiv:gr-qc/0506015 [gr-qc].
- [5] V. Corbin and N. J. Cornish, "Detecting the cosmic gravitational wave background with the big bang observer," *Class. Quant. Grav.* 23 (2006) 2435-2446, arXiv:gr-qc/0512039 [gr-qc].
- [6] L. Lentati et al., "European Pulsar Timing Array Limits On An Isotropic Stochastic Gravitational-Wave Background," Mon. Not. Roy. Astron. Soc. 453 no. 3, (2015) 2576–2598, arXiv:1504.03692 [astro-ph.CO].
- [7] R. N. Manchester, G. Hobbs, M. Bailes, W. A. Coles, W. van Straten, M. J. Keith, R. M. Shannon, N. D. R. Bhat, A. Brown, S. G. Burke-Spolaor, and et al., "The parkes pulsar timing array project," *Publications of the Astronomical Society of Australia* **30** (2013). http://dx.doi.org/10.1017/pasa.2012.017.
- [8] M. A. McLaughlin, "The North American Nanohertz Observatory for Gravitational Waves," *Class. Quant. Grav.* **30** (2013) 224008, arXiv:1310.0758 [astro-ph.IM].
- [9] A. Brazier *et al.*, "The NANOGrav Program for Gravitational Waves and Fundamental Physics," arXiv:1908.05356 [astro-ph.IM].
- [10] NANOGrav Collaboration, Z. Arzoumanian *et al.*, "The NANOGrav 12.5-year Data Set: Search For An

³ Since $\tilde{\Omega}_{\rm GW,turb}$ is the one for the magnetohydrodynamics turbulence, we implicitly assume that the dark sector has a gauge interaction. As discussed in Ref. [69], however, this contribution is subdominant and this assumption does not change our result.

Isotropic Stochastic Gravitational-Wave Background," arXiv:2009.04496 [astro-ph.HE].

- [11] M. Rajagopal and R. W. Romani, "Ultralow frequency gravitational radiation from massive black hole binaries," Astrophys. J. 446 (1995) 543-549, arXiv:astro-ph/9412038 [astro-ph].
- [12] E. S. Phinney, "A Practical theorem on gravitational wave backgrounds," arXiv:astro-ph/0108028 [astro-ph].
- [13] A. H. Jaffe and D. C. Backer, "Gravitational waves probe the coalescence rate of massive black hole binaries," Astrophys. J. 583 (2003) 616-631, arXiv:astro-ph/0210148 [astro-ph].
- [14] J. S. B. Wyithe and A. Loeb, "Low frequency gravitational waves from massive black hole binaries: Predictions for LISA and pulsar timing arrays," *Astrophys. J.* **590** (2003) 691–706, arXiv:astro-ph/0211556 [astro-ph].
- [15] J. Ellis and M. Lewicki, "Cosmic String Interpretation of NANOGrav Pulsar Timing Data," arXiv:2009.06555 [astro-ph.CO].
- [16] S. Blasi, V. Brdar, and K. Schmitz, "Has NANOGrav found first evidence for cosmic strings?," arXiv:2009.06607 [astro-ph.CO].
- [17] A. Vilenkin, "Gravitational radiation from cosmic strings," *Phys. Lett.* **107B** (1981) 47–50.
- [18] T. Vachaspati and A. Vilenkin, "Gravitational Radiation from Cosmic Strings," *Phys. Rev.* D31 (1985) 3052.
- [19] C. Ringeval, M. Sakellariadou, and F. Bouchet, "Cosmological evolution of cosmic string loops," JCAP 0702 (2007) 023, arXiv:astro-ph/0511646 [astro-ph].
- [20] X. Siemens, V. Mandic, and J. Creighton, "Gravitational wave stochastic background from cosmic (super)strings," *Phys. Rev. Lett.* **98** (2007) 111101, arXiv:astro-ph/0610920 [astro-ph].
- [21] M. Kawasaki, K. Miyamoto, and K. Nakayama, "Gravitational waves from kinks on infinite cosmic strings," *Phys. Rev.* D81 (2010) 103523, arXiv:1002.0652 [astro-ph.C0].
- [22] J. J. Blanco-Pillado, K. D. Olum, and B. Shlaer, "Large parallel cosmic string simulations: New results on loop production," *Phys. Rev.* D83 (2011) 083514, arXiv:1101.5173 [astro-ph.CO].
- [23] J. J. Blanco-Pillado, K. D. Olum, and X. Siemens, "New limits on cosmic strings from gravitational wave observation," *Phys. Lett.* B778 (2018) 392–396, arXiv:1709.02434 [astro-ph.CO].
- [24] C. Ringeval and T. Suyama, "Stochastic gravitational waves from cosmic string loops in scaling," JCAP 1712 (2017) 027, arXiv:1709.03845 [astro-ph.CO].
- [25] S. F. King, S. Pascoli, J. Turner, and Y.-L. Zhou, "Gravitational waves and proton decay: complementary windows into GUTs," arXiv:2005.13549 [hep-ph].
- [26] V. Vaskonen and H. Veermäe, "Did NANOGrav see a signal from primordial black hole formation?," arXiv:2009.07832 [astro-ph.CO].
- [27] V. De Luca, G. Franciolini, and A. Riotto, "NANOGrav Hints to Primordial Black Holes as Dark Matter," arXiv:2009.08268 [astro-ph.CO].
- [28] C. Caprini, R. Durrer, and X. Siemens, "Detection of gravitational waves from the QCD phase transition with pulsar timing arrays," *Phys. Rev.* D82 (2010) 063511,

arXiv:1007.1218 [astro-ph.CO].

- [29] A. Kobakhidze, C. Lagger, A. Manning, and J. Yue, "Gravitational waves from a supercooled electroweak phase transition and their detection with pulsar timing arrays," *Eur. Phys. J.* C77 no. 8, (2017) 570, arXiv:1703.06552 [hep-ph].
- [30] S. Iso, P. D. Serpico, and K. Shimada,
 "QCD-Electroweak First-Order Phase Transition in a Supercooled Universe," *Phys. Rev. Lett.* **119** no. 14, (2017) 141301, arXiv:1704.04955 [hep-ph].
- [31] P. Creminelli, A. Nicolis, and R. Rattazzi, "Holography and the electroweak phase transition," *JHEP* 03 (2002) 051, arXiv:hep-th/0107141 [hep-th].
- [32] L. Randall and G. Servant, "Gravitational waves from warped spacetime," JHEP 05 (2007) 054, arXiv:hep-ph/0607158 [hep-ph].
- [33] B. von Harling and G. Servant, "QCD-induced Electroweak Phase Transition," JHEP 01 (2018) 159, arXiv:1711.11554 [hep-ph].
- [34] E. Megías, G. Nardini, and M. Quirós, "Cosmological Phase Transitions in Warped Space: Gravitational Waves and Collider Signatures," JHEP 09 (2018) 095, arXiv:1806.04877 [hep-ph].
- [35] P. Baratella, A. Pomarol, and F. Rompineve, "The Supercooled Universe," JHEP 03 (2019) 100, arXiv:1812.06996 [hep-ph].
- [36] K. Agashe, P. Du, M. Ekhterachian, S. Kumar, and R. Sundrum, "Cosmological Phase Transition of Spontaneous Confinement," *JHEP* 05 (2020) 086, arXiv:1910.06238 [hep-ph].
- [37] K. Fujikura, Y. Nakai, and M. Yamada, "A more attractive scheme for radion stabilization and supercooled phase transition," *JHEP* 02 (2020) 111, arXiv:1910.07546 [hep-ph].
- [38] B. Von Harling, A. Pomarol, O. Pujolàs, and F. Rompineve, "Peccei-Quinn Phase Transition at LIGO," JHEP 04 (2020) 195, arXiv:1912.07587 [hep-ph].
- [39] L. Delle Rose, G. Panico, M. Redi, and A. Tesi,
 "Gravitational Waves from Supercool Axions," *JHEP* 04 (2020) 025, arXiv:1912.06139 [hep-ph].
- [40] P. Schwaller, "Gravitational Waves from a Dark Phase Transition," Phys. Rev. Lett. 115 no. 18, (2015) 181101, arXiv:1504.07263 [hep-ph].
- [41] J. Jaeckel, V. V. Khoze, and M. Spannowsky, "Hearing the signal of dark sectors with gravitational wave detectors," *Phys. Rev.* D94 no. 10, (2016) 103519, arXiv:1602.03901 [hep-ph].
- [42] D. Croon, V. Sanz, and G. White, "Model Discrimination in Gravitational Wave spectra from Dark Phase Transitions," *JHEP* 08 (2018) 203, arXiv:1806.02332 [hep-ph].
- [43] K. Fujikura, K. Kamada, Y. Nakai, and M. Yamaguchi, "Phase Transitions in Twin Higgs Models," *JHEP* 12 (2018) 018, arXiv:1810.00574 [hep-ph].
- [44] A. Bhoonah, J. Bramante, S. Nerval, and N. Song, "Gravitational Waves From Dark Sectors, Oscillating Inflatons, and Mass Boosted Dark Matter," arXiv:2008.12306 [hep-ph].
- [45] M. Breitbach, J. Kopp, E. Madge, T. Opferkuch, and P. Schwaller, "Dark, Cold, and Noisy: Constraining Secluded Hidden Sectors with Gravitational Waves," *JCAP* 07 (2019) 007, arXiv:1811.11175 [hep-ph].
- [46] M. Fairbairn, E. Hardy, and A. Wickens, "Hearing

- [47] J. L. Bernal, L. Verde, and A. G. Riess, "The trouble with H_0 ," *JCAP* **10** (2016) 019, arXiv:1607.05617 [astro-ph.CO].
- [48] Planck Collaboration, N. Aghanim et al., "Planck 2018 results. VI. Cosmological parameters," Astron. Astrophys. 641 (2020) A6, arXiv:1807.06209 [astro-ph.CO].
- [49] N. Blinov and G. Marques-Tavares, "Interacting radiation after Planck and its implications for the Hubble Tension," JCAP 09 (2020) 029, arXiv:2003.08387 [astro-ph.CO].
- [50] A. G. Riess, S. Casertano, W. Yuan, L. Macri, J. Anderson, J. W. MacKenty, J. B. Bowers, K. I. Clubb, A. V. Filippenko, D. O. Jones, and et al., "New parallaxes of galactic cepheids from spatially scanning thehubble space telescope: Implications for the hubble constant," *The Astrophysical Journal* 855 no. 2, (Mar, 2018) 136.
 - http://dx.doi.org/10.3847/1538-4357/aaadb7.
- [51] M. Kamionkowski, A. Kosowsky, and M. S. Turner, "Gravitational radiation from first order phase transitions," *Phys. Rev.* D49 (1994) 2837-2851, arXiv:astro-ph/9310044 [astro-ph].
- [52] C. Caprini, R. Durrer, T. Konstandin, and G. Servant, "General Properties of the Gravitational Wave Spectrum from Phase Transitions," *Phys. Rev.* D79 (2009) 083519, arXiv:0901.1661 [astro-ph.CO].
- [53] R. Jinno and M. Takimoto, "Gravitational waves from bubble collisions: An analytic derivation," *Phys. Rev.* D95 no. 2, (2017) 024009, arXiv:1605.01403
 [astro-ph.CO].
- [54] D. J. Fixsen, "The Temperature of the Cosmic Microwave Background," Astrophys. J. 707 (2009) 916-920, arXiv:0911.1955 [astro-ph.CO].
- [55] M. S. Turner and F. Wilczek, "Relic gravitational waves and extended inflation," *Phys. Rev. Lett.* 65 (1990) 3080–3083.
- [56] A. Kosowsky, M. S. Turner, and R. Watkins, "Gravitational radiation from colliding vacuum bubbles," *Phys. Rev.* D45 (1992) 4514–4535.
- [57] A. Kosowsky and M. S. Turner, "Gravitational radiation from colliding vacuum bubbles: envelope approximation to many bubble collisions," *Phys. Rev.* D47 (1993) 4372–4391, arXiv:astro-ph/9211004 [astro-ph].
- [58] M. S. Turner, E. J. Weinberg, and L. M. Widrow, "Bubble nucleation in first order inflation and other cosmological phase transitions," *Phys. Rev.* D46 (1992) 2384–2403.
- [59] C. Caprini, R. Durrer, and G. Servant, "Gravitational wave generation from bubble collisions in first-order phase transitions: An analytic approach," *Phys. Rev.* D77 (2008) 124015, arXiv:0711.2593 [astro-ph].
- [60] S. J. Huber and T. Konstandin, "Gravitational Wave Production by Collisions: More Bubbles," JCAP 0809 (2008) 022, arXiv:0806.1828 [hep-ph].
- [61] R. Jinno and M. Takimoto, "Gravitational waves from bubble dynamics: Beyond the Envelope," JCAP 1901 (2019) 060, arXiv:1707.03111 [hep-ph].
- [62] T. Konstandin, "Gravitational radiation from a bulk flow model," JCAP 03 (2018) 047, arXiv:1712.06869 [astro-ph.CO].

- [63] D. Cutting, M. Hindmarsh, and D. J. Weir, "Gravitational waves from vacuum first-order phase transitions: from the envelope to the lattice," *Phys. Rev. D* 97 no. 12, (2018) 123513, arXiv:1802.05712 [astro-ph.CO].
- [64] D. Cutting, E. G. Escartin, M. Hindmarsh, and D. J. Weir, "Gravitational waves from vacuum first order phase transitions II: from thin to thick walls," arXiv:2005.13537 [astro-ph.CO].
- [65] M. Lewicki and V. Vaskonen, "Gravitational wave spectra from strongly supercooled phase transitions," arXiv:2007.04967 [astro-ph.CO].
- [66] J. Ellis, M. Lewicki, and V. Vaskonen, "Updated predictions for gravitational waves produced in a strongly supercooled phase transition," arXiv:2007.15586 [astro-ph.CO].
- [67] M. Hindmarsh, S. J. Huber, K. Rummukainen, and D. J. Weir, "Gravitational waves from the sound of a first order phase transition," *Phys. Rev. Lett.* **112** (2014) 041301, arXiv:1304.2433 [hep-ph].
- [68] J. T. Giblin and J. B. Mertens, "Gravitional radiation from first-order phase transitions in the presence of a fluid," *Phys. Rev.* D90 no. 2, (2014) 023532, arXiv:1405.4005 [astro-ph.CO].
- [69] M. Hindmarsh, S. J. Huber, K. Rummukainen, and D. J. Weir, "Numerical simulations of acoustically generated gravitational waves at a first order phase transition," *Phys. Rev.* D92 no. 12, (2015) 123009, arXiv:1504.03291 [astro-ph.CO].
- [70] M. Hindmarsh, S. J. Huber, K. Rummukainen, and D. J. Weir, "Shape of the acoustic gravitational wave power spectrum from a first order phase transition," *Phys. Rev.* D96 no. 10, (2017) 103520, arXiv:1704.05871 [astro-ph.CO]. [erratum: Phys. Rev.D101,no.8,089902(2020)].
- [71] C. Caprini and R. Durrer, "Gravitational waves from stochastic relativistic sources: Primordial turbulence and magnetic fields," *Phys. Rev.* D74 (2006) 063521, arXiv:astro-ph/0603476 [astro-ph].
- [72] C. Caprini, R. Durrer, and G. Servant, "The stochastic gravitational wave background from turbulence and magnetic fields generated by a first-order phase transition," JCAP 0912 (2009) 024, arXiv:0909.0622 [astro-ph.CO].
- [73] A. Kosowsky, A. Mack, and T. Kahniashvili,
 "Gravitational radiation from cosmological turbulence," *Phys. Rev.* D66 (2002) 024030,
 arXiv:astro-ph/0111483 [astro-ph].
- [74] G. Gogoberidze, T. Kahniashvili, and A. Kosowsky, "The Spectrum of Gravitational Radiation from Primordial Turbulence," *Phys. Rev.* D76 (2007) 083002, arXiv:0705.1733 [astro-ph].
- [75] P. Niksa, M. Schlederer, and G. Sigl, "Gravitational Waves produced by Compressible MHD Turbulence from Cosmological Phase Transitions," *Class. Quant. Grav.* **35** no. 14, (2018) 144001, arXiv:1803.02271 [astro-ph.CO].
- [76] J. R. Espinosa, T. Konstandin, J. M. No, and G. Servant, "Energy Budget of Cosmological First-order Phase Transitions," *JCAP* **1006** (2010) 028, arXiv:1004.4187 [hep-ph].
- [77] C. Caprini *et al.*, "Science with the space-based interferometer eLISA. II: Gravitational waves from cosmological phase transitions," *JCAP* 1604 (2016)

001, arXiv:1512.06239 [astro-ph.CO].

- [78] C. J. Hogan, "NUCLEATION OF COSMOLOGICAL PHASE TRANSITIONS," Phys. Lett. 133B (1983) 172–176.
- [79] NANOGRAV Collaboration, Z. Arzoumanian et al., "The NANOGrav 11-year Data Set: Pulsar-timing Constraints On The Stochastic Gravitational-wave Background," Astrophys. J. 859 no. 1, (2018) 47, arXiv:1801.02617 [astro-ph.HE].
- [80] R. M. Shannon *et al.*, "Gravitational waves from binary supermassive black holes missing in pulsar observations," *Science* **349** no. 6255, (2015) 1522–1525, arXiv:1509.07320 [astro-ph.CO].
- [81] CMB-S4 Collaboration, K. N. Abazajian *et al.*, "CMB-S4 Science Book, First Edition," arXiv:1610.02743 [astro-ph.C0].
- [82] T. Higaki, K. S. Jeong, and F. Takahashi, "A Parallel World in the Dark," *JCAP* 08 (2013) 031, arXiv:1302.2516 [hep-ph].
- [83] K. Nakayama, F. Takahashi, and N. Yokozaki, "Gravitational waves from domain walls and their implications," *Phys. Lett. B* 770 (2017) 500–506, arXiv:1612.08327 [hep-ph].
- [84] K. Saikawa, "A review of gravitational waves from cosmic domain walls," Universe 3 no. 2, (2017) 40, arXiv:1703.02576 [hep-ph].
- [85] T. Higaki, K. S. Jeong, N. Kitajima, and F. Takahashi, "The QCD Axion from Aligned Axions and Diphoton Excess," *Phys. Lett. B* **755** (2016) 13–16, arXiv:1512.05295 [hep-ph].
- [86] T. Higaki, K. S. Jeong, N. Kitajima, T. Sekiguchi, and F. Takahashi, "Topological Defects and nano-Hz Gravitational Waves in Aligned Axion Models," *JHEP* 08 (2016) 044, arXiv:1606.05552 [hep-ph].
- [87] A. J. Long, "Cosmological Aspects of the Clockwork

Axion," JHEP 07 (2018) 066, arXiv:1803.07086 [hep-ph].

- [88] C. Caprini et al., "Detecting gravitational waves from cosmological phase transitions with LISA: an update," *JCAP* 2003 (2020) 024, arXiv:1910.13125 [astro-ph.CO].
- [89] J. Ellis, M. Lewicki, and J. M. No, "On the Maximal Strength of a First-Order Electroweak Phase Transition and its Gravitational Wave Signal," *JCAP* 04 (2019) 003, arXiv:1809.08242 [hep-ph].
- [90] J. Ellis, M. Lewicki, J. M. No, and V. Vaskonen, "Gravitational wave energy budget in strongly supercooled phase transitions," *JCAP* 06 (2019) 024, arXiv:1903.09642 [hep-ph].
- [91] J. Ellis, M. Lewicki, and J. M. No, "Gravitational waves from first-order cosmological phase transitions: lifetime of the sound wave source," JCAP 07 (2020) 050, arXiv:2003.07360 [hep-ph].
- [92] H.-K. Guo, K. Sinha, D. Vagie, and G. White, "Phase Transitions in an Expanding Universe: Stochastic Gravitational Waves in Standard and Non-Standard Histories," arXiv:2007.08537 [hep-ph].
- [93] M. B. Hindmarsh, M. Lüben, J. Lumma, and M. Pauly, "Phase transitions in the early universe," arXiv:2008.09136 [astro-ph.CO].
- [94] P. Binetruy, A. Bohe, C. Caprini, and J.-F. Dufaux, "Cosmological Backgrounds of Gravitational Waves and eLISA/NGO: Phase Transitions, Cosmic Strings and Other Sources," JCAP 1206 (2012) 027, arXiv:1201.0983 [gr-qc].
- [95] D. Bodeker and G. D. Moore, "Can electroweak bubble walls run away?," JCAP 0905 (2009) 009, arXiv:0903.4099 [hep-ph].