On the magnetoionic environments of fast radio bursts

Wei-Yang Wang 1,2,3 , Bing Zhang 4* , Xuelei Chen 1,2,5 †, Renxin Xu 3,6 1 Key Laboratory of Computational Astrophysics, National Astronomical Observatories, Chinese Academy of Sciences, Beijing 100012, China

- ² University of Chinese Academy of Sciences, Beijing 100049, China
- ³School of Physics and State Key Laboratory of Nuclear Physics and Technology, Peking University, Beijing 100871, China
- ⁴Department of Physics and Astronomy, University of Nevada, Las Vegas, NV 89154, USA
- ⁵Center for High Energy Physics, Peking University, Beijing 100871, China
- ⁶Kavli Institute for Astronomy and Astrophysics, Peking University, Beijing 100871, China

Accepted XXX. Received YYY; in original form ZZZ

ABSTRACT

Observations of the Faraday rotation measure, combined with the dispersion measure, can be used to infer the magnetoionic environment of a radio source. We investigate the magnetoionic environments of FRBs by deriving their estimated average magnetic field strengths along the line of sight $\langle B_{\parallel} \rangle$ in their host galaxies and comparing them with those of Galactic pulsars and magnetars. We find that for those FRBs with RM measurements, the mean $\langle B_{\parallel} \rangle$ is $1.77^{+9.01}_{-1.48}\,\mu\text{G}$ and $1.74^{+14.82}_{-1.55}\,\mu\text{G}$ using two different methods, which is slightly larger but not inconsistent with the distribution of Galactic pulsars, $1.00^{+1.51}_{-0.60} \,\mu\text{G}$. Only six Galactic magnetars have estimated $\langle B_{\parallel} \rangle$. Excluding PSR J1745-2900 that has an anomalously high value due to its proximity with the Galactic Centre, the other three sources have a mean value of $1.70 \,\mu\text{G}$, which is statistically consistent with the $\langle B_{\parallel} \rangle$ distributions of both Galactic pulsars and FRBs. There is no apparent trend of evolution of magnetar $\langle B_{\parallel} \rangle$ as a function of age or surface magnetic field strength. Galactic pulsars and magnetars close to the Galactic Centre have relatively larger $\langle B_{\parallel} \rangle$ values than other pulsars/magnetars. We discuss the implications of these results for the magnetoionic environments of FRB 121102 within the context of magnetar model and the model invoking a supermassive black hole, and for the origin of FRBs in general.

Key words: pulsars: general - stars: neutron - radio continuum: transients

INTRODUCTION

Fast radio bursts (FRBs) are millisecond-duration coherent emissions of extragalactic/cosmological origin (e.g. Lorimer et al. 2007; Thornton et al. 2013; Chatterjee et al. 2017; Bannister et al. 2019; Prochaska et al. Marcote et al. 2020). The physical origin(s) of these events are unknown.

The polarization properties of FRBs may shed light on the magneto-ionic environment and the physical mechanisms of FRBs. Only a small fraction of FRBs have polarization measurements, but the data show a perplexing picture (Petroff et al. 2019): whereas some bursts show a nearly 100% linear polarization percentage, some others have moderate or even negligible polarization degrees. Faraday rotation measures (RMs) can be measured for those events with linear polarizations. The first observed repeating source, FRB 121102, has a very large, varying

Faraday rotation measure (RM) of the order of 10⁵ rad m⁻² (Chatterjee et al. 2017; Marcote et al. 2017; Michilli et al. 2018). On the other hand, other sources, either apparently non-repeating (FRB 180924, FRB 181112 and FRB 190102, Bannister et al. 2019; Prochaska et al. 2019; Macquart et al. 2020) or repeating (FRB 180301 and FRB 180916.J0158+65, The CHIME/FRB Collaboration et al. 2019; Luo et al. 2020), show a much smaller (by 2-4 orders of magnitude) RM.

When combined with the dispersion measure (DM), the RM can be used to infer the average magnetic field strength along the line of sight (LOS) in the host galaxy of the FRB. For FRB 121102, this is $B_{\parallel} \sim 1$ mG, which is several orders of magnitude higher than that of the interstellar medium (Michilli et al. 2018). In the literature, two scenarios have been discussed to account for such an extreme magnetoionic environment. One scenario invokes a strongly magnetized neutron star (or magnetar), which injects a highly magnetized wind to the medium forming a magnetar wind nebula (MWN). The large RM of FRB 121102 may be interpreted within the framework of such

^{*} E-mail: zhang@physics.unlv.edu

[†] E-mail: xuelei@cosmology.bao.ac.cn

a MWN (Piro & Gaensler 2018; Metzger et al. 2019). The second scenario invokes a source in the vicinity of a supermassive black hole (Michilli et al. 2018; Zhang 2018a), the only known location where an extremely high RM has been observed (Eatough et al. 2013).

Motivated by the recent intriguing observations of an FRB-like burst associated with a hard X-ray burst from a Galactic magnetar SGR 1935+2154 (Bochenek et al. 2020; The CHIME/FRB Collaboration et al. 2020; Li et al. 2020a; Mereghetti et al. 2020; Ridnaia et al. 2020; Tavani et al. 2020), we compare the B_{\parallel} values derived from FRB observations with those of Galactic magnetars and pulsars as an effort to diagnose the origin of B_{\parallel} of FRBs. The results are presented in Section 2. The implications of the results on the origin of FRBs are discussed in Section 3. The results are summarized in Section 4.

2 MAGNETOIONIC ENVIRONMENTS OF GALACTIC PULSARS, MAGNETARS, AND FRBS

2.1 Galactic pulsars and magnetars

The average magnetic field strength (i.e. the absolute value) along the line of sight (LOS) may be derived by combining the measurements of RM and DM of radio pulses (e.g. Manchester 1972, 1974; Han et al. 2006; Noutsos et al. 2008; Han et al. 2018)):

$$\langle B_{\parallel} \rangle = 1.23 \left| \frac{\text{RM}}{\text{DM}} \right| \mu \text{G},$$
 (1)

where RM is in units of rad m $^{-2}$ and DM is the dispersion measure in units of pc cm $^{-3}$. For Galactic pulsars (data are quoted from Manchester et al. 2005), the contribution to RM from the plasma associated with the source is negligible, so that $\langle B_{\parallel} \rangle$ can be used to map the magnetic field structure of the Galaxy (Han & Qiao 1994). The RM term RMiono originated from the Earth's ionosphere (Sotomayor-Beltran et al. 2013) is $0.5-3\,\mathrm{rad}\,\mathrm{m}^{-2}$. The RMs for most Galactic pulsars are larger than $10\,\mathrm{rad}\,\mathrm{m}^{-2}$. For pulsars that have DM $\sim 100\mathrm{pccm}^{-3}$, the variability of the ionospheric RM only slightly affects $\langle B_{\parallel} \rangle$ and can, hence be neglected. The $\langle B_{\parallel} \rangle$ of Galactic pulsars are calculated with Equation (1) and plotted in Figure 1.

We consider whether Galactic magnetars can host a more extreme magneto-ionic environment than pulsars. According to theory, a young magnetar may power an MWN, which may be more magnetized than a regular pulsar wind nebula. In an expanding MWN, the DM and RM would generally decrease with time (Metzger et al. 2017; Yang & Zhang 2017; Piro & Gaensler 2018; Margalit & Metzger 2018; Metzger et al. 2019), suggesting that one may observe a trend of decreasing $\langle B_{\parallel} \rangle$ with time or surface magnetic field strength. Among over twenty observed magnetars, there are six sources that emitted polarized radio waves to allow $\langle B_{\parallel} \rangle$ to be measured (The CHIME/FRB Collaboration et al. 2020; Lower et al. 2020, also see Kaspi & Beloborodov 2017 for a review).

In Figure 1(a) and (b), we plot $\langle B_{\parallel} \rangle$ as a function of magnetar surface magnetic field $B_{\rm s}$ and characteristic age for these six radio magnetars. The characteristic age is close

to real age under the assumptions that the initial spin period of the pulsar is much less than its current period and that pulsar spindown is dominated by dipolar magnetic braking. The surface magnetic field configuration is likely more complicated but the exact strength of the surface field is difficult to infer from observations. For simplicity, we use $B_{\rm S}$ as a proxy of the magnetar surface magnetic field and study how $\langle B_{\parallel} \rangle$ depends on it. For comparison, we also select some pulsars that are within 0.5 kpc from the magnetars. The distance between a pulsar and a magnetar is calculated by combining their radial distances inferred from DM measurements and their transverse distance measured based on their celestial coordinates. The distance to Swift J1818.0-1607 is estimated to be 4.8 kpc (according to the YMW16 electron density model, Yao et al. 2017) or 8.1 ± 1.6 kpc (according to NE2001 electron density model, Cordes & Lazio 2002). Another source, SGR 1935+2154, has an unknown distance, but one may assume that the SGR is physically related to a supernova remanent SNR G57.2+0.8, which has a distance of 9.0 \pm 2.5 kpc (Zhong et al. 2020; Zhou et al. 2020).

Figure 1(a) shows that except the magnetar PSR J1745–2900, whose abnormally large $\langle B_\parallel \rangle$ may be related to its proximity with the Galactic super-massive black hole, the other five magnetars have $\langle B_\parallel \rangle$ consistent with the pulsar $\langle B_\parallel \rangle$ distribution (two within 1σ , one slightly outside the 1σ region). Indeed some regular pulsars have larger $\langle B_\parallel \rangle$ values than magnetars. Compared with normal pulsars within 5 kpc, the five magnetars also do not have systematically higher $\langle B_\parallel \rangle$ values. Figure 1(b) plots $\langle B_\parallel \rangle$ against pulsar age. One can see that PSR J1745–2900 is not the youngest but has the highest $\langle B_\parallel \rangle$, further suggesting that its abnormal $\langle B_\parallel \rangle$ is related to its special environment. For the five magnetars, there is also no trend of decreasing $\langle B_\parallel \rangle$ with characteristic age.

In view of the abnormally high $\langle B_{\parallel} \rangle$ of the magnetar PSR J1745-2900, we also investigate the relationship between $\langle B_{\parallel} \rangle$ and the distance of pulsars from the Galactic Centre. The results are shown in Figure 1(c). The $\langle B_{\parallel} \rangle$ values for the magnetar PSR J1745-2900 and two pulsars close to it (PSR J1746–2849 and PSR J1746–2856) have $\langle B_{\parallel} \rangle$ significantly exceeding those of Galactic pulsars, further suggesting that it is the special location near the Galactic centre that caused the abnormally high $\langle B_{\parallel} \rangle$. The Galactic Centre super-massive black hole likely provides the strong local magnetic field. The magnetar PSR J1745-2900 indeed shows a larger $\langle B_{\parallel} \rangle$ than the pulsars. This may suggest that the magnetar may contribute to an additional $\langle B_{\parallel} \rangle$ value. However, due to the large uncertainty of the distance measurements from the Galactic Centre (noticing the large error bars of the red dots), this conclusion cannot be firmly drawn. It is interesting to note that at distances beyond 1 kpc, $\langle B_{\parallel} \rangle$ is essentially independent of distance from the Galactic Cen-

The $\langle B_\parallel \rangle$ distribution of Galactic pulsars can be fitted with a log normal function, as shown in Figure 3. The mean value of $\log \langle B_\parallel \rangle$ is $\mu_{\rm pulsar} = -0.002$ with a standard deviation of $\sigma_{\rm pulsar} = 0.40$ for the log normal distribution. Excluding the Galactic Centre magnetar PSR J1745–2900, the other five magnetar sources have a mean $\langle B_\parallel \rangle$ of $1.84\,\mu{\rm G}$, which is statistically consistent with the pulsar $\langle B_\parallel \rangle$ distribution.

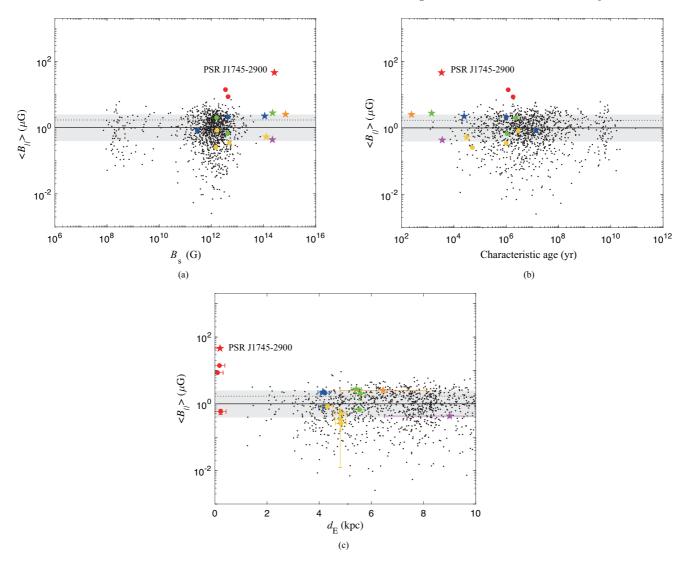


Figure 1. (a) Top left: The parallel magnetic field strength $\langle B_{\parallel} \rangle$ of Galactic pulsars (dots) and magnetars (pentagrams) as a function of their surface magnetic field strength $B_{\rm s}$. The six magnetars are denoted by different colors. The dots with the same colors are normal pulsars that are within 0.5 kpc from the magnetar for the corresponding color. The data are quoted from Manchester et al. (2005). The dashed and dotted lines are the mean values of $\langle B_{\parallel} \rangle$ for pulsars and magnetars (except the Galactic central magnetar), respectively. The grey zone is the 1- σ region of the pulsar $\langle B_{\parallel} \rangle$ distribution; (b) Top right: Same as the top left panel, but plotted as a function of pulsar age; (c) Bottom: Same as the top left but plotted as a function of the distance from the Galactic Centre. The galactic centre distance from Earth is adopted as $d_{\rm gc} = 8.32$ kpc (Gillessen et al. 2017);

2.2 FRBs

For a source at cosmological distances, the observed total RM_{obs} consists of contributions from several different terms,

$$RM_{obs} = RM_{iono} + RM_{Gal} + RM_{IGM} + RM_{HG,sr},$$
 (2)

where RM_{Gal} is the Galactic component, RM_{IGM} is contributed from the intergalactic medium (IGM), and $RM_{HG,sr}$ is contributed by the host galaxy and the FRB source as measured in the Observer's frame. The true value of the latter in the rest frame of the host galaxy is

$$RM_{HG,sr}^{Loc} = RM_{HG,sr}(1+z)^2,$$
(3)

where z is the redshift.

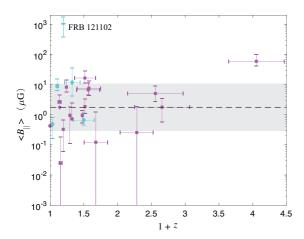
In order to determine RM_{Gal} , we identify the RM of the known NRAO VLA Sky Survey (NVSS) sources

(Taylor et al. 2009). The closest sources are $\lesssim 2^\circ$ away from the position of FRBs. For the FRB sources located in the survey blind regions, we identify the RM based on their closest pulsars (Han et al. 2018). Alternatively, a simulation result of Galactic RM is given by Oppermann, et al. (2015), even though the simulation results are based on some inputs and assumptions. The strength of intergalactic magnetic fields is much lower. A safe upper limit is $\sim 10^{-9}\,\mathrm{G}$ (Dai et al. 2002; Ando & Kusenko 2010; Dermer et al. 2011; Arlen et al. 2014), which gives $\mathrm{RM}_{\mathrm{IGM}}\lesssim 1\,\mathrm{rad}\,\mathrm{m}^{-2}$, so that it can usually be neglected. After subtracting the contributions from $\mathrm{RM}_{\mathrm{iono}}$ and $\mathrm{RM}_{\mathrm{Gal}}$, one can finally derive $\mathrm{RM}_{\mathrm{HG,sr}}$.

The observed DM also consists of several terms:

$$DM_{obs} = DM_{Gal} + DM_{halo} + DM_{IGM} + DM_{HG,sr},$$
 (4)

4 Wei-Yang Wang et al.



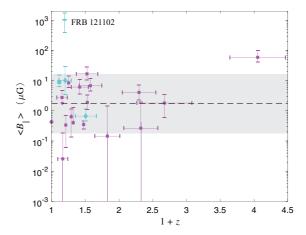
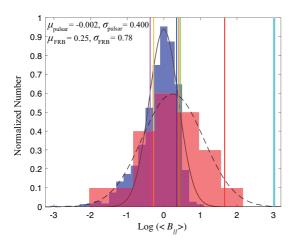


Figure 2. The parallel magnetic field strength $\langle B_{\parallel} \rangle$ of FRBs within their host galaxies. Left: Subtracted the Galactic DM contribution by the method of NE2001. The light blue crosshairs in the upper-left corner is for FRB 121102. The light blue diamonds are other repeating FRBs. The purple squares are apparently non-repeating FRBs. The black dashed line is the mean value of $\langle B_{\parallel} \rangle$ for FRBs except FRB 121102. The grey zone is the 1- σ region of the distribution. Right: Same as the left but for the method of YMW16.



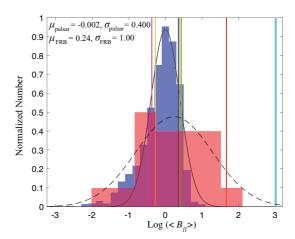


Figure 3. Histograms of the log normal distribution of $\langle B_{\parallel} \rangle$ for FRBs (red) and pulsars (blue). The colored solid lines are magnetars: SGR 1935+2154 (purple), XTE J1810–197 (yellow), PSR J1622–4950 (blue), Swift J1818.0–1607 (orange), 1E 1547.0–5408 (green) and PSR J1745–2900 (red). The black solid and dashed lines are the best fitting for FRBs and pulsars. The light blue vertical line shows the $\langle B_{\parallel} \rangle$ of FRB 121102. Left: The Galactic DM contribution is subtracted using NE2001; Right: The Galactic DM contribution is subtracted using YMW16.

where DM_{Gal} can be derived from the Galactic electron density models. However, the two well-known Galactic electron density models NE2001 and YWM16, give quite different results sometimes (Cordes & Lazio 2002; Yao et al. 2017). In the following discussion, we consider the electron density models, separately. The DM associated with the Milky Way halo is adopted as $\rm DM_{halo} = 30 \pm 15\,pc\,cm^{-3}$ according to Dolag et al. (2015). The average value of the IGM component is (Deng & Zhang 2014; Zhang 2018b)

$$DM_{IGM} = \frac{3cH_0\Omega_b f_{IGM}}{8\pi G m_p} \int_0^z \frac{\chi(z)(1+z)dz}{[\Omega_m (1+z)^3 + \Omega_{\lambda}]^{\frac{1}{2}}},$$
 (5)

where the free electron number per baryon in the universe is $\chi(z) \approx 7/8$ and the fraction of baryons $f_{\rm IGM} \sim 0.83$. For a distant cosmological FRB, the DM is mainly contributed by IGM rather than Milky Way or the host galaxy, in contrast to the RM that has a significant contribution from the host.

The Λ CDM cosmological parameters are taken as $\Omega_m = 0.315 \pm 0.007$, $\Omega_b h^2 = 0.02237 \pm 0.00015$, and $H_0 = 67.36 \pm 0.54 \, \mathrm{km \, s^{-1} Mpc^{-1}}$ (Planck Collaboration et al. 2018). The remaining term in Eq.(4) is DM_{HG,sr} in the observer frame. The intrinsic value in the source frame is related to it by

$$DM_{HG,sr}^{Loc} = (1+z)DM_{HG,sr}.$$
(6)

In practice, $\rm DM_{HG,sr}$ is difficult to derive from the observed $\rm DM_{obs}$, even if the redshift of the FRB is precisely known because there is a large scatter of $\rm DM_{IGM}$ around Eq.(5) due to the large scale structure fluctuation (McQuinn 2014). Several FRB sources have measured redshifts, so that their $\rm DM_{IGM}$ and uncertainties can be derived (McQuinn 2014). As a result, we can calculate $\rm DM_{HG,sr}$ and its uncertainty $\rm \delta DM_{HG,sr}$ directly. For the sources without precise redshift measurements, we adopt the opposite approach, to consider the distribution of $\rm DM_{HG,sr}^{Loc}$ based on host galaxy

models. Following a generic constraint by Li et al. (2020b), we assume that $\rm DM_{HG,sr}^{Loc} = 85 \pm 35 \, pc \, cm^{-3}$, which is consistent with the results of the average DM contribution from the host galaxy in the local frame e.g., Xu & Han (2015) and Luo et al. (2018).

The average magnetic field for the host galaxy along the LOS can then be derived as

$$\langle B_{\parallel} \rangle = 1.23(1+z) \left| \frac{\text{RM}_{\text{HG,sr}}}{\text{DM}_{\text{HG,sr}}} \right| \mu \text{G},$$
 (7)

where for the redshift we either adopted the spectroscopic value if measured, or estimated using Eq.(6) with error properly introduced.

Based on the FRB catalog (http://frbcat.org/, Petroff et al. 2016), in Table 1 we list all the FRBs with both RM and DM measured. According to Eq.(7), we estimate $\langle B_{\parallel} \rangle$ for these FRBs. The results are listed in Tables 1 and 2, where DM_{Gal} is derived using the NE2001 and YMW16 models, respectively. Several sources have DM_{HG,sr} smaller than $\mathrm{DM_{IGM}}$ and $\delta\mathrm{DM_{IGM}}$, which differ from FRB 121102 whose $DM_{HG,sr}$ and DM_{IGM} are comparable. We show the lower limits for these sources. The distribution of $\langle B_{\parallel} \rangle$ is also presented in Figure 3, which can be also fitted with a log normal function when FRB 121102 is excluded. The mean value derived by the two Galactic electron density models are $\mu_{\rm FRB}=0.25,\,\sigma_{\rm FRB}=0.78$ (NE2001) and $\mu_{\rm FRB} = 0.24, \, \sigma_{\rm FRB} = 1.00 \, ({\rm YMW16}), \, {\rm respectively}. \, {\rm These}$ values are slightly higher but not inconsistent with the distributions of both Galactic pulsars and magnetars.

3 IMPLICATIONS FOR THE MODELS OF FRBS

The results presented above can shed light on the origin of FRB 121102. Both FRB 121102 and PSR J1745–2900 have abnormally large $\langle B_\parallel \rangle$ in their respective categories. The abnormally large RM and $\langle B_\parallel \rangle$ of PSR J1745–2900 among the Galactic magnetars is attributed to its proximity to the Galactic Centre. It is therefore tempting to attribute the abnormally large RM and $\langle B_\parallel \rangle$ of FRB 121102 to its special environment, likely a putative supermassive black hole in the host galaxy. Indeed, Zhang (2018b) suggested that a neutron star whose magnetosphere is sporadically reconfigured by a supermassive black hole can be the source of repeating bursts. This scenario predicts about 50% of the orbital phase to be active, which seems to be consistent with the recent periodicity search from the source (Cruces et al. 2020; Rajwade et al. 2020).

Another interpretation is to invoke a young magnetar whose MWN provides the strong field to account for the abnormally large RM and $\langle B_\parallel \rangle$ (Metzger et al. 2019). The peculiar host galaxy of FRB 121102 (Metzger et al. 2017; Nicholl et al. 2017; Li et al. 2019) is consistent with that of a long GRB or superluminous supernova that may give birth to a young magnetar. However, if this is the case, the magnetar that powers FRB 121102 bursts must be much younger or more magnetized than known Galactic magnetars and any other magnetars that power other FRBs. One argument in favor of this is that FRB 121102 seems to be a very active repeating FRB source (e.g. Palaniswamy et al. 2018; Caleb et al. 2019). However, FRB 121102 is not the

most active repeater detected by the CHIME collaboration (Josephy et al. 2019). According to this logic, other CHIME repeaters should have greater RM and $\langle B_{\parallel} \rangle$ values, but this is not what is observed. In fact, the most active FRB source reported by CHIME, FRB 180916.J0158+65 (The CHIME/FRB Collaboration et al. 2019), has modest RM and $\langle B_{\parallel} \rangle$ values (see Tables 1 and 2). In addition, FRB180301, a recently identified repeater by FAST (Luo et al. 2020) with a high burst rate, displays a moderate RM.

Assuming that the measured RMs of FRBs do not carry a selection effect (e,g, most FRBs do not yet have polarization measurements), the $\langle B_{\parallel} \rangle$ distribution of Galactic magnetars is not only consistent with that of Galactic pulsars, but also with that of FRBs (Fig. 3). This may tentatively suggest a magnetar connection of FRBs. Recently, an FRB-like burst was detected from a Galactic magnetar (Bochenek et al. 2020; The CHIME/FRB Collaboration et al. 2020), suggesting a magnetar-origin of at least some FRBs. We caution that more data are needed (from both the Galactic magnetar side and the FRB side) to make a connection between magnetars and an extreme magneto-ionic environment. For example, the youngest Galactic radio magnetar PSR J1550-5418 has the second strongest surface magnetic field in our sample after PSR J1745–2900. Its $\langle B_{\parallel} \rangle$ is relatively high. However, the entire region within $5 \deg^2$ of the source also has an extraordinarily large absolute value of RM (Oppermann, et al. 2015), so the extreme magneto-ionic environment is not necessarily provided by its local environment.

A galactic centre interpretation of the relatively large $\langle B_{\parallel} \rangle$ for all FRBs is already disfavored by the host galaxy data of a few FRBs that showed that the FRB locations in their host galaxies are usually off center (Bannister et al. 2019; Ravi, et al. 2019; Marcote et al. 2020).

Another interesting observation is that the repeaters in our sample (FRB 121102 excluded) are not systematically more magnetized than apparently non-repeating (one-off) FRBs. This is very likely due to that most non-repeating FRBs are actually repeaters. If most of them are due to a different type of progenitor system, that system should also produce a similar magneto-ionic environments as repeaters.

4 SUMMARY

We have investigated the magneto-ionic environments of the Galactic pulsars/magnetars and FRBs by making use of the measured RM and DM from these sources. We investigated the $\langle B_{\parallel} \rangle$ of magnetars as a function of age or surface magnetic field strength and find no apparent trend. The $\langle B_{\parallel} \rangle$ of pulsars can be well fitted by a log normal distribution with a mean value of $1.00^{+1.51}_{-0.60}\,\mu\text{G}$. The mean $\langle B_{\parallel} \rangle$ of Galactic magnetars (except PSR J1745–2900 at the Galactic Centre) is $1.70\,\mu\text{G}$, consistent with the distribution of pulsars.

The $\langle B_{\parallel} \rangle$ distribution of FRB sources is investigated and fitted with a lognormal function. The mean value of $\langle B_{\parallel} \rangle$ derived by the two methods are $1.77^{+9.01}_{-1.48}\,\mu\text{G}$ (NE2001) and $1.74^{+14.82}_{-1.55}\,\mu\text{G}$ (YMW16). The $\langle B_{\parallel} \rangle$ of FRBs is also consistent with that of Galactic magnetars. FRB 121102 has an extraordinary excess from the FRB $\langle B_{\parallel} \rangle$ distribution.

The possible origin of the strong Faraday screen of FRB

Table 1. DM (subtracted by NE2001) and RM of FRB and magnetar sample

$Source^a$	${\rm DM_{excess}^b}$ $({\rm pccm^{-3}})$	z^c	${ m DM_{HG,sr}^d}$ $({ m pccm^{-3}})$	$ m RM_{obs}$ $ m (radm^{-2})$	$ m RM_{HG,sr}$ $ m (radm^{-2})$	$\langle B_{\parallel} \rangle \ (\mu { m G})$
FRB 121102 FRB 180916.J0158+65 FRB 180924 FRB 181112 FRB 190102	374 119 290.92 457.27 276.3	0.193 0.034 0.321 0.476 0.291	140 ± 85 73.8 ± 15 15.8 42.9 28.3	$(0.9 - 1.0) \times 10^{5}$ -114 ± 0.6 14 ± 1 10.9 ± 0.9 110	$(0.9 - 1.0) \times 10^{5}$ 200.6 ± 17.7 7.1 ± 15.4 -22.5 ± 5.8 -17 ± 12	$\begin{array}{c} 989.4 - 1084.1 \\ 0.5^{+0.3}_{-0.3} \\ 0.7^{+1.7}_{-0.7} \\ 1.0^{+0.4}_{-0.4} \\ 1.0^{+0.8}_{-0.8} \end{array}$
FRB 110523 FRB 150215 FRB 150418 FRB 150807 FRB 160102 FRB 171209 FRB 180301 FRB 180309 FRB 180311 FRB 180714 FRB 190303.J1353+48 FRB 190604.J1435+53 FRB 190608 FRB 190611 FRB 190711 FRB 191108	549.78 648.4 557.7 199.6 2553.1 1414.4 342 188.73 1495.7 1180.92 163.4 490.65 271. 5 233.57 506.7 506.1	$\begin{array}{c} 0.56 \pm 0.17 \\ 0.68 \pm 0.18 \\ 0.57 \pm 0.17 \\ 0.15 \pm 0.02 \\ 3.05 \pm 0.41 \\ 1.56 \pm 0.41 \\ 0.33 \pm 0.11 \\ 0.14 \pm 0.02 \\ 1.66 \pm 0.41 \\ 1.28 \pm 0.25 \\ 0.11 \pm 0.02 \\ 0.50 \pm 0.15 \\ 0.24 \pm 0.10 \\ 0.19 \pm 0.09 \\ 0.52 \pm 0.16 \\ 0.51 \pm 0.16 \\ \end{array}$	$\begin{array}{c} 54.3_{-25.5}^{+31.8} \\ 50.7_{-29.7}^{+29.2} \\ 50.7_{-23.7}^{+29.2} \\ 54.0_{-25.7}^{+31.7} \\ 54.0_{-25.8}^{+31.7} \\ 73.8_{-31.3}^{+32.5} \\ 33.2_{-16.4}^{+12.0} \\ 64.2_{-29.4}^{+35.0} \\ 74.8_{-31.6}^{+35.0} \\ 32.0_{-15.7}^{+21.4} \\ 37.2_{-17.5}^{+21.7} \\ 76.9_{-32.5}^{+33.8} \\ 56.8_{-32.5}^{+26.4} \\ 68.5_{-33.2}^{+36.7} \\ 71.2_{-32.6}^{+33.2} \\ 56.1_{-32.2}^{+32.2} \\ 56.1_{-26.2}^{+32.2} \\ 56.1_{-26.2}^{+32.2} \\ 56.1_{-26.2}^{+32.2} \end{array}$	-186.1 ± 1.4 -3.3 ± 12.2 36 ± 52 12.0 ± 7 -220.6 ± 6.4 121.6 ± 4.2 $520 - 570$ < 150 4.8 ± 7.3 -25.9 ± 5.9 -504.4 ± 0.4 -16 ± 1 353 ± 2 20 ± 4 9 ± 2 474 ± 3	-188.6 ± 19.3 3.0 ± 27.3 -211 ± 59 -1.3 ± 8 -249.3 ± 12.7 115.5 ± 9.2 $504.5 - 546.2$ $142.8 < -17.5 \pm 10.3$ 55.2 ± 21.4 498.5 ± 12 15.7 ± 1.4 370.3 ± 9.6 15.9 ± 12.1 56.05 ± 16 497.7 ± 22.6	$\begin{array}{c} 6.7^{+4.8}_{-2.2} \\ 0.1^{+1.1}_{-0.1} \\ 7.6^{+5.8}_{-3.2} \\ 0.03^{+0.15}_{-0.03} \\ 59.5^{+42.2}_{-18.6} \\ 5.1^{+4.0}_{-2.4} \\ 9.7-13.9 \\ < 2.7^{+1.9} \\ 1.8^{+1.7}_{-1.2} \\ 0.3^{+1.6}_{-0.1} \\ 0.7^{+0.5}_{-0.2} \\ 8.3^{+2.5}_{-2.5} \\ 0.3^{+0.3}_{-0.3} \\ 1.9^{+1.4}_{-1.8} \\ 16.6^{+11.8}_{-1.2} \end{array}$
1E 1547.0–5408 PSR J1622–4950 PSR J1745–2900 XTE J1810–197 Swift J1818.0–1607 SGR 1935+2154/FRB 200428	- - - - -	- - - - -	830 820 1778 178 706 333.7	-1860 ± 4 -1484 ± 1 -66080 ± 24 76 ± 1 1442 ± 0.2 116 ± 7	- - - - -	$\begin{array}{c} 2.8_{-0.2}^{+0.2} \\ 2.2_{-0.2}^{+0.2} \\ 2.2_{-0.2}^{+0.2} \\ 45.9_{-0.1}^{+0.1} \\ 0.5_{-0.01}^{+0.003} \\ 2.5_{-0.0003}^{+0.003} \\ 0.4_{-0.03}^{0.03} \end{array}$

^aFRB 121102, FRB 180301, FRB 180916. J0158+65, FRB 190303. J1353+48 and FRB 190604. J1435+53 are repeaters. $^{\rm b}{\rm DM_{excess}}$ is identified as ${\rm DM_{IGM}}+{\rm DM_{HG,sr}}.$

cFRB 121102, FRB 180916.J0158+65, FRB 180924 and FRB181112 have been localized in their host galaxies. Their redshifts are measured from their host galaxies. For other sources, their redshifts are calculated from Equation (6), with the assumption of $\rm DM_{HG,sr}^{Loc}=85\pm35\,pc\,cm^{-3}$ (Li et al. 2020b). The redshift errors are derived by the $\delta \rm DM_{IGM}$ from the IGM fluctuation (McQuinn 2014). For FRB 160102, FRB 180311 and FRB 171209, we assume $\delta \rm DM_{IGM}=350\,pc\,cm^{-3}$ due to their redshifts are larger than 1.4. dThe uncertainty of $\rm DM_{HG,sr}$ for FRB 121102 is 85 pc cm⁻³ (Tendulkar et al. 2017). FRB 180916.J0158+65 is too close so that we let the $\delta \rm DM_{HG,sr}=15\,pc\,cm^{-3}$. For other localized bursts, the uncertainty is larger than the mean value.

References: Bannister et al. (2019), Caleb et al. (2018), The CHIME/FRB Collaboration et al. (2020), Chatterjee et al. (2017), The CHIME/FRB Collaboration et al. (2019), Connor et al. (2020), Day et al. (2020), Fonseca et al. (2020), Keane et al. (2016), Luo et al. (2020), Macquart et al. (2020), Manchester et al. (2005), Marcote et al. (2017), Marcote et al. (2020), Masui et al. (2015), Michilli et al. (2018), Osłowski et al. (2019), Petroff et al. (2017), Prochaska et al. (2019), Ravi, et al. (2016), Tendulkar et al. (2017)

121102 is discussed in the frameworks of both a supermassive black hole and an MWN. In connection with PSR J1745–2900, the latter possibility is tempting. The magnetar model requires extreme conditions for the source of FRB 121102. In general, magnetars behind all FRBs (both repeating and appreantly non-repeating) remains a plausible possibility.

ACKNOWLEDGEMENTS

We are grateful to Anda Chen, He Gao, Jinlin Han, Kejia Lee, Rui Luo and Jumei Yao for helpful discussion and comments. W.-Y.W. and X.L.C. acknowledge the support of the NSFC Grants 11633004, 11653003, the CAS grants QYZDJ-SSW-SLH017, and CAS XDB 23040100, and MoST Grant 2018YFE0120800, 2016YFE0100300, R.X.X. acknowledges

the support of National Key R&D Program of China (No. 2017YFA0402602), NSFC 11673002 and U1531243, and the Strategic Priority Research Program of CAS (No. XDB23010200).

DATA AVAILABILITY

The data underlying this article are available in the article.

REFERENCES

Arlen, T. C., Vassilev, V. V., Weisgarber, T., et al. 2014, ApJ, 796, 18

Ando, S., & Kusenko, A. 2010, ApJ, 722, L39

Table 2. DM (subtracted by YMW16) and RM of FRB and magnetar sample

Source	${\rm DM_{excess}} \ ({\rm pccm^{-3}})$	z	${ m DM_{HG,sr}} \ ({ m pccm^{-3}})$	$ m RM_{obs}$ $ m (radm^{-2})$	$ m RM_{HG,sr}$ $ m (radm^{-2})$	$\langle B_{\parallel} \rangle \ (\mu \text{G})$
FRB 121102	374	0.193	140 ± 85	$(0.9 - 1.0) \times 10^5$	$(0.9 - 1.0) \times 10^5$	989.4 - 1084.1
FRB 180916.J0158 $+65^a$	19.2	0.034	_	-114 ± 0.6	200.6 ± 17.7	_
FRB 180924	303.77	0.321	28.7	14 ± 1	7.1 ± 15.4	$0.7^{+1.7}_{-0.7}$
FRB 181112	530.24	0.476	115.8	10.9 ± 0.9	-22.5 ± 5.8	$1.0^{+0.4}_{-0.4}$
FRB 190102	290.29	0.291	42.3	110	-17 ± 12	$1.0_{-0.8}^{+0.8}$
FRB 110523	560.3	0.58 ± 0.17	$53.9_{-25.2}^{+31.2}$ $46.5_{-21.7}^{+26.6}$ $60.0_{-27.6}^{+33.0}$	-186.1 ± 1.4	-188.6 ± 19.3	$\begin{array}{c} 6.8^{+4.9}_{-2.2} \\ 0.1^{+1.3}_{-0.1} \\ 6.1^{+4.7}_{-2.5} \end{array}$
FRB 150215	782.82	0.83 ± 0.19	$46.5^{+26.6}_{-21.7}$	-3.3 ± 12.2	3.0 ± 27.3	$0.1^{+1.3}_{-0.1}$
FRB 150418	420.66	0.42 ± 0.13	$60.0^{+33.0}_{-27.6}$	36 ± 52	-211 ± 59	$6.1^{+4.7}_{-2.5}$
FRB 150807	211.01	0.17 ± 0.08	$72.9^{+37.3}_{-32.7}$	12.0 ± 7	-1.3 ± 8	$0.03^{+0.16}_{-0.03}$
FRB 160102	2553.1	3.05 ± 0.41	$21.0^{+12.0}_{-0.8}$	-220.6 ± 6.4	-249.3 ± 12.7	$0.03_{-0.03}^{+0.16}$ $59.5_{-18.6}^{+42.2}$
FRB 171209	1192.4	1.30 ± 0.25	$37.0^{+21.6}_{-17.4}$	121.6 ± 4.2	115.5 ± 9.2	$4.1^{+3.2}_{-1.8}$
FRB 180301	240	0.20 ± 0.10	$70.7^{-17.4}_{-32.1}$	520 - 570	504.5 - 546.2	8.8 - 11.5
FRB 180309	203.42	0.17 ± 0.08	$73.5^{+38.0}_{-33.1}$	< 150	142.8 <	$< 2.8^{+2.0}$
FRB 180311	1508.9	1.67 ± 0.41	$31.8^{+21.2}$	4.8 ± 7.3	-17.5 ± 10.3	$1.8^{+1.7}_{-1.2}$
FRB 180714	1214.92	1.32 ± 0.25	$36.6^{+21.7}_{-17.2}$	-25.9 ± 5.9	55.2 ± 21.4	$0.3^{+1.7}_{-0.2}$
FRB 190303.J1353+48	170.4	0.11 ± 0.02	$76.3^{+33.5}_{-32.3}$	-504.4 ± 0.4	498.5 ± 12	0.1 ± 6.4
FRB 190604.J1435+53	498.65	0.51 ± 0.15	$56.4^{+32.3}_{-26.3}$	-16 ± 1	15.7 ± 1.4	$0.7^{+0.5}_{-0.2}$
FRB 190608	282.08	0.25 ± 0.10	$56.4^{+32.3}_{-26.3}$ $67.8^{+36.2}_{-30.9}$	353 ± 2	370.3 ± 9.6	$8.4^{+6.0}_{-2.6}$
FRB 190611	247.73	0.24 ± 0.10	$70.2^{+37.8}_{-32.1}$	20 ± 4	15.9 ± 12.1	$0.3^{+0.4}_{-0.3}$
FRB 190711	520.49	0.21 ± 0.10	$55.6^{+32.0}_{-26.0}$	9 ± 2	56.05 ± 16	$1.9_{-0.8}^{-0.5}$
FRB 191108	515.1	0.53 ± 0.16	$55.7^{+32.1}_{-26.0}$	474 ± 3	497.7 ± 22.6	$16.8_{-5.0}^{+11.9}$

 $^{\rm a} \rm If~we~assume~DM_{\rm halo} = 30\,pc\,cm^{-3},$ the YMW16 model places FRB 180916. J0158+65 within the Milky Way halo.

Bannister K. W., et al., 2019, arXiv, arXiv:1906.11476

Bochenek, C. D., Ravi, V., Belov, K. V., et al. 2020, arXiv e-prints, arXiv:2005.10828

Caleb, M., Keane, E. F., van Straten, W., et al. 2018, MNRAS, 478, 2046

Caleb, M., Stappers, B. W., Rajwade, K., et al. 2019, MNRAS, $484,\,5500$

Chatterjee, S., Law, C. J., Wharton, R. S., et al. 2017, Nature,

 $541, \, 58$ Cruces, M., Spitler, L. G., Scholz, P., et al. 2020, arXiv:2008.03461

Cruces, M., Spitler, L. G., Scholz, P., et al. 2020, arXiv:2008.03461
The CHIME/FRB Collaboration, :, Andersen, B. C., et al. 2020, arXiv e-prints, arXiv:2005.10324

Cordes J. M., Lazio T. J. W., 2002, preprint (arXiv:e-print) Connor et al. 2020, arXiv:2002.01399

 Dai, Z. G., Zhang, B., Gou, L. J., et al. 2002, ApJ, 580, L7
 Day, C. K., Deller, A. T., Shannon, R. M., et al. 2020, MNRAS, 497, 3335

Deng, W., & Zhang, B. 2014, ApJ, 783, L35

Desvignes, G., Eatough, R. P., Pen, U. L., et al. 2018, ApJ, 852, L12

Dermer, C. D., Cavadini, M., Razzaque, S., et al. 2011, ApJ, 733, L21

Dolag K., Gaensler B. M., Beck A. M., Beck M. C., 2015, MNRAS, 451, 4277

Eatough, R. P., Falcke, H., Karuppusamy, R., et al. 2013, Nature, $501,\,391$

Fonseca, E., Andersen, B. C., Bhardwaj, M., et al. 2020, arXiv e-prints, arXiv:2001.03595

Gillessen, S., Plewa, P. M., Eisenhauer, F., et al. 2017, ApJ, 837, 30

Han, J. L., & Qiao, G. J. 1994, A&A, 288, 759

Han, J. L., Manchester, R. N., Lyne, A. G., et al. 2006, ApJ, 642, 868

Han, J. L., Manchester, R. N., van Straten, W., et al. 2018, ApJS, 234, 11 Hessels, J. W. T., Spitler, L. G., Seymour, A. D., et al. 2019, ApJ, 876, L23

Josephy, A., Chawla, P., Fonseca, E., et al. 2019, ApJ, 882, L18 Kaspi, V. M., & Beloborodov, A. M. 2017, ARA&A, 55, 261

Keane, E. F., Stappers, B. W., Kramer, M., & Lyne, A. G. 2012, MNRAS, 425, L71

Keane, E. F., Johnston, S., Bhandari, S., et al. 2016, Nature, 530, $453\,$

 $\operatorname{Li},\,\operatorname{Y.},\,\operatorname{Zhang},\,\operatorname{B.},\,\operatorname{Nagamine},\,\operatorname{K.},\,\operatorname{et}$ al. 2019, ApJ, 884, L26

Li, C. K., Lin, L., Xiong, S. L., et al. 2020a, arXiv e-prints, arXiv:2005.11071

Li, Z., Gao, H., Wei, J.-J., et al. 2020b, MNRAS, $\label{eq:doi:10.1093/mnrasl/slaa070} \mbox{doi:10.1093/mnrasl/slaa070}$

Lorimer, D. R., Bailes, M., McLaughlin, M. A., Narkevic, D. J., & Crawford, F. 2007, Science, 318, 777

Lower, M. E., Shannon, R. M., Johnston, S., et al. 2020, arXiv e-prints, arXiv:2004.11522

Luo, R., Lee, K., Lorimer, D. R., et al. 2018, MNRAS, 481, 2320Luo, R., et al. 2020, Nature accepted

Macquart, J.-P., Prochaska, J. X., McQuinn, M., et al. 2020, Nature, 581, 391

Manchester, R. N. 1972, ApJ, 172, 43

Manchester, R. N. 1974, ApJ, 188, 637

Manchester, R. N., Hobbs, G. B., Teoh, A., & Hobbs, M. 2005, AJ, 129, 1993

Marcote, B., Paragi, Z., Hessels, J. W. T., et al. 2017, ApJ, 834, L8

Marcote, B., Nimmo, K., Hessels, J. W. T., et al. 2020, Nature, 577, 190

Margalit, B., & Metzger, B. D. 2018, ApJ, 868, L4

Margalit, B., Berger, E., & Metzger, B. D. 2019, ApJ, 886, 110

Masui, K., Lin, H.-H., Sievers, J., et al. 2015, Nature, 528, 523 McQuinn, M. 2014, ApJ, 780, L33

Mereghetti, S., Savchenko, V., Ferrigno, C., et al. 2020, arXiv e-prints, arXiv:2005.06335

- Metzger, B. D., Berger, E., & Margalit, B. 2017, ApJ, 841, 14
- Metzger, B. D., Margalit, B., & Sironi, L. 2019, MNRAS, 485, 4091
- Michilli, D., Seymour, A., Hessels, J. W. T., et al. 2018, Nature, 553, 182
- Nicholl, M., Guillochon, J., & Berger, E. 2017, ApJ, 850, 55
- Noutsos, A., Johnston, S., Kramer, M., et al. 2008, MNRAS, 386, 1881
- Oppermann N., et al., 2015, A&A, 575, A118
- Osłowski, S., Shannon, R. M., Ravi, V., et al. 2019, MNRAS, 488, 868
- Petroff, E., Barr, E. D., Jameson, A., et al. 2016, Publ. Astron. Soc. Australia, 33, e045
- Palaniswamy, D., Li, Y., & Zhang, B. 2018, ApJ, 854, L12
- Petroff, E., Burke-Spolaor, S., Keane, E. F., et al. 2017, MNRAS, 469, 4465
- Petroff, E., Hessels, J. W. T., & Lorimer, D. R. 2019, A&ARv, 27, 4
- Piro, A. L., & Gaensler, B. M. 2018, ApJ, 861, 150
- Planck Collaboration, Aghanim, N., Akrami, Y., et al. 2018, arXiv e-prints, arXiv:1807.06209
- Prochaska, J. X., Macquart, J.-P., McQuinn, M., et al. 2019, Science, 366, 231
- Ravi, V., Shannon, R. M., Bailes, M., et al. 2016, Science, 354, 1249
- Ravi V., et al., 2019, Natur, 572, 352
- Rajwade, K. M., Mickaliger, M. B., Stappers, B. W. 2020, arXiv e-prints, arXiv:2003.03596
- Ridnaia, A., Svinkin, D., Frederiks, D., et al. 2020, arXiv e-prints, arXiv:2005.11178
- Sotomayor-Beltran, C., Sobey, C., Hessels, J. W. T., et al. 2013, A&A, 552, A58
- Tavani, M., Casentini, C., Ursi, A., et al. 2020, arXiv e-prints, arXiv:2005.12164
- Taylor, A. R., Stil, J. M., & Sunstrum, C. 2009, ApJ, 702, 1230
- Tendulkar, S. P., Bassa, C. G., Cordes, J. M., et al. 2017, ApJ, 834, L7
- The CHIME/FRB Collaboration, :, Andersen, B. C., et al. 2019, arXiv e-prints, arXiv:1908.03507
- Thornton, D., Stappers, B., Bailes, M., et al. 2013, Science, 341, 53
- Xu, J., & Han, J. L. 2015, Research in Astronomy and Astrophysics, 15, 1629
- Yang Y.-P., Zhang B., 2017, ApJ, 847, 22
- Yao, J. M., Manchester, R. N., Wang, N. 2017, ApJ, 835, 29
- Zhang, B. 2018a, ApJ, 854, L21
- Zhang, B. 2018b, ApJ, 867, L21
- Zhong, S. Q., Dai, Z. G., Zhang, H. M., et al. 2020, arXiv e-prints, arXiv:2005.11109
- Zhou, P., Zhou, X., Chen, Y., et al. 2020, arXiv:2005.03517