Precise mass measurements for the double neutron star system J1829+2456

H. T. Haniewicz^{1*}, R. D. Ferdman¹, P. C. C. Freire², D. J. Champion², K. A. Bunting³, D. R. Lorimer^{4,5} and M. A. McLaughlin^{4,5}

Accepted 2020 November 3. Received 2020 October 7; in original form 2020 July 14

ABSTRACT

PSR J1829+2456 is a radio pulsar in a relativistic binary system with another neutron star. It has a rotational period of 41 ms and a mildly eccentric (e=0.14) 28-hr orbit. We have continued its observations with the Arecibo radio telescope and have now measured the individual neutron star masses of this system: The pulsar and companion masses are $1.306 \pm 0.007 \, M_{\odot}$ and $1.299 \pm 0.007 \, M_{\odot}$ ($2\sigma - 95\%$ confidence, unless stated otherwise), respectively. We have also measured the proper motion for this system and used it to estimate a space velocity of $49^{+77}_{-30} \, \mathrm{km \, s^{-1}}$ with respect to the local standard of rest. The relatively low values for companion mass, space velocity and orbital eccentricity in this system make it similar to other double neutron star systems in which the second-formed neutron star is thought to have formed in a low-kick, low mass-loss, symmetric supernova.

Key words: stars: binaries: general — stars: pulsars: general — methods: observational

1 INTRODUCTION

The observational study of neutron stars (NSs) in binary systems began with the discovery of the relativistic binary pulsar PSR B1913+16 by Hulse & Taylor (1975), who recognised its value for precise tests of the predictions of general relativity (GR) in the strong-field regime (Taylor & Weisberg 1989), as well as tests of alternative theories of gravity (see e.g., the scalar-tensor theories of Damour & Esposito-Farèse 1992; Damour & Esposito-Farèse 1993, 1996). Notable examples include the aforementioned PSR B1913+16, observations of which have shown agreement with GR predictions of orbital decay rate due to gravitational wave emission (Weisberg & Huang 2016); PSR B1534+12 (Stairs et al. 2002; Fonseca et al. 2014); the double pulsar (PSR J0737-3039A/B), which has given the most stringent test of GR in the strong-field regime (Kramer et al. 2006); PSR J1738+0333, which has introduced stringent constraints on the nature of gravitational radiation and on the aforementioned scalar-tensor theory (Freire et al. 2012); PSR J0337+1715, a pulsar in a triple system that has provided the most constraining limits to date on violation of the universality of free fall and has also provided very stringent limits on scalar-tensor theory and other alternative theories of gravity (Archibald et al. 2018; Voisin et al. 2020); and PSR J1141–6545, whose white dwarf companion is observed to undergo relativistic frame-dragging during its rotation (Krishnan et al. 2020).

Observations of pulsars in binaries also allow us to probe binary

formation and evolution. In particular, studies of double neutron star (DNS) systems can provide insight into the formation of the second-formed NS and ultimately the physics behind the second supernova, of which the DNS is a remnant (e.g., Tauris et al. 2017). The progenitor binary systems of most DNS systems contain stars of mass $\gtrsim 8\,M_\odot$. The more massive star is first to end its main-sequence, the remnant of which is a fast spinning neutron star and a main sequence binary companion.

Amongst the known Galactic DNS population, it is becoming clear that there are two principal post–second supernova evolutionary channels, observationally distinguished by their companion masses, orbital eccentricities and space velocities. Systems with a high eccentricity, high companion mass and high peculiar space velocity (ν^{LSR}) compared to the overall DNS population, such as PSRs B1534+12 and B1913+16 indicate that they are the result of a high mass-loss, asymmetric second–SN from a massive progenitor that led to a large natal kick from the system (e.g. Wex et al. 2000).

In contrast, systems with a low eccentricity (when compared to other DNSs), low companion mass and small $v^{\rm LSR}$, such as PSRs J0737–3039 (Kramer et al. 2006; Ferdman et al. 2013), J1756–2251 (Ferdman et al. 2014), J1913+1102 (Ferdman et al. 2020) and J1946+2052 (Stovall et al. 2018) are theorized to have all undergone a different evolutionary track from the aforementioned binaries after the first supernova. As with most DNS systems, it is thought that the Roche lobe overflow (RLO) of the companion star, as it evolves off the main sequence, results in a common envelope (CE) in which the first-formed NS is embedded. After inspiral of the NS due to dynamical friction and the ultimate ejection of the common

¹Faculty of Science, University of East Anglia, Norwich Research Park, Norwich NR4 7TJ, UK

²Max-Planck-Institut für Radioastronomie, Auf dem Hügel 69, D-53121 Bonn, Germany

³School of Science and Technology, Nottingham Trent University, College Drive, Clifton, Nottingham NG11 8NS, UK

⁴Department of Physics and Astronomy, West Virginia University, P.O. Box 6315, Morgantown, WV 26506, USA

⁵Center for Gravitational Waves and Cosmology, West Virginia University, Chestnut Ridge Research Building, Morgantown, WV 26505, USA

^{*} E-mail: h.haniewicz@uea.ac.uk

envelope, a NS-helium (He) star binary is left behind (Tauris et al. 2017). Depending on the mass of the He-star and the orbital separation, the surface layers of the companion may be tidally stripped following Case BB RLO mass accretion to the NS, causing it to gain angular momentum and spin up to have a rotation period of tens of milliseconds (Tauris et al. 2015). If the He-star is massive enough, it also undergoes a supernova via a rapid electron capture (EC) to an iron or possibly an O–Ne–Mg core (Tauris et al. 2017) or ultrastripped iron core-collapse (FeCCSNe) (Tauris et al. 2013). The time scales for EC and FeCCSNe are much faster than the timescales for non-radial hydrodynamical instabilities to occur (Nomoto 1984; Zha et al. 2019), leading to a low-kick symmetric supernova resulting in a $\lesssim 0.1$ eccentricity increase (Tauris et al. 2017). A system that has undergone this process is expected to have a correspondingly low observed eccentricity and space velocity ($\lesssim 100~{\rm km~s^{-1}}$).

If these scenarios are correct, there should be a correlation between NS mass and inferred SN kick velocity. This seems to be the case (Tauris et al. 2017); however the number of DNSs with good mass and proper motion measurements is still less than half of the known sample of 19 DNSs in the Galactic disk, which results in low-number statistics. It is therefore imperative not only that we discover, but also that we measure masses, proper motions and other parameters for as many DNS systems as possible in order to expand on this relatively small population. This has additional benefits: recently, two DNSs with asymmetric NS masses have been discovered (Martinez et al. 2015; Ferdman et al. 2020). This has not only expanded the range of NS masses observed in DNSs, but showed the existence of asymmetric systems. The latter system is expected to merge within 470 Myr; this suggests that the population of such merging asymmetric DNSs might be substantial, with a fraction of about 10% of the known merging DNS population; however, our knowledge is still limited by the small numbers of the DNS with well-known masses. Establishing more firmly the size of this population will be of particular importance for the interpretation of DNS mergers in LIGO/Virgo/Kagra data.

PSR J1829+2456 is a recycled pulsar with a rotational period of 41 ms, and is a member of a DNS system in a 28-h (1.18-d), mildly eccentric orbit (e = 0.14). It was initially discovered and timed by Champion et al. (2004) from data taken during a 1999 drift-scan survey using the 430-MHz Gregorian dome receiver system at the Arecibo radio telescope. At the time of its discovery, the dispersion measure (DM) was found to be 13.9 pc cm⁻³, which implied a distance of 1.2 ± 0.36 kpc to the pulsar, estimated from the NE2001 Galactic ionized electron distribution model (Cordes & Lazio 2003). However, due to the existence of the Gould Belt, a dense region of gas and young stellar populations along the line of sight to PSR J1829+2456 (Gehrels et al. 2000; Grenier 2000), this distance has likely been overestimated. A more reliable estimated distance may come from using the YMW16 electron distribution model (Yao et al. 2017), which includes several local features such as those due to the Local Bubble, and adds a fourth spiral arm to the model of the Milky Way. YMW16 models the distance of PSR J1829+2456 to be 0.91 ± 0.18 kpc.

Soon after its discovery, the advance of periastron ($\dot{\omega}$) of PSR J1829+2456 was found to be 0.2919 ±0.0016 ° yr⁻¹, leading to a total mass ($M_{\rm tot}$) estimate of 2.59 ±0.02 M_{\odot} (Champion et al. 2005). However, only limiting values of the pulsar and companion mass could be found, with $m_{\rm p} < 1.38\,M_{\odot}$ and 1.22 $M_{\odot} < m_{\rm c} < 1.38\,M_{\odot}$. Although these mass limits alone do not conclusively determine the companion to be a NS (as opposed to a massive white dwarf), the moderate eccentricity of the orbit in tandem with these mass limits, as well as the spin period of tens of milliseconds and a small \dot{P} ,

which give a large characteristic age of 13 Gyr and a small surface magnetic field strength of 1.4×10^9 G (characteristics generally observed post-recycling), implied that the system is likely to be a DNS. Although the recycling of the first-formed pulsars in these systems likely circularized the orbits, as observed for high-mass X-ray binaries, DNS systems are expected to have at least 10^3 times higher eccentricities than NS–WD systems with the same orbital periods due to large, near-instant mass loss that occurs during the supernova that forms the second NS and its associated kick. By contrast, in NS-WD systems where the NS is recycled, the orbit retains the low eccentricity associated with their X-ray binary phase, since no second supernova disrupts the system (see e.g. Antoniadis et al. 2013; Wang et al. 2017).

The new observations for PSR J1829+2456 were predicted to allow us to significantly determine the system component masses as well as better constrain the proper motion. This would allow for tighter constraints on binary evolution models for DNS systems and determine this system's evolutionary track in the context of the wider DNS population.

2 OBSERVATIONS AND TIMING ANALYSIS

Initial observations of PSR J1829+2456 began in May 2003 (MJD 52785) with the Arecibo telescope, using the Penn State Pulsar Machine (PSPM) at a centre frequency of 430 MHz, and the Wideband Arecibo Pulsar Processor (WAPP) centred at 1400 MHz. Several observations were carried out using the Green Bank telescope (GBT) at 350 MHz in August 2006, only 10 pulse time-of-arrival (TOA) measurements could be salvaged due to overly pervasive radio frequency interference (RFI) in that data set. A full description of the data set and its analysis can be found in Champion et al. (2004) and Champion et al. (2005).

The most recent observing campaigns for PSR J1829+2456 have been running since July 2017 (MJD 57950), and this work analyzes data taken until June 2020 (MJD 59014). All these observations were conducted at the Arecibo radio telescope roughly every 4 weeks using the Puerto Rico Ultimate Pulsar Processing Instrument (PUPPI) coherent de-dispersion backend. Two frequency bands were used during these observations with centre frequencies of $\sim 1400\,\mathrm{MHz}$ and $\sim 430\,\mathrm{MHz}$, over bandwidths of 800 MHz and 100 MHz, respectively. In the second year of PUPPI observations, we conducted a dense campaign of four epochs within one week in order to provide better orbital phase sampling.

A standard profile for each band was created in an iterative manner. We began by averaging all the folded data from a particular backend and using the resulting profile's total intensity as the template. RFI excision was conducted on data from the correct frequency band by cross-referencing against this profile. This was done by fitting the current template to four Gaussian curves to obtain a smooth standard profile, allowing for a clear distinction between onpulse and off-pulse regions. Individual profiles were then rejected if their off-pulse RMS was a 95% outlier to the overall off-pulse RMS distribution. After RFI excision, a new profile was constructed in the same way as described above by averaging the newly RFI excised data.

The cleaned data were flux calibrated by comparing against observations of the stably polarised quasar QSO B1442 (J1445+0958)

Data for this continuum source was provided by the NANOGrav collaboration.

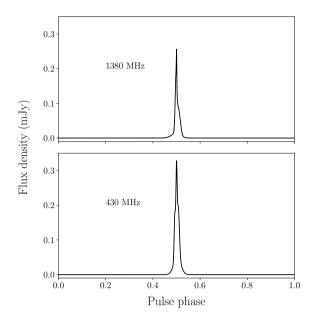


Figure 1. The noise-free templates of PSR J1829+2456, (T_{ν} in the text) constructed from all data taken with the PUPPI coherent dedispersion backend at Arecibo, up to and including MJD 58948. Top: L-band template. Bottom: 430-MHz template. Both templates were fit with four Gaussian functions and the visible peaks are to scale relative to each other.

as a continuum source at the closest available dates to the PSR J1829+2456 observations; the largest time difference between our data and corresponding calibration data sets was nine days. After flux calibration, the fully processed data were once again used to create a standard profile for the band. Following this, an initial set of pulse times of arrival (TOAs) were generated, and a timing solution was fit to these TOAs. This was used to re-fold and phase-realign the PUPPI data.

Using the same RFI excision masks and calibration factors as calculated in the previous step, the phase-aligned profiles were used to create the final standard profiles for each observing band, T_{ν} (where ν is the band centre frequency), by fitting the resulting points to four Gaussians. This final step was done in order to ensure the template accurately reflected the intrinsic pulse shape, resulting in minimised timing residual errors. The final standard profiles for both the 430 MHz and L-band data are shown in Figure 1. All data manipulation was administered using the PSRVoid and PyPulse Python packages².

In all we calculated 1246 new pulse times-of-arrival from the data set by determining a phase offset for each resulting data profile through cross-correlation with the standard profile for each observing band. This phase shift was then converted to a time offset using the rotation period at the epoch corresponding to the individual data profile (Taylor 1992). TOAs were created from time-averaged subintegrations of approximately 9 minutes for the 430 MHz data, corresponding to 10 TOAs per observation, and about 3 minutes for the L-band data. The L-band data were divided into four frequency subbands centred at approximately 1680 MHz, 1480 MHz, 1280 MHz and 1080 MHz. Due to receiver cut-off near the lower L-band fre-

quencies, there is very little visible profile below 1100 MHz and we therefore omit it from the analysis, as well as TOAs with large uncertainties ($\gtrsim 25\,\mu s$). In total, this resulted in 934 L-band and 314 430 MHz TOAs.

The TOAs were then appended to the 153 existing TOAs from older observing campaigns for this pulsar. These were fit within the TEMPO2 pulsar timing software package (Hobbs et al. 2006; Edwards et al. 2006) using the JPL DE435 Solar System emphemeris model (Folkner et al. 2016) and the TT(BIPM19) (Guinot 1988) clock correction in order to convert the observatory time-stamp assigned to each profile to the GPS time standard. These were ultimately, to the Solar System barycentre (SSB) which is, to good approximation, an inertial reference frame. Where TT(BIPM19) could not be used (i.e. for the final three days of data), a correction was made in accordance with BIPM guidelines³. TEMPO2 fits all TOAs to an existing model ephemeris via a weighted least-squares fit, and outputs a set of timing residuals, which are the differences between the observed TOAs and those predicted from the current model. In all, 1399 TOAs were fit, spanning 17.1 years in total, at frequencies centred around 350 MHz, 430 MHz and the three remaining L-band subbands mentioned above.

Residual errors were calculated from the uncertainty in the phase shift calculated in the cross-correlation process. A breakdown of each observation campaign is shown in Table 1. Due to the gap in time between the PSPM/WAPP and the PUPPI data sets, it is not expected that the latter is fully phase connected with the former. To account for this, along with any other backend-specific systematics, phase offsets were fit between each set of TOAs obtained from each different backend.

2.1 Binary models

The binary motion can be described, to first approximation, by five Keplerian orbital elements: orbital period (P_b) ; projection of the semi-major axis onto the line of sight $(x \equiv a \sin i)$, where a is the semi-major axis of the pulsar's orbit and i is the orbital inclination; orbital eccentricity (e); longitude of periastron (ω) ; and epoch of periastron passage (T_0) . We also fit for any significant relativistic perturbations to the Keplerian motion. Two binary-timing models were used, both based on the Damour-Deruelle (DD) timing model (Damour & Deruelle 1986). The first of these is the DDGR model, which considers general relativity to be the correct theory of gravity, and where we fit only for the Keplerian parameters, the total mass and the companion mass to describe the timing of the pulsar.

The second is the DDH model (Freire & Wex 2010). Like the DD model, this parameterises the relativistic perturbations in the timing using the so-called "post-Keplerian" (PK) parameters. This is done in a theory-independent way, so that the description of the motion can be interpreted by a wide class of theories of gravity (Damour & Taylor 1992). The DDH model reparameterises the traditional Shapiro delay "range" (r) and "shape" (s) parameters (describing the pulse arrival delay due to the gravitational field of the companion star when the pulsar is at superior conjunction) in terms of the so-called orthometric parameters h_3 (the orthometric amplitude) and ς (the orthometric ratio). The advantage of the DDH model is that the covariances between its Shapiro delay parameters is generally much lower than between r and s in the DD model for larger orbital inclinations.

Under specific theories of gravity, the PK parameters are related

² [ascl:2007.007], [ascl:1706.011]

³ ftp://ftp2.bipm.org/pub/tai/ttbipm/TTBIPM.2019

Table 1. Summary of time-of-arrival data for PSR J1829+2456.

Telescope	Instrument	Centre Frequency (MHz)	Bandwidth (MHz)	Span (MJD)	#TOAs	Weighted $\chi^{2\dagger}$	Weighted RMS [†] (μs)
Arecibo	PSPM	434.0	7.68	52785 - 53905	117	1.1873	17.0062
	PSPM	331.0	7.68	53027 - 53476	2	1.7937	19.9603
	WAPP	1378.6	100	54588 - 54835	11	2.0001	5.7050
	WAPP	319.6	100	54647 - 54835	11	0.9655	9.6925
	PUPPI	1384.4	800	57950 - 58948	934	1.1726	3.4843
	PUPPI	427.2	100	57950 - 59014	314	0.9938	10.7057
GBT	GASP	350.0	16	52972 - 52973	10	0.5231	32.5539
Overall		676.5	_	52785 - 59014	1399	1.1584	3.9640

 $^{^{\}dagger}\text{From the DDGR binary fit.}$

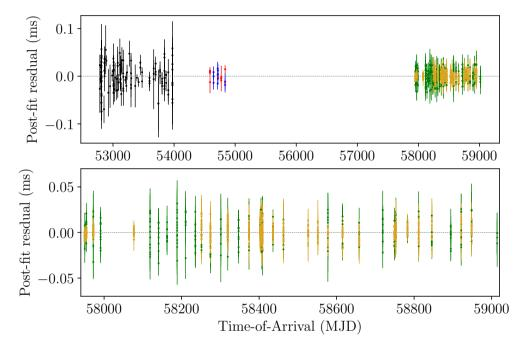


Figure 2. Post-fit residuals in milliseconds, as a function of TOA in MJD, for PSR J1829+2456 determined by the DDGR timing model. Top: all available Times-of-Arrival. Bottom: the new observations in green (430 MHz) and gold (1400 MHz).

to the masses and orbital inclination; in the case of GR, we have (Damour & Deruelle 1985, 1986; Freire & Wex 2010):

$$\dot{\omega} = 3T_{\odot}^{2/3} \left(\frac{P_{\rm b}}{2\pi}\right)^{-5/3} \frac{(m_{\rm p} + m_{\rm c})^{2/3}}{1 - e^2} \tag{1}$$

$$\gamma = T_{\odot}^{2/3} \left(\frac{P_{\rm b}}{2\pi}\right)^{1/3} e^{\frac{m_{\rm c}(m_{\rm p} + 2m_{\rm c})}{(m_{\rm p} + m_{\rm c})^{4/3}}} \tag{2}$$

$$\dot{P}_{b} = -\frac{192\pi}{5} T_{\odot}^{5/3} \left(\frac{P_{b}}{2\pi}\right)^{-5/3} \frac{m_{p} m_{c} \left(1 + \frac{73}{24} e^{2} + \frac{37}{96} e^{4}\right)}{(m_{p} + m_{c})^{1/3} \left(1 - e^{2}\right)^{7/2}}$$
(3)

$$\varsigma = \frac{\sin i}{1 + \sqrt{1 - \sin i^2}}\tag{4}$$

$$h_3 = T_{\odot} m_{\rm c} \varsigma^3 \tag{5}$$

where $\dot{\omega}$ is periastron advance, γ is the Einstein delay parameter, $\dot{P}_{\rm b}$ is the orbital decay, h_3 and ς are the orthometric Shapiro parameters, and $T_{\odot} \equiv GM_{\odot}/c^3 = 4.9254909476412675 \ \mu {\rm s}$. Therefore, two PK

parameter measurements will allow us to solve for each component mass, and each additional PK parameter measurement provides a unique check for consistency, and therefore, a test of GR.

Figure 2 shows the timing residuals from the DDGR model fit and Table 2 gives the resulting post-fit timing parameters from TEMPO2 using both the DDH and DDGR models.

3 RESULTS AND DISCUSSION

Newly measured properties of PSR J1829+2456 have shown the system to be similar to several other DNS systems for which component masses have been measured. Given the evolutionary relationship between the masses and the parameters discussed, it is believed that these systems underwent similar evolutionary processes (Tauris et al. 2017). Table 3 compares the known recycled DNS systems for which mass measurements have been made or bounded.

Table 2. Timing solution for PSR J1829+2456.

	data-set			
Data span (yr)	17	7.1		
Date range (MJD)	52785.3 - 59015.3			
Number of TOAs	1399			
Solar System ephemeris	DE435			
Clock correction procedure	TT(BIPM19)			
Reference timing epoch (MJD)	558	99.8		
Binary model	DDH	DDGR		
RMS timing residual (µs)	3.967	3.964		
	quantities			
Right ascension, α _{J2000}	18h29m34s66838(6)			
Declination, δ_{J2000}	24°56′.18″.2007(12)			
Rotation frequency, ν (s ⁻¹)	24.384401411044(6)	24.384401411040(6		
First derivative of rotation frequency, \dot{v} (s ⁻²)	$-2.9403(13) \times 10^{-17}$	$-2.9395(14) \times 10^{-1}$		
Dispersion measure, DM (cm ⁻³ pc)	13.706(2)	$-2.9393(14) \times 10$ $13.707(2)$		
DM (cm ⁻³ pc yr ⁻¹)	-0.0019(4)	-0.0022(4)		
DM (cm ⁻³ pc yr ⁻²)	0.00023(4)	0.00024(4)		
DM (cm ⁻³ pc yr ⁻³)	$-7.0(1.6) \times 10^{-6}$	$-7.1(1.6) \times 10^{-6}$		
Proper motion in right ascension, μ_{α} (mas yr ⁻¹)	-5.51(5)	-5.51(6)		
Proper motion in declination, μ_{δ} (mas yr ⁻¹)	-7.75(7)	` '		
Binary period, P_b (d)	1.176027952868(11)	-7.82(8) 1.17602795281(15)		
Orbital eccentricity, e	0.13914374(13)			
Projected semi-major axis of orbit, x (lt-s)	7.236845(2)	0.13914387(11)		
\dot{x} (lt-s s ⁻¹)		7.236844(5)		
Longitude of periastron, ω (°)	$-2.3(5) \times 10^{-14}$ 229.9353(2)			
Epoch of periastron, T_0 (MJD)	52848.5797762(7)			
Advance of periastron, $\dot{\omega}$ (° yr ⁻¹)		97702(7)		
	$0.293189(14) -2.9(1.2) \times 10^{-14}$	_		
Orbital period decay, \dot{P}_b	$-2.9(1.2) \times 10$	2 2 (1 1) 1 10=14		
Non–GR contribution to orbital decay, $\dot{P}_{\rm b}^{\rm X}$	0.770(2)	$-2.3(1.1) \times 10^{-14}$		
Ratio of Shapiro harmonics, ς	0.778(2)	1.200(4)		
Companion mass, m_c (M_{\odot})	_	1.299(4)		
Total system mass, M_{tot} (M_{\odot})		2.60551(19)		
	quantities	41 000022501105/1		
Rotation period, P, (ms)	41.009823581203(11)	41.009823581195(1		
First derivative of rotation period, \dot{P}	$4.945(2) \times 10^{-20}$	$4.944(2) \times 10^{-20}$		
Intrinsic spin-down rate, $\dot{P}_{\rm int}$	$4.36(9) \times 10^{-20}$	$4.35(9) \times 10^{-20}$		
Galactic longitude, ℓ	53°,3426(11)			
Galactic latitude, b	15.6119(12)			
NE2001 DM-derived distance (kpc)	1.20(36)			
YMW16 DM-derived distance (kpc)	0.91(18)			
Height above Galactic plane, z (kpc)		4(5)		
Total proper motion, μ_{tot} (mas yr ⁻¹)	9.52(7)	9.56(7)		
Transverse velocity, v_{trans} (km s ⁻¹)	43	-34 -34		
Total peculiar velocity, v_{tot} (km s ⁻¹)	49	-3 4 -30		
Characteristic age, τ_c (Gyr)	1	3		
Surface magnetic field strength, B_s (10 ⁹ G)		44		
Mass function, $f(M_{\odot})$	0.2942356(3)	0.2942355(5)		
Einstein delay, γ (s)	-	0.00143977		
Inclination of orbit, i (°)	-	75.8(7)*		
Orthometric amplitude of Shapiro delay, h_3 (μ s)	-	3.02		
Pulsar mass, $m_{\rm p}$ (M_{\odot})		$1.306(4)^{\dagger}$		

PK parameters $\dot{\omega}$, $\dot{P}_{\rm b}$ and ς were measured using the orthometric parameterised Shapiro delay Damour-Deruelle (DDH) timing model (Freire & Wex 2010) in TEMPO2 whereas the quoted masses, γ and the inclination angle were measured and derived assuming GR as the correct theory of gravity (DDGR) (Damour & Deruelle 1986). Figures in parentheses represent the nominal 1σ (68%) uncertainties in the least-significant digits quoted. Time offsets between telescopes and different instruments were also fit for using Arecibo's PSPM backend at 430 MHz as a reference, however they are not astrophysical, so they are not shown here. Using any other backend as the basis for our jumps gave consistent results.

^{*}Calculated using the binary mass function and the component masses in the relation $f = (m_c \sin i)^3/M_{tot}^2$. The reported uncertainty is a result of error propagation on the masses and mass function.

[†]Derived from $M_{\text{tot}} - m_{\text{c}}$.

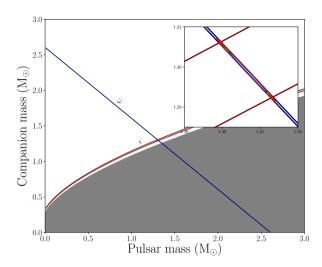


Figure 3. Main window: Mass-mass diagram for PSR J1829+2456 showing the GR-derived mass constraints from the PK measurements determined by DDH, as reported by TEMPO2. The dark blue region is ω and the maroon region is ς . The grey shaded region represents $\sin i > 1$. Inset: The green contoured region represents the 95% confidence region for the pulsar and and companion masses based on the DDGR model, which assumes general relativity for the timing fit.

3.1 Component masses

From the DDGR model, we measure a total system mass of $2.60551(38)~M_{\odot}$, which is fully consistent with the latest value from Champion et al. (2005). The component masses are $1.306 \pm 0.007~M_{\odot}$ for the pulsar and $1.299 \pm 0.007~M_{\odot}$ for the companion; unexceptional among the DNS population (where precise mass measurements are known). In order to verify these uncertainties, we used a Bayesian method, a contour grid was sampled over pulsar and companion mass with confidence levels being obtained by calculating the likelihood based on the χ^2 of the fit at each grid point (Figure 3 inset).

The individual constraints as found with DDGR require the presence of a detectable Shapiro delay in addition to the rate of advance of periastron, otherwise the masses would be unbounded in GR. This is because our current estimate of γ is not sufficiently accurate. It has been shown that, for sufficiently wide orbits, the derivative of the projected semi-major axis can be highly covariant with γ , which itself is covariant with the current value for x as well as the proper motion (Ridolfi et al. 2019, equations 25 and 43 respectively). We have calculated the absolute maximum contribution to \dot{x} due to proper motion to be 2.6×10^{-15} lt-s s⁻¹. However, this estimate is one order of magnitude smaller than the value for \dot{x} as given by the DDGR fit, which itself is 4σ significant. The contribution to \dot{x} due to the Lense-Thirring effect (Krishnan et al. 2020) was also found to be insignificant when compared with the uncertainty in \dot{x} . Because of this unexplained value of \dot{x} , we cannot reliably measure γ . Given the masses determined by the DDGR model, this is predicted by GR to have a value of 1.44 ms (Equation 2).

Since we believe that a Shapiro delay signal must be present, we used the DDH model to measure it. In doing so, we held fixed γ as well as h_3 at their GR-derived values (equations 4 and 5), with all other model parameters allowed to vary, including $\dot{\omega}$ and ς . The general relativistic mass constraints introduced by the resulting values of the latter PK parameters can be compared with the DDGR-derived mass

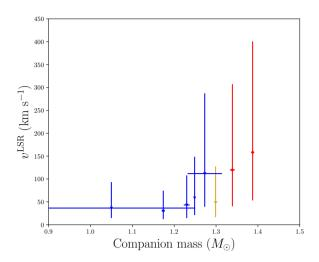


Figure 4. The YMW16-derived space velocities, taken with respect to the Local Standard of Rest (LSR), with respect to the mass of the second-formed (companion) NS, of all DNSs with known masses and component proper motions. The gold star point represents PSR J1829+2456. DNSs thought to have followed a similar evolution to PSR J1829+2456 are represented by blue triangles. Errors in $v^{\rm LSR}$ and $m_{\rm c}$ are the 2σ confidence level values.

contours; this is shown in Figure 3. The good agreement with the DDGR contours demonstrates that these are the two effects that allow us to measure the component masses for PSR J1829+2456.

3.2 Space velocities

As a result of the newly analysed campaign, the component proper motions for PSR J1829+2456 have been precisely determined. In order to compare this with other DNS systems, the three-dimensional space velocities for all binary systems containing pulsars with known individual proper motions were calculated. This involves a two-prior Monte Carlo approach to estimate both the distance (d, using YMW16 estimates) and the transverse velocity ($v_{\rm trans}$), each sampled from a Gaussian distribution with the 1 σ width equal to their uncertainties. The error on $v_{\rm trans}$ was propagated through the error on d and the uncertainty in the proper motion. Since the radial velocity ($v_{\rm r}$) is not possible to determine using pulsar timing, we have randomly sampled $v_{\rm r}$ from a distribution which is uniform in $\cos i$, and calculated the total space velocity as follows (Tauris et al. 2017):

$$v_{\text{tot}}(d,i) = \sqrt{v_{\text{r}}^2 + v_{\text{trans}}^2} \tag{6}$$

$$=\sqrt{\nu_{\text{trans}}^2(\cot^2 i + 1)} \tag{7}$$

$$= 4.74 d \sqrt{\cot^2 i + 1} \sqrt{\mu_{\delta}^2 + \mu_{\alpha}^2 \cos^2 \delta}$$
 (8)

where the declination δ is measured in radians. This was iterated 10000 times over the sampling parameters d and i and the result was converted to the Local Standard of Rest from SSB using the method given by McMillan (2017). We arrive at a value for the velocity of PSR J1829+2456 of 49^{+77}_{-30} km s⁻¹, assuming YMW16. We have also performed this calculation for all DNSs with measured proper motions; these are reported in Table 3. Although population sizes are relatively small, calculations suggest two different velocity environments with an overall upward trend with companion mass among

DNSs. The two red points in Figure 4 represent PSRs B1534+12 and B1913+16. These pulsar binaries are thought to have formed in an asymmetric SN given their estimated kick velocities (Tauris et al. 2017). This hints at a distinct population divide to several other DNS systems such as J1756–2251 and J0737–3039 (both in blue). At its estimated median LSR velocity, PSR J1829+2456 appears to be in the latter group, following the currently observed upward trend with respect to m_c . The uncertainties in its velocity are still somewhat too large to draw definitive conclusions.

We now calculate the kinematic contributions for \dot{P} . These are given by the second derivative of the line-of-sight distance from the pulsar to the Earth, or the first derivative of the Doppler factor. Using calculations in Stovall et al. (2019), we obtain three main contributions: 8.28×10^{-21} for the Shklovskii effect (Shklovskii 1970), -1.23×10^{-21} for the difference in rotational accelerations between the Solar System and the pulsar, projected along the direction between the two, and -1.09×10^{-21} for the difference in vertical accelerations between the Solar System and the pulsar, projected along this same direction. The total correction to the spin period is then 5.97×10^{-21} . Subtracting this from \dot{P} , we find an intrinsic \dot{P} of $4.35 \pm 0.09 \times 10^{-20}$, and values for the pulsar characteristics as described in Table 2.

The equivalent kinematic contributions to \dot{P}_b are 2.0×10^{-14} (Shklovskii), -3.0×10^{-15} (rotation acceleration) and -2.6×10^{-15} (vertical acceleration difference). The total predicted kinematic contribution to \dot{P}_b is then $+1.5 \pm 0.2 \times 10^{-14}$. If we fit for \dot{P}_b in DDH, we obtain $-2.9 \pm 1.1 \times 10^{-14}$ (1 σ). With the DDGR model, we can fit for a contribution to \dot{P}_b that is in addition to the GR prediction for the masses of the system (this parameter is known as XPBDOT in TEMPO2). Fitting for this, we find the non-GR contribution of \dot{P}_b^X to be $-2.3 \pm 1.1 \times 10^{-14}$ (1 σ). The difference between the prediction and observation is therefore $-3.8 \pm 1.1 \times 10^{-14}$, which is more than 3σ significant. As for the anomalous value of \dot{x} , this could be caused by systematics in our data, but if the effect is real, there may be some nearby mass accelerating the system. Continued timing will be necessary in order to verify this.

3.3 Binary evolution

Under the assumption that the total space velocity for PSR J1829+2456 is not entirely in the radial direction, so that our Monte Carlo approximation for v_{trans} holds, the relatively low magnitude of the total proper motion (μ_{tot}) when compared with other DNS systems supports a formation scenario for the companion NS that involves a low-kick supernova, which would be expected from a symmetric event (Hills 1983; Tauris et al. 2015). This is further supported by its observed low eccentricity when compared with other Galactic DNSs (see e.g. Tauris et al. 2017). The second SN could have been through either a rapid electron capture (EC) onto an O-Ne-Mg core or an ultra-stripped iron core-collapse (FeCC) scenario (Tauris et al. 2013). Most of these systems have companion masses that are not consistent with the narrow mass range predicted for formation in a ECSN. Since FeCCSNe have been shown to produce NS masses of $\sim 1.1 - 1.8 \, M_{\odot}$ (Tauris et al. 2015), they are, according to current knowledge, the most likely formation channel for these low-kick systems. This evolutionary pathway is believed to be similar to the systems containing PSRs J0453+1559, J0737-3039, J1756-2251 and J1946+2052 based on these arguments.

The eccentricity of the orbit is inconsistent with the asymmetric SN pathway described in some models which relate eccentricity to the orbital separation for symmetric and asymmetric SN (e.g. Fryer & Kalogera 1997; Willems & Kalogera 2004; Tauris et al. 2017).

4 CONCLUSIONS

We have presented an updated timing solution for the PSR J1829+2456 DNS system. We have made precise measurements of both the pulsar and companion mass, finding them to be of similar mass, and have precisely determined the proper motion of the system. This implies a low transverse peculiar velocity. The eccentricity, velocity, and system masses, all found through timing, are similar to the evolutionary models of PSRs J0453+1559, J0737-3039, J1756-2251 and J1946+2052, in which the second-formed NS was very likely formed in a symmetric, low-kick supernova following a short-duration mass accretion process.

Given the small number of well measured NS masses and proper motions in DNS systems, the current measurements are important additions to our knowledge of the characteristics of the population. It is becoming increasingly apparent that a significant majority of the DNSs population in our Galaxy (6 out of 9 systems with $\nu^{\rm LSR}$ estimates; see Table 3) has formed in similar small-kick events, with only two systems (PSRs B1913+16, B1534+12 and J1518+4904) having strong associated kicks.

ACKNOWLEDGEMENTS

The authors wish to thank T. Tauris for many helpful discussions on binary evolution. RDF and KAB wish to acknowledge funding from the Royal Astronomical Society Undergraduate Summer Bursary scheme. DRL and MAM acknowledge support from the NSF awards AAG-1616042, OIA-1458952 and PHY-1430284.

DATA AVAILABILITY

All data available from the author upon request.

Table 3. Parameters for various DNS systems in which the pulsar is the recycled NS. This list does not include systems in globular clusters, which were likely formed via exchange encounters.

DCD*	P	P_{b}	e	Companion	μ_{tot}	1.0 ×	v ^{LSR}
PSR*	(ms)	(days)		$\mathrm{mass}\left(M_{\odot}\right)$	(mas yr^{-1})	$d (\mathrm{kpc})^{\times}$	$(\mathrm{kms^{-1}})^{\dagger}$
J0453+1559 ¹	45.8	4.072	0.113	1.174(4)	7.997	0.52	29+44
J0509+3801 ²	76.5	0.380	0.586	1.46(8)	-	7.08	-
$J0737 - 3039A^3$	22.7	0.102	0.088	1.2489(7)	3.885	1.17	55^{+86}_{-36}
J1411+2551 ⁴	62.4	2.615	0.169	> 0.92	~ 12	1.13	85^{+120}_{-51}
J1518+4904 ⁵	40.9	8.634	0.249	$1.05^{+1.21}_{-0.11}$	8.512	0.96	36^{+55}_{-22}
B1534+12 ⁶	37.9	0.421	0.274	1.3455(2)	25.34	0.93	120^{+184}_{-78}
$J1753-2240^7$	95.1	13.638	0.304	-	-	6.93	-
J1756-22518	28.5	0.320	0.181	1.230(7)	5.928	0.95	42^{+63}_{-25}
J1757-1854 ⁹	21.5	0.183	0.606	1.3946(9)	-	19.6	-
J1811-1736 ¹⁰	104.2	18.779	0.828	> 0.93	-	10.16	-
J1829+2456	41.1	1.176	0.139	1.306(7)	9.560	0.91	49^{+77}_{-30}
J1913+1102 ¹¹	27.3	0.206	0.090	1.27(3)	9.286	7.14	112^{+175}_{-73}
B1913+16 ¹²	59.0	0.323	0.617	1.389(1)	1.404	5.25	157^{+242}_{-100}
J1930-1852 ¹³	185.5	45.060	0.399	> 1.30	-	2.48	-
J1946+2052 ¹⁴	16.9	0.078	0.064	> 1.18	-	3.51	_

^{*}References: (1) Martinez et al. (2015), (2) Lynch et al. (2018), (3) Kramer et al. (2006), (4) Martinez et al. (2017), (5) Janssen et al. (2008), (6) Fonseca et al. (2014), (7) Keith et al. (2009), (8) Ferdman et al. (2014), (9) Cameron et al. (2018), (10) Corongiu et al. (2007), (11) Ferdman et al. (2020), (12) Weisberg & Taylor (2005), (13) Swiggum et al. (2015), (14) Stovall et al. (2018).

REFERENCES

Antoniadis J., et al., 2013, Science, 340, 448

Archibald A. M., et al., 2018, Nature, 559, 73

Arzoumanian Z., et al., 2018, The Astrophysical Journal Supplement Series, 235, 37

Cameron A. D., et al., 2018, MNRAS, 475, L57

Champion D. J., Lorimer D. R., McLaughlin M. A., Cordes J. M., Arzoumanian Z., Weisberg J. M., Taylor J. H., 2004, Monthly Notices of the Royal Astronomical Society, 350, 61

Champion D. J., Lorimer D. R., McLaughlin M. A., Xilouris K. M., Arzoumanian Z., Freire P. C. C., Lommen A. N., et al., 2005, Monthly Notices of the Royal Astronomical Society, 363, 929

Cordes J. M., Lazio T. J. W., 2003 (arXiv:astro-ph/0301598)

Corongiu A., Kramer M., Stappers B. W., Lyne A. G., Jessner A., Possenti A., D'Amico N., Löhmer O., 2007, Astronomy and Astrophysics, 462, 703

Damour T., Deruelle N., 1985, Ann. Inst. Henri Poincaré Phys. Théor, 43, 107

Damour T., Deruelle N., 1986, Ann. Inst. Henri Poincaré Phys. Théor, 44, 263

Damour T., Taylor J. H., 1992, PhRvD, 45, 1840

Damour T., Esposito-Farèse G., 1992, Classical and Quantum Gravity, 9, 2093

Damour T., Esposito-Farèse G., 1993, Phys. Rev. Lett., 70, 2220

Damour T., Esposito-Farèse G., 1996, Physical Review D, 54, 1474-1491

Damour T., Taylor J. H., 1992, Phys. Rev. D, 45, 1840

Edwards R. T., Hobbs G. B., Manchester R. N., 2006, Monthly Notices of the Royal Astronomical Society, 372, 1549–1574

Ferdman R. D., et al., 2013, The Astrophysical Journal, 767, 85

Ferdman R. D., et al., 2014, Monthly Notices of the Royal Astronomical Society, 443, 2183

Ferdman R. D., et al., 2020, Nature, 583, 211

Folkner W. M., Park R. S., Jacobson R. A., 2016, JPL IOM 392R-16-003

Fonseca E., Stairs I. H., Thorsett S. E., 2014, The Astrophysical Journal, 787, 82

Freire P. C. C., Wex N., 2010, Monthly Notices of the Royal Astronomical Society, 409, 199

Freire P. C. C., Wex N., Esposito-Farèse G., Verbiest J. P. W., Bailes M., Jacoby B. A., Kramer M., et al., 2012, Monthly Notices of the Royal Astronomical Society, 423, 3328

Fryer C., Kalogera V., 1997, The Astrophysical Journal, 489, 244

Gehrels N., Macomb D. J., Bertsch D. L., Thompson D. J., Hartman R. C., 2000, Nature, 404, 363

Grenier I. A., 2000, Astronomy and Astrophysics, 364, L93

Guinot B., 1988, Astronomy and Astrophysics, 192, 370

Hills J. G., 1983, The Astrophysical Journal, 267, 322

Hobbs G. B., Edwards R. T., Manchester R. N., 2006, Monthly Notices of the Royal Astronomical Society, 369, 655–672

Hulse R. A., Taylor J. H., 1975, The Astrophysical Journal, 456, L51

Janssen G. H., Stappers B. W., Kramer M., Nice D. J., Jessner A., Cognard I., Purver M. B., 2008, Astronomy and Astrophysics, 490, 753

Keith M. J., Kramer M., Lyne A. G., Eatough R. P., Stairs I. H., Possenti A., Camilo F., Manchester R. N., 2009, Monthly Notices of the Royal Astronomical Society, 393, 623

Kramer M., et al., 2006, Science, 314, 97

Krishnan V. V., et al., 2020, Science, 367, 577

Lorimer, D. R. and Kramer, M. 2005, Handbook of Pulsar Astronomy. Cambridge University Press

Lynch R. S., et al., 2018, The Astrophysical Journal, 859, 93

Manchester R. N., Hobbs G. B., Teoh A., Hobbs M., 2005, The Astronomical Journal, 129, 1993

Martinez J. G., et al., 2015, The Astrophysical Journal, 812

Martinez J. G., et al., 2017, The Astrophysical Journal, 851, L29

McMillan P. J., 2017, Monthly Notices of the Royal Astronomical Society,

Nomoto K., 1984, The Astrophysical Journal, 277, 791

^{*}Distances used were derived from the YMW16 Galactic free electron distribution model (Yao et al. 2017) with DMs found using the ATNF Pulsar Catalogue (Manchester et al. 2005) except in the case of PSR J1756–2251, where the distance is given by Ferdman et al. (2014)

[†]Median v^{LSR} and 2 σ (95% confidence level) errors were calculated using the Monte-Carlo method described in section 3.2 and rounded to the nearest integer.

- Ridolfi A., Freire P. C. C., Gupta Y., Ransom S. M., 2019, Monthly Notices of the Royal Astronomical Society, 490, 3860
- Shklovskii I. S., 1970, Soviet Astronomy, 13, 562
- Stairs I. H., Thorsett S. E., Taylor J. H., Wolszczan A., 2002, The Astrophysical Journal, 581, 501
- Stovall K., et al., 2018, The Astrophysical Journal Letters, 854, L22
- Stovall K., et al., 2019, The Astrophysical Journal, 870, 74
- Swiggum J. K., et al., 2015, The Astrophysical Journal, 805, 156
- Tauris T. M., Langer N., Moriya T. J., Podsiadlowski P., Yoon S.-C., Blinnikov S. I., 2013, Astrophysical Journal Letters , 778, L23
- Tauris T. M., Langer N., Podsiadlowski P., 2015, Monthly Notices of the Royal Astronomical Society, 451, 2123
- Tauris T. M., et al., 2017, The Astrophysical Journal, 846
- Tauris T. M., Janka H.-T., 2019, The Astrophysical Journal Letters, 886, L20 Taylor J. H., 1992, Philosophical Transactions of the Royal Society of London
- Series A, 341, 117
- Taylor J. H., Weisberg J. M., 1989, The Astrophysical Journal, 345, 434
- Voisin G., Cognard I., Freire P. C. C., Wex N., Guillemot L., Desvignes G., Kramer M., Theureau G., 2020, A&A, 638, A24
- Wang B., Podsiadlowski P., Han Z., 2017, Monthly Notices of the Royal Astronomical Society, 472, 1593
- Weisberg J. M., Huang Y., 2016, The Astrophysical Journal, 829, 55
- Weisberg J. M., Taylor J. H., 2005, in Rasio F. A., Stairs I. H., eds, Astronomical Society of the Pacific Conference Series Vol. 328, Binary Radio Pulsars. p. 25
- Wex N., Kalogera V., Kramer M., 2000, The Astrophysical Journal, 528, 401 Willems B., Kalogera V., 2004, The Astrophysical Journal Letters, 603, L101
- Yao J. M., Manchester R. N., Wang N., 2017, The Astrophysical Journal, 835, 29
- Zha S., Leung S.-C., Suzuki T., Nomoto K., 2019, The Astrophysical Journal, 886, 22

This paper has been typeset from a TEX/LATEX file prepared by the author.