Role of anisotropy to the compensation in the Blume-Capel trilayered ferrimagnet

Muktish Acharyya
Department of Physics, Presidency University
86/1 College street, Calcutta-700073, India
E-mail:muktish.physics@presiuniv.ac.in

Abstract: The trilayered Blume-Capel (S=1) magnet with nearest neighbour intralayer ferromagnetic and nearest neighbour interlayer antiferromagnetic interaction is studied by Monte Carlo simulation. Depending on the relative interaction strength and the value of anisotropy the critical temperature (where all the sublattice magnetisations and consequently the total magnetisation vanishes) and the compensation temperature (where the total magnetisation vanishes for a special combination of nonzero sublattice magnetisations) are estimated. The comprehensive phase diagrams with lines of critical temperatures and compensation temperatures for different parameter values are drawn.

Keywords: Blume-Capel model, Monte Carlo simulation, Critical temperature, Compensation temperature

I. Introduction:

To study the magnetocaloric effects[1], magneto-optical recording [2] and the giant magnetoresistance[3], the ferrimagnetic materials are widely used for experimental and theoretical studies. The thermomagnetic recording [1] device requires the strong temperature dependence of the coercive field. Some ferrimagnetic materials shows compensation (the total magnetisation vanishes for nonzero sublattice magnetisations) at room temperatures where the coercive field is strongly dependent on the temperature. The trilayered ferrimagnetic materials show an interesting phenomenon, called compensation. Below the critical temperature (where each of all sublattice magnetisations as well as the total magnetisation vanishes), for particular combinations of ferromagnetic and antiferromagnetic interaction strengths, the total magnetisation vanishes even for nonzero value of each of sublattice magnetisations. It has been reported that near the compensation, the system shows diverging coercivity, and a good choice for thermomagnetic and magneto-optic recording[4]. Due to this modern technological importance the study of compensation phenomena became quite interesting to the experimental and theoretical researchers. With the practical realisation of the layered magnetic materials, such as bilayer[5], trilayer[6, 7] and multilayer[8, 9, 10, 11], theoretical inversigations are required for better understanding of compensation phenomena.

Since, the exact theoretical treatments are not adequately available in the literature, the approximation methods are applied to study such complex compensation phenomena in the magnetic model systems. The trilayer spin- $\frac{1}{2}$ ferrimagnets are the prototypes to study[12] such effects. The Monte Carlo approach was employed[13] to study the compensation in Ising trilayered magnetic models.

The magnetic anisotropy plays important role to change the critical and compensation temperatures in the magnetic materials. The dependences of critical and compensation temperatures on the crystal field anisotropy was observed [14] in mixed spin $(\frac{5}{2}, \frac{3}{2})$ Ising antiferromagnetic core-shell nanowire. The critical and compensation temperatures were found [15] to depend significantly on the crystal field anisotropy in mixed spin $(\frac{5}{2}, \frac{3}{2})$ Ising ferrimagnetic graphene layer. The single site anisotropy plays crucial role in the thermodynamic behaviours of magnetic spin systems. The spin-1 anisotropic (easy-axis single ion type) Heisenberg ferromagnet is studied[16] by Green function diagrammatic technique which shows the temperature expansion of magnetisation, Dyson's T^4 correction to the first Born approximation, along with a series term led by $T^2e^{-\beta D}$ for the single ion anisotropy D.

The double compensation temperatures are found [17] in a mixed spin $(\frac{7}{2}, 1)$ antiferromagnetic ovalene nanostructured system studied by MC simulation. The Monte Carlo methods were employed to study the Blume-Capel bilayered graphene structure with RKKY interactions. It was observed [18] that the transition temperature increases with decreasing the number of nonmagnetic layers. However, the behaviours of Blume-Capel trilayer is not yet studied by MC method.

Although the Blume-Capel (BC) model[19, 20, 21] was originally introduced to analyse the thermodynamic behaviours of λ -transition in the mixture of He³-He⁴, it is widely used to study the bicritical/tricritical behaviours in various phase transitions. The nature (discontinuous/continuous) of the phase transition and the existence of tricritical point in face centered cubic BC model was studied by high temperature series extrapolation techniques[22] and Monte Carlo simulation[23]. The tricritical behaviour [24, 25] in the BC model was studied by Monte carlo simulation.

The meanfield approximation was employed to study[26] the general spin BC model. The meanfield solution was obtained[27] in BC model (infinite range ferromagnetic interaction) with random crystal field also. The method of effective field theory was used[28] to study the effects of random crystal field in the BC model. The wetting transition in BC model was studied[29] by MC simulation.

The BC model exhibits the competing metastability. It should be mentioned here that dynamic Monte Carlo and numerical transfer matrix method [30] were employed to study the competing metastability in the BC model. The behaviours of the competing metastable states at infinite volume are studied [31] in dynamic BC model. The metastable and unstable states are obtained [32] by cluster variation and path probability method. However, no study was found to consider the compensation in the BC trilayerd magnetic model systems.

What kind of behavious are expected in the Blume-Capel trilayerd ferrimagnet? How does the anisotropy affect the compensation temperature? To address these questions, in this aricle, the equilibrium behaviours of critical and compensation behaviours and the dependence of these two temperatures on the single site magnetic anisotropy (D), are studied by Monte Carlo simulation. This paper is organised as follows: the Blume-Capel (S=1) model, with a brief description of applied Monte Carlo technique, is described in the section II, the numerical results are reported in section III and the paper ends with summary in section IV.

II. Model and simulation:

The energy of such a Blume-Capel (S=1) trilayer is represented by the following Hamiltonian,

$$H = -J_{aa} \sum_{\langle ij \rangle} S_i^z S_j^z - J_{bb} \sum_{\langle ij \rangle} S_i^z S_j^z - J_{ab} \sum_{\langle ij \rangle} S_i^z S_j^z + D \sum_i (S_i^z)^2$$
 (1)

where, S_i^z represents the z-component of the Spin (S=1) at any position (i-th lattice site). The values of S_i^z may be any one of -1,0 and +1. The first term represents the contribution to the energy due to nearest neighbour ferromagnetic $(J_{aa} > 0)$ interactions among the spins in top (A) layer and the same in the bottom (A) layer. The second term represents the contribution to the energy due to the nearest neighbour interactions among the spins in the middle (B) layer. $J_{bb} > 0$ is the ferromagnetic nearest neighbour interaction between the spins in the middle (B) layer. The contribution to the energy due to nearest neighbour inter-layer (A-B) antiferromagnetic $(J_{ab} < 0)$ interaction is represented by the third term. The summations in all these three terms are considered only over distinct pairs to avoid any overcounting. Finally, the fourth term is the contribution to the energy due to the single site magnetic anisotropy, where D is the strength of anisotropy. The periodic boundary conditions are applied in both directions of each layer and such a trilayered system is kept in open boundary condition. This completes the description of the model.

In the simulation, a trilayered system of L=100 is considered. The equilibrium configuration at any particular temperature (T) was achieved just by cooling the system slowly (with small change in temperature ΔT) from a high temperature disordered state of random spin configurations. The high temperature random initial spin configuration was generated in such a way that the system contains almost equal numbers of $S_i^z=+1,0$ and -1, dis-

tributed randomly. In such a configuration, all the sublattice magnetisations (for each of the three layers) and consequently the total magnetisation of the whole system vanishes. Now a high value of the temperature is considered. The spin (S_i^z) at any site (i-th site) of the system has been updated randomly using Monte Carlo method with the Metropolis formula[33]

$$P(S_i^z(initial) \to S_i^z(final)) = \min[1, \exp(-\frac{\Delta E}{kT})]$$
 (2)

where k is the Boltzmann constant. In such way, $3L^2$ numbers of such random updates of the spins are done and considered as the unit of time (MCSS, Monte Carlo Step per Spin) in the simulation. In the present simulational study, 12×10^5 MCSS are considered, where the initial (transient) 6×10^5 MCCS were discarded and the quantities are calculated by averaging over next 6×10^5 MCSS. Some results are checked with smaller length of simulation and no significant changes were observed. In that spirit, it was assumed that the system has reached the equilibrium configuration of that given temperature (T). Now a lower temperature (with $\Delta T=0.05$) is considered and the peresent spin configuration was used as the initial starting configuration for that lower temperature $(T-\Delta T)$. In this way, the macroscopic quantities are calculated for different temperatures. Assuming the ergodicity, the time average serves the purpose of evaluating the ensemble average. The following quantities are calculated: The sublattice magnetisations $m_{top} = \langle \frac{1}{l_1^2} \sum_i S_i^z \rangle$; $i \forall \text{top}(A)$ layer, $m_{mid} = \langle \frac{1}{L^2} \sum_j S_j^z \rangle$; $j \forall \text{middle}(B)$ layer and $m_{bot} = \langle \frac{1}{l_1^2} \sum_i S_i^z \rangle$; $i \forall \text{top}(A)$ layer the total magnetisation $m_{tot} = (m_{top} + m_{mid} + m_{bot})/3, m_{tot} = 3m_{tot}'$ and the susceptibility $C = L^2 \frac{J_{bb}}{kT} < (m_{mid} - \frac{1}{L^2} \sum_j S_j^z)^2 >$; $j \forall \text{middle}(B)$ layer, where in all cases $< \dots > \text{stands}$ for the time average over 6×10^5 MCSS. The temperature is measured in the unit of $\frac{J_{bb}}{k}$.

III. Results:

The sublattice magnetisations of all three layers, the total magnetisation and the susceptibility are studied as functions of temperature. The values of $J_{bb} = 1.0$ and $J_{ab} = -0.5$ are kept fixed throughout the study. Only the values of J_{aa} and D are varied.

What would happen for low J_{aa} , say $J_{aa}=0.2$? In Fig-2a the sublattice magnetisations, total magnetisation are shown for $J_{aa}=0.2$ and D=-0.4. The critical temperature $T_{critical}$ is also marked where all the sublattice magnetisations ($m_{top}=m_{mid}=m_{bot}=0$) and the total magnetisation ($m_{tot}=0$) vanish. Below the critical temperature, there exists a temperature, so called compensation temperature ($T_{compensation}$) where the total magnetisation vanishes ($m_{tot}=0$) for nonzero values of sublattice magnetisations ($m_{top}\neq 0, m_{mid}\neq 0, m_{bot}\neq 0$) of all three layers. For some other value of D=-0.8, the $T_{critical}$ and $T_{compensation}$ change, as shown in Fig-2b. The critical temperature $T_{critical}$ was measured from the position of the maximum of the susceptibility C plotted against temperature (shown in Fig-2a and Fig-2b). However, the compensation temperature was measured by linear interpolation in the region where the total magnetisation changes sign below the critical temperature. Since, the interval (ΔT) of temperature for cooling the system is equals to 0.05, the size of the maximum error in estimating the critical and compensation temperature is 0.1. From Fig-2 it is clear that both the compensation temperature $T_{compensation}$ and the critical temperature $T_{critical}$ decreases as the absolute value of the anisotropy D decreases.

This compensation phenomenon can be realised as follows: if the intra layer ferromagnetic interaction strength were chosen equal in all layers and with a fixed inter layer antiferromagnetic interaction, the trilayered system would exhibit almost equal magnitude of sublattice magnetisation. However, top layer and bottom layer would show the same sign of sublattice magnetisation and middle layer would show different sign of sublattice magnetisation. As a result, the system would show the total magnetisation (essentially the sublattice magnetisation of any one of top and bottom layer) and only the critical temperature would be found. Below the critical temperature no such temperature was observed where the total magnetisation could vanish. But, if the intra layer ferromagnetic interaction strength of top and bottom layers is relatively weak in comparison to that for the middle layer, the sublattice magnetisation in top and bottom layers would be smaller in magnitude (having same sign of course) than that of the middle layer (having opposite sign). As a result, below the critical temperature, a temperature could be found where the net magnetisation vanishes. What will be the role of anisotropy D? Large negative value of D (in equation-1), will map the Blume-Capel model in spin-1/2 Ising model. Relatively, weak negative D will produce a few number of $S^z = 0$. For positive D the number of $S^z = 0$ will increase. The sites having $S_i^z = 0$ will not contribute to the sublattice magnetisations. So, by changing the value of anisotropy D, one can control the value of the magnitude of sublattice magnetisation at any fixed temperature.

The compensation phenomenon was found to disappear for larger and positive value of D = 1.0 and $J_{aa} = 0.2$. This is shown in Fig-3. In this case, the number of $S_i^z = 0$ is such that it is incapable of yielding the compensation.

What would happen if J_{aa} is moderately higher, say $J_{aa} = 0.6$? In this case, for negative anisotropy D no compensation was observed. However, it appears for positive anisotropy D. In BC model the compensation is observed only for some combinations of values of D and J_{aa} . Fig-5 shows such a comparison. For D=1.4, the compensation was observed (Fig-5a). The compensation was not found for D = -1.0 (Fig-5b). In both cases, the critical temperatures $T_{critical}$ were estimated from the positions of maxima of the susceptibilities C (Fig-5c and Fig-5d). It may be noted that for relatively weaker $J_{aa} = 0.2$, the compensation appears for the entire range of values of the anisotropy D. On the other hand, for relatively stronger $J_{aa} = 0.8$, the compensation was not observed at all. In this case, stronger ferromagnetic interaction dominates over the role of the magnitude of D. Each sublattice provides the magnetisation of almost equal magnitude. In between these two limits, for relatively moderate value of $J_{aa} = 0.6$, the compensation is observed for the positive values of D. According to the form of BC Hamiltonian, positive D would increase the probability of having $S_i^z = 0$ in the system which effectively reduces the chance of having the configurations of all the spins (in a particular sublattice) to become parallel (by ferromagnetic interaction J_{aa}). As a result, compensation is favoured. One has to keep in mind that compensation mechanism in BC model is controlled jointly by the anisotropy (D) (which provides additional degrees of freedom of spin $S_i^z = 0$) and J_{aa}/J_{bb} . The compensation in BC model would be favoured for large D and small J_{aa}/J_{bb} .

By estimating the critical temperature from the susceptibility C and the compensation temperature $T_{compensation}$ from the linear interpolation near the change of sign of total magnetisation m_{tot} , the comprehensive phase boundary was be obtained. Such a phase boundary was shown in Fig-6. It may be noted here that the compensation could be found only for

positive values of D. A very narrow region bounded by the boundaries of $T_{compensation}$ and $T_{critical}$ was observed. The similar kind of phase boundary, having a meeting point of the lines of critical and compensation temperatures, could be observed also for slightly lower value of J_{aa} where the meeting point may be shifted towards negative value of D.

Can one expect to observe the compensation for very high value of $J_{aa}=0.8$? Fig-7a and Fig-7b show the variations of sublattice magnetisation and the total magnetisation as funtions of the temperature. From these plots no compensation is observed. Due to the relatively strong ferromagnetic interaction J_{aa} , almost all the spins in any sublattice becomes parallel which creates a situation of having no compensation. Only the critical temperatures can be estimated from the temperature variations of the susceptibility C (shown in Fig-7c and Fig-7d). The comprehensive phase boundary (only for $T_{critical}$) was drawn and shown in Fig-8. The set of values of the chosen interaction parameters is incapable of giving any compensation in this case.

IV. Summary

The equlibrium properties of Blume-Capel trilayered magnet have been studied by Monte Carlo simulation with Metropolis single spin flip algorithm. The A-B-A type of trilayer is considered, where the intralayer ferromagnetic interaction strength of the middle (B say) layer is $J_{bb} = 1$. The other two layers (bottom (A) and top (A) say) have intralayer ferromagnetic interaction strength J_{aa} . The interlayer antiferromagnetic strength is J_{ab} . For fixed values of $J_{bb}=1$ and $J_{ab}=-0.5$, the sublattice magnetisation was studied as function of temperature. The critical temperature was found from the maximum of the susceptibility and the compensation temperature was determined from the linear interpolation of the two points where the total magnetisation changed sign. The critical temperature and the compensation temperature were studied as function of the anisotropy D for different papermeter values of the relative interaction strengths J_{aa}/J_{bb} , namely weak, moderate and high. For a range of values of the strength of anisotropy D, the weak relative interaction $J_{aa}/J_{bb} = 0.2$ shows compensation behaviours. In this range, the difference between the critical temperature and the compensation temperature is quite high. The moderate $J_{aa}/J_{bb} = 0.6$ value of relative interaction, shows compensation for positive values of the anisotropy only. In this case, the difference between the critical and compensation temperatures are very small. The compensation was not observed (in the wide range of values of D) for high value of $J_{aa}/J_{bb} = 0.8.$

Why does the critical temperature decrease as the anisotropy D increases (see Fig-4, Fig-6 and Fig-8)? In the Hamiltonian, the term responsible for the single site anisotropy is $+D\sum_i(S_i^z)^2$ (note the positive sign). For negative anisotropy, if the magnitude |D| decreases (in a sense D increases in number line), the spin flip (from $S_i^z=+1$ to $S_i^z=-1$) becomes more probable. This reduces the critical temperature. On the other hand, if |D| increases for positive D, the possibility of having $S_i^z=0$ is more which leads to the reduction of the critical temperature.

Why does the compensation disappear for large J_{aa} ? In the present study the compensation is not observed for $J_{aa} = 0.8$. The compensation is basically the disappearance of total magnetisation even with nonzero sublattice magnetisation. It is a balancing condition which

leads to the zero total magnetisation for a special combination of the values of sublattice magnetisations. At the critical temperature, the total magnetisation also vanishes. But each sublattice magnetisation also vanishes there. If the relative strength of interactions J_{aa}/J_{bb} in this A-B-A structure is close to unity, the trilayered system forms a layered antiferromagnetic structure. Where each layer is almost fully magnetised. But the direction of spins are opposite in B layer than that in A layer due to interlayer antiferromagnetic interaction. This cannot lead to compensation, since total magnetisation remains nonzero everywhere below the critical temperature. However, if the relative strength is low enough, the absolute value of the magnetisation of each layer are significantly different. This situation has a possibility of having vanishing total magnetisation (without nonzero sublattice magnetisation) at any finite temperature below the critical temperature.

This article is an effort to study the behaviours of compensation temperature and critical temperature as functions of single site anisotropy in the $\mathbf{S}=\mathbf{1}$ Blume-Capel trilayered (A-B-A type) model. The complicated phase diagarm of the system, depending on the relative interaction strength and the single site anisotropy, may be useful to design the magnetocaloric devices. This study is an appeal to the technologists to check in magnetic materials (by changing the anisotropy), how to maximize the coercivity (close to compensation temperature). To study the compensation in another kind of trilayered (A-A-B type) BC model would be interesting.

V. Acknowledgements: Author would like to acknowledge the FRPDF grant provided by the Presidency University.

References

- 1. M. H. Phan and S. C. Yu, J. Magn. Magn. Mater. 308 (2007) 325.
- 2. G. Connell, R. Allen and M. Mansirpur, J. Appl. Phys. 53 (1982) 7759.
- 3. R. E. Camley and J. Barnas, Phys. Rev. Lett. 63 (1989) 664.
- 4. H. P. D. Sheih and M. H. Kryder, Appl. Phys. Lett. 49 (1986) 473.
- 5. M. Stier and W. Nolting, Phys. Rev. B 84 (2011)
- 6. C. Smits, A. Filip and H Swagtem, Phys. Rev. B 69 (2004)
- 7. J. Leiner, H. Lee and T. Yoo, Phys. Rev. B 82 (2010)
- 8. H. Kepa, J. Kutner-Pielaszek and J. Blinowski, Eur. Phys. Lett. 56 (2001) 54
- 9. G. Chern, L. Horng and W. K. Sheih, Phys. Reb. B 63 (2001)
- 10. P. Sankowski and P. Kacmann, Phys. Rev. B 71 (2005)
- 11. J. H. Chung, Y. S. Song and T. Yoo, J. Appl. Phys. 110 (2011)
- 12. I. J. L. Diaz and N. S. Branco, Physica B, 529 (2018) 73; arXiv:1711.10367
- 13. S. Naji, A. Belhaj and H. Labrim, Acta. Phys. Pol. B 45 (2014) 947
- J D Alzate-Cardona, M C Barrero-Moreno and E Restrepo-Parra, J. Phys: Cond. Mat. 29 (2017) 445801
- 15. J.D. Alzate-Cardona, D. Sabogal-Suarez and E. Restrepo-Parra, J. Magn. Magn. Mater. **429** (2017) 34
- 16. D. H-Y Yang and Y-L Wang, Phys. Rev. B, 12 (1975) 1057
- 17. Z. Fadil, A. Mhirech and B. Kabouchi, Superlattice Microst. 134 (2019) 106224
- 18. Z. Fadil, M. Qajjour and A. Mhirech, J. Magn. Magn. Mater. 491 (2019) 165559
- 19. M. Blume, Phys. Rev. **141** (1966) 517
- 20. H. Capel, Physica. **32** (1966) 966
- 21. M. Blume, V. J. Emery and R. B. Griffith, Phys. Rev. A 4 (1971) 1071
- 22. D. M. Saul, M. Wortis and D. Stauffer, Phys. Rev. B. 9 (1974) 4964
- 23. A. K. Jain and D. P. Landau, Phys. Rev. B, 22 (1980) 445
- 24. M. Deserno, Phys. Rev. E, 56 (1997) 5204
- J. C. Xavier, F. C. Alcaraz, D. P. Lara, J. A. Plascak, Phys. Rev. B 57 (1998) 11575

- 26. J. A. Plascak, J. G. Moreira, F. C. saBarreto, Phys. Lett. A. 173 (1993) 360
- 27. P. V. Santos, F. A. de Costa, J. M. de Araujo, Phys. Lett. A, 379 (2015) 1397
- 28. Y. Yuksel, U. Akinci, H. Polat, Physica A 391 (2012) 2819
- 29. E. V. Albano and K. Binder, Phys. Rev. E 85 (2012) 061601
- 30. T. Fiig, B. M. Gorman, P. A. Rikvold and M. A. Novotny, Phys. Rev. E $\bf 50$ (1994) 1930
- 31. F. Manzo and E. Olivieri, J. Stat. Phys. 104 (2001) 1029
- 32. C. Ekiz, M. Keskin and O. Yalcin, Physica A 293 (2001) 215
- 33. K. Binder and D. W. Heermann, Monte Carlo simulation in statistical physics, Springer series in solid state sciences, Springer, New-York, 1997

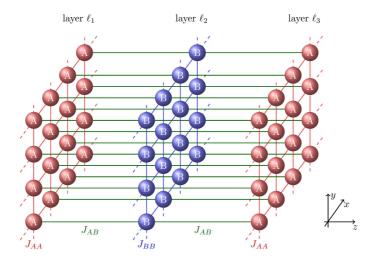


Figure 1: The geometric structure of the system of trilayerd (A-B-A) magnetic model. Collected from I. J. L. Diaz and N. S. Branco, cond-mat:1711.10367.

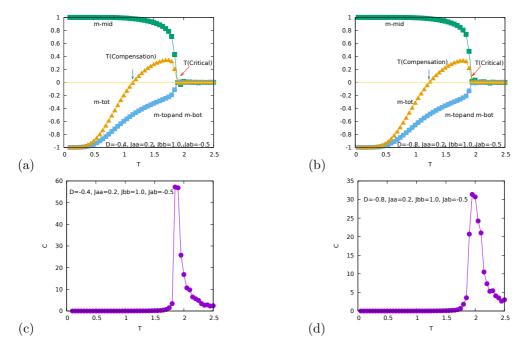


Figure 2: The sublattice magnetisations of different layers and the total magnetisation are plotted against the temperature. The corresponding susceptibilities are also plotted against the temperature of the system.

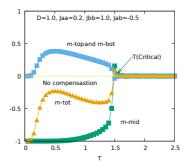


Figure 3: The sublattice magnetisations of different layers and the total magnetisation are plotted against the temperature.

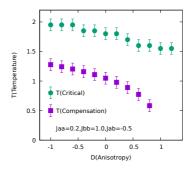


Figure 4: Phase diagram in the D-T plane. Here, $J_{aa}=0.2,\,J_{bb}=1.0$ and $J_{ab}=-0.5.$

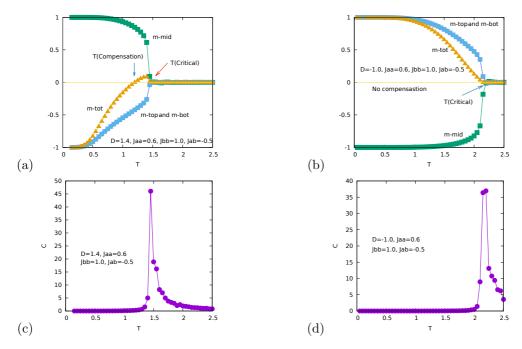


Figure 5: The sublattice magnetisations of different layers and the total magnetisation are plotted against the temperature. The corresponding susceptibilities are also plotted against the temperature of the system.

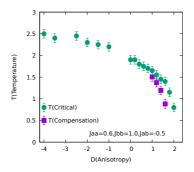


Figure 6: Phase diagram in the D-T plane. Here, $J_{aa}=0.6,\,J_{bb}=1.0$ and $J_{ab}=-0.5.$

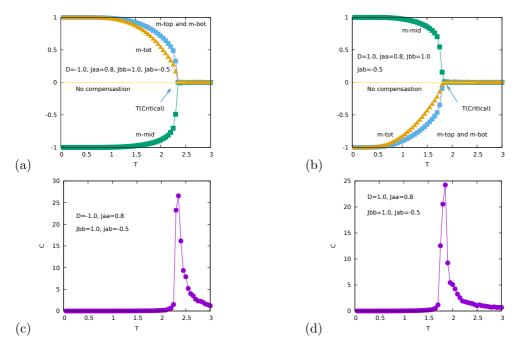


Figure 7: The sublattice magnetisations of different layers and the total magnetisation are plotted against the temperature. The corresponding susceptibilities are also plotted against the temperature of the system.

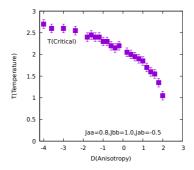


Figure 8: Phase diagram in the D-T plane. Here, $J_{aa}=0.8,\,J_{bb}=1.0$ and $J_{ab}=-0.5.$ No compensation is observed here.