# Shell-model-like approach based on cranking covariant density functional theory with a separable pairing force

B. W. Xiong<sup>1</sup>

<sup>1</sup>State Key Laboratory of Nuclear Physics and Technology, School of Physics, Peking University, Beijing 100871, China

(Dated: August 12, 2019)

# Abstract

The shell-model-like approach (SLAP) based on cranking covariant density functional theory (CDFT) with a separable pairing force is developed. The developed cranking CDFT-SLAP with separable pairing force is applied to investigate the rotational spectra in <sup>60</sup>Fe, including the positive-parity yrast band and two negative-parity signature partner bands, in comparison with the cranking CDFT-SLAP with monopole pairing force calculations. Excellent agreement with the available data is achieved.

**Keywords:** Shell-model-like approach, covariant density functional theory, cranking model, pairing correlations, separable pairing force, <sup>60</sup>Fe

PACS numbers: 21.10.-k, 21.60.Cs, 21.60.Jz, 27.50.+e

#### I. INTRODUCTION

The study of nuclear rotation has been at the forefront of nuclear structure physics for several decades. Many exciting phenomena have been discovered, such as backbending [1, 2], superdeformed rotation [3], magnetic rotation [4, 5], antimagnetic rotation [6, 7], chiral rotation [8–13], and wobbling motion [14, 15]. To achieve a unified description of these phenomena is a challenge for the nuclear models.

The covariant density functional theory (CDFT) takes Lorentz symmetry into account in a self-consistent way and has received wide attention due to its successful description of a large number of nuclear phenomena in stable as well as exotic nuclei [16–20]. For nuclear rotation, in particular, CDFT provides a consistent description of currents and time-odd fields, and the included nuclear magnetism plays an important role in one-dimensional principal axis cranking (PAC) [21], two-dimensional planar tilted axis cranking (TAC) [22–24], and three-dimensional aplanar TAC [25, 26]. With these versions of cranking CDFT, novel rotational phenomena including the magnetic rotational bands [22, 23, 25, 27], antimagnetic rotational bands [28, 29], linear cluster structure [30, 31], chiral rotational bands [12], and multiple chiral doublets [26, 32–36] have been investigated successfully.

In these versions of cranking CDFT, pairing correlations are usually neglected or treated by the Bardeen-Cooper-Schrieffer (BCS) approximation or Bogoliubov transformation [37]. To overcome the problems of particle number non-conservation [38], the blocking effect [39], and the pairing collapse with rotation [40], the shell-model-like approach (SLAP) [38, 41] based on the cranking CDFT has been developed to treat pairing correlations with exact particle number conservation [42].

Originally referred to as the particle-number-conserving (PNC) method [38], SLAP treats pairing correlations and blocking effects exactly by diagonalizing the many-body Hamiltonian in a many-particle configuration (MPC) space with conserved particle number. Based on the cranking Nilsson model, extensive applications for the odd-even differences in moments of inertia [43], identical bands [44, 45], nuclear pairing phase transition [46], antimagnetic rotation [47, 48], and high-K rotational bands in the rare-earth [49–55], and actinide [56–58] nuclei, have been performed.

Based on the CDFT, the SLAP has been first adopted to study the ground-state properties and low-lying excited states for Ne isotopes [41]. The self-consistency is achieved by iterating the occupation probabilities from SLAP back to the densities and currents in CDFT. Along this line, the extension to include the temperature has been used to study the heat capacity [59]. The SLAP has also been combined with deformed Woods-Saxon potential [60, 61] and Skyrme density functional [62, 63].

The cranking CDFT-SLAP with monopole pairing force has been developed to study the band crossing and shape evolution in  $^{60}$ Fe [42] and the antimagnetic rotation band in  $^{101}$ Pd [64]. A separable version of the Gogny pairing force, which can be represented as a sum of a finite number of separable terms in the harmonic oscillator basis, was introduced by Tian *et al.* [65]. The separable pairing force is finite range and, thus, the problem of an ultraviolet divergence can be avoided. Meanwhile, due to its separable form, it requires less computational time as compared to other finite range pairing forces. The separable pairing force has been implemented in the TAC-CDFT and applied to the yrast band in  $^{109}$ Ag [66] as well as the magnetic rotational bands in  $^{198}$ Pb and  $^{199}$ Pb [67].

In the present work, the SLAP based on the cranking CDFT with a separable pairing force is developed. In Sec. II, the theoretical framework of the cranking CDFT-SLAP with separable pairing force is briefly presented. The numerical details are given in Sec. III. In Sec. IV, the energy spectra, the pairing energies, and the shape evolutions for the three rotational bands in <sup>60</sup>Fe are calculated and compared with the data available [68] as well as the results in Ref. [42] given by the cranking CDFT-SLAP with monopole pairing force. Finally, a short summary is given in Sec. V.

# II. THEORETICAL FRAMEWORK

# A. Cranking CDFT

The starting point of the CDFT based on point-coupling interaction is a standard effective Lagrangian density [69–71]. For rotating nucleus, one can transform the effective Lagrangian into a rotating frame with a constant rotational frequency  $\omega$  around a fixed direction [72– 74]. This gives rise to the PAC-CDFT [21], where the cranking axis is one of the three principal axes of a nucleus, or the TAC-CDFT with the cranking axis different from any of the principal axes, including planar [22–24] and aplanar rotation versions [25, 26].

From this rotating Lagrangian, the equation of motion for the nucleus can be derived as

[24, 42]

$$\hat{h}_{\mathrm{s.p.}}^{\prime}\psi_{\mu} = (\hat{h}_{\mathrm{s.p.}} + \hat{h}_{\mathrm{c}})\psi_{\mu} = \varepsilon_{\mu}\psi_{\mu},\tag{1}$$

with

$$\hat{h}_{\text{s.p.}} = \boldsymbol{\alpha} \cdot (-i\boldsymbol{\nabla} - \boldsymbol{V}) + \beta(m+S) + V^0, \quad \hat{h}_{\text{c}} = -\omega_x \hat{j}_x, \quad (2)$$

where  $\hat{j}_x = \hat{l}_x + \frac{1}{2}\hat{\Sigma}_x$  is the *x* component of the total angular momentum of the nucleon spinors, and  $\varepsilon_{\mu}$  represents the single-particle Routhians. The relativistic scalar  $S(\mathbf{r})$  and vector  $V^{\mu}(\mathbf{r})$  fields are connected in a self-consistent way to the densities and currents [24].

The equation of motion (1) can be solved by expanding the nucleon spinors in a complete set of basis states. The three-dimensional harmonic oscillator (3DHO) bases in Cartesian coordinates [22, 75–78] with good signature quantum number are adopted,

$$\Phi_{a+}(\boldsymbol{r},\boldsymbol{s}) = \langle \boldsymbol{r},\boldsymbol{s} | a\alpha = + \rangle = \phi_{n_x} \phi_{n_y} \phi_{n_z} \frac{i^{n_y}}{\sqrt{2}} (-1)^{n_z+1} \begin{pmatrix} 1 \\ (-1)^{n_y+n_z} \end{pmatrix}, \quad (3)$$

$$\Phi_{a-}(\boldsymbol{r},\boldsymbol{s}) = \langle \boldsymbol{r},\boldsymbol{s} | a\alpha = -\rangle = \phi_{n_x} \phi_{n_y} \phi_{n_z} \frac{i^{n_y}}{\sqrt{2}} \begin{pmatrix} 1\\ (-1)^{n_y+n_z+1} \end{pmatrix},$$
(4)

which correspond to the eigenfunctions of the signature operation with the positive ( $\alpha = +1/2$ ) and negative ( $\alpha = -1/2$ ) eigenvalues, respectively. The  $n_x$ ,  $n_y$ , and  $n_z$  represent the harmonic oscillator quantum numbers in x, y, and z directions, and  $\phi_{n_x}$ ,  $\phi_{n_y}$ , and  $\phi_{n_z}$  denote the corresponding eigenstates.

By solving the Dirac equation (1) with given signature  $\alpha$  self-consistently, the singleparticle Routhian  $\varepsilon_{\mu\alpha}$  and the corresponding eigenstate  $\psi_{\mu\alpha}$  for each level  $\mu$  can be obtained [20, 24].

#### B. Cranking CDFT-SLAP

The cranking CDFT-SLAP starts from a cranking many-body Hamiltonian including pairing correlations

$$\hat{H} = \hat{H}' + \hat{H}_{\text{pair}},\tag{5}$$

where  $\hat{H}' = \sum \hat{h}'_{\text{s.p.}}$  is the one-body Hamiltonian with  $\hat{h}'_{\text{s.p.}}$  defined in Eq. (1). The pairing Hamiltonian  $\hat{H}_{\text{pair}}$  is expressed as

$$\hat{H}_{\text{pair}} = \frac{1}{2} \sum_{abcd} \langle ab | \hat{V}_{\text{pair}} | cd \rangle \hat{\beta}_a^{\dagger} \hat{\beta}_b^{\dagger} \hat{\beta}_d \hat{\beta}_c, \tag{6}$$

where the create and annihilate operators of the 3DHO bases are denoted by  $\hat{\beta}_{a}^{\dagger}$ ,  $\hat{\beta}_{b}^{\dagger}$ ,  $\hat{\beta}_{c}$ , and  $\hat{\beta}_{d}$ , respectively, and  $\hat{V}_{\text{pair}}$  is the separable pairing force [65],

$$\hat{V}_{\text{pair}}(\boldsymbol{r}_1, \boldsymbol{r}_2; \boldsymbol{r}_1', \boldsymbol{r}_2') = G\delta\left(\boldsymbol{R} - \boldsymbol{R}'\right) P(\boldsymbol{r}) P(\boldsymbol{r}') \frac{1}{2} \left(1 - P^{\sigma}\right).$$
(7)

Here,  $\mathbf{R} = \frac{1}{2}(\mathbf{r}_1 + \mathbf{r}_2)$  and  $\mathbf{r} = \mathbf{r}_1 - \mathbf{r}_2$  denote the center-of-mass and the relative coordinates, respectively, and  $P(\mathbf{r})$  is the Gaussian function

$$P(\mathbf{r}) = \frac{1}{(4\pi a^2)^{3/2}} e^{-\frac{r^2}{4a^2}}.$$
(8)

The projector  $\frac{1}{2}(1-P^{\sigma})$  allows only the states with the total spin S = 0. The two parameters G and a were determined in Ref. [65] by fitting to the density dependence of pairing gaps at the Fermi surface for nuclear matter obtained with the Gogny forces.

In the 3DHO bases (3)-(4), the one-body Hamiltonian  $\hat{H}'$  can be written as

$$\hat{H}' = \sum_{ab,\alpha} \langle a | \hat{h}'_{\text{s.p.}} | b \rangle \hat{\beta}^{\dagger}_{a\alpha} \hat{\beta}_{b\alpha}.$$
(9)

Accordingly, the pairing Hamiltonian  $\hat{H}_{pair}$  in the 3DHO bases can be written as

$$\hat{H}_{\text{pair}} = \frac{1}{2} \sum_{abcd} \langle ab | \hat{V}_{\text{pair}} | cd \rangle \hat{\beta}^{\dagger}_{a\alpha_1} \hat{\beta}^{\dagger}_{b\alpha_2} \hat{\beta}_{d\alpha_4} \hat{\beta}_{c\alpha_3}.$$
(10)

The idea of SLAP is to diagonalize the many-body Hamiltonian in a properly truncated MPC space with exact particle number [38]. In the present work, the cranking many-body Hamiltonian (5) is diagonalized in the MPC space constructed from the single-particle states in the cranking CDFT. Except that the original monopole pairing force is replaced by the present separable pairing force, the other formalisms are the same as those in Ref. [42].

Diagonalizing the one-body Hamiltonian  $\hat{H}'(9)$  in the bases  $|a\alpha\rangle$  (3)-(4), one can obtain the single-particle Routhian  $\varepsilon_{\mu\alpha}$  and the corresponding eigenstate  $|\mu\alpha\rangle$  for each level  $\mu$  with the signature  $\alpha$ , namely,

$$\hat{H}' = \sum_{\mu\alpha} \varepsilon_{\mu\alpha} \hat{b}^{\dagger}_{\mu\alpha} \hat{b}_{\mu\alpha}, \qquad |\mu\alpha\rangle = \sum_{a} C_{\mu a}(\alpha) |a\alpha\rangle.$$
(11)

From the real expansion coefficient  $C_{\mu a}(\alpha)$ , the transformation between the operators  $\hat{b}^{\dagger}_{\mu\alpha}$ and  $\hat{\beta}^{\dagger}_{a\alpha}$  can be expressed as

$$\hat{b}^{\dagger}_{\mu\alpha} = \sum_{a} C_{\mu a}(\alpha) \hat{\beta}^{\dagger}_{a\alpha}, \qquad \hat{\beta}^{\dagger}_{a\alpha} = \sum_{\mu} C_{\mu a}(\alpha) \hat{b}^{\dagger}_{\mu\alpha}.$$
(12)

In the  $|\mu\alpha\rangle$  basis, the pairing Hamiltonian  $H_{\text{pair}}$  can be written as

$$\hat{H}_{\text{pair}} = \frac{1}{2} \sum_{abcd} \langle ab | \hat{V}_{\text{pair}} | cd \rangle \\
\times \left( \sum_{\mu_1} C_{\mu_1 a}(\alpha_1) \hat{b}^{\dagger}_{\mu_1 \alpha_1} \right) \left( \sum_{\mu_2} C_{\mu_2 b}(\alpha_2) \hat{b}^{\dagger}_{\mu_2 \alpha_2} \right) \left( \sum_{\mu_4} C_{\mu_4 d}(\alpha_4) \hat{b}_{\mu_4 \alpha_4} \right) \left( \sum_{\mu_3} C_{\mu_3 c}(\alpha_3) \hat{b}_{\mu_3 \alpha_3} \right) \\
= \frac{1}{2} \sum_{abcd} \sum_{\mu_1 \mu_2 \mu_3 \mu_4} \langle ab | \hat{V}_{\text{pair}} | cd \rangle C_{\mu_1 a}(\alpha_1) C_{\mu_2 b}(\alpha_2) C_{\mu_4 d}(\alpha_4) C_{\mu_3 c}(\alpha_3) \hat{b}^{\dagger}_{\mu_1 \alpha_1} \hat{b}^{\dagger}_{\mu_2 \alpha_2} \hat{b}_{\mu_4 \alpha_4} \hat{b}_{\mu_3 \alpha_3}.$$
(13)

Based on the single-particle Routhian  $\varepsilon_{\mu\alpha}$  and the corresponding eigenstate  $|\mu\alpha\rangle$  (briefly denoted by  $|\mu\rangle$ ), the MPC  $|i\rangle$  for an *n*-particle system can be constructed as [79]

$$|i\rangle = |\mu_1\mu_2\cdots\mu_n\rangle = \hat{b}^{\dagger}_{\mu_1}\hat{b}^{\dagger}_{\mu_2}\cdots\hat{b}^{\dagger}_{\mu_n}|0\rangle.$$
(14)

The parity  $\pi$ , signature  $\alpha$ , and the corresponding configuration energy for each MPC are determined by the occupied single-particle states.

The eigenstates for the cranking many-body Hamiltonian are obtained by diagonalization in the MPC space,

$$|\Psi\rangle = \sum_{i} C_{i} |i\rangle, \tag{15}$$

where  $C_i$  are the expanding coefficients.

The occupation probability  $n_{\mu}$  for state  $\mu$  is defined as

$$n_{\mu} = \sum_{i} |C_{i}|^{2} P_{i\mu}, \quad P_{i\mu} = \begin{cases} 1, & |i\rangle \text{ contains } |\mu\rangle, \\ 0, & \text{otherwise.} \end{cases}$$
(16)

The occupation probabilities will be iterated back into the densities and currents in the relativistic scalar and vector fields to achieve self-consistency [41].

It is noted that, for the total energy in CDFT, the pairing energy due to the pairing correlations should be taken into account,  $E_{\text{pair}} = \langle \Psi | \hat{H}_{\text{pair}} | \Psi \rangle$ .

For each rotational frequency  $\omega_x$ , the expectation value of the angular momentum  $J_x$  in the intrinsic frame is given by

$$J_x = \langle \Psi | \hat{J}_x | \Psi \rangle = \sum_i C_i^2 \langle i | \hat{J}_x | i \rangle + \sum_{i,j} C_i C_j \langle i | \hat{J}_x | j \rangle,$$
(17)

and by means of the semiclassical cranking condition

$$J_x = \langle \Psi | \hat{J}_x | \Psi \rangle \equiv \sqrt{I(I+1)}, \tag{18}$$

one can relate the rotational frequency  $\omega_x$  to the angular momentum quantum number I in the rotational band.

# **III. NUMERICAL DETAILS**

In the present cranking CDFT-SLAP calculations for <sup>60</sup>Fe, the point-coupling density functional PC-PK1 [71] is used in the particle-hole channel, and the separable pairing [65] is adopted in the particle-particle channel, respectively.

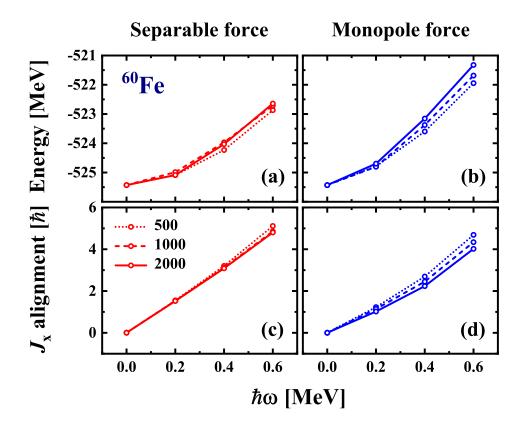


FIG. 1: (Color online) The total energies (upper panels) and the alignments along the rotational axis (lower panels) as functions of the rotational frequency in <sup>60</sup>Fe calculated by the cranking CDFT-SLAP with separable pairing force (left panels) and monopole pairing force (right panels), respectively. The separable pairing force with G = -728 MeV fm<sup>3</sup> and a = 0.644 fm [65], and the monopole pairing force with  $G_n = G_p = 0.8$  MeV [42] are used in the particle-particle channel. For both neutron and proton, the dimensions of the MPC space are chosen as 500 (dotted lines), 1000 (dashed lines), and 2000 (solid lines), respectively. The energy at  $\hbar\omega = 0$  MeV calculated by separable pairing force is taken as reference.

Similar to Ref. [42], by switching off pairing correlations, the validity of the cranking CDFT-SLAP with separable pairing force is checked against the TAC-CDFT calculation [23]. Here the total energies and the alignments along the rotational axis as functions of the rotational frequency in <sup>60</sup>Fe calculated by the cranking CDFT-SLAP, are compared with the TAC-CDFT calculations with tilted angle  $\theta = 0^{\circ}$  [23]. Satisfactory agreement is found with the differences less than  $10^{-4}$  MeV for the total energy and  $10^{-4}\hbar$  for the alignment.

The convergence with respect to the major oscillator shells  $N_f$  has been checked. By increasing  $N_f$  from 12 to 14, the changes of the total energy and alignment for  $\hbar\omega = 0.2$  MeV are only 0.004% and 0.760%, respectively. Thus  $N_f = 12$  are used in the present calculations.

The convergence with respect to the dimension of the MPC space has also been checked. The calculated total energies and alignments in <sup>60</sup>Fe by the cranking CDFT-SLAP with separable pairing force are shown in Fig. 1, compared with the results from the cranking CDFT-SLAP with monopole pairing force. For the separable pairing force, the tendency of convergence can be clearly seen. By increasing the dimensions of the MPC space from 1000 to 2000, the changes of the total energy and alignment for  $\hbar \omega = 0.2$  MeV are 0.151% and 0.667%, respectively. In the following calculations, the dimensions of the MPC space are 1000 for both neutron and proton. For the monopole pairing force, there are no tendency of convergence with respect to the dimension of the MPC space for both the total energy and alignment. As was pointed out in Ref. [42], the effective pairing strengths have to be changed when changing the dimension of the MPC space in this case.

#### IV. RESULTS AND DISCUSSION

Three rotational bands in the nucleus <sup>60</sup>Fe, including the positive-parity yrast band (labeled as band A) and two negative-parity signature partner bands (labeled as bands B and C), were observed in Ref. [68]. The cranking CDFT-SLAP with monopole pairing force has been applied to investigate these three bands [42]. In the following, the cranking CDFT-SLAP with separable pairing force will be used to calculate these three bands and compared with the data and the results in Ref. [42].

#### A. Energy spectra

In Fig. 2, the calculated total energies for the positive-parity band A and negative-parity signature partner bands B and C in <sup>60</sup>Fe are shown in comparison with the data [68] and the results calculated by the cranking CDFT-SLAP with monopole pairing force and without pairing from Ref. [42].

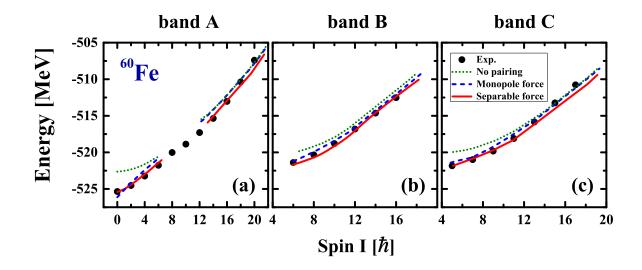


FIG. 2: (Color online) The total energies for the positive-parity band A (left panel), negative-parity signature partner bands B (middle panel) and C (right panel) in <sup>60</sup>Fe as functions of the spin calculated by the cranking CDFT-SLAP with separable pairing force (solid lines), in comparison with the available data [68] (solid dots) and the results calculated by the cranking CDFT-SLAP with monopole pairing force (dashed lines) and without pairing (dotted lines) from Ref. [42].

For band A, it is found that the cranking CDFT-SLAP with separable pairing force provides a successful description of the energy spectra, and are comparable with the cranking CDFT-SLAP with monopole pairing force. Both of them have a significant improvement on the results without pairing, in particular for the low-spin regions. There are sudden discontinuities in experimental energy sequence and intensities of the transitions at  $I = 8\hbar$ , indicating a structural change and band crossing [68]. Theoretically, all the three calculations can give this sudden change in the band structure. The band crossing obtained by the cranking CDFT-SLAP with separable pairing force occurs a bit later.

For band B, one can see that a better agreement with the data is obtained in the cranking CDFT-SLAP with separable pairing force than the cranking CDFT-SLAP with monopole

pairing force, especially for the bandhead. Similar conclusion holds for band C.

# **B.** $I - \omega$ relations

In Fig. 3, the calculated angular momenta as functions of the rotational frequency are shown in comparison with the data [68], and the results calculated by the cranking CDFT-SLAP with monopole pairing force as well as without pairing from Ref. [42] for bands A, B, and C.

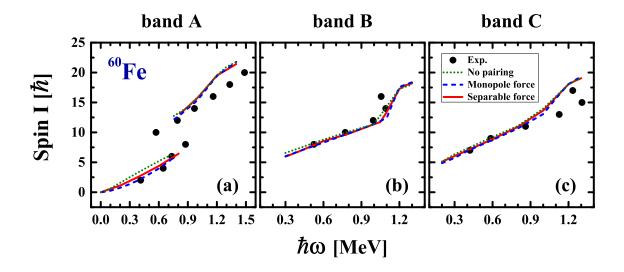
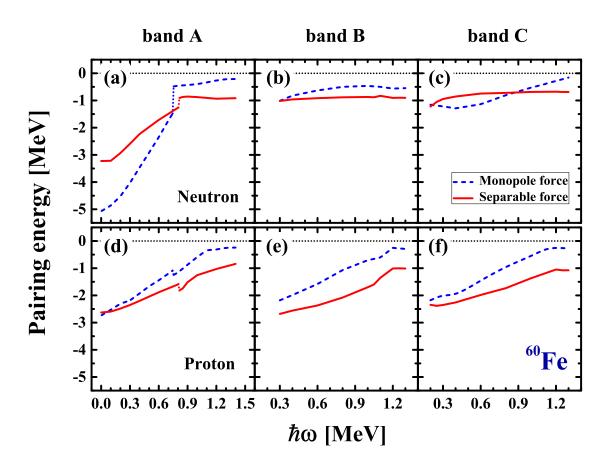


FIG. 3: (Color online) The angular momenta for the positive-parity band A (left panel), negativeparity signature partner bands B (middle panel) and C (right panel) in <sup>60</sup>Fe as functions of the rotational frequency calculated by the cranking CDFT-SLAP with separable pairing force (solid lines), in comparison with the available data [68] (solid dots), and the results calculated by the cranking CDFT-SLAP with monopole pairing force (dashed lines) and without pairing (dotted lines) from Ref. [42].

For band A, it is found that the inclusion of pairing correlations brings an improvement to the description of the  $I \sim \hbar \omega$  relation, and both results given by the cranking CDFT-SLAP with separable pairing force and monopole pairing force agree well with the data. Experimentally, the  $I \sim \hbar \omega$  relation shows an irregularity at spin  $I = 8\hbar$ . As discussed in Ref. [42], this corresponds to the sudden change of the configuration. The band crossing frequency obtained from the cranking CDFT-SLAP with separable pairing force is  $\hbar \omega \sim 0.85$  MeV, which is a little larger than that from the cranking CDFT-SLAP calculations with monopole pairing force and without pairing ( $\hbar \omega \sim 0.75$  MeV) [42].

For band B, the cranking CDFT-SLAP calculations with separable pairing force and monopole pairing force give very similar results. Both of them reproduce the experimental band crossing at  $\hbar \omega = 1.1$  MeV well [68]. For band C, similar conclusion with band B can be drawn, only that the predicted band crossing is somewhat earlier than the experimental one.



# C. Pairing energies

FIG. 4: (Color online) The neutron and proton pairing energies for the positive-parity band A (left panel), negative-parity signature partner bands B (middle panel), and C (right panel) in <sup>60</sup>Fe as functions of the rotational frequency calculated by the cranking CDFT-SLAP with separable pairing force (solid lines), in comparison with the results calculated by the cranking CDFT-SLAP with monopole pairing force (dashed lines) from Ref. [42].

One of the advantages of SLAP is that the pairing correlations are treated exactly and the particle number is conserved, thus there is no sharp pairing collapse in the calculations. Fig. 4 shows the neutron and proton pairing energies as functions of the rotational frequency, in comparison with the results calculated by the cranking CDFT-SLAP with monopole pairing force from Ref. [42] for bands A, B, and C.

As seen in Fig. 4, both of the neutron and proton pairing energies from both the cranking CDFT-SLAP calculations with separable pairing force and monopole pairing force decrease with the rotational frequency. There is no sharp pairing collapse but rather a more continuous transition as rotational frequency is increased. However, there are evident differences in quantity between them.

For band A, before band crossing, the neutron pairing energy obtained from the cranking CDFT-SLAP with separable pairing force is smaller than that from monopole pairing force, and decreases with a smaller slope with the rotational frequency. After band crossing, the neutron pairing energy from monopole pairing force drops drastically to almost zero, while that from separable pairing force stays at around 1 MeV. The reason for this can be understood. The monopole pairing force only takes into account Cooper pairs coupled to angular momentum J = 0. In contrast, the separable pairing force takes into account correlations not only in pairs with J = 0, but also in pairs with higher angular momentum [65].

#### D. Shape evolutions

In the CDFT calculation, the nuclear shape is obtained self-consistently. The shape evolutions with the rotational frequency for the three bands in <sup>60</sup>Fe have been investigated in Ref. [42]. It was found that in general the deformation parameters  $\beta$  for bands A, B, and C decrease with the rotational frequency. For band A, the deformation jumps from  $\beta \approx$ 0.19 to  $\beta \approx 0.29$  around the band crossing. In comparison with its signature partner band C, band B exhibits appreciable triaxial deformation [42].

Figure 5 shows the evolutions of the quadrupole deformation parameters  $\beta$  and  $\gamma$  with the rotational frequency obtained from the cranking CDFT-SLAP with separable pairing force, in comparison with the corresponding results from monopole pairing force and without pairing. Generally speaking, the results from these three theoretical calculations are very

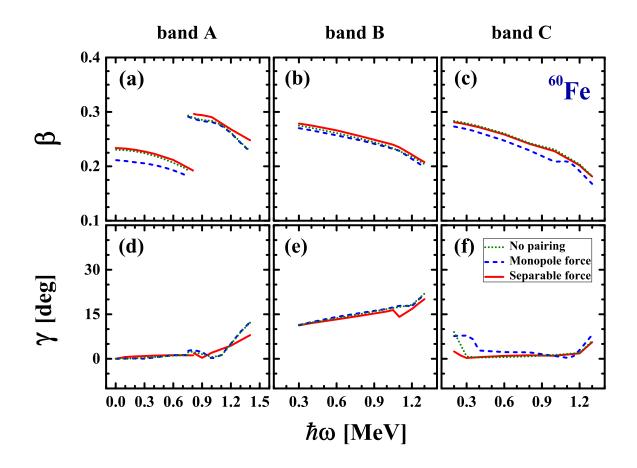


FIG. 5: (Color online) The quadrupole deformation parameters  $\beta$  and  $\gamma$  for the positive-parity band A (left panel), negative-parity signature partner bands B (middle panel) and C (right panel) in <sup>60</sup>Fe as functions of the rotational frequency calculated by the cranking CDFT-SLAP with separable pairing force (solid lines), in comparison with the results calculated by the cranking CDFT-SLAP with monopole pairing force (dashed lines) and without pairing (dotted lines) from Ref. [42].

similar. Therefore, the characteristics of the shape evolutions obtained in Ref. [42] hold in the cranking CDFT-SLAP with separable pairing force calculations. It is noted that, the  $\beta$ obtained from separable pairing force is slightly larger than that from monopole pairing force. This owes to two possible reasons. On the one hand, the neutron pairing energy obtained from separable pairing force is significantly smaller than that from monopole pairing force near the bandhead in band A, in corresponding with  $\beta$  obtained from former calculation is about 0.02 larger than that from latter calculation during this region. On the other hand, the separable pairing force takes into account correlations in pairs with higher angular momentum, which may lead to a slightly larger  $\beta$  than that from monopole pairing force in bands B, C and in the region after band crossing in band A although the pairing energy from former calculation is larger.

# V. SUMMARY

In summary, a finite range separable pairing force is implemented in the shell-modellike approach based on the cranking covariant density functional theory. This method has been applied to investigate the rotational spectra observed in <sup>60</sup>Fe, including the positiveparity band A and negative-parity signature partner bands B and C, in comparison with the cranking CDFT-SLAP with monopole pairing force calculations. The examination of the convergence with respect to the MPC dimension shows that the calculation with separable pairing force can give better convergence than that with monopole pairing force. Excellent agreement with the available data is achieved. Furthermore, the pairing energies obtained from the cranking CDFT-SLAP with separable pairing force and monopole pairing force show evident differences in quantity that in general the pairing energy from the former calculation decreases slower with the rotational frequency than the latter one. It may be due to separable pairing force takes into account correlations not only in pairs with J = 0, but also in pairs with higher angular momentum. This could also be the reason why the quadrupole deformation  $\beta$  obtained from separable pairing force is slightly larger than that from monopole pairing force although the pairing energy from former calculation is larger.

#### Acknowledgments

The author is indebted to Prof. J. Meng for constructive guidances and valuable suggestions. The author thanks Y. K. Wang and S. Q. Zhang for helpful discussions and careful readings of the manuscript. Fruitful discussions with F. Q. Chen, Q. B. Chen, L. Liu, P. Ring, Z. Shi, Z. H. Zhang, and P. W. Zhao are very much appreciated. This work was partly supported by the National Key R&D Program of China (Contracts No. 2017YFE0116700 and No. 2018YFA0404400) and the National Natural Science Foundation of China (NSFC) under Grants No. 11335002, No. 11875075, and No. 11621131001.

# Appendix A: CALCULATION OF PAIRING MATRIX ELEMENTS

The harmonic oscillator bases one uses to solve the equation of motion (1) read

$$|n_x n_y n_z; \alpha = +\rangle = |n_x n_y n_z\rangle \frac{i^{n_y}}{\sqrt{2}} (-1)^{n_z+1} \left[|\uparrow\rangle + (-1)^{n_y+n_z}|\downarrow\rangle\right], \tag{A1}$$

$$|n_x n_y n_z; \alpha = -\rangle = |n_x n_y n_z\rangle \frac{i^{n_y}}{\sqrt{2}} \left[|\uparrow\rangle + (-1)^{n_y + n_z + 1}|\downarrow\rangle\right].$$
(A2)

Here,  $|n_x n_y n_z\rangle$  is the harmonic oscillator wave function in Cartesian coordinates, and  $n_x$ ,  $n_y$ ,  $n_z$  are the corresponding quantum numbers. The labels  $\alpha = +$  and  $\alpha = -$  represent the states with positive and negative signature, respectively, and for simplicity they are respectively abbreviated below as  $|a\rangle$  and  $|\bar{b}\rangle$ .

Based on these harmonic oscillator bases, the antisymmetric pairing matrix elements  $\langle ab|\hat{V}_{\text{pair}}|cd\rangle_a$  in Eq. (13) can be calculated, where the separable pairing force  $\hat{V}_{\text{pair}}$  (7) can be written as

$$\hat{V}_{\text{pair}}(\boldsymbol{r}_{1}, \boldsymbol{r}_{2}; \boldsymbol{r}_{1}', \boldsymbol{r}_{2}') = G\delta\left(\boldsymbol{R} - \boldsymbol{R}'\right) P(\boldsymbol{r}) P(\boldsymbol{r}') \frac{1}{2} (1 - P^{\sigma}) 
\equiv W(\boldsymbol{r}_{1}, \boldsymbol{r}_{2}; \boldsymbol{r}_{1}', \boldsymbol{r}_{2}') \frac{1}{2} (1 - P^{\sigma}).$$
(A3)

There are four types of such matrix elements, i.e.,  $\langle a\bar{b}|\hat{V}_{\text{pair}}|c\bar{d}\rangle_a$ ,  $\langle ab|\hat{V}_{\text{pair}}|cd\rangle_a$ . In the PAC-CDFT, the latter three types of matrix elements vanish because of the spatial symmetries fulfilled by the nuclear density distribution. As a result, only the matrix elements  $\langle a\bar{b}|\hat{V}_{\text{pair}}|cd\rangle_a$  need to be calculated.

The antisymmetric matrix elements of the pairing interaction in Eq. (13) can be separated into a product of spin and coordinate space factors

$$\langle a\bar{b}|\hat{V}_{\text{pair}}|c\bar{d}\rangle_a = \left\langle a\bar{b}\Big|W\frac{1}{2}(1-P^{\sigma})\Big|c\bar{d}\right\rangle_a.$$
 (A4)

The operator  $\frac{1}{2}(1 - P^{\sigma})$  projects onto the S = 0 spin-singlet product state

$$\frac{1}{2}(1-P^{\sigma})|c\bar{d}\rangle = |c\bar{d}\rangle_{S=0} = \frac{1}{2}i^{n_y^c + n_y^d}(-1)^{n_y^c}\delta_{n_y^c + n_y^d + n_z^c + n_z^d, \text{even}}[|\uparrow\downarrow\rangle - |\downarrow\uparrow\rangle]|n^c n^d\rangle, \quad (A5)$$

and the problem is reduced to the calculation of the spatial part of the matrix element

$$\langle a\bar{b}|\hat{V}^{\text{pair}}|c\bar{d}\rangle_{a} = \frac{1}{2} (-i)^{n_{y}^{a} + n_{y}^{b}} (-1)^{n_{y}^{a}} \delta_{n_{y}^{a} + n_{z}^{a} + n_{y}^{b} + n_{z}^{b}, \text{even}}$$

$$\times i^{n_{y}^{c} + n_{y}^{d}} (-1)^{n_{y}^{c}} \delta_{n_{y}^{c} + n_{z}^{c} + n_{y}^{d} + n_{z}^{d}, \text{even}} \langle n^{a} n^{b}|W|n^{c} n^{d}\rangle.$$
(A6)

The following formalisms are similar as those in Ref. [80]. The spatial part of the matrix element

$$\langle n^a n^b | W | n^c n^d \rangle \equiv 2 \int \mathrm{d}\boldsymbol{r}_1 \mathrm{d}\boldsymbol{r}_2 \mathrm{d}\boldsymbol{r}_1' \mathrm{d}\boldsymbol{r}_2' \ \phi_{n_a}(\boldsymbol{r}_1) \phi_{n_b}(\boldsymbol{r}_2) W(\boldsymbol{r}_1, \boldsymbol{r}_2; \boldsymbol{r}_1', \boldsymbol{r}_2') \phi_{n_c}(\boldsymbol{r}_1') \phi_{n_d}(\boldsymbol{r}_2'), \quad (A7)$$

can be decomposed into three Cartesian components,

$$\langle n^a n^b | W | n^c n^d \rangle = 2GW_x W_y W_z. \tag{A8}$$

Here the detailed derivation of the x component is given

$$W_{x} = \int \mathrm{d}x_{1} \mathrm{d}x_{2} \mathrm{d}x_{1}^{\prime} \mathrm{d}x_{2}^{\prime} \phi_{n_{x}^{a}}(x_{1}, b_{x}) \phi_{n_{x}^{b}}(x_{2}, b_{x}) \delta(X - X^{\prime}) P(x) P(x^{\prime}) \phi_{n_{x}^{c}}(x_{1}^{\prime}, b_{x}) \phi_{n_{x}^{d}}(x_{2}^{\prime}, b_{x}).$$
(A9)

By transforming to the center-of-mass and relative coordinates, and making use of the 1D Talmi-Moshinsky transformation, the integrals over the center-of-mass coordinates X and X' are solved analytically, and one can find

$$W_x = \sum_{N_x} M_{n_x^a n_x^b}^{n_x N_x} I_{n_x}(b_x) M_{n_x^c n_x^d}^{n_x' N_x'} I_{n_x'}(b_x),$$
(A10)

where the selection rules

$$n_x^a + n_x^b = n_x + N_x, \qquad n_x^c + n_x^d = n_x' + N_x',$$
 (A11)

have been used to eliminate the sums over  $n_x$  and  $n'_x$ .

The  $M_{n_x^a n_x^b}^{n_x N_x}$  denotes the 1D Talmi-Moshinsky brackets

$$M_{n_x^a n_x^b}^{n_x N_x} = \sqrt{\frac{n_x^a! n_x^b!}{n_x! N_x!}} \sqrt{\frac{1}{2^{N_x + n_x}}} \delta_{n_x^a + n_x^b, n_x + N_x} \sum_m (-1)^{n_x + m} \binom{N_x}{N_x - n_x^a + m} \binom{n_x}{m}.$$
 (A12)

The  $I_{n_x}(b_x)$  reads

$$I_{n_x}(b_x) = \int \mathrm{d}x \ \phi_{n_x}(x, b_x) P(x).$$
(A13)

By making use of the generating function for the harmonic oscillator wave functions [81], one can get

$$I_{n_x}(b_x) = \pi^{-1/4} \sqrt{\frac{b_x}{b_x^2 + a^2}} \left(\frac{a^2 - b_x^2}{a^2 + b_x^2}\right)^{n_x/2} \sqrt{\frac{n_x!}{2^{n_x}}} \frac{1}{(n_x/2)!} \delta_{n_x,\text{even}}.$$
 (A14)

To summarize, finally, the antisymmetric matrix element of the pairing interaction in Eq. (13) is

$$\langle a\bar{b}|V^{\text{pair}}|c\bar{d}\rangle = G\sum_{N_x N_y N_z} V_{a\bar{b}}^{N_x N_y N_z *} V_{c\bar{d}}^{N_x N_y N_z},\tag{A15}$$

which can be represented as a sum of separable terms in a 3DHO basis, with the singleparticle matrix elements

$$V_{a\bar{b}}^{N_x N_y N_z} = i^{n_y^a + n_y^b} (-1)^{n_y^a} \delta_{n_y^a + n_z^a + n_y^b + n_z^b, \text{even}} V_{n_x^a n_x^b}^{N_x}(b_x) V_{n_y^a n_y^b}^{N_y}(b_y) V_{n_z^a n_z^b}^{N_z}(b_z).$$
(A16)

The factors  $V_{n_x^x n_x^b}^{N_x}(b_x)$  are given by

$$V_{n_x^a n_x^b}^{N_x}(b_x) = M_{n_x^a n_x^b}^{n_x N_x} I_{n_x}(b_x) \quad \text{with} \quad n_x = n_x^a + n_x^b - N_x.$$
(A17)

The Talmi-Moshinsky brackets  $M_{n_x^a n_x^b}^{n_x N_x}$  are defined in Eq. (A12), and the integrals  $I_{n_x}(b_x)$  are given in Eq. (A14).

- [1] A. Johnson, H. Ryde, and J. Sztarkier, Phys. Lett. B 34, 605 (1971).
- [2] F. S. Stephens and R. S. Simon, Nucl. Phys. A 183, 257 (1972).
- [3] P. J. Twin, B. M. Nyakó, A. H. Nelson, J. Simpson, M. A. Bentley, H. W. Cranmer-Gordon,
   P. D. Forsyth, D. Howe, A. R. Mokhtar, J. D. Morrison *et al.*, Phys. Rev. Lett. 57, 811 (1986).
- [4] S. Frauendorf, J. Meng, and J. Reif, in: M. A. Deleplanque (Ed.), Proceedings of the Conference on Physics From Large γ-Ray Detector Arrays, in: Report LBL35687, Univ. of California, Berkeley vol. II, p. 52 (1994).
- [5] S. Frauendorf, Z. Phys. A **358**, 163 (1997).
- [6] S. Frauendorf, Rev. Mod. Phys. **73**, 463 (2001).
- [7] H. Hübel, Prog. Part. Nucl. Phys. 54, 1 (2005).
- [8] S. Frauendorf and J. Meng, Nucl. Phys. A 617, 131 (1997).
- [9] J. Meng and S. Q. Zhang, J. Phys. G. 37, 064025 (2010).
- [10] J. Meng, Internat. J. Modern Phys. E **20**, 341 (2011).
- [11] J. Meng, Q. B. Chen, and S. Q. Zhang, Internat. J. Modern Phys. E 23, 1430016 (2014).
- [12] J. Meng and P. W. Zhao, Phys. Scr. **91**, 053008 (2016).
- [13] B. W. Xiong and Y. Y. Wang, At. Data Nucl. Data Tables 125, 193 (2019).
- [14] A. Bohr and B. R. Mottelson, *Nuclear Structure*, vol. 2 (Benjamin, New York, 1975).
- [15] J. Timár, Q. B. Chen, B. Kruzsicz, D. Sohler, I. Kuti, S. Q. Zhang, J. Meng, P. Joshi, R. Wadsworth, K. Starosta *et al.*, Phys. Rev. Lett. **122**, 062501 (2019).
- [16] P. Ring, Prog. Part. Nucl. Phys. **37**, 193 (1996).

- [17] J. Meng, H. Toki, S.-G. Zhou, S. Q. Zhang, W. H. Long, and L. S. Geng, Prog. Part. Nucl. Phys. 57, 470 (2006).
- [18] J. Meng and S.-G. Zhou, J. Phys. G 42, 093101 (2015).
- [19] H. Z. Liang, J. Meng, and S.-G. Zhou, Phys. Rep. 570, 1 (2015).
- [20] J. Meng, ed., Relativistic Density Functional for Nuclear Structure, vol. 10 of International Review of Nuclear Physics (World Scientific, Singapore, 2016).
- [21] W. Koepf and P. Ring, Nucl. Phys. A **511**, 279 (1990).
- [22] J. Peng, J. Meng, P. Ring, and S. Q. Zhang, Phys. Rev. C 78, 024313 (2008).
- [23] P. W. Zhao, S. Q. Zhang, J. Peng, H. Z. Liang, P. Ring, and J. Meng, Phys. Lett. B 699, 181 (2011).
- [24] J. Meng, J. Peng, S. Q. Zhang, and P. W. Zhao, Front. Phys. 8, 55 (2013).
- [25] H. Madokoro, J. Meng, M. Matsuzaki, and S. Yamaji, Phys. Rev. C 62, 061301 (2000).
- [26] P. W. Zhao, Phys. Lett. B **773**, 1 (2017).
- [27] L. F. Yu, P. W. Zhao, S. Q. Zhang, P. Ring, and J. Meng, Phys. Rev. C 85, 024318 (2012).
- [28] P. W. Zhao, J. Peng, H. Z. Liang, P. Ring, and J. Meng, Phys. Rev. Lett. 107, 122501 (2011).
- [29] P. W. Zhao, J. Peng, H. Z. Liang, P. Ring, and J. Meng, Phys. Rev. C 85, 054310 (2012).
- [30] P. W. Zhao, N. Itagaki, and J. Meng, Phys. Rev. Lett. **115**, 022501 (2015).
- [31] Z. X. Ren, S. Q. Zhang, P. W. Zhao, N. Itagaki, J. A. Maruhn, and J. Meng, Sci. China Phys. Mech. 62, 112062 (2019).
- [32] J. Meng, J. Peng, S. Q. Zhang, and S.-G. Zhou, Phys. Rev. C 73, 037303 (2006).
- [33] J. Peng, H. Sagawa, S. Q. Zhang, J. M. Yao, Y. Zhang, and J. Meng, Phys. Rev. C 77, 024309 (2008).
- [34] J. M. Yao, B. Qi, S. Q. Zhang, J. Peng, S. Y. Wang, and J. Meng, Phys. Rev. C 79, 067302 (2009).
- [35] J. Li, S. Q. Zhang, and J. Meng, Phys. Rev. C 83, 037301 (2011).
- [36] B. Qi, H. Jia, N. B. Zhang, C. Liu, and S. Y. Wang, Phys. Rev. C 88, 027302 (2013).
- [37] P. Ring and P. Schuck, The Nuclear Many-Body Problem (Springer-Verlag, Berlin, 1980).
- [38] J. Y. Zeng and T. S. Cheng, Nucl. Phys. A 405, 1 (1983).
- [39] D. Rowe, Nuclear Collective Motion (Butler & Tanner Ltd, Frome and London, 1970).
- [40] B. R. Mottelson and J. G. Valatin, Phys. Rev. Lett. 5, 511 (1960).
- [41] J. Meng, J. Y. Guo, L. Liu, and S. Q. Zhang, Front. Phys. China 1, 38 (2006).

- [42] Z. Shi, Z. H. Zhang, Q. B. Chen, S. Q. Zhang, and J. Meng, Phys. Rev. C 97, 034317 (2018).
- [43] J. Y. Zeng, Y. A. Lei, T. H. Jin, and Z. J. Zhao, Phys. Rev. C 50, 746 (1994).
- [44] S. X. Liu, J. Y. Zeng, and E. G. Zhao, Phys. Rev. C 66, 024320 (2002).
- [45] X. T. He, S. X. Liu, S. Y. Yu, J. Y. Zeng, and E. G. Zhao, Euro. Phys. J. A 23, 217 (2005).
- [46] X. Wu, Z. H. Zhang, J. Y. Zeng, and Y. A. Lei, Phys. Rev. C 83, 034323 (2011).
- [47] Z. H. Zhang, P. W. Zhao, J. Meng, J. Y. Zeng, E. G. Zhao, and S.-G. Zhou, Phys. Rev. C 87, 054314 (2013).
- [48] Z. H. Zhang, Phys. Rev. C 94, 034305 (2016).
- [49] S. X. Liu, J. Y. Zeng, and L. Yu, Nucl. Phys. A 735, 77 (2004).
- [50] Z. H. Zhang, X. Wu, Y. A. Lei, and J. Y. Zeng, Nucl. Phys. A 816, 19 (2009).
- [51] Z. H. Zhang, Y. A. Lei, and J. Y. Zeng, Phys. Rev. C 80, 034313 (2009).
- [52] B. H. Li, Z. H. Zhang, and Y. A. Lei, Chin. Phys. C **37**, 014101 (2013).
- [53] Y. C. Li and X. T. He, Sci. China Phys. Mech. 59, 672011 (2016).
- [54] Z. H. Zhang, Nucl. Phys. A **949**, 22 (2016).
- [55] Z. H. Zhang, J. Meng, E. G. Zhao, and S.-G. Zhou, Phys. Rev. C 87, 054308 (2013).
- [56] X. T. He, Z. Z. Ren, S. X. Liu, and E. G. Zhao, Nucl. Phys. A 817, 45 (2009).
- [57] Z. H. Zhang, J. Y. Zeng, E. G. Zhao, and S.-G. Zhou, Phys. Rev. C 83, 011304 (2011).
- [58] Z. H. Zhang, X. T. He, J. Y. Zeng, E. G. Zhao, and S.-G. Zhou, Phys. Rev. C 85, 014324 (2012).
- [59] L. Liu, Z. H. Zhang, and P. W. Zhao, Phys. Rev. C **92**, 044304 (2015).
- [60] H. Molique and J. Dudek, Phys. Rev. C 56, 1795 (1997).
- [61] X. M. Fu, F. R. Xu, J. C. Pei, C. F. Jiao, Y. Shi, Z. H. Zhang, and Y. A. Lei, Phys. Rev. C 87, 044319 (2013).
- [62] N. Pillet, P. Quentin, and J. Libert, Nucl. Phys. A 697, 141 (2002).
- [63] W. Y. Liang, C. F. Jiao, Q. Wu, X. M. Fu, and F. R. Xu, Phys. Rev. C 92, 064325 (2015).
- [64] L. Liu, Phys. Rev. C **99**, 024317 (2019).
- [65] Y. Tian, Z. Y. Ma, and P. Ring, Phys. Lett. B 676, 44 (2009).
- [66] Y. K. Wang, Phys. Rev. C 96, 054324 (2017).
- [67] Y. K. Wang, Phys. Rev. C 97, 064321 (2018).
- [68] A. N. Deacon, S. J. Freeman, R. V. F. Janssens, M. Honma, M. P. Carpenter, P. Chowdhury, T. Lauritsen, C. J. Lister, D. Seweryniak, J. F. Smith *et al.*, Phys. Rev. C 76, 054303 (2007).

- [69] T. Bürvenich, D. G. Madland, J. A. Maruhn, and P.-G. Reinhard, Phys. Rev. C 65, 044308 (2002).
- [70] T. Nikšić, D. Vretenar, and P. Ring, Phys. Rev. C 78, 034318 (2008).
- [71] P. W. Zhao, Z. P. Li, J. M. Yao, and J. Meng, Phys. Rev. C 82, 054319 (2010).
- [72] W. Koepf and P. Ring, Nucl. Phys. A **493**, 61 (1989).
- [73] J. König and P. Ring, Phys. Rev. Lett. **71**, 3079 (1993).
- [74] K. Kaneko, M. Nakano, and M. Matsuzaki, Phys. Lett. B **317**, 261 (1993).
- [75] W. Koepf and P. Ring, Phys. Lett. B 212, 397 (1988).
- [76] J. Dobaczewski and J. Dudek, Comput. Phys. Commun. 102, 166 (1997).
- [77] J. M. Yao, H. Chen, and J. Meng, Phys. Rev. C 74, 024307 (2006).
- [78] T. Nikšić, Z. P. Li, D. Vretenar, L. Próchniak, J. Meng, and P. Ring, Phys. Rev. C 79, 034303 (2009).
- [79] J. Y. Zeng, T. H. Jin, and Z. J. Zhao, Phys. Rev. C 50, 1388 (1994).
- [80] T. Nikšić, P. Ring, D. Vretenar, Y. Tian, and Z. Y. Ma, Phys. Rev. C 81, 054318 (2010).
- [81] T. Nikšić, N. Paar, D. Vretenar, and P. Ring, Comput. Phys. Commun. 185, 1808 (2014).