Late time transitions in the quintessence field and the H_0 tension

Eleonora Di Valentino,^{1,*} Ricardo Z. Ferreira,^{2,†} Luca Visinelli,^{3,2,4,‡} and Ulf Danielsson^{3,§}

¹Jodrell Bank Center for Astrophysics, School of Physics and Astronomy,

University of Manchester, Oxford Road, Manchester, M13 9PL, UK

²Nordita, KTH Royal Institute of Technology and Stockholm University, Roslagstullsbacken 23, 10691 Stockholm, Sweden

³Department of Physics and Astronomy, Uppsala University, Lägerhyddsvägen 1, 75120 Uppsala, Sweden

⁴Gravitation Astroparticle Physics Amsterdam (GRAPPA), Institute for Theoretical Physics Amsterdam and Delta

Institute for Theoretical Physics, University of Amsterdam, Science Park 904, 1098 XH Amsterdam, The Netherlands

(Dated: January 9, 2025)

We consider a quintessence field which transitions from a matter-like to a cosmological constant behavior between recombination and the present time. We aim at easing the tension in the measurement of the present Hubble rate, and we assess the Λ CDM model properly enlarged to include our quintessence field against cosmological observations. The model does not address the scope we proposed. This result allows us to exclude a class of quintessential models as a solution to the tension in the Hubble constant measurements.

I. INTRODUCTION

The nature of dark matter and dark energy remains a completely open question. While we do not lack theoretically well-motivated dark matter models, this is not the case for dark energy. The most minimal solution, a cosmological constant, remains the most appealing possibility although its very small size is difficult to understand from a purely theoretical perspective. In the context of a fundamental theory of quantum gravity, such as string theory, there are also deep conceptual problems related with the cosmological horizon in an accelerating cosmology. In particular, one of the main issues with string theory is its preference for Anti de Sitter (AdS) vacua, which is in sharp contrast with the observational evidence for a positive cosmological constant. Although some solutions with long lived metastable vacua have been proposed [1]. this has recently raised the problem that it is difficult to write self-consistent models of quantum gravity that live in the landscape of the string theory instead of the swampland [2–4].

A way to circumvent such problem is to consider a time-varying dark energy modelled by a slowly rolling quintessence field. However, the simplest quintessence scenarios, a massive scalar field ϕ , requires the field to be extremely light, $m_{\phi} \lesssim 10^{-33}$ eV, thus raising questions about the stability of such a potential. One possibility that moves in this direction relies on an "ultra-light" axion arising within the context of string theory, in the so-called axiverse [5–9]. In Ref. [10] yet another possibility was considered in which the time-dependence of the dark energy component is granted by the expansion in an extra dimension.

In this paper we investigate whether a quintessence field with a rapidly varying transition in the equation of state might alleviate the 4.4σ tension between local measurements of the Hubble constant [11] and the value obtained using the CMB [12] in a Λ CDM scenario. This turns out to be surprisingly difficult. We consider a scalar field ϕ whose equation of state tracks the evolution of cold matter around recombination, transitioning to a generic equation of state $w_{\phi 0}$ at a later time, thus providing a late time "boost" to the expansion, as allowed by the local measurements of H_0 and BAO data [13]. We find that there is hardly any effect on the discrepancy between the different measurements of the Hubble constant. Our results suggest, in line with earlier work on the subject [14– 20], that the resolution to the problem needs to be found in the early Universe, possibly through a modified sound horizon at recombination (see *e.g.* Refs. [21–23]).

One example of an explicit realisation of this dark matter to dark energy transition is to consider that the massive field ϕ contains metastable minima at the bottom of its potential. These minima could naturally come from higher harmonic corrections, other instanton contributions or simply thermal effects [24–29]. The field initially oscillates in its potential, behaving as a matter fluid with equation of state $w_{\phi} \simeq 0$. When the amplitude of the oscillations becomes comparable to the size of the barriers, the field gets trapped in one of those minima and starts acting as a dark energy fluid with $w_{\phi} \simeq -1$, until it eventually jumps/tunnels to the next minima. This is an entertaining possibility with peculiar predictions such as bubble formation or enhanced dark energy perturbations, which might be detectable in future dark energy surveys [12].

This work is organised as follows. In Sec. II we provide the details for the phenomenological model that is later considered in the data analysis, and we describe an explicit realization of such a phenomenological description in a particle physics model. In Sec. III we provide the relevant equations for the background and perturbations used in the numerical analysis, which is described in Sec. IV along with the datasets used and the parameter space explored. Results are presented in Sec. V. We conclude with the final remarks in Sec. VI.

^{*} Electronic address: eleonora.divalentino@manchester.ac.uk

[†] Electronic address: ricardo.zambujal@su.se

[‡] Electronic address: luca.visinelli@physics.uu.se

[§] Electronic address: ulf.danielsson@physics.uu.se

II. THE MODEL

A. Modelling the quintessence phenomenology

We consider a scenario in which the equation of state of a quintessential field transitions from being matterlike, tracking the evolution of cold dark matter, to that of a fluid with equation of state $w_{\phi 0}$ at later times. The simplest parametrisation of such a behaviour is depicted by the following evolution of the energy density in the quintessence field

where $\Theta(x)$ is the Heaviside step function on the variable x, $\rho_{\phi,0}$ is the value of ρ_{ϕ} at present time and we assumed an instantaneous freezing of the oscillations of the field ϕ at the time of the transition, where the scale factor is a_* .

Instead of the parametrisation in Eq. (1), we model a smoother transition by considering the effective equation of state

$$w_{\phi \,\mathrm{eff}}(a) = \frac{w_{\phi 0}}{1 + \left(\frac{a}{a_*}\right)^{-\frac{2}{\Delta}}},$$
 (2)

where the scale factor a_* controls the time of the transition and the constant Δ defines its duration, so that a shorter Δ corresponds to a shorter transition period. In Fig. 1 we show the evolution of the equation of state in Eq. (2) for $w_{\phi 0} = -1$ and for different choices of the parameters $a_* = 10^{-1}$ (red), $a_* = 10^{-2}$ (black), and $a_* = 10^{-3}$ (blue). The smaller the value of a_* , the earlier the transition occurs. For $a_* = 10^{-2}$ we also show the evolution for different choices of the width $\Delta = 1$ (dotted black), $\Delta = 0.5$ (solid black), and $\Delta = 0.25$ (dashed black). A smaller value of Δ corresponds to a sharper transition.

Integrating the non-interacting continuity equation for ρ_{ϕ} with the effective equation of state in Eq. (2) gives

$$\rho_{\phi} = \rho_{\phi,0} \left(\frac{a}{a_0}\right)^{-3(1+w_{\phi0})} \left[\frac{1+\left(\frac{a_0}{a_*}\right)^{-\frac{2}{\Delta}}}{1+\left(\frac{a}{a_*}\right)^{-\frac{2}{\Delta}}}\right]^{\frac{3\Delta w_{\phi0}}{2}}, \quad (3)$$

where a_0 and $\rho_{\phi,0}$ are the present value of the scale factor and of the energy density in quintessence, respectively. In the following we fix $a_0 = 1$. The expression in Eq. (3) shows the correct behaviour $\rho_{\phi} \propto a^{-3}$ for $a \ll a_*$ and $a^{-3(1+w_{\phi 0})}$ for $a \gg a_*$. In Fig. 2 we show the evolution of the energy density $\rho_{\phi}/\rho_{\phi,0}$ as a function of the scale factor a, for the same parameters used in Fig. 1. In this work, we assess the validity of the quintessence model described by the equation of state in Eq. (2) against various datasets, as we discuss in depth in Sec. IV below. The same set of equations has been used for other

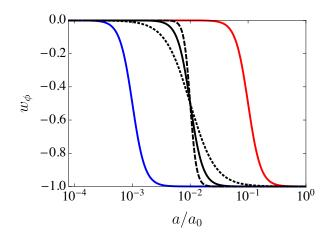


FIG. 1. The equation of state $w_{\phi \text{ eff}}(a)$ in Eq. (2) as a function of the scale factor a, for different values of the parameters a_* and Δ . See the text for additional details.

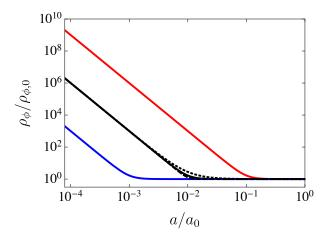


FIG. 2. The energy density of the quintessence field $\rho_{\phi \text{ eff}}(a)$ in Eq. (3) as a function of the scale factor a, for the same values of the parameters a_* and Δ as in Fig. 1. See the text for additional details.

works in which the interaction between the dark matter and the dark energy is constrained [30], as well as in models of "Early Dark Energy" [14], dark energy with a phantom-like equation of state [31, 32], interacting dark energy [33, 34], or vacuum phase transitions [35, 36]. The model we present here is complementary to the Early Dark Energy model of Ref. [14], in which a quintessence field that behaves as a cosmological constant at early times transitions to a matter-like or radiation-like behaviour today.

B. An explicit realisation of the model

There are several ways in which the field can get trapped in a metastable vacua. Here we discuss one possible implementation of the model where we add an ex-

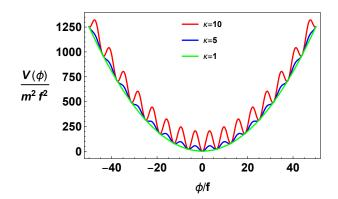


FIG. 3. The potential $V(\phi)$ in units of $(mf)^2$, as a function of the field configuration in units of the energy scale f. The coloring labels the different values of the parameter $\kappa = \Lambda^2/mf$ considered.

tra scalar field ϕ of mass m on top of the content of the Λ CDM model. The scalar field Lagrangian is given by

$$\mathcal{L} = -\frac{1}{2}\partial_{\mu}\phi\partial^{\mu}\phi - V(\phi), \qquad (4)$$

$$V(\phi) = \frac{1}{2}m^2\phi^2 + V_{\rm osc}(\phi)\,, \tag{5}$$

thus enforcing the scalar field to satisfy the Klein-Gordon equation

$$\ddot{\phi} + 3H\dot{\phi} - \nabla^2\phi + m^2\phi + \frac{\partial V_{\rm osc}}{\partial\phi} = 0.$$
 (6)

Motivated by the instanton and monodromy corrections to axion-like potentials we consider [24-26]

$$V_{\rm osc}(\phi) = \Lambda^4 \left[1 - \cos\left(\frac{\phi}{f}\right) \right] \,, \tag{7}$$

where the quantity Λ is a free parameter which controls the height of the perturbations over the quadratic potential, and f controls the field excursion. We show the shape of the potential $V(\phi)$ in Fig. 3 for different values of the parameter $\kappa = \Lambda^2/(mf)$ which is approximately equal to half the number of metastable minima in the potential.

The field gets trapped in one of the metastable minima whenever the mass correction induced by the potential $V_{\rm osc}(\phi)$ is large [26], i.e.

$$M^{2} = (1 + \kappa^{2})m^{2} \gg m^{2}.$$
 (8)

In Fig. 4 we show the numerical evaluation of Eq. 6 for the homogeneous mode of ϕ using the potential given in Eq. 7. We fixed initial conditions such that $\phi(t_i) = \phi_0$ and $\dot{\phi}(t_i) = -m\phi_0$ and used $\kappa \in \{5, 10, 20\}$. The evolution of the energy density of the quintessence field shows a transition at a critical time t_* . For $t \leq t_*$, the scalar field oscillates in the quadratic part of the potential, behaving as a massive scalar field with $\rho_{\phi} \propto a^{-3}$. At this stage, the effective equation of state for the quintessential component is $w_{\phi} \approx 0$ when averaged over many oscillations.

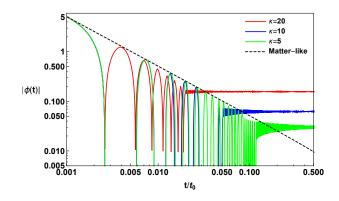


FIG. 4. Time evolution of the absolute value of $\phi(t)/f$ as a function of t/t_* , for different values of κ . The dashed lines show the values of Λ^2/m for each value of κ considered. The dotted line is a fit to a matter-like behavior, for which $\phi \propto a^{-3/2}$.

For $t \gtrsim t_*$, the oscillatory corrections to the potential become important and the field becomes trapped in one of the metastable minima behaving from then on as a cosmological constant with $w_{\phi} \simeq -1$.

Let us now investigate the range of parameters where this transition from dark matter to dark energy is efficient. The typical energy of the metastable vacua is $\rho \sim \Lambda^4$. Therefore, in order for the field to be a significant component of the present dark energy density $\Lambda^4 \sim (0.1 \text{ meV})^4$. The condition $\kappa \gg 1$ translates into $\sqrt{mf} \ll 0.1 \text{ meV}$. For example, for a scalar field which begins oscillating at matter-radiation equality, $m \sim H_{\rm eq} \sim 10^{-28} \,\text{eV}$, the previous condition requires $f \ll 10^{11} \,\text{GeV}$. More massive fields would require even smaller energy scales f.

A second important constraint on this class of models arises from considering the tunneling of the ϕ field through the potential barrier. In fact, if the field is able to tunnel or jump the barrier, for example due to the inherent quantum fluctuations, it would generate a bubble of a lower energy vacuum. If the tunneling rate is large, $\Gamma_{\text{tunneling}} \gg H$, bubbles would collide and end precociously the dark energy stage which we have assumed. In A we estimate the tunneling rates and find that if the field inherits an adiabatic spectrum of perturbations from inflation then the Hubble rate at the transition, H_* , needs to satisfy

$$\frac{H_*}{H_{\rm eq}} \gtrsim 7 \times 10^{-4} \left(\frac{M}{H_{\rm eq}}\right)^{3/5} ,\qquad(9)$$

in order for the field not to tunnel before the present time.

In the data analysis discussed in Sec. IV below, we have not implemented the constraint in Eq. (9) since it is associated with this particular realization of the model.

III. BACKGROUND AND PERTURBATIONS

In this section we provide the basic equations describing the evolution of both the background and the perturbations of the components that determine the expansion rate of the universe.

Α. Background

We work in the homogeneous, isotropic, and flat Friedmann-Lemaître-Robertson-Walker (FLRW) metric with line element

$$ds^2 = -dt^2 + a^2(t)d\mathbf{x}^2,$$
 (10)

where t measures the cosmic time, \mathbf{x} is the vector of spatial coordinates, and a(t) is the scale factor. The Hubble rate is defined as $H = \dot{a}/a$, where a dot indicates a derivation with respect to cosmic time. In this metric, the Friedmann equations for a homogeneous and isotropic universe read

$$H^2 \equiv \left(\frac{\dot{a}}{a}\right)^2 = \frac{\rho}{3M_{\rm PL}^2} = \frac{1}{3M_{\rm PL}^2} \sum_i \rho_i, \qquad (11)$$

$$\dot{H} = -\frac{1}{2M_{\rm PL}^2} \sum_i (1+w_i) \ \rho_i, \tag{12}$$

where $M_{\rm PL} = (8\pi G_N)^{-1/2}$ is the reduced Planck mass given in terms of Newton's constant G_N . In the fluid description, we consider the energy density ρ_i of the *i*-th component, with the index i running over the set

$$i \in \mathcal{S} = \{b, c, R, \Lambda, \phi\},\tag{13}$$

corresponding to baryons (b), dark matter (c), radiation (R), cosmological constant (Λ) , and the quintessence field (ϕ) . Each component of the energy density satisfies the non-interacting continuity equation

$$\dot{\rho}_i + 3H(p_i + \rho_i) = 0, \tag{14}$$

with pressure p_i and equation of state $w_i = p_i/\rho_i$. We have assumed that from the period at which recombination occurs until present time, the different components have contributed to the expansion rate of the universe with $w_b = w_c = 0$ for matter, $w_R = 1/3$ for radiation, $w_{\Lambda} = -1$ for the cosmological constant. In general, the equation of state for the quintessence field reads

$$w_{\phi} = \frac{p_{\phi}}{\rho_{\phi}} = \frac{\frac{1}{2}\phi^2 - V(\phi)}{\frac{1}{2}\dot{\phi}^2 + V(\phi)},$$
(15)

so that it evolves with time within the range $w_{\phi} \in$ [-1, 1]. In the numerical analysis, we effectively describe the equation of state for the quintessence fluid through Eq. (2), setting $w_{\phi} = w_{\phi \text{eff}}(a)$. The pressure and the energy density in the quintessence field are respectively the numerator and the denominator in Eq. (15). The sum of all continuity equations can be rephrased to express the conservation law for the total energy density $\rho \equiv \sum \rho_i$, as

$$\dot{\rho} = -3H(1+w_{\text{eff}})\rho$$
, (16)

$$w_{\text{eff}} \equiv \frac{\sum_{i} w_{i} \rho_{i}}{\sum_{i} \rho_{i}} \,. \tag{17}$$

For future convenience, we define the fractional energy density contribution for each fluid at present time $\Omega_i \equiv$ $\rho_i/\rho_{\rm crit}$, in units of the present critical energy density $\rho_{\rm crit} = 3M_{\rm PL}^2 H_0^2$. We also define the rescaled Hubble rate $h = H_0/100 \,\mathrm{km \, s^{-1} \, Mpc^{-1}}$.

In Fig. 5 we plot the energy density in the quintessence field (black solid line), matter (blue dashed line) and radiation (red dotted line) as a function of the scale factor a. In order to plot the evolution of the various energy contents, we have accounted for the constraint that expresses the energy content in matter today as

$$\Omega_M \equiv \Omega_b + \Omega_c = 1 - \Omega_\phi - \Omega_R - \Omega_\Lambda.$$
(18)

In order to plot the results in Fig. 5 we have also set to zero the cosmological constant $\Omega_{\Lambda} = 0$, and we have fixed the present contribution to the total energy budget of the quintessence field and of radiation respectively to $\Omega_{\phi} = 0.7$ and $\Omega_R = 5 \times 10^{-5}$. These choices are not implemented further in our data analyses of Sec. V, where only the consistency relation in Eq. (18) takes place. The energy density in the quintessence field in Fig. 5 is described by Eq. (3) in which, for illustrative purpose, we have set $\Delta = 0.5$, $a_* = 10^{-1}$, $f_L = 0$, and $w_{\phi 0} = -1$, so that the quintessence field tracks the dark matter behaviour from recombination upon transitioning to a behaviour like that of a cosmological constant around the scale factor a_* . The black line in Fig. 5 describing the quintessence field mimics the behaviour of the particle physics model shown in Fig. 4 as the solution to the Klein-Gordon Eq. (6). A different choice of the parameters describing the quintessence field leads to a modified cosmological history. Fig. 6 shows the evolution of the energy densities for a non-zero and negative cosmological constant $\Omega_{\Lambda} = -1$, so that we have fixed the present contribution in the dark energy sector (quintessence plus cosmological constant) as $\Omega_{\phi} + \Omega_{\Lambda} = 0.7$. Additionally, we have set $\Delta = 2$, $a_* = 10^{-2}$, $f_L = -1$, and $w_{\phi 0} = -1$. These numerical values are chosen for illustrative purpose and do not enter the MCMC analysis described in Sec. V. The effect of a larger width $\Delta = 2$ is expressed in a prolonged transition period of the quintessence field in Fig. 6 (solid black line) with respect to what obtained in Fig. 5 with $\Delta = 2$. In addition, the transition in the second example occurs earlier since a_* is smaller, and the quintessence field today reaches a larger value since it has to balance out the negative contribution of the cosmological constant in order to reproduced the observed accelerated expansion rate today.

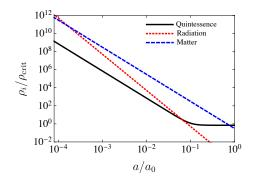


FIG. 5. Evolution of the energy density in the quintessence field (black solid line), radiation (red dotted line), and matter (blue dashed line), as a function of the scale factor a. The quintessence field is described by the equation of state in Eq. (2) with $\Delta = 0.5$, $a_* = 10^{-1}$, $f_L = 0$, and $w_{\phi 0} = -1$, see the text for additional detail. For each species *i*, the corresponding energy density ρ_i is measured in units of the present critical density $\rho_{\rm crit} = 3M_{\rm PL}^2 H_0^2$.

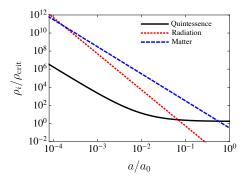


FIG. 6. Same as Fig. 5, with the parameters $\Delta = 2$, $a_* = 10^{-2}$, $f_L = -1$, and $w_{\phi 0} = -1$, see the text for additional detail.

B. Perturbations

The linear perturbations in the quintessence field evolve according to the perturbed Klein-Gordon Eq. (6). We consider the fluid counterpart of the Klein-Gordon equation by averaging over the field oscillations, since the oscillations of the scalar field occur on a much shorter timescale than a Hubble time [37]. Here, the expressions describing perturbations are expressed in the synchronous gauge [38–40], in which the perturbations over the FLRW metric in Eq. (10) depend on the tensor h_{ij} in the conformal time τ as

$$ds^{2} = a^{2}(\tau) \left[-d\tau^{2} + (\delta_{ij} + h_{ij}) dx^{i} dx^{j} \right].$$
(19)

In the synchronous gauge, the equations governing the evolution of density and bulk velocity perturbations in the quintessence field can be written in terms of fluid variables as [41]

$$\delta_{\phi}' = -3\mathcal{H} \left(c_{s,\phi}^2 - w_{\phi} \right) \delta_{\phi} - 9\mathcal{H}^2 \left(c_{s,\phi}^2 - c_{a,\phi}^2 \right) \frac{\theta_{\phi}}{k^2} - \theta_{\phi} - 3(1 + w_{\phi}) h', \tag{20}$$
$$\theta_{\phi}' = - \left(1 - 3 \left(c_{s,\phi}^2 - c_{a,\phi}^2 + w_{\phi} \right) \right) \mathcal{H} \theta_{\phi} + c_{s,\phi}^2 k^2 \delta_{\phi}, \tag{21}$$

where a prime indicates a derivative with respect to conformal time τ , with $\mathcal{H} \equiv a'/a$. For the quintessence model we implemented the effective sound speed $c_{s,\phi}^2 \equiv \partial p_{\phi}/\partial \rho_{\phi}$ which might differ from one. We have also defined the adiabatic sound speed, which depends only on background quantities, as

$$c_{a,\phi}^{2} \equiv \frac{p_{\phi}'}{\rho_{\phi}'} = w_{\phi} - \frac{w_{\phi}'}{3\mathcal{H}(1+w_{\phi})},$$
 (22)

while we defined $\theta_{\phi} = (1 + w_{\phi})kv_{\phi}$, in terms of the bulk velocity v_{ϕ} .

We have included the effects arising from the interacting fluids [42-50] in the synchronous gauge. The momentum transfer is zero in the rest frame of the dark matter component. We adopt adiabatic initial conditions for the quintessence component [44, 45, 51, 52], as well as for all the other constituents that show up in the set in Eq. (13) [39]. The evolution of baryons, cold dark matter, radiation, and neutrinos are accounted for by the Boltzmann scheme we introduce in Sec. IV.

IV. METHOD

To better address the change in the cosmological analvsis due to the presence of the additional quintessence field, we have modified the publicly available numerical Boltzmann solver code CAMB [53] by implementing the relevant equations for our purpose. We perform a Monte Carlo Markov Chain (MCMC) analysis using the August 2018 version of the publicly available package CosmoMC [54], modified to include the additional parameters that define the theory, namely the scale factor a_* , the fraction of the energy density in quintessence field $f_L = \rho_{\phi,0}/\rho_{\Lambda}$ and the duration of the transition Δ . CosmoMC includes the support for the *Planck* data release 2015 Likelihood Code [55] (see http://cosmologist.info/cosmomc/) and implements an efficient sampling by using the fast/slow parameter decorrelations [56]. When performing the MCMC analysis, we have taken into account the BBN consistency to calculate the primordial abundances of helium and deuterium based on $\Omega_b h^2$ and ΔN_{eff} . However, in the code we have not included any extra contribution to ΔN_{eff} , while $\Omega_b h^2$ is modified with respect to the ΛCDM value by the presence of the quintessence field as an extra DM contribution during recombination.

As a baseline, we consider a total of seven parameters varying independently: the six parameters of the standard Λ CDM model (the baryon $\Omega_{\rm b}h^2$ and cold dark matter $\Omega_{\rm c}h^2$ energy densities, the ratio between the sound

Parameter	Prior
$\Omega_{ m b} h^2$	[0.005, 0.1]
$\Omega_{ m c} h^2$	[0.001,0.99]
$ heta_{ m MC}$	[0.5,10]
au	[0.01,0.8]
$\log_{10}(10^{10}A_s)$	[2, 4]
n_s	[0.8,1.2]
f_L	[0,1]
$\log(a_*)$	[-4, 0]
Δ	[0.1,1]
$w_{\phi 0}$	[-1, 1]
$\Sigma m_{ u}$	[0,5]
$N_{ m eff}$	[0.05,10]

TABLE I. Flat priors on the cosmological parameters assumed in this paper.

horizon and the angular diameter distance $\theta_{\rm MC}$, the reionization optical depth τ , the amplitude $\log_{10}(10^{10}A_{\rm s})$ and the scalar spectral index $n_{\rm s}$ of the primordial scalar spectrum, and $\log_{10}(a_*)$). As a second step, in order to test the robustness of our assumptions, we add two more parameters defining the model we are exploring here: f_L and Δ . Finally, we consider some standard extension of the Λ CDM model like the dark energy equation of state $w_{\phi 0}$ or the neutrino sector parameters, i.e. the total neutrino mass Σm_{ν} and the neutrino effective number $N_{\rm eff}$. In all our cases we also vary the foreground parameters as described in Refs. [55, 57]. All the parameters considered in this paper are varying in a range of flat conservative priors listed in Table I.

The publicly available datasets we analysed in this work are:

- *Planck*: the full range of the Cosmic Microwave Background measurements from *Planck* 2015, which include the temperature and polarization power spectra data [55].
- Lensing: the 2018 *Planck* measurements of the CMB lensing potential power spectrum $C_{\ell}^{\phi\phi}$ [58].
- BAO: the baryon acoustic oscillations distance measurements given by the 6dFGS [59], SDSS-MGS [60], and BOSS DR12 [61] surveys, as adopted by the *Planck* collaboration [58].
- DES: the first-year of the Dark Energy Survey lensing cosmic shear measurements [62–64], as implemented by the *Planck* collaboration [58].
- Pantheon: the most latest compilation of Supernovae Type Ia data comprising 1048 data points [65].

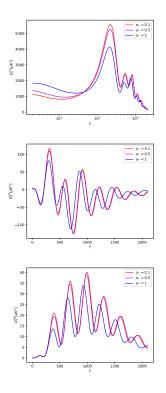


FIG. 7. Temperature and polarization power spectra obtained by varying a_* and fixing $f_L = 0.7$ and $\Delta = 0.2$. By increasing a_* there is a shift of the peaks in the damping tail of the temperature spectrum and in the polarization spectra towards lower multipoles, a suppression of the amplitude of the peaks, and an enhancement of the low- ℓ tail in TT.

We decided in this work not to use the gaussian prior on the Hubble constant as measured by SH0ES [11], because, as we will see in the next section, the Hubble constant obtained within this model is always in tension with SH0ES at more than 3σ .

We can see the qualitative effect of varying the parameters of the model $(a_*, f_L \text{ and } \Delta)$ on the temperature and polarization power spectra in Figs. 7, 8 and 9. In Fig. 7 we observe that by increasing a_* we have a shift of the peaks in the damping tail of the temperature spectrum and in the polarization spectra towards lower multipoles, a suppression of the amplitude of the peaks, and an enhancement of the low- ℓ tail in TT. For values of $a_* < 10^{-1}$ the spectra are almost indistinguishable, so we don't show them in the plots. In Fig. 8 we can see that the effect of f_L is very small, while in Fig. 9 we have that increasing Δ the main effect is in the suppression of the low- ℓ tail in TT. The effects of decreasing f_L and Δ are similar because when either decrease, the amount of dark matter at recombination increases.

V. RESULTS

We now present the results of our analyses combining the *Planck* data with the cosmological probes considered

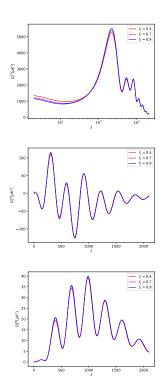


FIG. 8. Temperature and polarization power spectra obtained by varying f_L and fixing $a_* = 0.4$ and $\Delta = 0.2$. The effect of f_L is very small.

in this work. We have considered four different analyses, in which we vary I) a_* alone, see Table II, II) a_* , Δ , and f_L , see Table III, III) a_* and $w_{\phi 0}$, see Table IV, and IV) a_* and $w_{\phi 0}$ plus the total neutrino mass Σm_{ν} and the number of relativistic degrees of freedom $N_{\rm eff}$, see Table V. For each table, we show the 68% confidence level (CL) limits on the cosmological parameters and we consider different combinations of the datasets used, with increased level of complexity. Moreover, we display the 2-D contours at 68% CL and 95% CL as well as the 1-D posterior distributions of some selected parameters in Figs. 10, 11, 12 and 13.

The first thing that we can notice when looking at the Table II is that the constraints on the cosmological parameters from *Planck* alone are exactly the ones obtained considering a Λ CDM model [57]. In fact, the analysis only leads to an upper limit for the quantity $\log_{10}(a_*)$ that is around $a_* < 10^{-1}$ at 95% CL. This result can be understood by looking at the effect on the temperature and polarization power spectra obtained by varying a_* and showed in Fig. 7, that are almost indistinguishable for $a_* < 10^{-1}$, providing the same fit of the CMB data. Moreover, the new parameter a_* is not correlated with the other cosmological parameters, and in particular with H_0 and $S_8 \equiv \sigma_8 \sqrt{\Omega_m/0.3}$, as we can see in Fig. 10. Therefore, the introduction of a quintessence model with an effective equation of state parametrized by Eq. 2 does not help in relieving the well known ten-

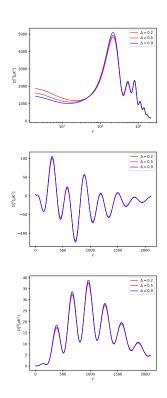


FIG. 9. Temperature and polarization power spectra obtained by varying Δ and fixing $a_* = 0.7$ and $f_L = 0.7$. By increasing Δ the main effect is in the suppression of the low- ℓ tail in TT.

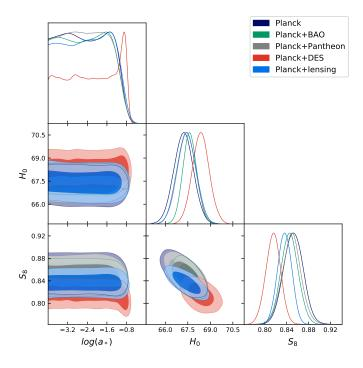


FIG. 10. 2-D contours at 68% CL and 95% CL, and 1-D posterior distributions on some selected cosmological parameters, obtained by fixing $f_L = 1$ and $\Delta = 0.5$.

sions between the Planck measures in a ΛCDM scenario

Parameters	Planck	Planck	Planck	Planck	Planck
1 diamotoro	1 000000	+BAO	+Pantheon	+DES	+ lensing
$\Omega_b h^2$	0.02224 ± 0.00016	0.02230 ± 0.00014	0.02226 ± 0.00015	0.02241 ± 0.00015	0.02225 ± 0.00015
$\Omega_c h^2$	0.1199 ± 0.0014	0.1190 ± 0.0010	0.1195 ± 0.0013	0.1173 ± 0.0012	0.1194 ± 0.0014
au	0.078 ± 0.017	0.083 ± 0.016	0.081 ± 0.017	0.075 ± 0.017	0.067 ± 0.013
n_s	0.9642 ± 0.0047	0.9668 ± 0.0040	0.9653 ± 0.0045	0.9695 ± 0.0047	0.9648 ± 0.0045
$\ln(10^{10}A_s)$	3.092 ± 0.033	3.100 ± 0.031	3.095 ± 0.032	3.079 ± 0.032	3.068 ± 0.025
σ_8	0.830 ± 0.013	0.831 ± 0.013	0.830 ± 0.013	$0.815^{+0.013}_{-0.012}$	0.8185 ± 0.0087
$H_0[\rm km/s/Mpc]$	67.22 ± 0.64	67.64 ± 0.47	67.41 ± 0.60	68.37 ± 0.56	67.42 ± 0.62
S_8	0.852 ± 0.018	0.845 ± 0.016	0.849 ± 0.017	0.815 ± 0.014	0.836 ± 0.013
$\log_{10}(a_*)$	< -1.07	< -1.09	< -1.08	< -0.812	< -1.01

TABLE II. Measurements at 68% CL errors on the cosmological parameters using different combinations of the cosmological datasets considered here, obtained by fixing $f_L = 1$ and $\Delta = 0.5$. The upper limits of $\log_{10}(a_*)$ are instead at 95% CL.

and SH0ES [11] on the Hubble constant, and *Planck* and the cosmic shear data KiDS-450 [66–68], DES [62, 63] and CFHTLenS [69–71] on S_8 [72].

The comparison between the different combination of datasets shows that the constraints on a_* and on the parameters of the Λ CDM model are almost the same also when considering different observables. The most different bounds we have, slightly shifted with respect to the other cases but always in agreement with them, are those obtained from *Planck* + DES. This is true for all the extended model considered in this work.

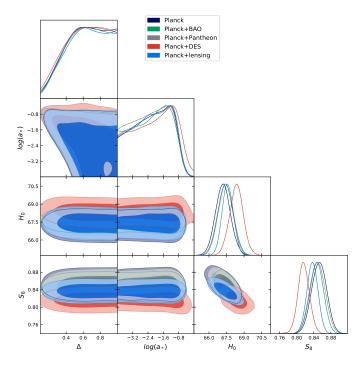


FIG. 11. 2-D contours at 68% CL and 95% CL, and 1-D posterior distributions on some selected cosmological parameters, obtained by varying also f_L and Δ .

Since in the baseline model we fix $f_L = 1$ and $\Delta = 0.5$, we tested the robustness of our results by letting free to vary these two additional parameters of the model. We can see in Table III the results obtained in this way. Also in this case we can notice that the constraints on the

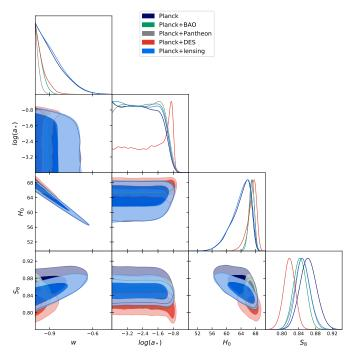


FIG. 12. 2-D contours at 68% CL and 95% CL, and 1-D posterior distributions on some selected cosmological parameters, obtained by considering a dark energy equation of state free to vary.

cosmological parameters from *Planck* alone are exactly the ones obtained considering a Λ CDM model, and the previous case with f_L and Δ fixed. However, while f_L is completely unconstrained for all the combination of datasets considered in this work, we find now a constraint at 68% CL for $\log_{10}(a_*)$, thanks to its slight correlation with Δ , as we can see in Fig. 11. Also in this case, these new parameters f_L and Δ do not correlate with H_0 and S_8 , as we can see in Fig. 11, and therefore do not alleviate the tensions between *Planck* and the other cosmological probes.

In order to test the stability of our results, we tested the addition of a quintessence dark energy equation of state free to vary. In this case we fixed again $f_L = 1$ and $\Delta = 0.5$, because they do not add any additional infor-

Parameters	Planck	Planck	Planck	Planck	Planck
		+BAO	+Pantheon	+ DES	+ lensing
$\Omega_b h^2$	0.02223 ± 0.00015	0.02229 ± 0.00014	0.02226 ± 0.00015	0.02240 ± 0.00015	0.02225 ± 0.00016
$\Omega_c h^2$	0.1199 ± 0.0014	0.1190 ± 0.0011	0.1194 ± 0.0014	0.1172 ± 0.0013	0.1194 ± 0.0014
au	0.078 ± 0.017	0.083 ± 0.017	0.081 ± 0.017	0.075 ± 0.017	0.067 ± 0.014
n_s	0.9641 ± 0.0048	0.9662 ± 0.0041	0.9654 ± 0.0046	0.9696 ± 0.0046	0.9649 ± 0.0047
$\ln(10^{10}A_s)$	3.092 ± 0.033	3.100 ± 0.033	3.096 ± 0.033	3.078 ± 0.032	3.068 ± 0.026
σ_8	0.830 ± 0.013	0.831 ± 0.013	0.831 ± 0.013	0.816 ± 0.012	0.8188 ± 0.0091
$H_0[\rm km/s/Mpc]$	67.20 ± 0.64	67.60 ± 0.47	67.42 ± 0.62	68.35 ± 0.59	67.41 ± 0.65
S_8	0.852 ± 0.017	0.846 ± 0.016	0.849 ± 0.017	0.816 ± 0.013	0.837 ± 0.013
f_L	unconstrained	unconstrained	unconstrained	unconstrained	unconstrained
Δ	> 0.250	> 0.250	> 0.261	> 0.238	> 0.254
$\log_{10}(a_*)$	$-2.2^{+1.3}_{-0.8}$	$2.2^{+1.3}_{-0.8}$	$2.3^{+1.3}_{-0.8}$	$-2.06^{+1.4}_{-0.9}$	$-2.2^{+1.3}_{-0.8}$

TABLE III. Measurements at 68% CL errors on the cosmological parameters using different combinations of the cosmological datasets considered here. The lower limits of Δ are instead at 95% CL.

Parameters	Planck	Planck	Planck	Planck	Planck
		+BAO	+Pantheon	+ DES	+ lensing
$\Omega_b h^2$	0.02221 ± 0.00016	0.02234 ± 0.00014	0.02228 ± 0.00014	0.02241 ± 0.00015	0.02223 ± 0.00016
$\Omega_c h^2$	0.1201 ± 0.0015	0.1184 ± 0.0011	0.1193 ± 0.0014	0.1173 ± 0.0012	0.1197 ± 0.0014
au	0.080 ± 0.017	0.086 ± 0.017	0.082 ± 0.017	0.075 ± 0.017	0.071 ± 0.014
n_s	0.9639 ± 0.0048	0.9680 ± 0.0042	0.9656 ± 0.0048	0.9693 ± 0.0048	0.9644 ± 0.0047
$\ln(10^{10}A_s)$	3.096 ± 0.033	3.104 ± 0.032	3.097 ± 0.033	3.079 ± 0.033	3.077 ± 0.026
σ_8	$0.798^{+0.034}_{-0.019}$	0.821 ± 0.015	0.825 ± 0.014	$0.818^{+0.020}_{-0.014}$	$0.789^{+0.030}_{-0.016}$
$H_0[{\rm km/s/Mpc}]$	$0.798^{+0.034}_{-0.019}\\63.9^{+3.3}_{-1.5}$	$66.86\substack{+0.89\\-0.59}$	$66.92^{+0.79}_{-0.69}$	$67.0^{+1.6}_{-0.8}$	$0.789^{+0.030}_{-0.016}\\63.9^{+3.4}_{-1.5}$
S_8	0.863 ± 0.020	0.843 ± 0.015	0.848 ± 0.017	0.818 ± 0.014	$0.851^{+0.016}_{-0.018}$
$w_{\phi 0}$	< -0.709	< -0.912	< -0.945	< -0.872	< -0.707
$\log_{10}(a_{*})$	< -1.14	< -1.10	< -1.06	$-2.1^{+1.4}_{-1.7}$	< -1.11

TABLE IV. Measurements at 68% CL errors on the cosmological parameters using different combinations of the cosmological datasets considered here, considering a free dark energy equation of state. The upper limits of w and $\log_{10}(a_*)$ are instead at 95% CL.

mation, and these values are perfectly consistent within one standard deviation with our findings in the previous case. We can see in Table IV the results obtained for this extended scenario. In this case we have just an upper limits for both $w_{\phi 0}$ and $\log_{10}(a_*)$. However, because of the strong anti-correlation between $w_{\phi 0}$ and H_0 , we find a shift of the Hubble constant towards lower values, increasing the tension with *Planck* and the local measurements from SH0ES [11]. Moreover, we have an indication at one standard deviation for $\log_{10}(a_*)$ for the *Planck*+DES combination.

As a final step, we investigated the effect of our model on the parameters of the neutrino sector, in particular the total neutrino mass Σm_{ν} and the number of relativistic degrees of freedom N_{eff} in Table V. Again, we only find an upper limit for the quantities $w_{\phi 0}$, Σm_{ν} and $\log_{10}(a_*)$, while N_{eff} is perfectly in agreement with its standard value 3.046 [73, 74]. Due to the anti-correlation between $w_{\phi 0}$ and H_0 and Σm_{ν} and H_0 , we find a further shift of the Hubble constant towards lower values, increasing the tension with *Planck* and the local measurements [11]. Also in this extended scenario, we notice an indication at one standard deviation for $\log_{10}(a_*)$ for the *Planck*+DES combination.

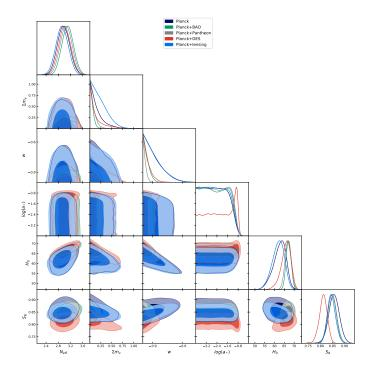


FIG. 13. 2-D contours at 68% CL and 95% CL, and 1-D posterior distributions on some selected cosmological parameters, obtained by considering a dark energy equation of state and the neutrino parameters free to vary.

Parameters	Planck	Planck +BAO	Planck +Pantheon	Planck +DES	Planck + lensing
$\Omega_b h^2$	0.02211 ± 0.00025	0.02237 ± 0.00020	0.02229 ± 0.00023	0.02234 ± 0.00024	
$\Omega_c h^2$	0.1193 ± 0.0031	0.1195 ± 0.0031	0.1194 ± 0.0031	0.1170 ± 0.0029	0.1185 ± 0.0031
au	0.081 ± 0.018	0.087 ± 0.017	0.083 ± 0.018	0.075 ± 0.017	0.077 ± 0.017
n_s	0.9601 ± 0.0098	0.9699 ± 0.0082	0.9662 ± 0.0092	0.9671 ± 0.0094	0.9579 ± 0.0098
$\ln(10^{10}A_{s})$	3.094 ± 0.038	3.108 ± 0.036	3.100 ± 0.038	3.078 ± 0.038	3.085 ± 0.036
σ_8	$0.776^{+0.049}_{-0.029}$	0.827 ± 0.019	$0.824^{+0.022}_{-0.020}$	$0.720^{+0.045}_{-0.021}$	$0.758^{+0.042}_{-0.029}$
$H_0 \; [\rm km/s/Mpc]$	$62.6^{+3.7}_{-2.5}$	67.2 ± 1.3	66.9 ± 1.5	$65.8^{+2.8}_{-2.0}$	$61.8^{+3.5}_{-2.7}$
S_8	0.857 ± 0.022	0.848 ± 0.017	0.849 ± 0.018	$0.812^{+0.018}_{-0.015}$	$0.846_{-0.018}^{+0.015}$
$w_{\phi 0}$	< -0.703	< -0.903	< -0.946	< -0.867	< -0.712
$\Sigma m_{\nu} [eV]$	< 0.516	< 0.136	< 0.215	< 0.549	< 0.564
N_{eff}	2.97 ± 0.20	3.11 ± 0.19	3.06 ± 0.20	3.01 ± 0.20	2.92 ± 0.20
$\log_{10}(a_*)$	< -1.16	< -1.11	< -1.08	$-2.2^{+1.4}_{-1.6}$	< -1.14

TABLE V. Measurements at 68% CL errors on the cosmological parameters using different combinations of the cosmological datasets considered here, considering free parameters in the neutrino sector. The upper limits of $w_{\phi 0}$, Σm_{ν} and $\log_{10}(a_*)$ are instead at 95% CL.

VI. CONCLUSIONS

In this work we have investigated an extension of the ACDM model that includes an additional quintessence field ϕ whose equation of state changes during the latetime evolution of the Universe. We have modelled the equation of state of the quintessence field to behave as a matter field around recombination, $w_{\phi}(a_{\text{recomb}}) = 0$, transitioning to a generic equation of state $w_{\phi 0}$ at a later time. In the first part of this work, we have set $w_{\phi 0} = -1$, so that the quintessence field behaves as a cosmological constant today, while in the second part, where we considered extended models, we have let it free to vary. We have modified the publicly-available code CAMB to perform a MCMC analysis and assess the parameter space for the model, which extends the parameter space of the Λ CDM model to include the fraction f_L of dark energy today that is in the quintessence field, the scale factor at which the transition occurs a_* and the duration of the transition Δ .

We obtained results for the datasets in two different setups, as summarized in Table II in which we scan over the parameter a_* while fixing $f_L = 1$ and $\Delta = 0.5$, and in Table III where we include all three extra parameters of the model in the minimization. We used flat priors on the cosmological parameters as illustrated in Table I. As the results in the tables show, our model does not help in alleviating the tension that is present in the H_0 and S_8 parameters. In particular, we find that data constraints the transition in such dark energy models to happen before $\log_{10}(a_*) \lesssim -1$ and are completely ineffective at constraining the parameter f_L .

Our results further suggest that early time changes in the cosmological history are more likely to explain the present tensions between different cosmological datasets¹.

ACKNOWLEDGEMENTS

We thank Prateek Agrawal, Rahul Biswas, Fabrizio Rompineve, Ben Safdi, Sunny Vagnozzi and Licia Verde for useful suggestions that improved the paper. EDV acknowledges support from the European Research Council in the form of a Consolidator Grant with number 681431. LV acknowledges support by the Vetenskapsrådet (Swedish Research Council) through contract No. 638-2013-8993 and the Oskar Klein Centre for Cosmoparticle Physics. UD acknowledges support by the Vetenskapsrådet (Swedish Research Council) under contract 2015-04814. LV thanks the kind hospitality of the INFN Laboratori Nazionali di Frascati, the Leinweber Center for Theoretical Physics, and the University of Michigan, where part of this work was carried out.

Appendix A: Tunneling probability

Here, we consider the quintessence model presented in Sec. II B. The field is likely to get trapped in the false minima if the parameter $\kappa \equiv \Lambda^2/mf \gg 1$ [26], which is a necessary condition for the field to transition to a cosmological constant behaviour. However, in order for the quintessence model presented to be a good candidate for the dark energy observed, we should ensure that the probability to tunnel to the next minima is small, otherwise, bubbles of the new vacua would start to form and collide leading to very different consequences. In this section we will study these probabilities in more detail following similar methods to those used in Ref. [75].

In general, there are several channels for the scalar field to tunnel to the next minima. If the field is held

¹ During the conclusion of this work the preprint [23] appeared on the arXiv. Although the model has many similarities with the

one discussed here, a quintessence field which transitions from dark matter to dark energy, the authors of [23] claim a more positive result. Note, however, that, as mentioned in section IV, we have not used in this work datasets with more than 3σ tensions between themselves.

in the metastable minima thermally, like for example in Ref. [29], thermal fluctuations need to be taken into account. The field can also tunnel through the formation of a Coleman de-Luccia bubble [76] but that has been shown to be unlikely in this model [28]. The third possibility, is that the sole presence of density perturbations, generated for example from inflation, can make the field jump over the barrier. We will focus on this last possibility here.

Classically, the field will stop in a minima after it lost enough kinetic energy in half period to not overcome the barrier. However, quantum fluctuations can still allow it to jump to the other side. Therefore, we should ensure that the energy lost in half period, $\Delta \rho$, is larger than the energy fluctuations of the field, i.e. [75]

$$\frac{\delta\rho_{\phi}(k,t)}{\Delta\rho} \ll 1\,. \tag{A1}$$

In the case of adiabatic density perturbations of inflationary origin, because they are conserved on superhorizon scales, they can be fixed at horizon crossing (hc) to $\delta \rho_{\phi}(t_{\rm hc})/\rho_{\phi} = \sqrt{P_{\zeta}}/3$ where $P_{\zeta} = 2.2 \times 10^{-9}$ is the amplitude of the primordial scalar power spectrum [77]. Once inside the horizon, fluctuations grow logarithmically during radiation domination and linearly during

- S. Kachru, R. Kallosh, A. D. Linde, S. P. Trivedi, De Sitter vacua in string theory, Phys. Rev. D68 (2003) 046005. arXiv:hep-th/0301240, doi:10.1103/ PhysRevD.68.046005.
- U. H. Danielsson, T. Van Riet, What if string theory has no de Sitter vacua?, Int. J. Mod. Phys. D27 (12) (2018) 1830007. arXiv:1804.01120, doi:10. 1142/S0218271818300070.
- [3] G. Obied, H. Ooguri, L. Spodyneiko, C. Vafa, De Sitter Space and the SwamplandarXiv:1806.08362.
- [4] W. H. Kinney, S. Vagnozzi, L. Visinelli, The zoo plot meets the swampland: mutual (in)consistency of singlefield inflation, string conjectures, and cosmological data, Class. Quant. Grav. 36 (11) (2019) 117001. arXiv:1808. 06424, doi:10.1088/1361-6382/ab1d87.
- [5] P. Svrcek, E. Witten, Axions In String Theory, JHEP 06 (2006) 051. arXiv:hep-th/0605206, doi:10.1088/ 1126-6708/2006/06/051.
- [6] A. Arvanitaki, S. Dimopoulos, S. Dubovsky, N. Kaloper, J. March-Russell, String Axiverse, Phys. Rev. D81 (2010) 123530. arXiv:0905.4720, doi:10.1103/PhysRevD.81. 123530.
- [7] M. Cicoli, M. Goodsell, A. Ringwald, The type

matter domination, leading to

$$\frac{\delta\rho_{\phi}(k,t)}{\rho_{\phi}} \sim \frac{\sqrt{P_{\zeta}}}{3} \frac{a(t)}{a_{\rm eq}} \left[1 + \ln\left(\frac{k}{a_{\rm hc}H_{\rm eq}}\right) \right] \quad (A2)$$

where we assumed that the mode of interest $k \simeq m$ has entered the horizon during radiation domination.

Regarding $\Delta \rho$ it can be estimated by noting that $\rho \propto t^{-2}$. Then,

$$\frac{\Delta \rho_{\phi}}{\rho_{\phi}} \sim 2 \frac{\Delta t}{t} \sim \frac{3H}{M} \tag{A3}$$

where M is the curvature around the minima which sets the period of the oscillation. Now, after using that $H_* = H_{\rm eq}(a_{\rm eq}/a_*)^{3/2}$ during matter domination and neglecting the logarithmic term we find that Eq. A1 requires

$$\frac{H_*}{H_{\rm eq}} \gtrsim \left(\frac{P_{\zeta}}{9}\right)^{3/10} \left(\frac{M}{H_{\rm eq}}\right)^{3/5} \simeq 7 \times 10^{-4} \left(\frac{M}{H_{\rm eq}}\right)^{3/5} (A4)$$

This provides a non-trivial constraint on the model. For example, for $\kappa = 10$, requiring $m \gtrsim H_{\rm eq}$ gives

$$\frac{H_*}{H_{\rm eq}} \gtrsim 3 \times 10^{-3} \qquad \Rightarrow \qquad a_* < 0.07 \,. \tag{A5}$$

Note, however, that if the density perturbations were not adiabatic then, given the present constraint on isocurvature perturbations [77], the probability to jump would be smaller. So we take Eq. A4 as a conservative bound.

REFERENCES

IIB string axiverse and its low-energy phenomenology, JHEP 10 (2012) 146. arXiv:1206.0819, doi:10.1007/JHEP10(2012)146.

- [8] D. J. E. Marsh, D. Grin, R. Hlozek, P. G. Ferreira, Axiverse cosmology and the energy scale of inflation, Phys. Rev. D87 (2013) 121701. arXiv:1303.3008, doi: 10.1103/PhysRevD.87.121701.
- L. Visinelli, S. Vagnozzi, Cosmological window onto the string axiverse and the supersymmetry breaking scale, Phys. Rev. D99 (6) (2019) 063517. arXiv:1809.06382, doi:10.1103/PhysRevD.99.063517.
- [10] S. Banerjee, U. Danielsson, G. Dibitetto, S. Giri, M. Schillo, Emergent de Sitter Cosmology from Decaying Anti-de Sitter Space, Phys. Rev. Lett. 121 (26) (2018) 261301. arXiv:1807.01570, doi:10.1103/PhysRevLett. 121.261301.
- [11] A. G. Riess, S. Casertano, W. Yuan, L. M. Macri, D. Scolnic, Large Magellanic Cloud Cepheid Standards Provide a 1% Foundation for the Determination of the Hubble Constant and Stronger Evidence for Physics Beyond LambdaCDM, Astrophys. J. 876 (1) (2019) 85. arXiv:1903.07603, doi:10.3847/1538-4357/ab1422.
- [12] T. M. C. Abbott, et al., First Cosmology Results us-

ing Type Ia Supernovae from the Dark Energy Survey: Constraints on Cosmological Parameters, Astrophys. J. 872 (2) (2019) L30. arXiv:1811.02374, doi: 10.3847/2041-8213/ab04fa.

- [13] J. Luis Bernal, J. A. Peacock, Conservative cosmology: combining data with allowance for unknown systematics, JCAP 1807 (07) (2018) 002. arXiv:1803.04470, doi: 10.1088/1475-7516/2018/07/002.
- [14] V. Poulin, T. L. Smith, T. Karwal, M. Kamionkowski, Early Dark Energy Can Resolve The Hubble Tension, Phys. Rev. Lett. 122 (22) (2019) 221301. arXiv:1811. 04083, doi:10.1103/PhysRevLett.122.221301.
- [15] F. D'Eramo, R. Z. Ferreira, A. Notari, J. L. Bernal, Hot Axions and the H₀ tension, JCAP 1811 (11) (2018) 014. arXiv:1808.07430, doi:10.1088/1475-7516/2018/ 11/014.
- [16] W. Yang, S. Pan, E. Di Valentino, R. C. Nunes, S. Vagnozzi, D. F. Mota, Tale of stable interacting dark energy, observational signatures, and the H₀ tension, JCAP 1809 (09) (2018) 019. arXiv:1805.08252, doi:10.1088/1475-7516/2018/09/019.
- [17] W. Yang, A. Mukherjee, E. Di Valentino, S. Pan, Interacting dark energy with time varying equation of state and the H₀ tension, Phys. Rev. D98 (12) (2018) 123527. arXiv:1809.06883, doi:10.1103/PhysRevD.98.123527.
- [18] W. Yang, S. Pan, E. Di Valentino, E. N. Saridakis, S. Chakraborty, Observational constraints on oneparameter dynamical dark-energy parametrizations and the H₀ tension, Phys. Rev. D99 (4) (2019) 043543. arXiv:1810.05141, doi:10.1103/PhysRevD.99.043543.
- S. Alexander, E. McDonough, Axion-Dilaton Destabilization and the Hubble Tension, Phys.Lett. B 797 (134830). arXiv:1904.08912, doi:10.1016/j.physletb.2019.134830.
- [20] P. Agrawal, G. Obied, C. Vafa, H₀ Tension, Swampland Conjectures and the Epoch of Fading Dark MatterarXiv: 1906.08261.
- [21] J. Evslin, A. A. Sen, Ruchika, Price of shifting the Hubble constant, Phys. Rev. D97 (10) (2018) 103511. arXiv: 1711.01051, doi:10.1103/PhysRevD.97.103511.
- [22] K. Aylor, M. Joy, L. Knox, M. Millea, S. Raghunathan, W. L. K. Wu, Sounds Discordant: Classical Distance Ladder & ΛCDM -based Determinations of the Cosmological Sound Horizon, Astrophys. J. 874 (1) (2019) 4. arXiv:1811.00537, doi:10.3847/1538-4357/ab0898.
- [23] P. Agrawal, F.-Y. Cyr-Racine, D. Pinner, L. Randall, Rock 'n' Roll Solutions to the Hubble TensionarXiv: 1904.01016.
- [24] N. Kaloper, L. Sorbo, A Natural Framework for Chaotic Inflation, Phys. Rev. Lett. 102 (2009) 121301. arXiv: 0811.1989, doi:10.1103/PhysRevLett.102.121301.
- [25] E. Silverstein, A. Westphal, Monodromy in the CMB: Gravity Waves and String Inflation, Phys. Rev. D78 (2008) 106003. arXiv:0803.3085, doi:10.1103/ PhysRevD.78.106003.
- [26] J. Jaeckel, V. M. Mehta, L. T. Witkowski, Monodromy Dark Matter, JCAP 1701 (01) (2017) 036. arXiv:1605. 01367, doi:10.1088/1475-7516/2017/01/036.
- [27] G. D'Amico, N. Kaloper, A. Lawrence, Strongly Coupled QuintessencearXiv: 1809.05109.
- [28] T. Kobayashi, P. G. Ferreira, Emergent Dark Energy from Dark Matter, Phys. Rev. D97 (12) (2018) 121301. arXiv:1801.09658, doi:10.1103/PhysRevD.97.121301.
- [29] P. Baratella, A. Pomarol, F. Rompineve, The Super-

cooled Universe, JHEP 03 (2019) 100. arXiv:1812. 06996, doi:10.1007/JHEP03(2019)100.

- [30] A. A. Costa, X.-D. Xu, B. Wang, E. G. M. Ferreira, E. Abdalla, Testing the Interaction between Dark Energy and Dark Matter with Planck Data, Phys. Rev. D89 (10) (2014) 103531. arXiv:1311.7380, doi:10. 1103/PhysRevD.89.103531.
- [31] E. Di Valentino, A. Melchiorri, J. Silk, Reconciling Planck with the local value of H_0 in extended parameter space, Phys. Lett. B761 (2016) 242–246. arXiv: 1606.00634, doi:10.1016/j.physletb.2016.08.043.
- [32] E. Di Valentino, A. Melchiorri, E. V. Linder, J. Silk, Constraining Dark Energy Dynamics in Extended Parameter Space, Phys. Rev. D96 (2) (2017) 023523. arXiv: 1704.00762, doi:10.1103/PhysRevD.96.023523.
- [33] S. Kumar, R. C. Nunes, Probing the interaction between dark matter and dark energy in the presence of massive neutrinos, Phys. Rev. D94 (12) (2016) 123511. arXiv: 1608.02454, doi:10.1103/PhysRevD.94.123511.
- [34] E. Di Valentino, A. Melchiorri, O. Mena, Can interacting dark energy solve the H₀ tension?, Phys. Rev. D96 (4) (2017) 043503. arXiv:1704.08342, doi:10. 1103/PhysRevD.96.043503.
- [35] E. Di Valentino, E. V. Linder, A. Melchiorri, Vacuum phase transition solves the H_0 tension, Phys. Rev. D97 (4) (2018) 043528. arXiv:1710.02153, doi:10. 1103/PhysRevD.97.043528.
- [36] N. Khosravi, S. Baghram, N. Afshordi, N. Altamirano, H₀ tension as a hint for a transition in gravitational theory, Phys. Rev. D99 (10) (2019) 103526. arXiv: 1710.09366, doi:10.1103/PhysRevD.99.103526.
- [37] M. S. Turner, Coherent Scalar Field Oscillations in an Expanding Universe, Phys. Rev. D28 (1983) 1243. doi: 10.1103/PhysRevD.28.1243.
- [38] V. F. Mukhanov, H. A. Feldman, R. H. Brandenberger, Theory of cosmological perturbations. Part 1. Classical perturbations. Part 2. Quantum theory of perturbations. Part 3. Extensions, Phys. Rept. 215 (1992) 203–333. doi: 10.1016/0370-1573(92)90044-Z.
- [39] C.-P. Ma, E. Bertschinger, Cosmological perturbation theory in the synchronous and conformal Newtonian gauges, Astrophys. J. 455 (1995) 7–25. arXiv:astro-ph/ 9506072, doi:10.1086/176550.
- [40] W. Hu, Structure formation with generalized dark matter, Astrophys. J. 506 (1998) 485-494. arXiv:astro-ph/ 9801234, doi:10.1086/306274.
- [41] J. Weller, A. M. Lewis, Large scale cosmic microwave background anisotropies and dark energy, Mon. Not. Roy. Astron. Soc. 346 (2003) 987–993. arXiv:astro-ph/ 0307104, doi:10.1111/j.1365-2966.2003.07144.x.
- [42] K. A. Malik, D. Wands, Adiabatic and entropy perturbations with interacting fluids and fields, JCAP 0502 (2005) 007. arXiv:astro-ph/0411703, doi:10.1088/ 1475-7516/2005/02/007.
- [43] K. A. Malik, D. Wands, Cosmological perturbations, Phys. Rept. 475 (2009) 1–51. arXiv:0809.4944, doi: 10.1016/j.physrep.2009.03.001.
- [44] M. B. Gavela, D. Hernandez, L. Lopez Honorez, O. Mena, S. Rigolin, Dark coupling, JCAP 0907 (2009) 034, [Erratum: JCAP1005,E01(2010)]. arXiv:0901. 1611, doi:10.1088/1475-7516/2010/05/E01,10.1088/ 1475-7516/2009/07/034.
- [45] M. B. Gavela, L. Lopez Honorez, O. Mena, S. Rigolin, Dark Coupling and Gauge Invariance, JCAP 1011 (2010)

044. arXiv:1005.0295, doi:10.1088/1475-7516/2010/11/044.

- [46] L. Visinelli, Natural Warm Inflation, JCAP 1109 (2011)
 013. arXiv:1107.3523, doi:10.1088/1475-7516/2011/ 09/013.
- [47] L. Visinelli, Cosmological perturbations for an inflaton field coupled to radiation, JCAP 1501 (01) (2015) 005. arXiv:1410.1187, doi:10.1088/1475-7516/2015/01/005.
- [48] L. Visinelli, Observational Constraints on Monomial Warm Inflation, JCAP 1607 (07) (2016) 054. arXiv: 1605.06449, doi:10.1088/1475-7516/2016/07/054.
- [49] K. Freese, E. I. Sfakianakis, P. Stengel, L. Visinelli, The Higgs Boson can delay Reheating after Inflation, JCAP 1805 (05) (2018) 067. arXiv:1712.03791, doi:10.1088/ 1475-7516/2018/05/067.
- [50] W. Yang, S. Pan, A. Paliathanasis, Cosmological constraints on an exponential interaction in the dark sector, Mon. Not. Roy. Astron. Soc. 482 (2019) 1007-1016. arXiv:1804.08558, doi:10.1093/mnras/sty2780.
- [51] J. Valiviita, E. Majerotto, R. Maartens, Instability in interacting dark energy and dark matter fluids, JCAP 0807 (2008) 020. arXiv:0804.0232, doi:10.1088/1475-7516/ 2008/07/020.
- [52] J.-H. He, B. Wang, E. Abdalla, Stability of the curvature perturbation in dark sectors' mutual interacting models, Phys. Lett. B671 (2009) 139-145. arXiv:0807.3471, doi:10.1016/j.physletb.2008.11.062.
- [53] A. Lewis, A. Challinor, A. Lasenby, Efficient computation of CMB anisotropies in closed FRW models, Astrophys. J. 538 (2000) 473–476. arXiv:astro-ph/9911177, doi:10.1086/309179.
- [54] A. Lewis, S. Bridle, Cosmological parameters from CMB and other data: A Monte Carlo approach, Phys. Rev. D66 (2002) 103511. arXiv:astro-ph/0205436, doi:10. 1103/PhysRevD.66.103511.
- [55] N. Aghanim, et al., Planck 2015 results. XI. CMB power spectra, likelihoods, and robustness of parameters, Astron. Astrophys. 594 (2016) A11. arXiv:1507.02704, doi:10.1051/0004-6361/201526926.
- [56] A. Lewis, Efficient sampling of fast and slow cosmological parameters, Phys. Rev. D87 (10) (2013) 103529. arXiv: 1304.4473, doi:10.1103/PhysRevD.87.103529.
- [57] P. A. R. Ade, et al., Planck 2015 results. XIII. Cosmological parameters, Astron. Astrophys. 594 (2016) A13. arXiv:1502.01589, doi:10.1051/0004-6361/201525830.
- [58] N. Aghanim, et al., Planck 2018 results. VI. Cosmological parametersarXiv:1807.06209.
- [59] F. Beutler, C. Blake, M. Colless, D. H. Jones, L. Staveley-Smith, L. Campbell, Q. Parker, W. Saunders, F. Watson, The 6dF Galaxy Survey: Baryon Acoustic Oscillations and the Local Hubble Constant, Mon. Not. Roy. Astron. Soc. 416 (2011) 3017–3032. arXiv:1106.3366, doi:10. 1111/j.1365-2966.2011.19250.x.
- [60] A. J. Ross, L. Samushia, C. Howlett, W. J. Percival, A. Burden, M. Manera, The clustering of the SDSS DR7 main Galaxy sample – I. A 4 per cent distance measure at z = 0.15, Mon. Not. Roy. Astron. Soc. 449 (1) (2015) 835-847. arXiv:1409.3242, doi:10.1093/mnras/ stv154.
- [61] S. Alam, et al., The clustering of galaxies in the completed SDSS-III Baryon Oscillation Spectroscopic Survey: cosmological analysis of the DR12 galaxy sample,

Mon. Not. Roy. Astron. Soc. 470 (3) (2017) 2617-2652. arXiv:1607.03155, doi:10.1093/mnras/stx721.

- [62] M. A. Troxel, et al., Dark Energy Survey Year 1 results: Cosmological constraints from cosmic shear, Phys. Rev. D98 (4) (2018) 043528. arXiv:1708.01538, doi: 10.1103/PhysRevD.98.043528.
- [63] T. M. C. Abbott, et al., Dark Energy Survey year 1 results: Cosmological constraints from galaxy clustering and weak lensing, Phys. Rev. D98 (4) (2018) 043526. arXiv:1708.01530, doi:10.1103/PhysRevD.98.043526.
- [64] E. Krause, et al., Dark Energy Survey Year 1 Results: Multi-Probe Methodology and Simulated Likelihood Analyses, Submitted to: Phys. Rev. DarXiv: 1706.09359.
- [65] D. M. Scolnic, et al., The Complete Light-curve Sample of Spectroscopically Confirmed SNe Ia from Pan-STARRS1 and Cosmological Constraints from the Combined Pantheon Sample, Astrophys. J. 859 (2) (2018) 101. arXiv:1710.00845, doi:10.3847/1538-4357/aab9bb.
- [66] K. Kuijken, et al., Gravitational Lensing Analysis of the Kilo Degree Survey, Mon. Not. Roy. Astron. Soc. 454 (4) (2015) 3500-3532. arXiv:1507.00738, doi: 10.1093/mnras/stv2140.
- [67] H. Hildebrandt, et al., KiDS-450: Cosmological parameter constraints from tomographic weak gravitational lensing, Mon. Not. Roy. Astron. Soc. 465 (2017) 1454. arXiv:1606.05338, doi:10.1093/mnras/stw2805.
- [68] I. Fenech Conti, R. Herbonnet, H. Hoekstra, J. Merten, L. Miller, M. Viola, Calibration of weak-lensing shear in the Kilo-Degree Survey, Mon. Not. Roy. Astron. Soc. 467 (2) (2017) 1627–1651. arXiv:1606.05337, doi:10. 1093/mnras/stx200.
- [69] C. Heymans, et al., CFHTLenS: The Canada-France-Hawaii Telescope Lensing Survey, Mon. Not. Roy. Astron. Soc. 427 (2012) 146. arXiv:1210.0032, doi:10. 1111/j.1365-2966.2012.21952.x.
- [70] T. Erben, et al., CFHTLenS: The Canada-France-Hawaii Telescope Lensing Survey - Imaging Data and Catalogue Products, Mon. Not. Roy. Astron. Soc. 433 (2013) 2545. arXiv:1210.8156, doi:10.1093/mnras/stt928.
- [71] S. Joudaki, et al., CFHTLenS revisited: assessing concordance with Planck including astrophysical systematics, Mon. Not. Roy. Astron. Soc. 465 (2) (2017) 2033-2052. arXiv:1601.05786, doi:10.1093/mnras/stw2665.
- [72] E. Di Valentino, S. Bridle, Exploring the Tension between Current Cosmic Microwave Background and Cosmic Shear Data, Symmetry 10 (11) (2018) 585. doi: 10.3390/sym10110585.
- [73] G. Mangano, G. Miele, S. Pastor, T. Pinto, O. Pisanti, P. D. Serpico, Relic neutrino decoupling including flavor oscillations, Nucl. Phys. B729 (2005) 221–234. arXiv: hep-ph/0506164, doi:10.1016/j.nuclphysb.2005.09. 041.
- [74] P. F. de Salas, S. Pastor, Relic neutrino decoupling with flavour oscillations revisited, JCAP 1607 (07) (2016) 051. arXiv:1606.06986, doi:10.1088/1475-7516/2016/ 07/051.
- [75] A. Hebecker, J. Jaeckel, F. Rompineve, L. T. Witkowski, Gravitational Waves from Axion Monodromy, JCAP 1611 (11) (2016) 003. arXiv:1606.07812, doi:10.1088/ 1475-7516/2016/11/003.
- [76] S. R. Coleman, F. De Luccia, Gravitational Effects on and of Vacuum Decay, Phys. Rev. D21 (1980) 3305. doi: 10.1103/PhysRevD.21.3305.

inflationarXiv:1807.06211.