Searching for an Exotic Spin-Dependent Interaction between Electrons at the Nanometer Scale with Molecular Rulers

Man Jiao, 1, 2, 3 Xing Rong, 1, 2, 3, * Hang Liang, 1, 2, 3 Yi-Fu Cai, 4, 5 and Jiangfeng Du^{1, 2, 3, †}

¹Hefei National Laboratory for Physical Sciences at the Microscale and Department of Modern Physics,

University of Science and Technology of China, Hefei 230026, China

²CAS Key Laboratory of Microscale Magnetic Resonance,

University of Science and Technology of China, Hefei 230026, China

³Synergetic Innovation Center of Quantum Information and Quantum Physics,

University of Science and Technology of China, Hefei 230026, China

⁴CAS Key Laboratory for Research in Galaxies and Cosmology, Department of Astronomy,

University of Science and Technology of China, Hefei 230026, China

⁵School of Astronomy and Space Science, University of Science and Technology of China, Hefei 230026, China

(Dated: April 23, 2019)

We propose that a type of molecular rulers, which contains two electron spins with precisely adjustable distance by varying the length of the shape-persistent polymer chains, can be utilized to constrain the axial-vector mediated interaction between electron spins at the nanometer scale. With measurements of the coupling strengths between two electron spins within different molecular rulers, an improved laboratory bound of exotic dipole-dipole interaction between electrons is established within the force range from 3 to 220 nm. The upper bound of the coupling $g_A^e g_A^e / 4\pi\hbar c$ at 200 nm is $|g_A^e g_A^e / 4\pi\hbar c| \leq 4.9 \times 10^{-13}$, which is about 20 times more stringent than previous limits.

Light bosons such as pseudoscalar fields (axion and the axion-like particles (ALPs)[1, 2]) and axial-vector fields (paraphotons and extra Z bosons) are hypothetically expected to address mysteries of fundamental sciences, namely, the microscopic origins of dark matter and dark energy, the resolution to the strong CP issue in quantum chromodynamics, as well as the possible connection with the hierarchy problem[3]. The exchange of such bosons may mediate exotic spin-dependent interactions between ordinary fermions, which enables laboratorial searches on new particles via possible detections of new interactions [2, 4–6]. The exotic spin-dependent interactions are characterized by the dimensionless coupling constants between new bosons and fermions and the force range associated with the reduced Compton wavelength λ of mediating bosons of mass m [4, 5]. There are experiments searching for the axial-vector dipole-dipole interaction between polarized electrons [4], ranging from atomic scale to the radius of earth [6]. For the force range shorter than a millimeter, there are experiments such as Nitrogen-Vacancy (NV) centers in diamonds [7], trapped ions[8], single-atom Electron Spin Resonance with Scanning Tunneling Microscope (ESR-STM) [9, 10] and atomic spectroscopy [11], providing stringent upper limit of the exotic interaction.

In this paper, we propose a novel method to search for exotic spin-dependent interaction between electrons at the nanometer scale. A type of molecular rulers, which contains two electron spins, has been proposed to constrain the exotic spin-dependent interaction. The distance between two electron spins can be precisely set by varying the length of the shape-persistent polymer chains of the molecular rulers. The coupling strengths between the two electron spins can be obtained by Double Elec-

tron Electron Resonance (DEER) experiments. Then we established a constraint on the axial-vector mediated interaction between electrons at the nanometer scale, which considerably improves on previous experimental bounds.

Figure 1a shows that two electron spins interact with each other in an external magnetic field. The magnetic dipole-dipole interaction between two electron spins is described by the following Hamiltonian:

$$H_d = -\frac{\mu_0 \gamma_1 \gamma_2 \hbar^2}{16\pi r^3} [3(\vec{\sigma_1} \cdot \hat{r})(\vec{\sigma_2} \cdot \hat{r}) - (\vec{\sigma_1} \cdot \vec{\sigma_2})], \qquad (1)$$

where $\vec{\sigma_1}$ and $\vec{\sigma_2}$ stand for Pauli vectors of the two electron spins, γ_1, γ_1 are gyromagnetic ratios of the two electron spins, $r = |\vec{r}|$ and $\hat{r} = \vec{r}/r$ are the displacement and the unit displacement vector between two electron spins. μ_0 is the magnetic constant, and \hbar is Plank's constants divided by 2π . The axial-vector dipole-dipole interaction mediated by hypothetical axial-vector bosons can be written as [4],

$$H_2 = \frac{g_A^e g_A^e \hbar c}{4\pi \hbar c} \frac{\hbar c}{r} (\vec{\sigma_1} \cdot \vec{\sigma_2}) e^{-\frac{r}{\lambda}}, \tag{2}$$

where $g_A^e g_A^e / 4\pi\hbar c$ is dimensionless axial-vector coupling constant between electrons, $\lambda = \hbar/(mc)$ is the force range, m is the mass of the hypothetical particle and c is the speed of light.

To constrain the exotic interaction described by equation 2 within micrometer scale, several state-of-art methods have been developed to place two electron spins with precise distance and to measure the coupling strength between them. The coupling between two $^{88}S_r^+$ ions, each with a single electron spin, has been measured with high resolution [12], and the interaction can be constrained with micrometer scale [8]. Single NV centers can be uti-

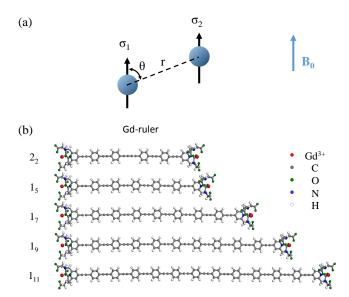


FIG. 1. (a) A schematic diagram of two coupled electron spins (σ_1 and σ_2) in an external magnetic field B_0 . The θ stands for the angle of the displacement vector between two spin labels, \mathbf{r} , and the external magnetic field, $\mathbf{B_0}$. (b) Structural formula of five molecular rulers with increasing length. The red dots denote the Gd atoms, the dark gray dots denote the carbon atoms, the green dots denote the oxygen atoms, the blue dots denote the nitrogen atoms and the dark gray circles denote the hydrogen atoms. Water-soluble side chains are omitted for clarity.

lized as quantum sensors to measure the magnetic signal from polarized electrons, and the constraint was improved for the force range from 10 to 900 μ m [7]. Recently, ESR-STM have been combined so that individual atoms can be precisely placed on a surface with atomic control [13] and the coupling between them can be detected [9]. With experimental data obtained from ESR-STM measurements on pairs of metal ions with tunable distances [9], constraint on the axial-vector dipole-dipole interaction at the nanometer scale can be established [10].

Our method is to measure the coupling between two electron spins located on two ends of a molecular ruler, and to constrain the exotic dipole-dipole interaction at the nanometer scale. Molecular rulers is a type of shapepersistent molecules, which contains several repeating units, such as p-phenylene (PP) and ethynylene (E). The PP and E units have geometrically unambiguous structure and high stiffness [14]. The lengths of molecular rulers can be precisely tuned by changing the number of repeating units. A pair of spin labels with electron spins, can be attached on both ends of the molecular ruler. Thus the distance between electron spins can be adjusted in the nanometer scale by varying the length of shape-persistent polymer chain. DEER experiments can be utilized to measure the coupling between the electron spins.

A type of molecular rulers connecting two $Gd_{(III)}$ labels (Gd-rulers) have been chosen as the system for constraining the exotic interaction. $Gd_{\text{(III)}}$ complex is a type of spin label with half integral high-spin(S=7/2), while the electron spin is in a 8S ground state with 7 unpaired electrons in its f orbital [15]. The chemically synthesized Gd-spacer-Gd compounds have a rodlike moiety consisting of PP and E units, acting as spacers which connect the two $Gd_{(III)}$ spin labels as shown in Figure 1b. The synthesis of these geometrically well-defined Gd-rulers is reported[16]. Precise DEER measurements of a series of Gd-rulers with different Gd-Gd distances are reported [15]. As shown in Figure 1b, five Gd-rulers with lengths ranging from 4.25-8.78 nm are chosen to constraint the exotic interaction, and the $Gd_{(III)}$ - $Gd_{(III)}$ pair can be treated as a pair of weakly coupled spin-half electron spins [15]. These molecules are denoted as Gd-rulers $\mathbf{1}_n$ (n = 5,7,9,11) and 2_2 , which have different sequences of repeating units of PP and E as shown in Figure.1b.

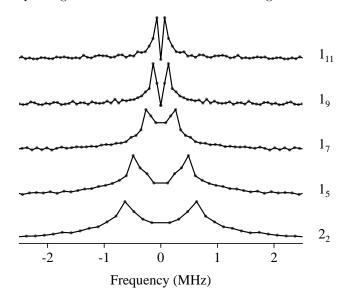


FIG. 2. Experimental results of DEER measurements of Gd-rulers in frequency domain. Data are selected from Ref. 15. The corresponding samples are labeled in the right side of the DEER spectra. These Gd-rulers are synthesized in water soluble, and subjected to DEER measurements at W-band frequencies in shock-frozen solutions in a mixture of D₂O and glycerol-d₈ [15].

In the experiments, we consider the secular terms of the interaction Hamiltonians due to the large zeeman terms in the strong magnetic field. The magnetic dipole-dipole interaction and the exotic interaction between two $Gd_{(III)}$ spin labels have the following form,

$$\begin{cases} H_d^{secular} = -\frac{\mu_0 \gamma_{Gd}^2 \hbar^2}{16\pi r^3} (3\cos^2 \theta - 1) \sigma_1^z \sigma_2^z, \\ H_2^{secular} = \frac{g_A^e g_A^e}{4\pi \hbar c} \frac{\hbar c}{r} e^{-\frac{r}{\lambda}} \sigma_1^z \sigma_2^z. \end{cases}$$
(3)

The magnetic dipole-dipole interaction $H_d^{secular}$ is depen-

dent on the angle θ between external magnetic field and the displacement vector between of two spin labels in Gdrulers. Because the Gd-rulers are randomly oriented, the splitting due to the magnetic dipole-dipole interaction is the Pake patterns [17]. If the additional splitting due to the possible $H_2^{secular}$ is taken into account, the strength of the coupling ω_{\perp} ($\theta=90^{\circ}$) is half of the splitting of the two prominent features,

$$\omega_{\perp} = \frac{\mu_0 \gamma_{Gd_{(III)}}^2 \hbar^2}{4\pi h} \frac{1}{r^3} + \frac{g_A^e g_A^e}{4\pi \hbar c} \frac{4\hbar c}{h} \frac{e^{-\frac{r}{\lambda}}}{r}.$$
 (4)

Figure 2 shows the DEER results in frequency domain. The value of the coupling, ω_{\perp} , increases when the distance of two electron spins decreases. The linewidths of the spectrum are partly due to the distributions of the distance, which are from the flexibility of the molecular building blocks[14, 15]. The linewidths caused by flexibilities of the molecular rulers are less than one tenth of those of the experimental results [18]. The decoherence of the electron spin labels also contributes to the experimental linedwiths.

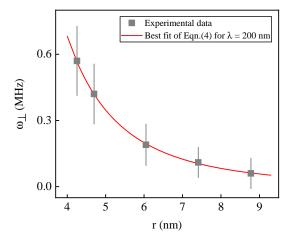


FIG. 3. Measured couplings ω_{\perp} as a function of distances between two electron spins. The black squares with error bars are the experimental coupling strength between Gd-Gd spinlabels with different Gd-Gd distances. Error bars are obtained from the resolution of DEER spectrum which are essentially limited by the experimental linewidths. Red line is the fit for coupling strength with Equation 4 when $\lambda = 200$ nm.

The experimental results and a fitting of the couplings, ω_{\perp} , between spin-labels with distance from 4.25-8.78 nm are presented in Figure 3. Black squares are the experimental values of the couplings ω_{\perp} , which are half of the splitting of the peaks in Figure. 2. Due to the geometrically unambiguous and high stiffness of the Gdruler's backbone at low temperatures, the distance between $Gd_{(\text{III})}$ can be estimated from density functional theory (DFT). We used scalar relativistic DFT as implemented in the Gaussian software package[19] and per-

formed full geometry optimizations for all structures. In our DFT calculations, the three-parameter hybrid exchange functional of Becke and the exchange functional of LeeCYangCParr (B3LYP) [20-22] was employed. More precisely, to ensure a correct approach for the openshell species, we employed the spin-unrestricted openshell version of this functional (UB3LYP). The standard basis set 6-31G(d) is used for C, H and N atoms while the Stuttgart RSC 1997 ECP basis set [23] is used for Gd atom. The DFT results shows that Gd-Gd distance for Gd-rulers 22, 15, 17, 19 and 111, are 4.25, 4.70, 6.05, 7.41 and 8.78 nm, respectively. The red line in Figure 3 is a fitting to the experimental data with Equation 4 when the force range $\lambda = 200$ nm. The gyromagnetic ratio of the $Gd_{(III)}$ spin obtained by this fit is $\gamma_{Gd_{(III)}} =$ $(0.92 \pm 0.01)\gamma_e$, where $\gamma_e = 2\pi \times 2.8$ MHz/Gauss. The coupling constant of the exotic axial-vector-mediated interaction for $\lambda = 200$ nm is obtained to be $g_A^e g_A^e / 4\pi \hbar c =$ $(-1.42\pm1.80)\times10^{-13}$. The value of the axial-vector field induced interaction is less than its errors showing no evidence of the exotic interaction observed in these measurements. The constraint for other given force range λ can be obtained with the same procedure.

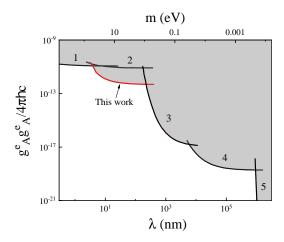


FIG. 4. Upper limit on the axial-vector-mediated dipole-dipole interactions between electrons, $g_A^e g_A^e / 4\pi\hbar c$, as a function of the force range, λ , and the mass of the axial-vector bosons, m. The black solid lines represent upper bounds obtained from Refs.[7, 8, 10, 11, 24]. This work (the red line) establishes a new laboratory bound in the force range from 3 to 220 nm. The obtained upper bound of the interaction at 200 nm is $|g_A^e g_A^e / 4\pi\hbar c| \leq 4.9 \times 10^{-13}$, which is one order of magnitude more stringent than previous experiment.

Figure 4 shows the new constraint obtained from this work together with recent constraints from experimental searches for axial-vector-mediated dipole-dipole interactions. The horizontal axis shows the force range of the interaction, inversely proportional to the mass of the boson communicating the interaction. The vertical axis shows the dimensionless coupling parameter $g_A^e g_A^e / 4\pi\hbar c$ between electrons. Filled areas correspond to

excluded values. For the force range $0.22 < \lambda < 10 \ \mu m$, the constraint was established by Kotler et al.[8]. For the force range $\lambda < 3$ nm, the upper limit was obtained from Ref.[11]. For the force range from 10 to 200 nm, a previous limit was set by Luo et al.[10] with data from ESR-STM experiments [9]. The linewidths of the ESR-STM experiments are about several Megahertz, which are due to the short coherence time of the ions. Electron spin labels in molecular rulers have longer coherence times than those of metal ions in ESR-STM experiments. The linewidths of the DEER experiments for Gd-rulers are about sub-Megahertz. The method here can provide better precision of detection for coupling between two electrons compared with ESR-STM experiments. The red line is the constraint established in this work, which clearly shows that more stringent constraints in the range from 3 to 220 nm. Specifically, the obtained upper limit of the exotic dipole-dipole interaction at 200 nm is about a factor of 20 more stringent than the one obtained from Ref. [10].

In summary, we provide a novel method to search for an exotic spin-dependent interaction at the nanometer scale. An improved constraint on axial-vector mediated interaction between electron spins has been established at the nanometer scale. DEER measurements have been carried on molecule with triple spin labeling with Gd^{3+} , Mn^{2+} , and a nitroxide [25], these measurements based on chemically synthesized molecules may provide new possibilities for searching for exotic spin-dependent interactions. We also expect that spin labels of molecular rulers with longer coherence times can be synthesized for this study. Since longer coherence times ensure longer observation times, better frequency resolutions can be achieved and the constraint can be further improved.

Authors thank Prof. Dieter Suter for helpful discussion. We are also grateful to Prof. Daniella Goldfarb for sharing us the experimental data of the DEER experiments. We do appreciate Xiaojing Liu for the DFT calculations. This work was supported by the National Key R&D Program of China (Grants No. 2018YFA0306600 and No. 2016YFB0501603), the Chinese Academy of Sciences (Grants No. GJJSTD20170001, No.QYZDY-SSW-SLH004 and No.QYZDB-SSW-SLH005), and Anhui Initiative in Quantum Information Technologies (Grant No. AHY050000). X.R. thanks the Youth Innovation Promotion Association of Chinese Academy of Sciences for support. Y.F.C is supported in part by the NSFC (Nos. 11653002, 11722327), by National Youth Thousand Talents Program of China, by the CAST Young Elite Scientists Sponsorship Program (2016QNRC001), and by the Fundamental Research Funds for the Central Universi-

We noticed that a revision of spin-dependent interactions have recently been proposed [5]. We provide the constraints on the revisited interactions in the Supplemental Material [18].

- * xrong@ustc.edu.cn
- † djf@ustc.edu.cn
- Weinberg, S. A new light boson? Physical Review Letters 40, 223 (1978).
- [2] Moody, J. & Wilczek, F. New macroscopic forces? *Physical Review D* **30**, 130 (1984).
- [3] Feng, J. L. Dark matter candidates from particle physics and methods of detection. *Annual Review of Astronomy* and *Astrophysics* 48, 495 (2010).
- [4] Dobrescu, B. A. & Mocioiu, I. Spin-dependent macroscopic forces from new particle exchange. *Journal of High Energy Physics* **2006**, 005 (2006).
- [5] Fadeev, P. et al. Revisiting spin-dependent forces mediated by new bosons: Potentials in the coordinate-space representation for macroscopic- and atomic-scale experiments. Phys. Rev. A 99, 022113 (2019).
- [6] Safronova, M. et al. Search for new physics with atoms and molecules. Reviews of Modern Physics 90, 025008 (2018).
- [7] Rong, X. et al. Constraints on a spin-dependent exotic interaction between electrons with single electron spin quantum sensors. Physical Review Letters 121, 080402 (2018).
- [8] Kotler, S., Ozeri, R. & Kimball, D. F. J. Constraints on exotic dipole-dipole couplings between electrons at the micrometer scale. *Physical Review Letters* 115, 081801 (2015).
- [9] Choi, T. et al. Atomic-scale sensing of the magnetic dipolar field from single atoms. Nature Nanotechnology 12, 420 (2017).
- [10] Luo, P., Ding, J., Wang, J. & Ren, X. Constraints on spin-dependent exotic interactions between electrons at the nanometer scale. *Physical Review D* 96, 055028 (2017).
- [11] Ficek, F. et al. Constraints on exotic spin-dependent interactions between electrons from helium fine-structure spectroscopy. *Physical Review A* **95**, 032505 (2017).
- [12] Kotler, S., Akerman, N., Navon, N., Glickman, Y. & Ozeri, R. Measurement of the magnetic interaction between two bound electrons of two separate ions. *Nature* 376.
- [13] Baumann, S. et al. Electron paramagnetic resonance of individual atoms on a surface. Science 350, 417 (2015).
- [14] Jeschke, G. et al. Flexibility of shape-persistent molecular building blocks composed of p-phenylene and ethynylene units. Journal of the American Chemical Society 132, 10107 (2010).
- [15] Dalaloyan, A. et al. Gd (iii)-gd (iii) epr distance measurements-the range of accessible distances and the impact of zero field splitting. Physical Chemistry Chemical Physics 17, 18464 (2015).
- [16] Qi, M., Hülsmann, M. & Godt, A. Spacers for geometrically well-defined water-soluble molecular rulers and their application. The Journal of organic chemistry 81, 2549 (2016).
- [17] Pake, G. E. Nuclear resonance absorption in hydrated crystals: Fine structure of the proton line. The Journal of Chemical Physics 327.
- [18] See supplemental material at [url] for details of the discussion about the effect due to the flexibility of the molecular rulers and the constraints on the revised spin-dependent interactions, which includes Ref. [26, 27]
- [19] Frisch, M. J. et al. Gaussian 16 Revision B.01 (2016).

- Gaussian Inc. Wallingford CT.
- [20] Lee, C., Yang, W. & Parr, R. G. Development of the colle-salvetti correlation-energy formula into a functional of the electron density. *Phys. Rev. B* 37, 785 (1988).
- [21] Becke, A. D. Density-functional thermochemistry. iii. the role of exact exchange. The Journal of Chemical Physics 98, 5648 (1993).
- [22] Becke, A. D. Density-functional exchange-energy approximation with correct asymptotic behavior. *Phys. Rev. A* 38, 3098 (1988).
- [23] Andrae, D., Häußermann, U., Dolg, M., Stoll, H. & Preuß, H. Energy-adjustedab initio pseudopotentials for the second and third row transition elements. *Theoretica chimica acta* 123.
- [24] Ritter, R. C. Experimental test of equivalence principle with polarized masses. *Physical Review D* 42, 977 (1990).
- [25] Wu, Z. et al. Selective distance measurements using triple spin labeling with gd3+, mn2+, and a nitroxide. The Journal of Physical Chemistry Letters 5277.
- [26] Karshenboim, S. G. Precision physics of simple atoms and constraints on a light boson with ultraweak coupling. *Physical Review Letters* 104, 220406 (2010).
- [27] Leslie, T., Weisman, E., Khatiwada, R. & Long, J. Prospects for electron spin-dependent short-range force experiments with rare earth iron garnet test masses. *Physical Review D* 89, 114022 (2014).

Supplementary Material for

Searching for an Exotic Spin-Dependent Interaction between Electrons at the Nanometer Scale with Molecular Rulers

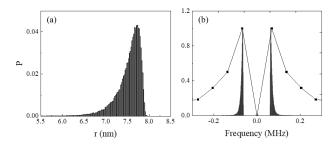


FIG. S1. (a) Histogram of distance distribution of the backbone of Gd-ruler 1_{11} . (b) The Black square is the experimental result of Gd-ruler 1_{11} and the gray histogram is the distribution of the coupling strength due to the flexibility of the molecular ruler.

1. DISTANCE DISTRIBUTION OF THE MOLECULAR RULERS

In ESR experiments where the signal is contributed from ensemble molecules, it's necessary to take the flexibility of molecules into account. The flexility of molecules can be estimated by the distance distribution of the molecular backbone. The distance distribution of the backbone containing repeating units of p-phenylene (PP) and ethynylene (E) can be estimated by harmonic segmented chain model(HSC), where the distance distribution is determined by the bending potential F and the thermal energy k_BT [RefS1]. Here we take Gd-ruler

1₁₁ as an example, which contains 11 repeating units of PP and E. The distance distribution derived from HSC model is shown in Figure S1a with the FWHM of the distance distribution being 0.397nm.

The linewidths of DEER spectrum caused by flexibilities can be estimated by the first term of Eqn.4 in the main text. As shown in Figure S1b, the FWHM of the coupling strength caused by flexibilities is 0.008 MHz, which is much smaller than that of the experimental result which is about 0.1054 MHz. It shows that the molecular rulers with high stiffness are good platform to investigate the spin-dependent interactions.

2. CONSTRAINTS ON REVISITED SPIN-DEPENDENT INTERACTIONS

Recently, a revision of spin-dependent interactions has been proposed, which gives nine non-relativistic potentials by the exchange of a spin-0 or spin-1 boson in coordinate-space [RefS2]. Different from the spindependent interactions derived in a mixed momentum and coordinate-space proposed in 2006 [RefS3], the revisited spin-dependent interactions in coordinate-space sort the spin-dependent interactions in a different way. Our result can also provide constraints on the revisited spindependent interactions. We consider the axial-vector potential mediated by a massive spin-1 boson of the revisited interactions, the interaction between electrons can be written as [RefS2],

$$V_{AA}(\mathbf{r}) = -\frac{g_A^e g_A^e}{4\pi m^2} m^2 \hbar c \boldsymbol{\sigma}_1 \cdot \boldsymbol{\sigma}_2 \frac{e^{-mr}}{r} - \frac{g_A^e g_A^e}{4\pi m^2} \hbar c \left[(\boldsymbol{\sigma}_1 \cdot \boldsymbol{\sigma}_2) \left(\frac{1}{r^3} + \frac{m}{r^2} + \frac{4\pi}{3} \delta(r) \right) - (\boldsymbol{\sigma}_1 \hat{\boldsymbol{r}}) \left(\boldsymbol{\sigma}_2 \hat{\boldsymbol{r}} \right) \left(\frac{3}{r^3} + \frac{3m}{r^2} + \frac{m^2}{r} \right) \right] e^{-mr}$$
(S1)

where m is the mass of the hypothetical particle, $g_A^e g_A^e$ is dimensionless axial-vector coupling constant between electrons and c is the speed of light. We take the combination of parameters $|g_A^e g_A^e|/4\pi m^2$ as a constant and give constraints on it (Fig. S2).

- * xrong@ustc.edu.cn
- † djf@ustc.edu.cn
- [RefS1] Jeschke, G. et al. Flexibility of shape-persistent molecular building blocks composed of p-phenylene and ethynylene units. Journal of the American Chemical Society 132, 10107 (2010).

- [RefS2] Fadeev, P. et al. Revisiting spin-dependent forces mediated by new bosons: Potentials in the coordinatespace representation for macroscopic- and atomicscale experiments. Phys. Rev. A 99, 022113 (2019).
- [RefS3] Dobrescu, B. A. & Mocioiu, I. Spin-dependent macroscopic forces from new particle exchange. Journal of High Energy Physics 2006, 005 (2006).
- [RefS4] Luo, P., Ding, J., Wang, J. & Ren, X. Constraints on spin-dependent exotic interactions between electrons at the nanometer scale. Physical Review D 96, 055028 (2017).
- [RefS5] Ficek, F. et al. Constraints on exotic spin-dependent interactions between electrons from helium finestructure spectroscopy. Physical Review A 95, 032505 (2017).
- [RefS6] Kotler, S., Akerman, N., Navon, N., Glickman, Y. &

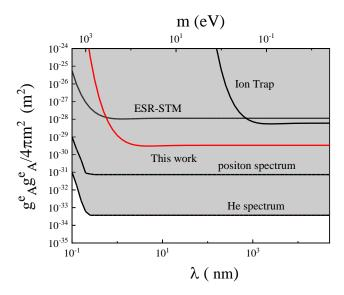


FIG. S2. Upper limit on $|g_A^e g_A^e|/4\pi m^2$ between electrons, as a function of the force range and the mass of the axial-vector bosons, m. The black solid lines represent upper bounds obtained from Refs. [RefS4–RefS8]. This work provides constraints as the red line.

- Ozeri, R. Measurement of the magnetic interaction between two bound electrons of two separate ions. *Nature* 376.
- [RefS7] Karshenboim, S. G. Precision physics of simple atoms and constraints on a light boson with ultraweak coupling. *Physical Review Letters* 104, 220406 (2010).
- [RefS8] Leslie, T., Weisman, E., Khatiwada, R. & Long, J. Prospects for electron spin-dependent short-range force experiments with rare earth iron garnet test masses. *Physical Review D* 89, 114022 (2014).