Early phases in the stellar and substellar formation and evolution* Infrared and submillimeter data in the Barnard 30 dark cloud

D. Barrado¹, I. de Gregorio Monsalvo^{2,3}, N. Huélamo¹, M. Morales-Calderón¹, A. Bayo^{4,5}, A. Palau⁶, M.T. Ruiz⁷, P. Rivière-Marichalar⁸, H. Bouy¹, Ó. Morata⁹, J.R. Stauffer¹⁰, C. Eiroa^{11,12}, and A. Noriega-Crespo¹³

- Depto. Astrofísica, Centro de Astrobiología (INTA-CSIC), ESAC campus, Camino Bajo del Castillo s/n, E-28692 Villanueva de la Cañada, Spain e-mail: barrado@cab.inta-csic.es
- ² European Southern Observatory, Alonso de Córdova 3107, Vitacura, Santiago, Chile.
- ³ Joint ALMA Observatory, Alonso de Córdova 3107, Vitacura, Santiago, Chile
- ⁴ Departamento de Física y Astronomía, Facultad de Ciencias, Universidad de Valparaíso, Av. Gran Bretaña 1111, 5030 Casilla, Valparaíso, Chile
- ⁵ ICM nucleus on protoplanetary disks, Universidad de Valparaíso, Av. Gran Bretaña 1111, Valparaíso, Chile
- ⁶ Instituto de Radioastronomía y Astrofísica, Universidad Nacional Autónoma de México, P.O. Box 3-72, 58090 Morelia, Michoacán, México
- ⁷ Depto. de Astronomía, Universidad de Chile, Camino del Observatorio 1515, Santiago, Chile.
- 8 European Space Astronomy Centre (ESA), Camino Bajo del Castillo s/n, 28692 Villanueva de la Cañada, Madrid, Spain
- ⁹ Institute of Astronomy and Astrophysics, Academia Sinica, 11F of AS/NTU Astronomy-Mathematics Building, No.1, Sec. 4, Roosevelt Rd, Taipei 10617, Taiwan
- Spitzer Science Center, California Institute of Technology, Pasadena, CA 91125, USA.
- ¹¹ Depto, Física Teórica, Fac. de Ciencias, Universidad Autónoma de Madrid, Campus Cantoblanco, 28049 Madrid, Spain.
- ¹² Unidad Asociada UAM-CAB/CSIC, Madrid, Spain.
- ¹³ Space Telescope Science Institute, 3700 San Martin Dr., Baltimore, MD 21218, USA.

Received; accepted

ABSTRACT

Aims. The early evolutionary stage of brown dwarfs are not very well characterized, specially during the embedded phase. Our goal is to gain insight into the dominant formation mechanism of very low-mass objects and brown dwarfs.

Methods. We have conducted deep observations at 870 μ m obtained with the LABOCA bolometer at the APEX telescope in order to identify young submillimeter sources in the Barnard 30 dark cloud. We have complemented these data with multi-wavelength observations from the optical to the far-IR and compiled complete spectral energy distributions (SEDs) in order to identify the counterparts, characterize the sources and to assess their membership to the association and stellar or substellar status based on the available photometric information.

Results. We have identified 34 submillimeter sources and a substantial number of possible and probable Barnard 30 members within each individual APEX/LABOCA beam. They can be classified in three distinct groups. First, 15 out of these 34 have a clear optical or IR counterpart to the submm peak and nine of them are potential proto-BDs candidates. Moreover, a substantial number of them could be multiple systems. A second group of 13 sources comprises candidate members with significant infrared excesses located away from the central submm emission. All of them include brown dwarf candidates, some displaying IR excess, but their association with submm emission is unclear. In addition, we have found six starless cores and, based on the total dust mass estimate, three might be pre-substellar (or pre-BDs) cores. Finally, the complete characterization of our APEX/LABOCA sources, focusing on those detected at 24 and/or 70 μ m, indicates that in our sample of 34 submm sources there are, at least: two WTTs, four CTTs, five young stellar objects (YSOs), eight proto-BD candidates (with another three dubious cases), and one Very Low Luminosity objects (VeLLO).

Conclusions. Our findings provide additional evidence concerning the brown dwarf formation mechanism, which seems to be a downsized version of the stellar formation.

Key words. circumstellar matter – stars: formation – stars: low-mass, brown dwarfs – stars: pre-main sequence – infrared: stars – open clusters and associations: individual: Barnard 30 dark cloud

1. Introduction

The Barnard 30 dark cloud (B30, hereafter) is located at the rim of the Lambda Orionis star forming region (Murdin & Penston 1977), a complex structure at about 400 pc, which gives shape to

Send offprint requests to: D. Barrado

the head of Orion. Although bright, massive stars usually dominate stellar associations, swarms of low-mass objects, much less conspicuous, can be found inside them. Our aim is to unveil this population and to focus on the early phases of low-mass evolution by analyzing this moderately nearby and very interesting dark cloud, whose star formation and shape seems to be triggered and/or controlled by the O8 III λ Orionis star (actually, a binary, Bouy et al. 2009) and perhaps by a supernova event which took

^{*} Tables 3, 4, 5, 6 and 7 are only available in electronic form at the CDS via anonymous ftp to cdsarc.u-strasbg.fr (130.79.128.5) or via http://cdsweb.u-strasbg.fr/cgi-bin/qcat?J/A+A/

place a few Myr ago (see Maddalena & Morris 1987; Cunha & Smith 1996; Dolan & Mathieu 2002).

Although the age of B30 is not very well constrained (it is normally given as 2-3 Myr), it is very likely significantly younger than the central cluster, Collinder 69 (C69 hereafter) whose nominal age is 5-8 Myr (Barrado y Navascués et al. 2004; Bayo et al. 2011). We note, however, that an older value has been proposed for C69 (10-12 Myr, Bell et al. 2013; Bayo et al. 2011). While there are no Class I objects in C69 (Barrado y Navascués et al. 2007), the ratio of Class I to Class II objects in B30 is 1:2 (Morales-Calderón 2008, based on a Spitzer/IRAC color-color diagram (CCD), Allen et al. 2004). This schematic classification is described in Lada (1987) and Adams et al. (1987) and it is based on the spectral energy distribution (SED) and interpreted in an evolutionary scenario. Therefore, B30 is an excellent hunting ground to find embedded stars and, if deep infrared surveys are conducted, substellar objects (i.e., brown dwarfs or BDs, quasi stellar objects unable to burn hydrogen at any evolutionary stage. For solar metallicity, the mass is lower than $\sim 0.072~M_{\odot}$).

Dolan & Mathieu (1999, 2001, 2002) and Koenig et al. (2015) carried out an extensive search of young, low-mass stars in the Lambda Orionis star forming region, including optical imaging and medium resolution spectroscopy. Their initial photometric search was centered around the central, massive star λ Orionis (the C69 cluster), and near the dark clouds B30 and Barnard 35, located northwest and east from C69, respectively. In the first case, their photometric survey and subsequent spectroscopic confirmation (via radial velocity and lithium detection) allowed the identification of 266 stellar members in an area around these three groups. Among them, 63 can be considered members of the B30 dark cloud. In the case of Koenig et al. (2015), they identified 544 photometric stellar candidates in a 200 sq.deg area. A subsample of 175 was confirmed spectroscopically either by them or by previous studies, with a pollution rate less than 24%. Regarding the central cluster, Bayo et al. (2011) includes 172 spectroscopically confirmed members for C69, and a significant number of them are very well inside the brown dwarf domain. Now, our focus is the significantly younger B30 cloud.

As shown by the aforementioned studies, the B30 complex is in a very early stage of star formation, and becomes an excellent testbed to search for the most embedded low-mass objects and brown dwarfs. Recent studies suggest that the particular environmental conditions of a star forming cloud may play an important role in determining the outcome of very low-mass objects and BDs in that cloud (e.g., Levine et al. 2006; Scholz et al. 2013; Polychroni et al. 2013; Drass et al. 2016). In low-mass star forming regions, which typically form objects in groups or loose associations, the main BD formation mechanisms are turbulent fragmentation (Padoan & Nordlund 2004; Hennebelle & Chabrier 2008), and ejection from multiple protostellar systems and/or fragmented disks (Reipurth & Clarke 2001; Bate et al. 2002; Matzner & Levin 2005; Whitworth & Stamatellos 2006). However, in the surroundings of high-mass stars, where objects typically form more closely packed, there are additional plausible mechanisms, namely photo-evaporation of cores near massive stars (e.g., Hester et al. 1996; Whitworth & Zinnecker 2004), and gravitational fragmentation of dense filaments formed in a nascent cluster (e.g., Bonnell et al. 2008; Bate 2012), suggesting that these clustered regions bathed by the feedback from highmass stars could show higher BD-to-star ratios. From the observational point of view, the study of the most embedded and youngest BDs requires the use of the millimeter or submillimeter regime, where they emit the bulk of their energy, as they are dominated by cold envelopes. Thus, it is necessary to conduct systematic multi-wavelength searches for BDs in clouds forming low-mass stars and also in clouds forming high-mass stars in closely packed environments.

Here we will mainly deal with four types of young objects. A young stellar object (YSO) contains an accreting hydrostatic core inside, whose final mass (after accretion and infall is finished) will be above 75 M_{jup} (i.e., will form a star). In the literature it is possible to find restricted definitions, so a YSO would be in the Class 0 or I stages. A more flexible definition includes all the evolutionary stages that the hydrostatic core takes before reaching the main sequence (i.e., Class 0, I, II and III). A proto-BD also contains an embedded accreting hydrostatic core inside, whose final mass (after accretion and infall is finished) will be in the range 13-75 M_{jup} . Thus, they are analogs to the Class 0/Iprotostars but in the substellar regime. An early phase would be a pre-BD, which is a dense core which will form a brown dwarf in a future but did not form an hydrostatic core yet (i.e., it is an analog to the "starless" cores for higher masses). Finally, a VeLLO (Very Low Luminosity objects) is a dense source with an accreting hydrostatic core inside, whose internal luminosity (L_{int}) is equal or below 0.1 L_{\odot} . We note that all proto-BDs are VeLLOs, but not all VeLLOs are proto-BDs.

Several works have been focused on the search for the youngest embedded brown dwarfs (proto-BDs), in different star forming regions. A number of VeLLOs have been identified as potential proto-BDs candidates (Young et al. 2004; di Francesco et al. 2007; Dunham et al. 2008). The first hydrostatic cores (FHCs), predicted by Larson (1969), might be classified as proto-BD candidates, since they are characterized by very low internal luminosities and very low masses, SEDs peaking at $\sim 100 \ \mu \text{m}$, and presence of low velocity outflows (e.g. Machida et al. 2008). To date, several FHCs have been identified (e.g. Onishi et al. 1999; Belloche et al. 2006a,b; Chen et al. 2010, 2012). However, the envelope masses of FHCs are too large so it seems unlikely that they will remain substellar (see Table 4 in Palau et al. 2014). Finally, observational studies using a multi-wavelength approach have provided several proto-BD candidates in different clouds and star forming regions (Barrado et al. 2009; Lee et al. 2009, 2013; Kauffmann et al. 2011; André et al. 2012; Palau et al. 2012, 2014; Morata et al. 2015; Liu et al. 2016; Riaz et al. 2016; de Gregorio-Monsalvo et al. 2016; Huélamo et al. 2017). Despite these efforts, the number of proto-BD candidates is still very small and the characterization incomplete.

In this work we present the results regarding a search of very young low–mass stars and BDs in one of the bright rims of the B30 dark cloud. The study is based on deep observations at 870 μ m obtained with the LABOCA bolometer array, installed on the Atacama Pathfinder Experiment (APEX¹) telescope, complemented with multi-wavelength observations from the optical to the far-infrared. The goal of the study is to gain insight into the dominant formation mechanism of very low-mass objects and BDs in this particular region of the Lambda Orionis star forming region. The data are described in Sect. 2, with a detailed description of the submillimeter imaging (subsect. 2.1). The master catalog for all possible counterparts to our B30 submillimeter sources is described in subsect. 2.6. In Sect. 3 we explain how we select cluster candidates from this list and discuss some in-

¹ This work is partially based on observations with the APEX telescope. APEX is a collaboration between the Max-Plank-Institute fur Radioastronomie, the European Southern Observatory, and the Onsala Space Observatory

dividual cases in more detail. Sect. 4 summarizes the findings of this paper. A follow-up study based on ALMA observations is presented in Huélamo et al. (2017).

2. Observations and archival data

This work is focused on submm observations obtained with APEX/LABOCA at 870 μ m. The region mapped by LABOCA (Fig. 1a) was selected based on the Spitzer nebulosity, as can be seen in Fig. 1b, where we display a Spitzer/MIPS image at 24 μ m together with the APEX/LABOCA detections. This area contains a significant number of Class II objects (Morales-Calderón 2008; Bayo 2009). To complement the submm data, we have used both observations obtained by our group and data retrieved from public archives covering a broad wavelength range. These complementary observations are described in the following subsections, while their main characteristics (e.g. limiting magnitude, beam size, pointing accuracy) are summarized in Table 1.

2.1. APEX/LABOCA mapping at 870 μm

Continuum observations at $870\mu m$ were carried out using APEX/LABOCA. The field of view (FOV) of the array is 11.4 arcmin, and the angular resolution of each beam is 18.6 ± 1 arcsec. APEX pointing errors, as quoted by the observatory², are 2 arcsec, although our observations have smaller errors (see below).

Our data were acquired on 2008 October 09-10 within the Chilean program 082.F-0001B, under excellent weather conditions (zenith opacity values of 0.22 at $870\mu m$). Observations were performed using a spiral raster mapping centered at $\alpha = 05^h 31^m 18.96^s$, $\delta = +12^o 07' 16.75'' (J2000.0)$. This observing mode consist of a set of spirals with radii between 2 and 3 arcmin at a combination of nine and four raster positions separated by 60 arcsec in azimuth and elevation, with an integration time of 40 seconds per spiral. This mode provides a fully sampled and homogeneously covered map in an area of 15×15 arcmin. The total covered area has a quasi-circular shape with about 37 arcmin diameter. It represents about a 20-25% of the total projected size of the dark cloud, as seen by IRAS.

The total on source integration time was \sim 2.7 hours. Calibration was performed using observations of Uranus as well as N2071R as secondary calibrator. The absolute flux calibration uncertainty is estimated to be \sim 8%. The telescope pointing was checked every hour toward the source J0530+135, finding an rms pointing accuracy of \sim 1 arcsec, smaller than the nominal pointing accuracy (2 arcsec) and the range quoted by Weiß et al. (2009), 3–4 arcsec, which was estimated with a Monte Carlo simulation.

We reduced the data using the BoA and MiniCRUSH software packages (see Kovács 2008). The pre-processing steps consisted of flagging dead or cross-talking channels, frames with too high telescope accelerations and with unsuitable mapping speed, as well as temperature drift correction using two blind bolometers. The data reduction process includes flat-fielding, opacity correction, calibration, correlated noise removal (atmospherics fluctuations seen by the whole array, as well as electronic noise originated in groups of detector channels), and de-spiking. Every scan was visually inspected to identify and discard corrupted data. We used an optimized data processing to recover faint sources, which smoothed the map to a final angular resolution of 27.6 arcsec.

In total, we have detected 34 sources above a 4 σ detection threshold. The coordinates and the APEX/LABOCA fluxes at 870 μ m are listed in Table 2. The APEX/LABOCA image of Barnard 30 is shown in Fig. 1a.

2.2. CAHA/Omega2000 near-IR

Deep near-IR data were acquired with the Omega2000 instrument at the CAHA 3.5m telescope (Calar Alto Observatory in Spain³), an imager with a 15x15 arcmin FOV. We collected a $\sim 1^{\circ} \times 1^{\circ}$ grid in the *J*-band image, with a total ten minutes exposure per pointing. The data were obtained in December 2007 (a large mosaic in the *J* filter) and August 30th, 2011 (deep images in *JHKs* centered in the LABOCA pointing).

The initial data reduction was carried out with the "jitter" package from the eclipse library, version 5.0.0 (Devillard 1999, 1997), and involved flat field correction, bad pixel masking and frame combination. Typically, ten frames were available to combine, and we let jitter reject two to four frames per image to improve the final quality. The astrometry calibration was applied using Aladin with 2MASS as the reference catalog. Photometry was extracted using sextractor to detect the sources and to compute the aperture and PSF photometry for each detected object. An individual calibration was applied to each image, given the availability of 2MASS photometry. The process involves only zero point calibration, and we use well detected sources, with 2MASS magnitude not larger than 15 and quality flag A. The zero point error typically goes from 0.05 to 0.09 mag.

Due to their depth, our near-IR images include a very large number of detections. Based on the count number (see Fig. 2 for an example), the completeness and limiting magnitudes are $J_{compl} \sim 18.75$ mag, and $J_{lim} \sim 20.5$ mag in the case of the mosaic collected during December 2007. For the observations collected four years later, we have derived $J_{compl} \sim 19.25$ mag, $H_{compl} \sim 18.25$ mag, $K_{sompl} \sim 16.25$ mag; and $J_{lim} \sim 21.50$ mag, $H_{lim} \sim 20.50$ mag, $K_{slim} \sim 18.25$ mag. The complete information is listed in Table 1.

2.3. WFC optical imaging

Morales-Calderón (2008) provides a detailed description of all of the optical and mid-IR observational data we have obtained for the Lambda Orionis star forming region (including the B30 dark cloud) and our basic data reduction procedures. Here we provide just a brief summary.

The optical survey on the Barnard 30 association was performed on 2005 December 24-26 with the 2.5m Isaac Newton Telescope at El Roque de los Muchachos Observatory (La Palma, Spain) and the Wide Field Camera⁴. Sloan-gunn r and i filters were used and 4 different pointings were observed covering the whole stellar cluster centered in Barnard 30. Short and long exposure times where used, in the first case, we exposed for 5 sec for each filter whereas the long exposure times were 600 and 3×400 sec for sloan-gunn i and r respectively.

² http://www.apex-telescope.org/telescope/

³ Based on observations collected at the Centro Astronomico Hispano Aleman (CAHA) at Calar Alto, operated jointly by the Max-Planck-Institut fur Astronomie and the Instituto de Astrofisica de Andalucia (CSIC)

⁴ Based on observations made through the Isaac Newton Groups' Wide Field Camera Survey Programme with the Isaac Newton Telescope operated on the island of La Palma by the Isaac Newton Group in the Spanish Observatorio del Roque de los Muchachos of the Instituto de Astrofisica de Canarias

The weather during the run was clear and the mean seeing as measured in the images is 1.5 arcsec. The reduction and photometry was performed with the CASU INT Wide Field Survey pipeline (see Irwin & Lewis 2001, for more information on the pipeline). We used an aperture of five pixels, designed to match median seeing of our survey data and we have used the transformations provided by the ING to go from sloan-gunn magnitudes to Landolt (Johnson-Cousin's). The final completeness magnitudes are $R_{compl} = 22.0$ mag and $I_{compl} = 20.5$ mag.

2.4. Spitzer/IRAC and MIPS data

Our Spitzer⁵ data were collected in 2005 October 22nd and 2006 March 29th with IRAC, and 2006 March 2nd with MIPS as part of a General Observer cycle 2 program (PID:20339). The two epochs of IRAC imaging were obtained in mapping mode with individual exposures of 12 seconds frame time and three dithers at each map step. The high dynamic range option, which provides additional shorter (0.6 second frametime) exposures interleaved with the longer exposures, was used. Frames from the two epochs were co-added into one single deeper mosaic at each of the four bandpasses using the MOPEX package (Makovoz & Marleau 2005). The region with data in the four IRAC bandpasses covers ~0.6°×1.2° and is centered at 05:31:22.77 +12:14:52.35. The mean integration time for the deep mosaics is 62.4 sec. MIPS data were obtained with fast rate scan mode and a total effective integration time per point on the sky of ~ 15 seconds. The mosaic covered an area of $1^{\circ} \times 2.4^{\circ}$ centered around 05:30:23.17 +11:55:52.83. Since there were no visible artifacts in the pipeline mosaic for MIPS 24 μ m we used it as our starting point to extract the photometry.

Both source extraction and aperture photometry were done with IRAF. We used apertures of three pixels (3.66 arcsec) radius in the case of IRAC, and the sky was computed using a circular annulus four pixels wide, starting at a radius three pixels away from the center. For the MIPS data at 24 μ m, we used a 5.31 pixels (13 arcsec) aperture and a sky annulus from 8.16 pixels (20 arcsec) to 13.06 pixels (32 arcsec). Aperture correction was applied in both cases. Details are summarized in Table 1 and are fully reported in Morales-Calderón (2008).

Since there is some structured nebulosity in the region and in order to verify that our detections are real we have visually inspected the location of every source in a median filtered mosaic (which has part of the diffuse emission filtered). We have also performed a psf fitting to make sure that each detection is consistent with a point source instead of just part of the nebulosity. To do that we used Spitzer/APEX tool within MOPEX to filter our mosaic with a high band pass filter. That removes the majority of the nebulosity. Then we searched that image for point sources and fitted a PSF to them. Thus, when we were able to subtract a psf from the image and the filtered image showed a point source we kept those detections as real.

In some cases, the visual inspection of the filtered image indicated that a $24\,\mu\mathrm{m}$ source might not be real or could be strongly affected by the inhomogeneous extended emission. These values have been flagged with an asterisk in Table 3 and, although some of these detections might be real, the listed values should be used with some caveats.

The LABOCA FOV is not fully covered by the Spitzer/MIPS image at 70 μ m (M2 band), which presents stripes with no data

every 3 arcmin all along the north-to-south direction. We extracted the M2 photometry in all the LABOCA detections covered by this filter, and the fluxes are listed in Table 2. For the sources with MIPS M2 emission peaking inside the beam, we measured the flux inside an aperture of 30 arcsec of diameter (the LABOCA beam) centered on the core, and subtracted the background emission assessed in a nearby non-emitting region of the same area. For the sources with extended M2 emission we did not subtract the background as this cannot be easily assessed, and adopted this value as a conservative upper limit. The completeness and limiting magnitudes are: [3.6]_{compl}=17.5 mag, [4.5]_{compl}=17.0 mag, [5.8]_{compl}=15.0 mag, [8.0]_{compl}=14.5 mag, [24.0]_{compl}=8.5 mag; and [3.6]_{lim}=18.25 mag, [4.5]_{lim}=17.75 mag, [5.8]_{lim}=15.50 mag, [8.0]_{lim}=14.75 mag, [24.0]_{lim}=9.25 mag, when selecting objects with magnitudes with errors smaller than 0.15 mag (Table 1).

2.5. Public databases

We have also searched for photometric data in public archives. Among others, we have taken advantage of the tool implemented within Virtual Observatory SED Analyzer (VOSA⁶, Bayo et al. 2008 and Bayo et al. 2018, in prep.), under the Virtual Observatory protocols, and developed by the Spanish node⁷. See details below.

2.5.1. Akari mid- and far-IR data

The Japanese satellite Akari has provided an All-sky catalog in the mid- and far-IR by using two different instruments: IRC and FIS. Updated information can be found at the mission webpage⁸.

In the first case, comprehensive information about IRC can be found in Ishihara et al. (2010), and should be complemented with the mission release notes. Akari has provided fluxes in the S9W and L18W filters down to 50 mJy and 90 mJy –IRC Release We note p. 29– (50 mJy and 120 mJy nominal, 5σ detections). The effective beam size is 5.5 and 5.7 arcsec, respectively and sources within 7 arcsec of each other are considered the same. Regarding the accuracy of the pointing (IRC Release Note p. 19), the latest value is 0.765 ± 0.574 arcsec. Moreover, 95% of the Akari/IRC detections are closer than 2arcsec to the 2MASS counterparts (75% are closer than 1 arcsec).

In the case of the FIS instrument (Kawada et al. 2007), there are four different wide channels, namely N60 (65 μm), WIDE-S (90 μm), WIDE-L (140 μm), and N160 (160 μm). The 5σ limiting fluxes in survey mode are 2.4, 0.55, 1.4 and 6.3 Jy. Effective size of the point spread function of AKARI FIS in FWHM is estimated to be 37±1 arcsec, 39±1 arcsec, 58±3 arcsec, and 61±4 arcsec at N60, WIDE-S, WIDE-L, and N160. Finally, the pointing accuracy is 3.8 arcsec in RA (\sim cross-scan) and 4.8 arcsec in DEC (\sim inscan), as stated in the FIS Release Note p. 27.

2.5.2. WISE mid-IR photometry

We have also made use of the Wide-field Infrared Survey Explorer (WISE; Wright et al. 2010) and its latest version (All-WISE Data Release, November 13 2013, Cutri et al. 2013). WISE has mapped the sky at 3.4, 4.6, 12, and 22 μm (W1, W2, W3, W4) with an angular resolution of 6.1, 6.4, 6.5 & 12.0 arcsec (FWHM psf) in the four bands, achieving 5σ sensitivities better

⁵ This work is based in part on observations made with the Spitzer Space Telescope, which is operated by the Jet Propulsion Laboratory, California Institute of Technology under a contract with NASA.

http://svo2.cab.inta-csic.es/svo/theory/vosa4

⁷ http://svo.cab.inta-csic.es/main/index.php

⁸ http://www.ir.isas.jaxa.jp/AKARI/Publications/guideline.html#REFS

than 0.08, 0.11, 1 and 6 mJy in unconfused regions for point sources. The All-Sky Release includes all data taken during the WISE full cryogenic mission phase (7 January 2010 to 6 August 2010) and its postcryogenic phase (Mainzer et al. 2011). In addition, we ignored values with no errors, and also removed some data after a visual inspection, based on the significant source confusion.

2.5.3. Optical data from Dolan & Mathieu

We used the published data from Dolan & Mathieu (1999, 2002), which includes optical photometry in three bands down to completeness and detection limits, in the B30 area, of V_{compl} =18.5, R_{compl} =17.5, I_{compl} =17.0 mag; and V_{lim} =21.0, R_{lim} =21.0 and I_{lim} =19.0 mag. The data were calibrated with standards stars from Landolt (1992) and, therefore, the R and I photometry is tied to the Cousins system (Cousins 1976, also called as Kron-Cousins) and the V to the Johnson (1963) (see also Landolt 1973).

We note that several objects spectroscopically studied by Dolan & Mathieu (1999) are located within the APEX/LABOCA FOV, namely: DM114, 115, 118, 121, 125, 127, 131, 135, 136, 142, 143, 149, 152, 158, 164, 169, and 172. They are characterized by radial velocity compatible with membership to the Lambda Orionis star forming region and a lithium detection, a clear indication of youth for late spectral type stars. Only two among this group are close to our APEX/LABOCA sources, namely DM115 –inside LB33– and DM142 –within LB20– (see subsections A.3 and A.2, respectively). The others are not detected at 870 μm with APEX/LABOCA.

2.5.4. IRAS data

Two of our APEX/LABOCA detections have been identified with IRAS sources, namely B30-LB19 (IRAS05286+1203) and B30-LB32 (IRAS05293+1207), using a 25 arcsec radius search. The fluxes are listed in Table 2.

2.5.5. 2MASS near-IR photometry

The All-Sky 2 MASS catalog (Cutri et al. 2003; Skrutskie et al. 2006) has completeness and limiting magnitudes, in the central region of the B30 dark cloud, of $J_{compl} \sim 16.65$ mag, $H_{compl} \sim 15.95$ mag, $Ks_{compl} \sim 15.45$ mag; and $J_{lim} \sim 18.95$ mag, $H_{lim} \sim 18.05$ mag, $Ks_{lim} \sim 17.45$ mag. They have been used, among other things, to calibrate and complement our deep near-IR data.

2.5.6. Absorption map based on 2MASS

We have followed the approach in Cambresy et al. (1997) to derive an extinction map of the B30 sky area via an adaptive-step star count method. We used as base for the method the 2MASS all-sky point-source catalog (Skrutskie et al. 2006) as in López Martí et al. (2013). This technique, based in local density of stars as compared to an unobscured field at the same galactic latitude (in our case we use Collinder 69 as comparison field given its low and homogeneous extinction properties), provides an average resolution of 1.5′ across a region centered at 05:29:58.50 +12:01:52.0 with 1.5 degree radius. The results, for each APEX/LABOCA detection, are listed in Table 2 and the conversion from $A_{\rm I}$ to $A_{\rm V}$ follows Fitzpatrick (1999).

2.6. Cross-correlation and identifications

We have carried out a careful cross-correlation of the data taking into account both the errors in the pointing, which are not negligible in the case of APEX/LABOCA, and the beam size. The relatively wide beam sizes are very important when cross-matching detected sources at other wavelengths for Akari/FIS, Spitzer/MIPS, Wise (particularly W3 and W4) and APEX/LABOCA, and still significant for WISE W1 and W2, Akari/IRC, and Spitzer/IRAC.

The beam size of APEX/LABOCA has an angular size of ~27.6 arcsec, so multiple identifications with optical, near- and mid-IR sources are possible. Since the grid pixel is about 4 arcsec, when searching for possible counterparts, we have assumed a 5 arcsec angular distance as the optimal counterpart search radius (at least for the non-extended sources). We note that some stars could have moved from their birth site, so the position of YSO could differ from the center of the submillimeter emission. Jørgensen et al. (2008) have studied the correlation between MIPS and SCUBA data in Perseus and Ophiuchus and concluded that no significant dispersion has taken place if the formation is recent. In any case, we cannot completely rule out the possibility of a real ofset due to a drift. In addition, we have visually inspected all possible cross-matches and in some cases rejected the WISE W3 and W4 due to confusion, as stated before. The results, including all possible identifications and the magnitudes at each filter, are listed in Table 3 and Table 4 -nearand mid-IR photometry, Table 5 -optical plus 2MASS, and Table 6 – Akari data.

2.7. Classification of the LABOCA submm sources and the counterparts

We have cross-correlated the data from LABOCA with our catalogs of optical/IR sources. Based on the availability of data at 70 μ m as a primary indicator and 24 μ m as a secondary, we have classified the cross-matches into three groups, as listed in Table 2.

- Group A.- Sources detected at 70 μ m. Depending whether they also have been detected at 24 μ m they would belong to subgroup A1 or A2 (with or without measured flux at 24 μ m, respectively).
- Group B.- Undetected sources at 70 μ m (i.e., upper limits with Spitzer/MIPS M2). As in the previous case, we have differentiate whether they also have been detected at 24 μ m: subgroups B1 ad B2 correspond to those with or without measured flux at 24 μ m
- Group C.- LABOCA sources outside the MIPS M2 FOV (i.e., no information at 70 μ m, see subsection 2.4). Some have been detected at 24 μ m (subgroup C1) whereas others only display upper limits (subgroup C2).

This classification appears in Table 2. We have also included information regarding whether we classify the submm source as YSO (regardless of whether it is stellar or substellar), there are counterparts with IR excesses within the beam or the source seems to be a starless core; whether there is a potential substellar candidate (sometimes more than one) within the whole APEX/LABOCA beam; and whether there is a counterpart within 5 arcsec from the APEX/LABOCA emission peak (and whether it could be a brown dwarf). A detailed discussion can be found in Appendix A.

3. Properties of the submm APEX/LABOCA sources

Individual submm sources and a estimate of the emiting mass

We show the 870 μ m LABOCA emission of the B30 dark cloud, together with the detected submm sources, in Fig. 1a. On top of the image we display the H α nebular emission (Virginia Tech Spectral line Survey with 6 arcmin resolution, Finkbeiner 2003). Most of the detected sources are located in a "valley" in between the H α peaks. Fig. 1b correspond to a Spitzer/MIPS1 image at 24 μ m in colorscale, where the submm LABOCA sources have been overplotted (see subsection 2.1 for details). The 24 μ m image traces the hot dust at the border of the pillar facing the star λ Ori, where the ionization front from the O-type star is interacting with B30. Another bright region at 24 μ m is found about 4 arcmin to the north of this sharp edge, where several point-like sources surrounded by extended emission are located.

Our LABOCA map at 870 μ m, tracing mainly the emission of cold dust, reveals tens of cores, some of them showing extensions and substructure, which follow the filaments seen in the MIPS image at 24 μ m, and which are mainly distributed in two parts of the cloud. The first group of cores lie slightly north of the edge of the HII region, and are arranged in filaments elongated in the east-west direction, while the second group matches well the 24 μ m bright emission 4' north of the cloud border and follow a rather north-south direction.

We identified a total of 34 cores above the 4- σ level (see their labels in Fig. 1), and their flux and envelope mass (see below) are provided in Table 2. Near the edge of the HII region, sources B30-LB21 to B30-LB24, and B30-LB29 to B30-LB31 follow remarkably well the 24 μ m emission tracing the border of the pillar. In this region the two strongest sources are B30-LB19, which is associated with a 24 μ m point source, and B30-LB27, which is more extended and fainter in the infrared. A ridge of faint sources (B30-LB20, B30-LB25, B30-LB26) joins B30-LB19 and B30-LB27. The other group of submillimeter sources located farther to the north are also forming filamentary structures. For example, sources B30-LB05 to B30-LB07 are arranged in one single north-south filament, and sources B30-LB08, B30-LB09 and B30-LB12, are forming a chain of cores along the southeast-northwest direction. Finally, sources B30-LB02 to B30-LB04, still 4' farther to the north, seem to be the continuation of the B30-LB05/B30-LB07 filament. The chain of cores B30-LB02/B30-LB07 is dark in the infrared, and are associated with only very weak 24 μ m emission, contrary to the filamentary structure of cores B30-LB08/B30-LB12, which is associated with bright 24 μ m emission.

We estimated the envelope masses in the following way. The total mass M of gas and dust from thermal continuum emission, assuming that the emission is optically thin, is:

$$M = \frac{S_{\nu}D^2}{B_{\nu}(T_d)\kappa_{\nu}},\tag{1}$$

where S_{ν} is the flux density at the frequency ν , D is the distance to the Sun, $B_{\nu}(T_{\rm d})$ is the Planck function at the dust temperature $T_{\rm d}$, and κ_{ν} is the absorption coefficient per unit of total (gas+dust) mass density. Writing Eq. (1) in practical units:

$$\left[\frac{M}{M_{\odot}}\right] = 3.25 \times \frac{e^{0.048 \, \nu/T_{\rm d}} - 1}{\nu^3 \kappa_{\nu}} \times \left[\frac{S_{\nu}}{\rm Jy}\right] \left[\frac{D}{\rm pc}\right]^2,\tag{2}$$

where T_d is in K, ν is in GHz, and κ_{ν} is in cm²g⁻¹. For the absorption coefficient at 870 μ m or 345 GHz we used the interpolated

value from the tables of Ossenkopf & Henning (1994), for the case of thin ice mantles and density of $10^6~\rm cm^{-3}$: $0.0175~\rm cm^2~g^{-1}$. Since we do not know the evolutionary status of the detected cores, we have adopted an average dust temperature of 15 K for both pre-stellar and protostellar cores (see e.g., Sánchez-Monge et al. 2013).

The total masses estimated from the 870 μ m continuum emission range from 0.043 up to 0.166 M_{\odot} (or 0.279 M_{\odot} if the extended emission is taken into account). The sources with largest masses, above 0.1 M_{\odot} , are B30-LB01, B30-LB19, B30-LB27, B30-LB30, and B30-LB32, if we only consider the peak. In addition, when the extended emission is taken into account, this limit is also surpassed by B30-LB06, B30-LB08, B30-LB13, B30-LB21, and B30-LB25. Thus, the submm sources with dust masses below 0.1 M_{\odot} are: B30-LB02, B30-LB03, B30-LB04, B30-LB05, B30-LB07, B30-LB09, B30-LB10, B30-LB11, B30-LB12, B30-LB14, B30-LB15, B30-LB16, B30-LB17, B30-LB18, B30-LB20, B30-LB22, B30-LB23, B30-LB24, B30-LB26, B30-LB28, B30-LB29, B30-LB31, B30-LB33, and B30-LB34.

3.2. Evolutionary status of the optical/IR counterparts to the submm sources

After the compilation of our photometric catalog of possible counterparts of the APEX/LABOCA sources (Table 2), our first step has been to identify possible infrared excesses based on Spitzer/IRAC data. Figure 3 displays a CCD - panel a - and several color-magnitude diagrams (CMD) -panels b, c, d, and e- for the counterparts identified within the 34 APEX/LABOCA sources. The figure also includes data corresponding to the somewhat older C69 cluster, which also belongs to the same star forming region (5 Myr for C69 versus 1-3 Myr for B30). The data come from Barrado y Navascués et al. (2007), Barrado et al. (2011) and Bayo et al. (2011). We have also added information (plotted on the figure) regarding to members in Taurus (Luhman et al. 2006) and Serpens (Harvey et al. 2007), which is about 1-2 Myr. We have included several extra-galactic samples from Sacchi et al. (2009): we show the AGN1/QSO1/broad lines and AGN2/obscured QSO/narrow lines as well as resolved galaxies and emission line galaxies (which include AGN and star forming galaxies), respectively. We have been able to establish whether our B30 counterparts are likely members or not (see below), and our classifications are indicated in the figure.

Figure 3 clearly shows that a significant number of our counterparts might have circum-(sub)stellar disk or envelopes. Therefore, some might be classified as Class II or Class I objects, or something in-between. There are a number of disk-less objects (Class III), and some of them might even belong to the association, in an analogous situation to what happens in Taurus (simultaneous presence of members in the Class I, II and III phases, see panel a). However, it is also clear, from the comparison with resolved and emission line galaxies and AGN from Sacchi et al. (2009), that our sample can be polluted by a significant number of extra-galactic sources, specially for the faint end (Spitzer/IRAC I1≥15 mag). Therefore, in order to select bona-fide candidate members, we have carried out a detailed comparison using our wealth of data. These figures (see e.g., Figure 4) suggest that the pollution by extra-galactic sources should be reduced, since the loci of most of our candidates in the CMDs are not coincident with the population of galaxies. In fact, confirmed members in Serpens from Harvey et al. (2007) are closer to these pollutants. Moreover, the number of extra-galactic sources (Surace et al. 2004, Sacchi et al. 2009) within the APEX/LABOCA beam should be around 1-2.5 galaxies, and 0.07-0.03 within the central 5 arcsec (i.e., an improbable chance alignment between an extra-galactic center and the submm source).

Both Harvey et al. (2006) and Gutermuth et al. (2008) discuss the nature of Spitzer sources based on CCDs and CMDs built with IRAC and MIPS data, namely [(I2-I3),(I3-I4)], [(I1-I3),(I2-I4)], [I2,(I2-I4)]. We have used their criteria and verified that a small number of our possible counterparts fall in the regions where extra-galactic sources are located. We note that young substellar objects could be located in the same areas in the CCD and CMD (see the case of an excellent proto-brown dwarf in Taurus Barrado et al. 2009; Palau et al. 2012). We have classified these objects as possible extra-galactic, and added the tag G to the membership criteria listed in Table 7.

Moreover, for the handful also having optical photometry in the I band, we have checked their position in an optical/near-IR/mid-IR CCD, following Bouy et al. (2009), in order to reveal the presence of quasars. Only two of them appear likely to be quasars, and this information has been added to Table 7. Obviously, additional analysis is required to assess the membership of all these counterparts to the B30 association.

3.3. Membership of the optical/IR counterparts to the submm sources

Several additional CMDs, which combine near- and mid-IR photometry, can be found in Fig. 4. This figure is similar to Fig. 3, but in it we have included several BT-Settl isochrones from the Lyon group (Allard et al. 2012) namely those corresponding to ages of 3 and 20 Myr, in order to establish whether the counterparts are young or old. Without taking into account the interstellar and inter association reddening (as well as that produced by the object itself), these diagrams suggest the presence of a very large number of very low-mass objects. However, as stated before, we expect a significant rate of pollutants and the reddening effect should be taken into account (it will be dealt with later on).

For each object and CMD, when the photometry is available, we have assigned a qualitative membership tag, namely Y –younger than 20 Myr, Y? –between 20 and 50 Myr, N? – between 50 and 10,000 Myr, and N –older than the 10,000 Myr isochrone. These last two isochrones are not represented in the figure for clarity. We note that the interstellar reddening vector is practically parallel to the isochrones (indicated each panel), so it has not relevant effect in this classification.

Moreover, in order to consider all the photometric information simultaneously, we have derived the effective temperature and bolometric luminosities of all possible counterparts by using VOSA (Bayo et al. 2008). Since the current version of VOSA includes the possibility of adjusting the reddening, we have produced two sets of T_{eff} and L_{Bol} : i) by fixing $A_v = 0.322$ mag –an average value for the Lambda Orionis star forming region- and ii) by letting it be variable. We always assumed a distance of 400 pc, solar metallicity ([Fe/H]=0.00) and logg=3.5 dex. Results are listed in Table 7. We selected BT-Settl models from Allard et al. (2012) and two Hertzsprung-Russell Diagrams are represented in Fig. 5. A similar exercise to the one carried out with the CMD, regarding membership and qualitative tags, has been executed using the effective temperature and the bolometric luminosity. However, in this case objects located between the 20 and the 10,000 Myr isochrones have been labeled as Y?, whereas objects looking like older than the universe (below the 10,000 Myr isochrone) has been assigned the tag N, since they are either extra-galactic or the assumed distance is incorrect (and they cannot be related to the B30 cloud).

All these membership quality tags, when combined with the information regarding the number of photometric points in the SED, the SED shape and the evolutionary status (Class I, II and III, based on the IRAC data), and the possibility of being extragalactic sources, have been used to produce a final membership classification (Table 7). In the end, we have been able to provide a final membership classification: probable and possible members (tags Y and Y?) and possible and probable non-members (N? and N). They are represented in Figs. 3 and 4, whereas Fig. 5 differentiates probable and possible members with solid and open green circles. We note that for some counterparts, we have not been able to elucidate whether they belong or not to the association due to the lack of enough photometric information. These objects are listed with a "—" tag.

3.4. Bolometric luminosity and temperature

By using our massive multi-wavelength database, which includes photometry from 0.5 to 870 μ m, we have estimated the bolometric temperature and luminosity (see details in Palau et al. 2012). The results are listed in Table 8 and displayed in Figs. 6 and 7, where we have included several samples of young stars and VeLLOs (Chen et al. 1995; Young & Evans 2005; Dunham et al. 2008; Bayo et al. 2011; Tobin et al. 2016). Our Barnard 30 targets appear as green, cyan and red symbols (depending on the figure and the classification, see subsection 2.7), where the size increases with the number of data-points (i.e., being more reliable those with a bigger size). We have only included those objects detected at 24 and/or 70 μ m. They display significant IR excesses, so the T_{bol} and L_{bol} departs from our previous estimate of T_{eff} and L_{bol} based on VOSA (the photospheric emission). Our B30 objects have been classified, in most cases, as Class I or Class I/II based on the IRAC data. We note that the flux at 870 μ m has been assigned in general to the "a" components when there are multiple identifications (see Appendix). Thus, we have studied in detail 15 objects detected at 24 μ m which are within 11 APEX/LABOCA sources and another eight objects in four different LABOCA beams which display a emission at 70 µm but they do not have a detected counterpart at 24 μ m.

Figures 6 and 7 strongly suggest that we have uncovered a few examples of very young, low-massive objects. They would be objects in the evolutionary stage between Class 0 and Class I in the classification scheme of Lada (1987) and Adams et al. (1987). If we take into account the L_{int} , as estimated from the flux at 70 μ m, one object seems to follow fully in the VeLLO category (LB19d, Huélamo et al. 2017). In addition, there is a sample of Class I objects with bolometric luminosities below 0.1 L_{\odot} and T_{bol} in the range 70-700 K. Unfortunately, some of them have less than ten data-points in the SED and therefore they are not very well characterized. In any case, since there is also another subsample located in the Class II or III are, as defined by Young & Evans (2005) and Dunham et al. (2008), it seems that there is an evolutionary sequence from Class 0/I very low-mass objects, probably substellar, down to the pre-main sequence. This trend persists even if the fluxes at 870 μ m (and 70 μ m when available) are included for these counterparts. As a matter of fact, although the L_{bol} increases, T_{bol} is shifted toward cooler values and new candidate VeLLOs appear (if, indeed, they are the origin of the submm emission). Regardless of this assumption, what we might be contemplating in the Barnard 30 dark cloud is the unveiling of the brown dwarf population. In next subsection we explore this possibility by having a look at the individual objects. In any case,

the 20 objects clearly detected at 24 and/or 70 μ m have been classified as: two WTTs, four CTTs, five YSOs, eight proto-BD candidates and one VeLLO. Another three objects have emission at 24 μ m strongly affected by the extended photometry, although they seem to be substellar and the can be classified as proto-BDs candidates.

3.5. Starless cores?: LABOCA sources without unambiguous young optical/IR counterparts

In the case of six LABOCA sources, namely B30-LB01, B30-LB06, B30-LB13, B30-LB15, B30-LB16 and B30-LB34, there is not any optical/IR counterpart detected within 5 arcsec. Some include several counterparts detected between 5 and 27 arcsec which have been classified as probable or possible cluster members, but they do not display any obvious excess. In these six cases, we have considered the possibility that these submm sources are starless cores in B30, and we have investigated their nature. We note that all of them lack data at 70 μ m, either because there is no positive detection or because the LABOCA source is outside the MIPS M2 FOV.

B30-LB15 and B30-LB16 have envelope masses around $0.05~M_{\odot}$. The marginal detection of these sources prevents us from drawing any further conclusions regarding their nature. Each of them contain only one candidate member (counterparts #a in both cases, see Fig. A.8) and their SED (Fig. A.9) are typical of a Class III, disk-less object, although in the case of B30-LB16a it seems substellar. Thus, no convincing optical/IR counterpart can be assigned to these cores.

B30-LB34 has been only detected with APEX/LABOCA. It can be considered as a starless core. We note, however, that it is associated to B30-LB33 (Fig. A.8), a class II star. Thus, if physically associated, they would conform a pair in very different evolutionary stage.

B30-LB01, B30-LB06, and B30-LB13 have relatively large submillimeter flux densities, and thus their estimated envelope masses are among the largest, between 0.108 and 0.260 M_{\odot} (or 0.077 and $0.166\ M_{\odot}$ if we only take the peak intensity for the extended sources). Given that these masses are around the substellar regime ($\sim 0.072 \text{ M}_{\odot}$), and the known fact that not the entire mass of a starless core ends up to form the star, these are excellent candidates to pre-substellar (pre-BD) cores, that is, cores which will form brown dwarfs in a future but did not form an hydrostatic core yet (e.g., Palau et al. 2012; André et al. 2012). Their submm emission is also extended in these three cases, with sizes of 22, 49 and 23 arcsec, respectively. In order to elucidate their true pre-BD nature, it is necessary to conduct observations of molecular lines, to assess whether these cores are indeed gravitationally bound. If confirmed, they would provide strong evidence favoring the formation of brown-dwarfs in isolation, and thus their formation from the gravoturbulent-fragmentation scenario.

4. General discussion and conclusions

The analysis of the LABOCA data of B30 has revealed the detection of 34 submm sources. 15 of them have a clear optical/IR counterpart within 5 arcsec (Table 2), have been classified as a probable or possible cluster members and they display a significant infrared excess. Among them, six have been detected at 24 μ m with MIPS M1. Another two are do not have emission at this band but have been detected at 70 μ m with MIPS M2. Therefore, we can conclude that the excesses are well established and

the sources are well characterized. Nine out of the 15 might be substellar objects based on the mass of their envelopes and the shape of their SED. Another one would be at the borderline between stars and brown dwarfs. In any case, the final mass would depend on the actual reddening due both to the dark cloud and the object itself (when the submillimeter emission is extended).

Two submm sources in this group are visual binaries, in the sense that there are two optical/IR counterparts which have been classified as probable/possible members, display infrared excesses and are located within the central 5 arcsec of the LABOCA beam. Our current spatial resolution does not allow to assign it to any component. One system, namely B30-LB19, has a primary component (counterpart #a) at the borderline between stars and brown dwarfs, while the more massive component, further away from the center of the submillimeter emission, would be stellar. Even further, but still inside the 27.56 arcsec of the APEX/LABOCA beam, there are several possible/probable members, classified as Class I sources, which could have a substellar nature. Therefore, we may be dealing with a clump which is giving birth to several very low-mass stars and/or brown dwarfs. The other APEX/LABOCA binary, namely B30-LB25, includes counterparts #a and #e.

The second group is composed by those submm sources (13) with no optical/IR counterpart within 5 arcsec but which include sources within the APEX/LABOCA beam displaying excesses (labeled excess in Table 2). All 13 sources contain within the submm beam at least one optical/IR counterpart which can be classified as BD if membership is confirmed. Eight out of 13 have envelope masses below the substellar limit and, in fact, the individual SEDs are characteristic of brown dwarfs, if members. In any case, due to the number of possible and probable members identified within the submm beam, we cannot unambiguously assign the source of the submmillimeter emission to any individual object. Nine have been detected at 24 μ m (although three of these detections are problematic due to the extended nebulosity and it is possible that some among these three are not real).

Finally, six LABOCA sources might be starless cores, with three of them having masses near the substellar limit and thus are pre-BD core candidates. An additional follow-up of molecular line observations is required to confirm their dynamical status and their nature.

Regarding multiplicity, it seems there is no obvious difference between the submm sources with a counterpart closer than 5 arcsec and without it. The first one contains multiple possible and/or probable members as counterparts within the APEX/LABOCA beam in 13 cases out of the 15 sources. The ratio is 11 to 13 for the second group. However, the six starless cores might be genuinely different, since the ratio is three out of six. However, the low number statistics might be playing a role.

Based on the availability of data at 70 and 24 μ m, we have discussed the properties and evolutionary stage of our submm sources in Barnard 30. Overall, the most relevant object is B30-LB19d. With L_{int}=0.094 L_{\odot} , as estimated from the flux at 70 μ m, it is the best Class I BD identified so far in this star forming region. Huélamo et al. (2017) has suggested that it could be associated with a bipolar nebula. Six counterparts, namely B30-LB11a, B30-LB12d, B30-LB22b, B30-LB2j, B30-LB30g and B30-LB31c, have been detected at 24 μ m and the have classified as proto-BD candidates. In addition, three objects associated to B30-LB29 (#a, #b and #f) and the two counterparts related to B30-LB23 (counterparts #a and #c) are very interesting proto-BD candidates, since these two LABOCA sources have been detected at 70 μ m, However, the problematic photometry at 24 μ m or lack of it poses some significant caveats regarding their evolu-

tionary status. Finally, we have identified four sources at 24 μ m which are located outside the MIPS M2 FoV (LB12a, LB18a, LB32a and LB33a), so there is no information regarding the emission at 70 μ m. They seem to be of stellar nature. B30-LB14, which includes the counterparts #a and #b, and has been detected at 70 μ m, seems to be of stellar nature. We note that Liu et al. (2016) have found Class 0 protostar and a proto-BD candidate West of our study. Our pre- and proto-BD candidates seem to be fainter and/or cooler than this candidate, called G192S, based on the comparison between the SEDs (see their Figure 26).

We can compare our results in B30 with those from two regions with very different properties: Chamaeleon II (Cha II, see de Gregorio-Monsalvo et al. 2016) and the B213-L1495 clouds in Taurus (B213 hereafter Palau et al. 2012; Morata et al. 2015). Unlike B30, these are low-mass star forming regions that lack massive stars, and therefore do not suffer from the strong and ionizing winds associated to hot, massive objects.

In the case of Cha II we followed a similar strategy as in B30, and surveyed a region of ~ 34'×34' with APEX/LABOCA, detecting a total of 15 submm sources (the rms was 4 mJy). Two of them were classified as Class I stellar objects, one appeared to be a proto-BD candidate, and 12 were assigned the status of starless cores. Five (out of the 12) were good pre-BD candidates although kinematic information is needed to assess if they are, indeed, gravitationally bound.

In the case of B213, we have performed a more exhaustive study. We first isolated a sample of 12 proto-BDs based on Spitzer and near-IR data (Barrado et al. 2009). We studied these candidates with different submm, mm and cm continuum observations, together with several gas molecules like CO, ¹³CO and N₂H+ data (for details see Palau et al. 2012). As a result, we have confirmed two very good proto-BD candidates and one presubstellar core candidate. All the sources from these two works focusing on B213 were also observed with the JVLA, and we reported the presence of thermal radiojets in four of them (Morata et al. 2015).

We have also performed a similar detailed study to unveil the nature of all the selected candidates in B30 (Huélamo et al. 2017). One important goal is to understand if the overall properties of the region (e.g., fraction of proto-BD and pre-BD cores) are different due to the presence of the hot star λ Ori when compared with other regions with a different environment.

As a final, general conclusion, the complete characterization of our APEX/LABOCA sources, focusing on those detected at 24 and/or 70 μ m, indicates that in our sample of 34 submm sources there are, at least: two WTTs, four CTTs, five YSO, eight proto-BD candidates (with another three dubious cases due to the extended emission at 24 μ m) and one VeLLO. In addition, we have identified a substantial number of proto-BD and substellar starless cores in the young Barnard 30 dark cloud, located at about 400 pc. They are prime targets for further follow-up and characterization, as we have done in Taurus. In general, high spatial resolution observations (with e.g., ALMA, Huélamo et al. 2017, and other submm and mm arrays), both in the continuum and in specific lines, are necessary to assign the correct counterpart to the submm sources, to confirm these proto-BD and pre-BD core candidates and to reveal their characteristics and formation mechanism.

Acknowledgements. We thank the Calar Alto Observatory staff for their excellent work taking the near-IR data under the Service Mode program. A special thanks to Rosario Lorente Balanza for her help with the Akari data. We do appreciate the big role the anonymous referee has played in this paper. Although we did not always agree, we thank her/him for the significant contribution. We also thank Almudena Alonso-Herrero for her help with the MIPS photometry. This re-

search has been funded by the Spanish grants AYA 2014-55840-P, and AYA2014-57369-C3-3-P, ESP2015-65712-C5-1-R, and ESP2017-87676-C5-1-R. AP and MTR acknowledge financial support from UNAM-DGAPA-PAPIIT IA102815 grant, México, and from CATA (PB06) CONICYT, Chile, respectively. AB was financed by proyecto Fondecyt Iniciación 11140572 and the Millennium Science Initiative (Chilean Ministry of Economy), through grant Nucleus P10-022-F. It makes use of VOSA, developed under the Spanish Virtual Observatory project supported from the Spanish MICINN through grant AyA2008-02156, and of the SIMBAD database, operated at CDS, Strasbourg, France. This publication makes use of data products from the Wide-field Infrared Survey Explorer, which is a joint project of the University of California, Los Angeles, and the Jet Propulsion Laboratory/California Institute of Technology, funded by the National Aeronautics and Space Administration. The paper was finished during a stay at ALMA and ESO headquarters in Santiago de Chile by DB and NH, which were supported by ALMA & ESO and by the BBVA foundation, respectively, and another at Universidad de Valparaiso by DB, supported by proyect Proyecto Fondecyt de Iniciación 11140572 (Chile).

```
References
Adams, F. C., Lada, C. J., & Shu, F. H. 1987, ApJ, 312, 788
Allard, F., Homeier, D., Freytag, B., & Sharp, Ĉ. M. 2012, in EAS Publications
   Series, Vol. 57, EAS Publications Series, ed. C. Reylé, C. Charbonnel, &
   M. Schultheis, 3-43
Allen, L. E., Calvet, N., D'Alessio, P., et al. 2004, ApJS, 154, 363
André, P., Ward-Thompson, D., & Greaves, J. 2012, Science, 337, 69
Baraffe, I., Chabrier, G., Allard, F., & Hauschildt, P. H. 1998, A&A, 337, 403
Barrado, D., Morales-Calderón, M., Palau, A., et al. 2009, A&A, 508, 859
Barrado, D., Stelzer, B., Morales-Calderón, M., et al. 2011, A&A, 526, A21+
Barrado y Navascués, D., Stauffer, J. R., Bouvier, J., Jayawardhana, R., & Cuil-
  landre, J.-C. 2004, ApJ, 610, 1064
Barrado y Navascués, D., Stauffer, J. R., Morales-Calderón, M., et al. 2007, ApJ,
   664, 481
Bate, M. R. 2012, MNRAS, 419, 3115
Bate, M. R., Bonnell, I. A., & Bromm, V. 2002, MNRAS, 332, L65
Bayo, A. 2009, PhD dissertations, Universidad Autónoma de Madrid
Bayo, A., Barrado, D., Stauffer, J., et al. 2011, A&A, 536, A63
Bayo, A., Rodrigo, C., Barrado y Navascués, D., et al. 2008, A&A, 492, 277
Bell, C. P. M., Naylor, T., Mayne, N. J., Jeffries, R. D., & Littlefair, S. P. 2013,
   MNRAS, 434, 806
Belloche, A., Hennebelle, P., & André, P. 2006a, A&A, 453, 145
Belloche, A., Parise, B., van der Tak, F. F. S., et al. 2006b, A&A, 454, L51
Bonnell, I. A., Clark, P., & Bate, M. R. 2008, MNRAS, 389, 1556
Bouy, H., Huélamo, N., Barrado Y Navascués, D., et al. 2009, A&A, 504, 199
Cambresy, L., Epchtein, N., Copet, E., et al. 1997, A&A, 324, L5
Chen, H., Myers, P. C., Ladd, E. F., & Wood, D. O. S. 1995, ApJ, 445, 377
Chen, X., Arce, H. G., Dunham, M. M., et al. 2012, ApJ, 751, 89
Chen, X., Arce, H. G., Zhang, Q., et al. 2010, ApJ, 715, 1344
Connelley, M. S., Reipurth, B., & Tokunaga, A. T. 2008, AJ, 135, 2496
Cousins, A. W. J. 1976, MmRAS, 81, 25
Cunha, K. & Smith, V. V. 1996, A&A, 309, 892
Cutri, R. M., Skrutskie, M. F., van Dyk, S., et al. 2003, 2MASS All Sky Catalog of point sources. (The IRSA 2MASS All-
                                           NASA/IPAC
   Sky
          Point
                    Source
                               Catalog,
                                                            Infrared
                                                                        Science
   Archive. http://irsa.ipac.caltech.edu/applications/Gator/)
Cutri, R. M., Wright, E. L., Conrow, T., et al. 2013, Explanatory Supplement to
   the AllWISE Data Release Products, Tech. rep.
de Gregorio-Monsalvo, I., Barrado, D., Bouy, H., et al. 2016, A&A, 590, A79
Devillard, N. 1997, The Messenger, 87, 19
Devillard, N. 1999, in Astronomical Society of the Pacific Conference Series,
   Vol. 172, Astronomical Data Analysis Software and Systems VIII, ed. D. M.
   Mehringer, R. L. Plante, & D. A. Roberts, 333
di Francesco, J., Evans, II, N. J., Caselli, P., et al. 2007, Protostars and Planets V,
   17
Dolan, C. J. & Mathieu, R. D. 1999, AJ, 118, 2409
Dolan, C. J. & Mathieu, R. D. 2001, AJ, 121, 2124
Dolan, C. J. & Mathieu, R. D. 2002, AJ, 123, 387
Drass, H., Haas, M., Chini, R., et al. 2016, MNRAS, 461, 1734
Duerr, R., Imhoff, C. L., & Lada, C. J. 1982, ApJ, 261, 135
Dunham, M. M., Crapsi, A., Evans, II, N. J., et al. 2008, ApJS, 179, 249
Finkbeiner, D. P. 2003, ApJS, 146, 407
Fitzpatrick, E. L. 1999, PASP, 111, 63
Frayer, D. T., Sanders, D. B., Surace, J. A., et al. 2009, AJ, 138, 1261
Gutermuth, R. A., Myers, P. C., Megeath, S. T., et al. 2008, ApJ, 674, 336
Harvey, P., Merín, B., Huard, T. L., et al. 2007, ApJ, 663, 1149
Harvey, P. M., Chapman, N., Lai, S., et al. 2006, ApJ, 644, 307
```

Hennebelle, P. & Chabrier, G. 2008, ApJ, 684, 395

```
Hester, J. J., Scowen, P. A., Sankrit, R., et al. 1996, AJ, 111, 2349
```

Huélamo, N., de Gregorio-Monsalvo, I., Palau, A., et al. 2017, A&A, 597, A17

Irwin, M. & Lewis, J. 2001, New A Rev., 45, 105

Ishihara, D., Onaka, T., Kataza, H., et al. 2010, A&A, 514, A1

Johnson, H. L. 1963, Photometric Systems, ed. K. A. Strand (the University of Chicago Press), 204

Jørgensen, J. K., Johnstone, D., Kirk, H., et al. 2008, ApJ, 683, 822

Kauffmann, J., Bertoldi, F., Bourke, T. L., et al. 2011, MNRAS, 416, 2341

Kawada, M., Baba, H., Barthel, P. D., et al. 2007, PASJ, 59, 389

Koenig, X., Hillenbrand, L. A., Padgett, D. L., & DeFelippis, D. 2015, AJ, 150, 100

Kovács, A. 2008, in Society of Photo-Optical Instrumentation Engineers (SPIE) Conference Series, Vol. 7020, Society of Photo-Optical Instrumentation Engineers (SPIE) Conference Series

Lada, C. J. 1987, in IAU Symposium, Vol. 115, Star Forming Regions, ed. M. Peimbert & J. Jugaku, 1-17

Landolt, A. U. 1973, AJ, 78, 959

Landolt, A. U. 1992, AJ, 104, 372

Larson, R. B. 1969, MNRAS, 145, 271

Lee, C. W., Bourke, T. L., Myers, P. C., et al. 2009, ApJ, 693, 1290

Lee, C. W., Kim, M.-R., Kim, G., et al. 2013, ApJ, 777, 50

Levine, J. L., Steinhauer, A., Elston, R. J., & Lada, E. A. 2006, ApJ, 646, 1215

Liu, T., Zhang, Q., Kim, K.-T., et al. 2016, ApJS, 222, 7

López Martí, B., Jiménez-Esteban, F., Bayo, A., et al. 2013, A&A, 556, A144

Luhman, K. L., Whitney, B. A., Meade, M. R., et al. 2006, ApJ, 647, 1180

Machida, M. N., Inutsuka, S.-i., & Matsumoto, T. 2008, ApJ, 676, 1088

Maddalena, R. J. & Morris, M. 1987, ApJ, 323, 179

Mainzer, A., Bauer, J., Grav, T., et al. 2011, ApJ, 731, 53

Makovoz, D. & Marleau, F. R. 2005, PASP, 117, 1113

Matzner, C. D. & Levin, Y. 2005, ApJ, 628, 817

Morales-Calderón, M. 2008, PhD dissertation, Universidad Autónoma de Madrid

Morata, O., Palau, A., González, R. F., et al. 2015, ApJ, 807, 55

Murdin, P. & Penston, M. V. 1977, MNRAS, 181, 657

Myers, P. C., Adams, F. C., Chen, H., & Schaff, E. 1998, ApJ, 492, 703

Onishi, T., Mizuno, A., & Fukui, Y. 1999, PASJ, 51, 257

Ossenkopf, V. & Henning, T. 1994, A&A, 291, 943

Padoan, P. & Nordlund, Å. 2004, ApJ, 617, 559

Palau, A., de Gregorio-Monsalvo, I., Morata, O., et al. 2012, MNRAS, 424, 2778

Palau, A., Zapata, L. A., Rodríguez, L. F., et al. 2014, MNRAS, 444, 833

Polychroni, D., Schisano, E., Elia, D., et al. 2013, ArXiv e-prints [arXiv:1309.2332]

Reipurth, B. & Clarke, C. 2001, AJ, 122, 432

Riaz, B., Vorobyov, E., Harsono, D., et al. 2016, ArXiv e-prints [arXiv:1610.03093]

Sacchi, N., La Franca, F., Feruglio, C., et al. 2009, ApJ, 703, 1778

Sánchez-Monge, Á., Palau, A., Fontani, F., et al. 2013, MNRAS, 432, 3288

Scholz, A., Geers, V., Clark, P., Jayawardhana, R., & Muzic, K. 2013, ApJ, 775,

Siess, L., Dufour, E., & Forestini, M. 2000, A&A, 358, 593

Skrutskie, M. F. et al. 2006, AJ, 131, 1163

Surace, J. A., Shupe, D. L., Fang, F., et al. 2004, VizieR Online Data Catalog,

Tobin, J. J., Looney, L. W., Li, Z.-Y., et al. 2016, ApJ, 818, 73

Weiß, A., Kovács, A., Coppin, K., et al. 2009, ApJ, 707, 1201

Whitworth, A. P. & Stamatellos, D. 2006, A&A, 458, 817

Whitworth, A. P. & Zinnecker, H. 2004, A&A, 427, 299

Wright, E. L., Eisenhardt, P. R. M., Mainzer, A. K., et al. 2010, AJ, 140, 1868

Young, C. H. & Evans, II, N. J. 2005, ApJ, 627, 293

Young, C. H., Jørgensen, J. K., Shirley, Y. L., et al. 2004, ApJS, 154, 396

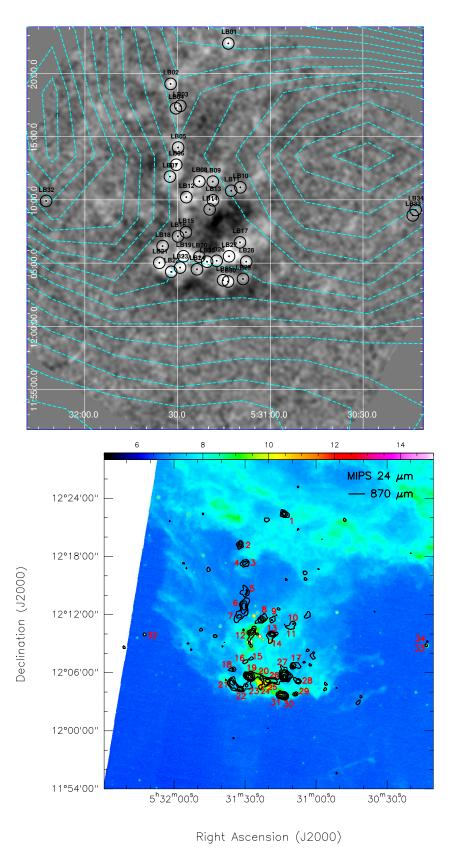


Fig. 1. Top.- Our APEX/LABOCA image, with the 34 sources at 870 μ m. Black open circles correspond to the LABOCA identified sources, with a 27.6 arcsec beam size. The total size of the map is about 38 arcmin in diameter. The cyan lines represent the H α emission (Virginia Tech Spectral line Survey with 6 arcmin resolution, Finkbeiner 2003). **Bottom.**- Color scale: MIPS image at 24 μ m of B30. Black contours correspond to 3, 5, 7, 9, 12, and 15 times the rms noise of the 870 μ m emission (which varies across the image and it increases toward the edge of the map). The 34 submillimeter identified sources are marked with red labels.

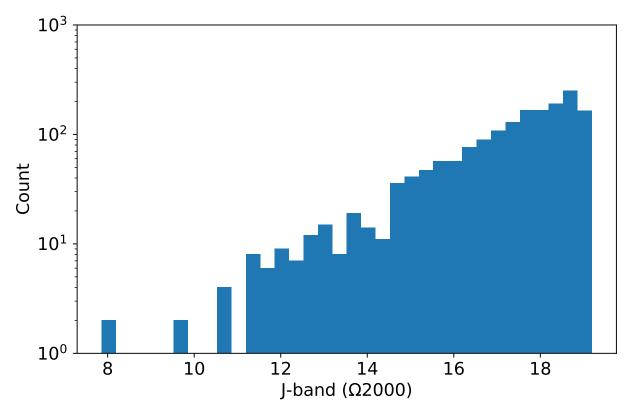


Fig. 2. Number of near-IR detections with CAHA/O2000 in the APEX/LABOCA FOV. The bin size has been estimated via the Freedman Diaconis Estimator (resilient to outliers). We estimate that the completeness limit is at J_{compl} =18.75 mag and the detection limit at J_{lim} =20.5 mag.

Article number, page 12 of 48

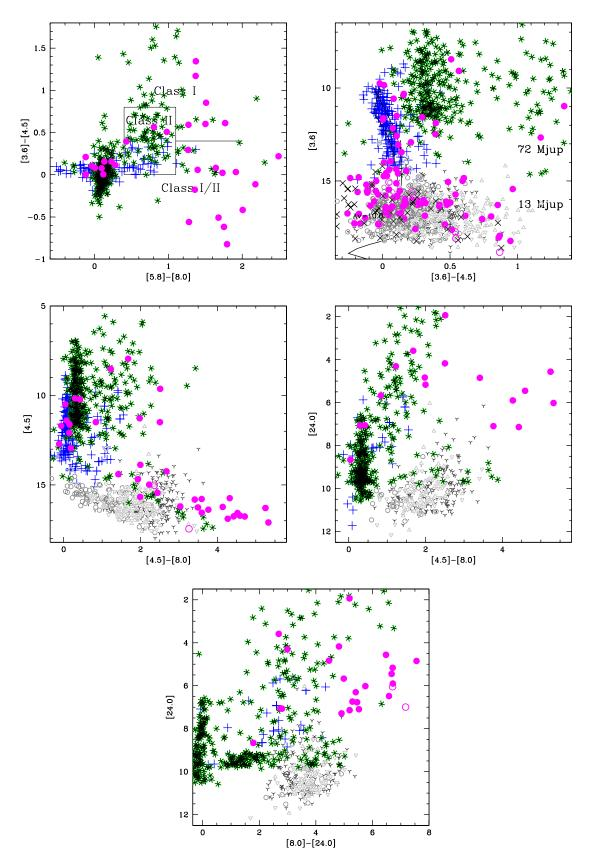


Fig. 3. Spitzer/IRAC CCD and CMDs. The first panel (top, left) displays the areas where Class I, II and III objects are located (assuming a stellar or substellar nature). The optical/IR counterparts of the B30 APEX/LABOCA sources are represented as magenta circles (solid for probable and possible members, empty circles for unknown status and a black cross for probable and possible non-members). For comparison, we have added known members of the ~5-8 Myr cluster C69 as plus, blue symbols, which is located in the same star forming region complex ((Dolan & Mathieu 1999; Barrado y Navascués et al. 2004, 2007; Morales-Calderón 2008; Barrado et al. 2011; Bayo et al. 2011)). We have also added confirmed members of Serpens from Harvey et al. (2007), about ~2 Myr, as green-black asterisks. Most of our B30 counterparts can be classified as Class I or as transitional objects between Class I and Class II. Other panels include extragalactic sources as light gray symbols and have been extracted from Sacchi et al. (2009): up- and down-ward open triangles correspond to the AGN1 and AGN2, whereas three-point stationary page empissions line galaxies and open circles other galaxies. We also have include BT-settl isochrones (Allard et al. 2012) with 3 and 20 Myr.

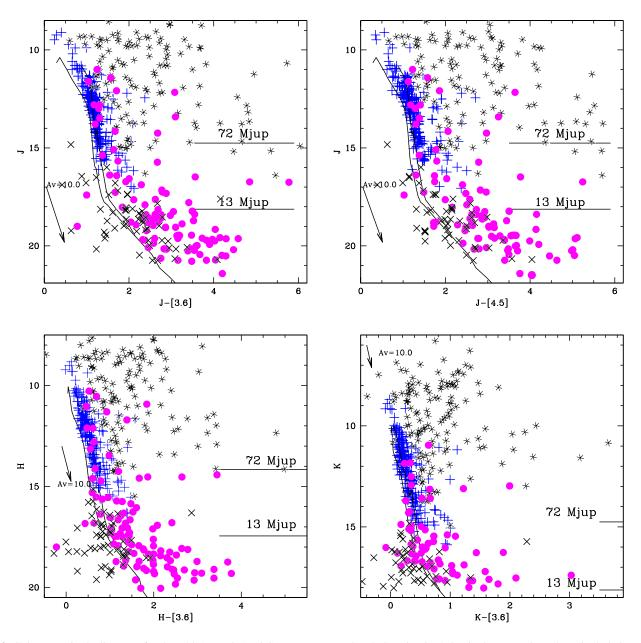


Fig. 4. Color-magnitude diagrams for the B30 APEX/LABOCA counterparts. Symbols as in Fig. 3, but in these panels we have included confirmed members of Taurus from Luhman et al. (2006), about 1-2 Myr, as asterisks. As a reference, the locations for 72 and 13 $M_{Jupiter}$ very low-mass objects at 3 Myr are also included, based on 3 Myr isochrone by (Allard et al. 2012).

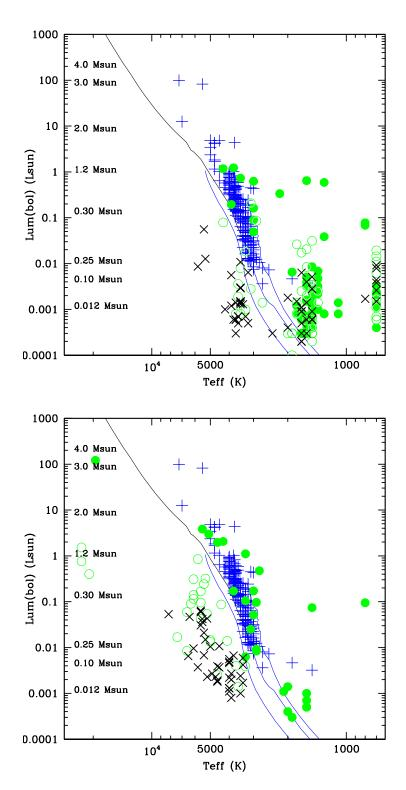


Fig. 5. Rejection of possible counterparts based on their location on the HRD. Big, black crosses correspond to possible and probable non-members. Candidate members are shown as open green circles (possible members) and solid green circles (probable members). The bolometric luminosity and the effective temperature were derived using a fixed value of the reddening (Av=0.322) or it was derived during the fitting process (left and right hand-side panels, respectively). Collinder 69 known members, located at similar distance, are displayed as blue plus symbols, and were selected from Dolan & Mathieu (1999), Barrado y Navascués et al. (2007) and Morales-Calderón (2008) and Barrado et al. (2011). Isochrones correspond to a 20 Myr isochrone from Siess et al. (2000) –upper part of the main sequence, in black– and Settl models –blue lines with 1, 20, and 10,000 Myr– from the Lyon group (Allard et al. 2012). We note that some possible members can be found well below the Collinder 69 cluster sequence.

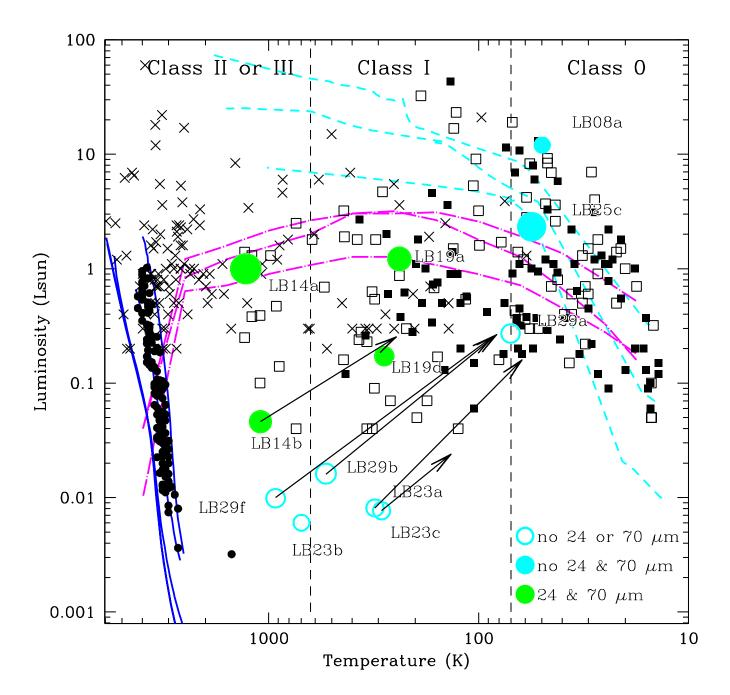


Fig. 6. L_{bol} vs. T_{bol} after Young & Evans (2005) and Dunham et al. (2008). Sources compiled in these two works, with evidences for being embedded low luminosity sources, are shown as solid black squares. Young members from Tobin et al. (2016) in Perseus are displayed as open squares. The black crosses correspond to Taurus members in Chen et al. (1995), whereas solid, black circles come from Bayo et al. (2011) and the Collinder 69 cluster. The cyan, short-dashed lines show the evolutionary tracks for the three models with different masses (in solar masses) considered by Young & Evans (2005). The magenta, dotted and long-dashed lines show the evolutionary tracks for three models considered by Myers et al. (1998). The blue solid lines correspond to isochrones by Baraffe et al. (1998). The vertical dashed lines show the Class 0–I and Class I–II T_{bol} boundaries from Chen et al. (1995). The big, labeled circles correspond to several counterparts for our B30 sources detected at 70 μ m (our group A). Green with detections at 24 μ m and cyan undetected at that band. Solid (green or cyan) circles denote counterparts whose properties have been derived with the 870 μm flux (for counterparts assumed to the primary origin of the submm emission), whereas open symbols represents values estimated without this Article number, page 16 of 48 influx, and the arrows move their location to the values derived when including this value.

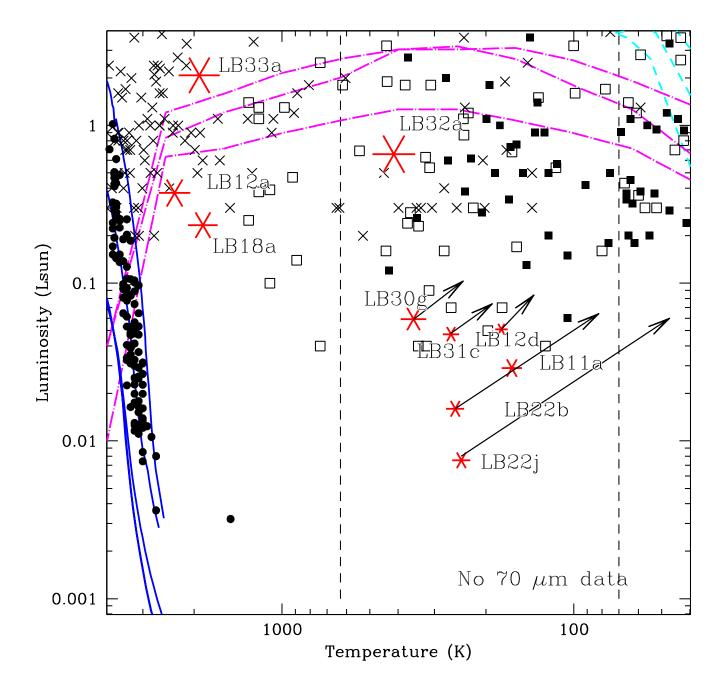


Fig. 7. Symbols as in Fig. 6 except for our B30 sources. Sample in group C1 are located outside the area surveyed by MIPS M2 but they have been detected at 24 μ m. The red asterisks represent values estimated when the flux at 870 μ m has not been included, whereas the end of the arrows signals the values derived with the submm flux.

Table 1. Summary of the instruments and photometry: beam size and pointing errors

Instrument	Bands	Beam FWHM /seeing	ErrorPos	Mag(lim)	Flux(lim)	ZP^3
		(arcsec)	(arcsec)		(Jy)	
DM	V,Rc,Ic	_	_	21.0,21.0,19.0	_	3952.79, 3002.88, 2520.19
INT/WFC	r,i	_	_	22.88, 21.50	_	
2MASS	JHKs	_	_	16.8, 16.1, 15.3	_	1636.77, 1115.71, 671.53
Omega2000 ¹	J	_	0.5	20.00	_	1636.77
Omega2000 ²	JHKs	_	0.5	21.30, 20.40, 18.25	_	1636.77, 1115.71, 671.53
Spitzer/IRAC	3.6, 4.5, 5.8, 8.0	1.66, 1.72, 1.88, 1.98	~1	18.25, 17.75, 15.625, 15.25	-	277.5, 179.5, 116.6,63.1
Spitzer/MIPS	24, 70	5.8, 18.6	~1	9.0, –	-	7.18, 0.778
WISE	3.4, 4.6, 12, 22	6.1, 6.4, 6.5, 12.0	<1	17.40, 16.05, 11.85, 8.30	_	309.540, 171.787, 31.674, 8.363
Akari/IRC	9, 18	$\sim 2.4^4$	2	_	0.050, 0,120	_
Akari/FIS	65, 90, 140, 160	37, 39, 58, 61	8	_	2.4, 0.55, 1.4, 6.3	_
APEX/LABOCA	870	27.6	35	_	0.03	_

¹ December 2007.
2 August 2011.
3 Flux (Jy) = ZP×10^{-0.4×Mag}.
4 A 4 pixel binning was applied, so the actual beam size is close to 9.5 arcsec.
5 A nominal value of 3 arcsec as quoted in Weiß et al. (2009), but our own calibrations have an pointing error of 1 arcsec. In any case, for our counterpart search we have used 5 arcsec.

Table 2. APEX/LABOCA sources in Barnard 30.

B30-	RA ¹	DEC ¹	S_{ν}^{2}	I_{peak}^{3}	A_V^4	Ma	ıss ⁵	L(int) ⁶	Flux	Ang.	rms	Gr ⁸	Type ⁹	ВГ)? ¹⁰
ID			(87	0 μm)		All	Peak		$70\mu m$	size ⁷	870			in	in
	(2000.0)	(2000.0)	(mJy) (1	mJy/beam)	(mag)	(M_{\odot})	$({ m M}_{\odot})$	(L_{\odot})	(Jy)	(")	(mJy)			beam	5"
LB01	05 31 13.64	12 22 22.7	182	114	4.109	0.266	0.166	< 0.382	< 0.89	22	16	B2	starless	-	
LB02	05 31 32.30	12 19 14.7	68	68	4.141	0.099	0.099	< 0.230	< 0.52	PL	11	B2	excess	Y	-
$LB03^a$	05 31 29.20	12 17 22.7	39	39	2.471	0.057	0.057	-	-	PL	9	C2	YSO	Y	a^{BD}
$LB04^a$	05 31 30.56	12 17 18.7	40	40	2.841	0.059	0.059	-	-	PL	9	C2	excess	Y	-
LB05	05 31 29.47	12 14 30.7	56	35	3.064	0.081	0.051	-	-	36	77	C2	YSO	Y	a
LB06	05 31 30.83	12 12 46.7	144	527	4.670	0.210	0.077	-	_	49	8	C2	starless	Y	-
LB07	05 31 32.19	12 11 46.7	36	36	4.415	0.052	0.052	-	-	PL	7	C2	YSO	Y	a^{BD}
LB08	05 31 23.19	12 11 26.7	73	46	2.486	0.106	0.066	1.223	3.07	27	7	A2	YSO	-	a
LB09	05 31 18.55	12 11 26.7	30	30	3.134	0.043	0.043	< 0.422	< 0.99	PL	7	B2	YSO	Y	a^{BD}
LB10	05 31 09.55	12 11 02.7	32	33	1.146	0.046	0.046	-	-	PL	7	C2	YSO	Y	a^{BD}
LB11	05 31 10.37	12 10 38.7	32	33	1.844	0.046	0.046	-	-	PL	7	C1	excess	Y	_
LB12	05 31 27.01	12 10 14.7	59	59	2.474	0.087	0.087	-	-	PL	7	C1	excess	Y	-
LB13	05 31 18.55	12 09 58.7	74	59	3.873	0.108	0.086	< 0.382	< 0.89	23	7	B2	starless	Y	-
LB14	05 31 19.37	12 09 10.7	35	35	1.984	0.051	0.051	0.276	0.63	PL	7	A1	YSO	Y	a
LB15	05 31 27.28	12 07 26.7	38	38	2.736	0.056	0.056	< 0.406	< 0.95	PL	7	B2	starless	-	-
LB16	05 31 30.01	12 07 06.7	36	36	3.115	0.053	0.053	_	-	PL	7	C2	starless	Y	_
LB17	05 31 09.82	12 06 42.7	40	40	3.236	0.059	0.059	-	-	PL	7	C2	YSO	Y	a^{BD}
LB18	05 31 34.92	12 06 22.7	41	41	2.917	0.059	0.059	-	-	PL	8	C1	excess	Y	-
$LB19^b$	05 31 28.10	12 05 30.7	125	793	2.759	0.182	0.116	0.402	0.94	24	7	A1	YSO	Y	a, b
$LB20^{c}$	05 31 22.91	12 05 30.7	33	33	1.775	0.048	0.048	< 0.592	<1.42	PL	7	B2*	excess	Y	_
LB21	05 31 36.00	12 05 02.7	74	42	3.897	0.108	0.061	_	-	62	7	C2*	YSO	Y	a^{BD}
$LB22^d$	05 31 31.64	12 04 14.7	60	60	2.710	0.088	0.088	_	_	PL	7	C1	YSO	Y	a^{BD}
$LB23^e$	05 31 29.19	12 04 38.7	32	32	3.100	0.046	0.046	0.189	0.42	PL	7	A2	excess	Y	_
LB24	05 31 23.46	12 04 30.7	30	30	2.376	0.044	0.044	< 0.604	<1.45	PL	7	B1	excess	Y	-
LB25	05 31 20.46	12 05 06.7	87	52	1.898	0.126	0.076	0.557^{j}	1.33^{j}	34	8	A2	YSO	Y	a^{BD} , e
LB26	05 31 17.73	12 05 06.7	40	40	2.960	0.058	0.058	_	_	PL	7	C2	excess	Y	_
$LB27^f$	05 31 13.37	12 05 30.7	191	103	4.232	0.279	0.150	_	_	29	7	C2*	excess	Y	_
$LB28^g$	05 31 07.64	12 05 06.7	48	48	3.477	0.071	0.071	< 0.573	<1.37	PL	7	B2*	excess	Y	_
LB29	05 31 08.73	12 03 46.7	44	44	3.430	0.064	0.064	0.337	0.78	PL	7	A2*	YSO	Y	a^{BD}
LB30	05 31 13.37	12 03 34.7	84	69	2.840	0.123	0.101	_	_	29	7	C1	excess	Y	_
LB31	05 31 15.28	12 03 38.7	56	56	2.378	0.082	0.082	_	_	PL	7	C1	excess	Y	_
$LB32^h$	05 32 12.56	12 09 54.7	85	85	_	0.123	0.123	_	_	PL	16	C1	YSO	_	a
$LB33^i$	05 30 13.36	12 08 46.7	60	60	0.714	0.087	0.087	_	_	PL	16	C1	YSO	_	a
$LB34^i$	05 30 13.36	12 08 58.7	44	44	0.123	0.064	0.064	_	_	PL	16	C2	starless	_	_
												-			

¹ Position of the maximum emission of the cores. The coordinates have an error of approximately 1 arcsec (pointing rms, but each APEX/LABOCA cell has a 4 arcsec size).

 $^{^2}$ APEX/LABOCA flux density at 870 μ m computed above 3σ emission. The absolute uncertainty in the flux scale is 8%.

³ APEX/LABOCA peak intensity at $870 \mu m$ (maximum of the emission). For point-like sources, the value is equal to the previous column.

⁴ Values derived from the extinction map, with a resolution of 1.5 arcmin, three times larger the LABOCA beam-size.

⁵ Envelope masses derived using the $870 \,\mu\text{m}$ flux densities and assuming a dust temperature of 15 K (Sánchez-Monge et al. 2013), and a dust (and gas) mass opacity coefficient of $0.0175 \,\text{cm}^2 \,\text{g}^{-1}$ (obtained by interpolating the tabulated values of Ossenkopf & Henning 1994, see subsec. 3.1). The uncertainty in the masses due to the dust temperature and opacity law is estimated to be a factor of 4.

⁶ Internal luminosity of the core, based on MIPS flux at 70 μ m, after Dunham et al. (2008).

Deconvolved size after fitting a Gaussian to the cores. The averaged of the major and minor axis is represented. "PL" stands for point-like source.

⁸ Gr = Groups based on the detection at 70 and 24 μ m and presence of counterparts, as discussed in subsection 2.7: A1 = Detection at 70 and 24 μ m; A2 = detection at 70 and upper limit at 24 μ m; B1 = upper limit at 70 μ m and detection at 24 μ m; B2 = upper limit both at 70 and 24 μ m; C1 = no data at 70 μ m and detection at 24 μ m; C2 = no data at 70 μ m and upper limit at 24 μ m.

⁹ Tentative classification:

YSO = Young Stellar Object, with a optical and/or near-IR sources within 5 arcsec of APEX/LABOCA central coordinate. Our tentative interpretation is that most of them are proto-stars or proto-BDs. Excess = Optical and/or near-IR sources with excesses within the APEX/LABOCA beam but farther than 5 arcsec. The submm source cannot be assigned unambiguously to any counterpart so its nature remains unknown. Starless = Possible starless core, since there is neither counterparts closer than 5 arcsec nor an optical/IR source farther away with excess.

¹⁰ Presence of brown dwarf candidates: the first column indicates whether there is a BD candidate within APEX/LABOCA beam, whereas the second column indicates whether there is a optical/IR counterpart within 5 arcsec from APEX/LABOCA peak (the letter for the identification and the "BD" super-index for the substellar candidates).

^a B30-LB03 and B30-LB04 very close to each other, see subsection A.1.

^b IRAS05286+1203, RA=82.8671, DEC=+12.0899, [12]=7.79e-01±0.0779 Jy, [25]=1.91e+00±0.2101 Jy, [60]=9.35e+00±1.7765 Jy, [100]=7.04e+01±14.784 Jy. LB30-LB19d has a MIPS 2 flux at 70 μm of 0.200 Jy, which translate to L(int)=0.094 L_{\odot} (i.e., a VeLLO). Note that within the LABOCA beam there is a APEX/SABOCA source detected at 350 μm (B30-SB08, Huélamo et al. 2017)).

 $[^]c$ B30-LB20 contains a APEX/SABOCA at 350 μ m (B30-SB09, Huélamo et al. 2017)).

^d There are two APEX/SABOCA sources within the B30-LB22 beam (B30-SB03 and B30-SB04, Huélamo et al. 2017).

^e There are two APEX/SABOCA sources within the B30-LB23 beam (B30-SB05 and B30-SB06, Huélamo et al. 2017).

 $[^]f$ B30-LB27 contains a APEX/SABOCA at 350 μ m (B30-SB12, Huélamo et al. 2017)).

g B30-LB28 contains a APEX/SABOCA at 350 μm (B30-SB16, Huélamo et al. 2017)).

 $[^]h$ IRAS05293+1207, RA=83.0450, DEC=+12.1629, [12] <2.50e-01 Jy, [25] <2.71e-01 Jy, [60]=1.15e+00±0.1725 Jy, [100] <2.66e+01 Jy.

ⁱ B30-LB33 and B30-LB34 very close to each other, see subsection A.1.

^j The MIPS M2 flux probably corresponds to the counterpart identified as LB25c.

^{*} Extended emission at 24 μ m.

Table 3. Photometric data for all counterparts.

CIVII	ı	1	ı	ı	I	I	I	ı	I	ı	ı	ı	ı	1	1	1	1	ı	ı	I	1	I	ı	I	I	I	I	I	I	I	I	I	I	I	I	I	I	I	I	ı	I	I	I
1141	ı	I	I	I	I	I	I	I	I	I	I	I	I	1	1	I	1	I	I	I	I	I	I	I	I	I	I	I	I	I	I	I	I	I	I	I	I	I	I	I	I	I	I
ţ	0.041	1	ı	I	1	I	0.118	I	I	ı	I	I	I	0.084	I	1	I	0.014	0.069	I	I	I	0.051	I	I	I	I	I	I	I	1	0.278	I	I	I	I	I	I	I	I	I	0.718	I
ţ	11.766	1	1	1	1	I	12.973	I	I	ı	ı	ı	1	12.998	1	1	1	10.454	12.757	I	I	I	12.828	I	I	I	I	I	I	I	1 !	14.127	I	I	I	I	I	I	1	I	I	14.163	I
}	0.012	1	ı	ı	I	I	0.104	I	I	I	0.082		I	0.109	0.227	0.123	0.123	9000	0.041	I	I	I	0.021	I	I	I	I	I	I	I	I	I	I	I	I	I	I	I	I	I	I	I	I
}	11.647	1	ı	1	1	I	14.245	I	I	I	14.403		I	14.509	15.452	14.892	14.892	10.459	13.036	I	I	I	12.708	I	I	I	I	I	I	I	1	I	I	I	I	I	I	I	I	I	I	I	I
}	0.004	1	0.053	0.166	0.133	0.193	0.019	0.133	0.047	0.147	0.02		0.193	0.044	0.039	0.021	0.021	0.002	0.00	0.071	0.272	I	900.0	0.381	0.068	0.126	0.098	0.417	0.18	0.161	0.087	L	0.215	I	1	0.1111	0.064	0.038	I	0.442	I	I	0.275
ļ	11.702	1	15.386	17.078	17.198	17.536	14.398	17.088	15.811	16.943	14.476) I	17.491	15.438	15.608	14.726	14.726	10.496	12.944	16.202	17.621	I	12.709	17.958	15.857	16.653	16.582	18.086	17.181	17.083	16.314	I	17.37	I	1	16.638	15.925	15.551	I	17.972	I	I	17.447
	0.003	1	0.044	0.197	0.159	0.193	0.017	0.104	0.028	0.059	0.011	1	0.078	0.054	0.02	0.013	0.013	0.002	0.007	0.049	0.28	0.339	0.004	0.442	0.048	0.063	0.067	0.241	0.251	0.145	0.055	L	0.084	0.265	0.799	0.077	0.043	0.029	0.227	0.379	I	I	0.109
	11.704	1	15.599	17.945	17.736	18.079	14.990	17.083	15.978	16.768	14.590	1	17.282	16.291	15.406	14.735	14.735	10.578	13.060	16.354	18.180	18.184	12.919	18.825	16.278	16.614	16.719	18.068	18.041	17.567	16.386	I	16.700	18.399	18.331	16.759	16.151	15.747	17.752	18.223	I	I	17.051
	1	1	1	1	1	I	I	0.183	0.067	0.142	0.019	1	1	0.14	0.036	0.030	0.030	I	9000	0.090	0.160	I	9000	I	0.077	0.107	I	0.200	I	0.173	1	ı	0.130	I	1	0.121	0.058	0.052	I	0.210	I	I	0.139
1	1	1	ı	1	1	I	I	17.288	16.342	17.582	14.936	17.072	1	17.667	15.612	15.460	15.460	I	13.585	16.971	17.704	I	13.585	I	16.682	17.092	I	17.945	I	17.706	1	I	17.461	I	1	16.934	16.224	16.095	1	17.671	I	I	17.785
ega2000	1	1	1	1	1	ı	ı	ı	0.027	0.057	0.005	0.031	0.098	0.073	0.010	0.010	0.010	0.002	0.002	0.028	0.054	0.164	0.002	I	0.026	990.0	0.140	0.098	0.138	0.114	0.050	0.162	0.066	0.137	0.192	0.055	0.018	0.016	0.068	0.093	0.091	I	090.0
CAHA/Omega2000	1	I	ı	I	I	I	I	I	17.397	18.314	15.547	17.627	19.055	18.671	16.266	16.261	16.261	11.038	14.257	17.471	18.232	19.210	14.589	I	17.462	18.540	19.641	18.959	19.626	18.871	17.883	19.088	18.531	19.383	20.036	17.844	16.995	16.822	17.744	19.025	19.086	I	18.431
	0.070	0.070	ı	I	1	I	I	I	0.061	0.122	0.007	0.053	0.098	0.113	0.011	0.021	0.021	0.004	0.003	0.042	0.069	0.142	0.005	I	0.058	0.137	I	0.177	I	0.136	0.088	L	0.129	I	1 ;	0.081	0.028	0.028	I	0.129	0.148	I	0.098
•	12.990	14.301	ı	ı	I	I	I	I	19.454	20.442	16.88	19.223	20.167	20.485	17.364	18.23	18.23	11.619	15.729	18.822	19.612	20.736	16.482	I	19.451	20.695	I	20.743	I	20.652	18.954	I	20.072	I	1	18.926	18.546	18.534	I	20.469	21.077	I	20.161
(deg)	12.3743267	12.3746628	12.376833	12.3225374	12.3257999	12.3213615	12.3129959	12.2894562	12.2891899	12.288692	12.2905016	12.2934734	12.2850072	12.2819404	12.2881695	12.2929915	12.2929915	12.2411915	12.2423194	12.247714	12.2437099	12.2481522	12.2138781	12.2117243	12.216362	12.2186419	12.1965247	12.1965027	12.1992986	12.1927908	12.1930475	12.1999506	12.1990874	12.2009678	12.1977526	12.1911092	12.195165	12.1849561	12.1976932	12.1841564	12.1900185	12.1867886	12.1925179
(deg)	82.8103943	82.8095387	82.8108063	82.8820496	82.8837585	82.888237	82.8833542	82.8649428	82.8715635	82.878997	82.8828009	82.8781682	82.8704761	82.8752735	82.8685852	82.877498	82.877498	82.872252	82.8752217	82.8747836	82.8662881	82.8728663	82.8729098	82.8817291	82.8716738	82.8820695	82.8845502	82.8816234	82.8828726	82.8825019	82.8775824	82.8885421	82.8901372	82.8783659	85.8/9/887	82.8479608	82.8490389	82.8478087	82.8487087	82.8450846	82.8393117	82.8410187	82.8538342
	LB01 a	LB01 b	$LB01^{-}$	$LB02^{-}a$	LB02b	$LB02^{-}c$	$LB02_d$	LB03h	$LB03^{-}$	LB03 b	LB03 c	LB03_d	LB03 e	$LB03^{-}f$	$LB03_{g}$	$LB03\overline{i}$	$LB04^{-}$	$LB05_a$	$LB05_b$	$LB05_c$	$LB05_d$	$LB05_e$	LB06_a	$LB06_b$	$LB06_c$	P_{00}	$LB07_a$	$LB07_b$	$LB07_c$	$LB07_d$	LB07_e	$LB07_1$	LB07_g	LB07_h	$LB0/_{-1}$	LB08_a	$LB08_b$	LB08_c	$LB08_d$	$LB08_e$	$LB08_f$	$LB08_g$	LB08 h

Table 3. Photometric data for all counterparts.

eM1		I	I	1	I	I	I	I	ı	I	ı	ı	ı	1	1	I	I	I	I	I	I	I	0.079	I	I	I	I	I	0.431^{*}	I	L	0.062	1 :	0.061^{*}	I	1	I	I	I	I	1 1	ı
MI		I	I	I	I	I	I	I	I	I	I	I	I	I	I	I	I	I	I	I	I	I	6.527	I	I	I	I	I	7.719*	I	1	5.409	1 :	6.049*	I	I	I	I	I	I	1 1	I
eI4		I	I	1	1	1	I	I	I	I	I	I	I	ı	I	1	1	0.16	I	I	I	I	I	I	0.194	I	I	I	0.038	I	0.164	I	1	0.273	I	0.184	0.607	0.456	I	1	0.078	I
4		I	I	1	I	I	I	I	I	I	I	I	I	I	I	I	1	13.683	I	I	I	I	I	I	12.307	I	I	I	9.802	I	12.761	I	1 9	12.759	I	12.552	13.248	13.168	I	1	11.947	ı
CID		I	ı	0.207	1	1	I	I	ı	0.213	1	I	1	ı	ı	1	0.129	I	I	I	I	I	I	ı	I	I	ı	I	0.007	I	0.174	0.187	0.081	I	0.215	0.268	ı	1	1	1	0.024	ı
CI		I	I	14.921	1	1	I	I	ı	15.057	1	I	1	ı	ı	1	14.331	ı	I	I	I	I	I	ı	I	I	ı	ı	10.031	I	14.53	12.333	12.05	I	13.631	14.003	ı	ı	I	1	12.043	ı
712	, ,	0.106	0.229	0.033	0.139	0.054	0.749	0.371	0.561	0.048	0.146	0.049	0.045	0.08	0.056	0.063	0.012	0.047	0.317	0.027	I	0.152	I	I	I	0.384	I	0.213	0.002	0.04	0.094	0.19	0.128	I	0.054	I	I	0.1	0.104	I	0.005	0.437
7	,,,,,,,	16.666	17.119	15.268	17.073	15.763	18.235	17.654	18.296	15.865	16.959	15.733	15.614	16.42	15.952	16.027	13.992	15.671	17.781	15.08	I	17.115	I	ı	I	17.77	ı	17.349	10.223	14.266	16.255	15.762	15.583	I	15.021	I	ı	16.202	15.661	1	12.092	0.00.11
110	, , ,	0.096	0.16	0.018	0.101	0.038	0.129	0.232	0.269	0.052	0.104	0.036	0.038	0.051	0.042	0.049	0.008	0.036	0.216	0.02	0.719	0.262	I	0.378	I	0.276	0.169	0.299	0.002	0.027	0.137	0.158	0.074	I	0.034	I	ı	0.083	0.079	0.038	0.004	0.70
=	0000	16.683	16.991	15.190	17.154	16.018	16.833	17.209	18.093	16.183	17.098	15.842	15.870	16.329	16.023	16.284	14.003	15.780	17.883	14.841	18.934	17.628	I	17.884	ı	17.436	17.304	17.978	10.378	14.367	16.867	15.783	15.532	I	15.123	I	I	16.354	16.163	14.845	12.168	0/7./1
45	000	0.208	I	0.047	0.140	990.0	0.129	I	I	0.063	0.155	0.103	0.054	0.150	0.064	0.093	0.011	0.075	I	0.025	I	I	I	I	I	I	I	0.135	1	0.130	I	I	I	I	0.050	I	I	0.099	I	I	0.003	I
4	0	17.995	I	15.821	17.613	16.445	17.444	I	I	16.300	17.647	16.642	16.119	17.654	16.297	16.694	14.305	16.294	I	15.183	I	I	I	I	I	I	I	18.031	1	17.395	I	I	I	I	16.038	I	I	17.083	I	I	12.516	I
000000	egazooo	0.084	0.136	0.016	0.063	0.019	0.053	0.110	0.137	0.016	0.041	0.032	0.011	0.045	0.016	0.024	0.002	0.026	0.054	0.005	0.101	0.095	0.142	0.161	0.136	0.047	0.147	0.053	0.003	I	0.134	I (0.167	I	0.022	0.136	I	0.037	0.120	I	0.001	0.107
OAUA/Omegae	AHA/OIII	18.666	19.534	16.650	18.466	17.047	18.253	19.205	19.125	16.817	17.959	17.289	16.455	18.089	16.844	17.290	14.604	17.059	18.302	15.526	19.190	18.940	19.470	20.044	19.430	18.090	19.323	18.221	11.305	I	18.861	1 1	19.307	I	17.102	18.462	I	17.768	19.539	I	12.801	10./10
3		0.144	I	0.040	0.119	0.031	0.085	0.155	I	0.018	0.040	0.044	0.011	0.061	0.020	0.030	0.002	0.041	0.052	0.005	0.144	0.125	0.1111	0.125	0.146	0.063	0.139	0.074	900.0	I	I	I	I	I	0.057	0.144	I	0.061	I	I	0.001	0.177
5		20.151	I	18.713	20.103	18.631	19.755	21.412	I	18.028	18.976	18.592	17.392	19.509	18.104	18.606	15.374	18.396	19.298	16.386	20.164	20.083	20.491	20.634	20.132	19.098	20.785	19.434	12.083	I	I	I	I	I	19.159	19.555	I	19.489	I	I	13.477	CC 1.07
	(deg)	12.1912422	12.192915	12.1910026	12.1877228	12.1865735	12.1928557	12.1940775	12.1960763	12.1845672	12.1863344	12.1816228	12.1805146	12.1829769	12.1827567	12.181736	12.1881804	12.1864233	12.1905084	12.1854864	12.1790492	12.1780491	12.1737653	12.1765574	12.1745673	12.1732308	12.170888	12.1760213	12.1723873	12.1732605	12.1773707	12.166592	12.1663629	12.169281	12.1702059	12.1677647	12.1651821	12.1739057	12.1758133	12.1714582	12.1614693	12.1030027
KA(ma)	(deg)	82.8274595	82.8286146	82.8233122	82.8244826	82.831573	82.8338717	82.8307994	82.8265858	82.7909414	82.7897077	82.789993	82.7906454	82.7929654	82.7940554	82.7954744	82.7929218	82.795761	82.792862	82.7826309	82.7848876	82.7873969	82.7921273	82.7991141	82.7959332	82.7977769	82.7945144	82.7871577	82.8622399	82.860249	82.8616483	82.858020	82.8602536	82.8658218	82.8675273	82.8669147	82.8647003	82.8687731	82.8610365	82.86409	82.8314832	00/0470.70
B30-ID		$LB09_a$	$LB09_b$	$LB09_c$	$LB09_d$	$LB09_e$	$LB09_f$	$LB09_g$	LB09 h	$LB10_{a}$	LB10 b	$LB10^{-}$	LB10_d	$LB10_e$	$LB10_f$	$LB10_g$	$LB10_h$	LB10_i	$LB10_{\ \ \ \ \ \ \ \ \ \ \ \ \ \ \ \ \ \ \$	$LB10_{k}$	$LB10_1$	$LB10_{m}$	LB11_a	$LB11_b$	$LB11_c$	LB11_d	$LB11_e$	$LB11_f$	LB12_a	$LB12_b$	LB12_c	LB12_d	LB12_e	$LB12_f$	$LB12_g$	$LB12_h$	$LB12_{j}$	LB12_j	$LB12_k$	LB12_1	LB13_a	LB13_0 62.8246/68 12.1038024 20.733 0.1122 18.718 0.107 =

Table 3. Photometric data for all counterparts.

0.001 10.005 0.001 8.50
$\begin{array}{cccccccccccccccccccccccccccccccccccc$
12.115 0.001 11.833 0.002 11.504 0.005
18.742 0.074 - 15.051
0.032 18.028 0.043 17.761 0.139 17.245 0.216
17.228
19.104 0.113 15.727
18.971 0.124 – 17.358
1 200
0.0/4 18.094 0.0/4 = = = = = = = = = = = = = = = = = = =
16.102 0.001 11.801 0.002 11.028
18.314 0.059 - 18.593
16.449 0.012 15.651 0.037 15.201
16.895 0.017 16.243 0.057 16.094 0
0.011 15.552 0.033 15.166
19.610
0.216 19.626 0.128
1 1
17.142 0.022 16.023 0.078 16.101
16.543
17.064 0.163
1000
18.644 0.085 =
17.399 0.026 17.012 0.098
0.001 11.707 0.001 10.936 0.001 10.320
16.072 0.044 17.332 0.153 15.431 10.103 0.103
10.100 0.103
19.129 0.130 = = 17.835 0.145
10.100 0.040 17.623 0.140 10.024
18.208 0.033 17.067 0.148 1
10.112 0.040 17.120 0.100 10.939
0.003 12.072 0.004 10.076
13.462 0.003 12.372 0.004 10.370
13.402 0.001 13.136 0.004 12.460
13.130 0.001 12.331 0.004 12.364
14.326 0.030 = 12.004
14.840
1
LB19_h 82.8668//6 12.08/5591 17.756 0.094

Article number, page 22 of 48

Table 3. Photometric data for all counterparts.

eM1	ı	I	1	0.122*	ı	I	ı		I	I	I	0.176^{*}	I	I	I	I	ı	I	ı		I	1 6	0.079	I	I	I	I	I	I	I	0.169^{*}	I	I	I	ı	I	I	I	I	ı	I	I	0.047*	0.048	I	I	I
MI	I	I	I	6.918*	I	I	ı		I	ļ	I	7.287*	I	I	I	I	1	I			I	1 9	6.749	I	I	I	I	I	1	1	7.137*	I	I	I	I	I	I	I	I	I	1	I	5.081*	4.804	I	I	I
el4	1	1	I	1	I	I	I		I	I	I	0.144	0.196	I	I	ı	- 1	ı	0.183	0.100	I	I	I	I	I	I	I	I	1	1	0.115	ı	I	0.169	I	I	I	I	I	ı	I	1	1	0.115	I	I	0.078
4	1	I	I	I	1	1	I		I	ļ	I	12.193	12.652	I	I	I	ı	I	13 022	13.00	I	I	I	I	I	I	I	I	1	1	12.328	I	I	12.957	I	I	I	I	ı	I	1	I	1	10.755	1	I	11.417
el3	0.079	1	0.005	0.006	0.356	1	ı		I	I	I	0.157	ı	1	1	ı	1	ı			I	1 6	0.152	I	I	1	I	I	0.113	1	0.203	0.177	0.211	I	I	I	I	1	I	ı	1	1	1	0.131	0.17	I	0.163
E3	13.315	1	9.645	9.719	14.628		١		I	I	I	13.954	ı	1	1	ı	1	1	ı		I	1	13.351	I	I	1	1	ı	13.569	1	14.334	14.456	15.117	I	1	I	ı	1	ı	ı	1	1	1	12.453	13.181	I	13.595
eI7	0.01	I	0.004	0.004	0.038	0.125		0 302	0.392	0.123	0.168	I	0.036	0.067	0.165	0.281	0.247	0.055	1		I	I	I	0.145	0.074	0.141	0.231	0.198	0.15	I	0.186	0.199	90.0	0.124	0.055	0.378	0.106	0.098	I	I	0.214	I	0.243	0.169	0.089	0.148	0.074
71	13.314	1	9.775	9.839	14.327	16.629		16.877	10.07	15.757	16.623	I	15.013	16.018	17.275	17.133	17,359	15.935			I	I	I	16.317	15.697	16.212	16.817	16.835	16.36	I	16.753	17.002	15.576	16.551	15.36	17.854	16.465	16.302	I	I	15.98	I	16.311	15.766	15.646	16.816	15 738
eII	0.015	0.103	0.002	0.003	0.028	0.135	0.266	0.200	0.317	0.09	0.217	I	0.039	0.068	0.36	0.236	0.21	0.075))		1 6	0.092	I	0.095	0.047	0.107	0.243	0.107	0.117	1	0.127	0.123	0.03	0.133	0.049	0.242	0.056	0.068	0.015	ı	1	1	1	0.168	0.088	0.124	8500
=	13.454	15.342	9.754	9.849	14.377	16.691	16.678	17 330	17.339	15.725	16.669	I	15.060	16.182	18.222	16.794	17.326	16.354	-		16 (61	10.61	I	15.884	15.438	15.927	16.805	16.467	16.431	I	16.336	16.742	15.468	16.864	15.282	17.485	16.256	16.372	14.379	I	ı	I	I	15.352	15.531	16.945	15625
S CP	0.007	I	I	1	0.030	0.085			I	ļ	I	I	I	0.126	0.131	0.136	ı	ı	I		1 1	0.116	I	I	0.043	0.075	0.073	0.189	I	0.189	1	0.144	0.050	I	0.034	0.160	0.074	I	0.060	ı	0.167	I	1	1	0.054	0.113	0.112
4	13.708	I	I	I	15.464	16.778			I	I	I	I	I	17.218	17.645	17.743	ı	I	ı		1 000 71	10.883	I	I	15.806	16.581	16.524	18.028	I	17.810	1	17.657	15.999	I	15.445	17.497	16.455	I	16.269	I	17.169	I	1	I	16.109	17.282	17 211
ega 1ega 2000	0.002	0.083	0.003	0.003	0.007	0.028	0.101	0.120	0.120	0.069	0.140	I	I	I	0.041	0.047	0.118	060)		1 6	0.040	I	0.08	0.00	0.020	0.019	0.065	0.103	0.053	0.161	0.063	0.017	0.114	0.007	0.065	0.025	0.082	0.016	0.120	0.087	I	1	ı	0.013	0.040	0.031
AHA/Omega2000	14.115	18.120	10.276	10.541	15.856	17.474	19 133	10.836	19.630	18.714	18.981	ı	ı	1	17.998	18.113	19,159	18.350			1 20 21	1.00./1	I	18.251	16.135	16.969	17.057	18.347	19.131	18.129	19.272	17.931	16.821	19.332	15.787	18.047	17.285	18.145	16.794	18.801	18.156	1	1	1	16.528	17.900	17,616
e C	0.002	0.118	0.003	0.003	0.022	0.046	0.120	0.110	1 1	0.071	1	1	ı	0.045	0.041	0.052	0.154	0.110			1 50 0	0.051	I	0.107	0.00	0.033	0.021	0.085	0.112	0.047	1	990.0	0.029	0.156	0.005	0.115	0.04	0.133	0.015	0.128	0.085	1	1	1	0.014	0.036	0.036
-	15.091	19.635	10.999	11.419	17.152	19.127	20.719	77.07	1 0	19.748	1	I	I	19.045	19.0	19.184	20.152	19.483) I		1 20 1	18.400	I	19.712	17.175	18.237	18.13	19.621	20.012	18.889	I	18.785	18.445	20.255	16.507	19.974	18.968	19.98	17.79	19.853	19.003	I	I	ı	17.642	18.872	18 877
DEC(ind) (deg) -	12.0902626	12.0917094	12.0966039	12.0955432	12.0930814	12.096629	12 0959187	12.006218	12.0900210	12.0983201	12.0926289	12.0846224	12.0812626	12.081975	12.0891346	12.0828322	12.0914761	12.0873348	12 0861282	12.0801202	12:0622341	12.0712383	12.070272	12.0692825	12.0684093	12.069021	12.0706474	12.0713157	12.0709514	12.0659626	12.0683098	12.0754017	12.0797718	12.0778312	12.0718283	12.0782548	12.0757307	12.0814827	12.0724084	12.080151	12.0748369	12.0784426	12.0800447	12.075634	12.072453	12.0696761	12 08225
KA(md) (deg)	82.8508555	82.8513261	82.8402513	82.8394462	82.8394127	82.8468218	82 8439374	47.5.CF0.25 47.6.CF0.25	00044000	82.8430989	82.8529105	82.8988495	82.899437	82.90199	82.8997765	82.906055	82,8998506	82.8943406	82 8072307	82.8277103	575550000	82.8822/65	82.879810	82.8842633	82.8865316	82.883323	82.8850515	82.886582	82.876306	82.879455	82.8845747	82.8733007	82.8740083	82.8761053	82.8687196	82.8684924	82.8684686	82.8733448	82.8712059	82.87796	82.8498907	82.8529587	82.8439484	82.844633	82.8468915	82.8432544	82 8469663
B30-ID	LB20_a	$LB20^{-}b$	LB20_c	$LB20_d$	LB20 e	LB20_f	I B20 o	1 B20 h	LB20_II	$LB20_{-1}$	LB20_j	LB21_a	LB21_b	$LB21^{-}c$	LB21_d	LB21e	LB21 f	LB21 σ	I R21 h	LB21_H	LD21_1	LB22_a	$LB22_b$	$LB22_c$	$LB22_d$	$LB22_e$	$LB22_f$	$LB22_g$	$LB22_h$	LB22_i	LB22_j	LB23_a	$LB23_b$	$LB23_c$	$LB23_d$	$LB23_e$	$LB23_f$	LB23_g	$LB23_h$	LB23_i	$LB24_a$	$LB24_b$	$LB24_c$	LB24_d	$LB24_e$	$LB24_f$	LB24 σ

Table 3. Photometric data for all counterparts.

eM1		I		I	ı	I	I		I	l	I	0.045*	ı		I	1	0.148^{*}	1	0.102*	*9800	0.000	L	*60.0	0.174*		*	0.064	I	0.129*	ı		I	I	I	ı	I	I	I	ı	l	1 7	0.064	0.064*	I	0.148	1	I	I	I	I	0.004	I	I	ı	I	I	0.001	
M1		I		ı	1	ı	ı		I	I	I	5.899*	ı		I	1 :	6.729*	ı	*787.9	*092.9	0.10	1	6.019*	6.212*		1 ** 1	5.881	I	7.095*	ı		I	I	I	1	1	I	ı	ı	l	1 0	4.992	5.45	I	5.964	1	I	1	I	1	4.833	ı	1	ı	I	ı	3.586	
eI4		1 02 0	0.204		I	0.214	: I		I	I	I	0.182	I		I	I	I	ı	0.127	0 170		0.1	0.15	I		I	I	I	0.148	I		I	I	I	0.232	I	0.133	1	ı	I	I	I	0.123	I	I	1	I	I	I	I	0.003	I	I	I	I	ı	0.001	
14		12 7/13	11 878		I	12.047	:		l	I	I	12.618	ı		I	I	I	ı	12.028	12 227	12:22	12.192	11.767	I		I	I	I	12.616	ı		I	I	I	12.752	I	12.043	1	ı	l	I	I	12.126	I	I	1	I	I	I	I	9.236	I	I	I	I	I	6.273	
eI3		- 0.035	0.233	1	0.201	0.173	0 164	5	t	0.237	0.177	0.177	0.252	l) !	I	I	0.152	I	0 141	1	1 0	0.226	0.157	0.285	0.178	0.140	I	0.395	0.184	ı		I	I	1	0.207	ı	0.144	1	0343	5	1 0	0.249	0.127	0.193	I	1	0.228	1	I	ı	0.005	0.077	1	1	1	ı	0.002	
I3		14 657	13 274	1	13.462	13 326	14 74	1	10	14.595	13.972	14.217	14.645		I	ı	13.96	ı	13 96			14.684	13.561	14.924	17.757	+	I	15.025	14.348	ı		I	I	I	14.11	I	13.796	1	13 582	13.382	1 0	13.659	13.805	13.951	I	1	13.996	ı	I	I	10.564	14.142	ı	I	I	ı	7.251	
eI2	111	0.111	0.022	0.377	0.105	0.173	0.038	2000	0.000	0.122	0.02	0.176	ı	0900	0.00	0.700	I	0.099	ı			0.065	0.203	0.064	0100	0.019	0.328	0.137	0.106	0.097		1 6	0.099	990.0	0.031	0.158	0.127	1	0.078	0.00	0.203	0.039	0.171	0.076	ı	0.1111	0.029	1	0.123	ı	0.004	0.018	0.048	0.092	0.068	0.117	0.001	
12	010	15.913	13.875	16 658	16.056	16.76	15.415	16 106	10.120	16.519	14.291	16.888	1	15 127	12.427	17.343	I	16.162	I		1 0	15.783	17.096	15.775	17.568	14.300	17.733	16.733	16.381	16.101	101:01	1 0	15.798	15.796	14.978	16.763	16.567	1	15.053	15.033	10.734	14.84	16.715	15.674	I	15.415	14.538	1	16.447	ı	11.274	14.198	15.294	16.49	16.28	16.853	7.951	
el1	177	0.164	0.022	0 404	0.189	0.132	0.034	0.034	0.122	0.086	0.022	I	I	0.012	0.012	0.281	I	0.103	I		1 0	0.09	0.136	0.049	0.018	0.010	0.255	0.129	0.129	0.222	0.471	0.471	0.705	0.083	0.027	0.236	0.082	1	0800	0.00	1 0	0.042	0.123	0.063	0.072	0.118	0.024	ı	0.102	0.272	0.003	0.013	0.025	0.051	0.025	0.07	0.001	
П	2007	16.205	13.033	16 420	16.227	16 200	15 462	15.402	10.403	16.266	14.466	I	I	12 115	13.45	C1C./1	I	16.100	I		1 6	16.002	16.273	15.590	17 515	14.010	1/.0//	16.678	16.404	16.905	17 334	17.334	16.274	15.8	14.801	16.809	15.949	1	15.006	15.000	1 ;	14.444	16.207	15.418	15.786	15.120	14.565	I	15.879	16.172	11.568	14.197	15.559	16.462	15.698	17.013	8.459	
eK	7110	0.116	0.012	0.150	1	ı	0.050	0.030	0.093	0.115	0.022	I	ı	0.030	0.039	I	I	0.088	I		1 1	0.125	0.123	0.049	0.010	0.019	I	0.1111	0.084	I		1 0	0.173	ı	0.023	0.127	0.119	1	0.048	0.046	0.147	0.032	I	0.057	I	0.029	0.031	0.134	I	0.125	I	ı	ı	ı	ı	ı	ı	ity.
×	000	16.733	14.002 14.248	16 959	. 1	I	16.056	16.050	10.830	17.198	14.978	I	I	15 738	17.720	I	I	16.766	I		1 .	16.831	17.390	15.965	17.833	14.633	I	17.065	16.682	I		1 1	17.315	I	15.108	17.580	17.598	1	15 726	17.007	17.003	15.395	I	16.236	I	15.294	15.145	16.925	I	17.514	I	I	I	I	1	ı	I	e nebulos
eH ga2000	000	0.033	0.003	2900	0.112	0 108	0.016	9000	0.020	0.023	0.007	I	I	0.011	0.011	I	I	0.028	I			0.045	0.057	0.013	000	100.0	0.100	0.029	0.017	I	0.125	0.00	0.063	I	9000	0.052	0.047	0.126	0.012	210.0	0.072	0.008	I	0.012	I	0.007	0.008	0.034	0.085	0.034	I	I	I	I	I	I	I	sion by th
H eH AHA/Omega2000	107	17.483	1221	17 719	18.529	19 294	16.650	17.201	17.591	17.267	15.746	I	I	16 210	016.01	I	I	17.334	I		1	17.441	17.931	16.372	15 135	0000	18.3/8	17.471	16.835	I	950 81	16.930	18.429	1	15.626	18.232	17.944	19.762	16.318	10.216	10.704	16.050	I	16.417	I	15.736	15.718	17.727	18.397	17.664	I	I	1	I	1	1	I	nded emis
G G		0.057					0.003	0.025			0.010	I	I	0.017		I	I	0.051	ı				0.056	0.015		0000	0.089	0.031	0.012	0.184						0.005	0.049	0.113	0.018	9000		0.011		0.011		0.007			0.082	0.026	0.080	080.0	0.080	0.081	0.212	0.204	1	neous exte
-	2000	19.06/					18 147				17.254	I	I	17 605		I	I	18.783	I					17.265				18.295	17.404							19.225						17.321		17.383		16.794			19.607	18.444	14.244	14.825	16.441					nhomoger
DEC(ind)		12.0851035				_						12.0876884	12,0901575			12.0890909	12.0958843	12.0847157	12 0824242	12 0832068			12.0624632	12.0612638				12.0644042	12.0668983					_	12.0608531	12.0605056										12.0558984			12.0627859	12.0560849	12.1654158	12.1675291	12.1644573					affected by the i
RA(ind) (deg)	22672000	82.8354366	82 8416812	82 8393083	82.8342835	82 8397243	82 82 54809	(991670.70	70079.79	82.8216294	82.8100128	82.8064117	82.8052597	82 8040515	02:0040313	97.8021317	82.8020477	82.7841035	82 784874	82 7750300	02.11.70	82.1/6/12/	82.7869358	82.7845362	82 78/803	02.704603	82./912491	82.7846915	82.7910175	82.7809669	62.7803.62	2000007.70	87.78086/4	82.787634	82.8030423	82.801508	82.8016933	82.8019218	82 808399	90,000,00	07/00/70	82.8103/15	82.8140335	82.8175493	82.8158798	82.8131356	82.8147323	82.8149427	82.8187075	82.8188762	83.0513535	83.0526962	83.0493698	83.0553741	83.0466461	83.0588531	_	pe 1
B30-ID	2001	LB25_a	LB25_0	LB25_d	LB25 e	LB25 f	1.B26.a	1 D76 1	LD20_0	$LB26_c$	$LB27_a$	LB27 b	LB27_c	1 B 2 7 A	LD2/_d	FP7/_e	$LB27_f$	LB28 a	I.R28 h	1 B28 -	2.020.1	LB28_d	$LB29_a$	LB29 b	1 B 20 C	7_62G.	$\Gamma R79^{-}q$	$LB29_e$	LB29 f	LB29 σ	1 B20 h	LD29_II	$LB29_{-1}$	$LB29_{j}$	$LB30_a$	LB30 b	LB30 c	LB30_d	I B30 A	- 00 d 1	LD30_1	LB30_g	$LB31_a$	$LB31_b$	$LB31_c$	$LB31_g$	LB31_h	$LB31_d$	$LB31_e$	LB31 f	$LB32_a$	LB32 b	$LB32^{-}c$	$LB32^{-}d$	LB32_e	$LB32_f$	LB33 a	* MIPS photo

 Table 4. Photometric data for all counterparts, WISE data, release 2013.

LB01_a 82.8103943 12.3743267 0.532 105311445+122227.6 11.725 0.024 11.698 LB02_d 82.8833542 12.3129959 0.355 1053132.02+121846.6 15.092 0.045 14.208 LB03_c 82.88838542 12.3129959 0.355 105313.02+12175.5 14.769 0.042 14.473 LB03_c 82.88828009 12.2995015 0.013 1053128.4+121717.3 15.736 0.073 15.756 LB03_d 82.872525 12.2411915 0.041 1053129.34+121428.2 10.653 0.023 12.703 LB06_d 82.8729098 12.2186419 1.716 105311.79+12149.9 13.035 0.025 12.703 LB06_d 82.8233122 12.1910026 0.25 1053119.44+121111.2 16.082 12.703 LB09_c 82.831372 12.1865745 1.117 1053119.64+121111.3 14.577 LB09_c 82.831627 1.21865745 1.117 1053110.64+121111.3 14.505 LB10_d 82.831627 1.117 1053	3 0.023 8 0.056 9 0.071 9 0.021 9 0.026 9 0.067 9 0.067 9 0.067 9 0.068 9 0.068 9 0.068 9 0.068	>11.55 >11.47 >11.407 >12.019 >1.864 10.706 >1.959 (8.601) >1.027 >12.027 >12.254 9.495	0.124	>8.299	1	0000		
82.8833542 12.3129959 0.355 J053132.02+121846.6 15.092 0.045 82.8828009 12.2905016 0.252 J053131.87+121725.5 14.769 0.042 82.8828009 12.2909015 0.017 J053128.45+121717.3 15.736 0.073 82.887252 12.299915 0.044 J053129.34+121428.2 10.653 0.023 82.87252 12.2188479 1.716 J05313.79+121349.9 13.035 0.025 82.820695 12.2188479 1.717 J053119.64+121117.3 14.995 0.044 82.8233122 12.1910026 0.25 J053119.64+121111.2 15.085 0.044 82.831573 12.1865735 1.117 J053119.64+121111.2 15.085 0.044 82.831573 12.1865735 1.117 J053110.29+121104.8 15.085 0.044 82.7906444 12.1845672 0.375 J053109.82+121107.3 14.04 0.025 82.7906444 12.1845672 0.375 J053100.39+121107.4 14.63 0.044 82.7906454 12.1		>11.47 >11.407 >12.019 >1.864 10.706 >12.027 >12.027 >12.027 >12.254 9.495	0.124	>8.62		0000	0	AAUU
82.8828009 12.2905016 0.252 J053131.87+121725.5 14.769 0.042 82.887852 12.2881695 0.113 J053128.45+121717.3 15.736 0.073 82.877438 12.2929915 0.617 J05313.063+121735.1 15.06 0.041 82.877252 12.2411915 0.044 J053129.34+121428.2 10.653 0.023 82.872699 12.2186419 1.716 J05313.79+121349.9 13.035 0.025 82.820695 12.2186419 1.717 J053119.64+121111.2 14.995 0.044 82.8233122 12.1865735 1.117 J053119.64+121111.2 15.085 0.044 82.831573 12.1865735 1.117 J053119.64+121111.2 15.085 0.044 82.7906414 12.1845672 0.375 J053109.82+121107.8 15.08 0.071 82.7906454 12.1845672 0.375 J053109.69+121051.2 14.04 0.023 82.7906454 12.184564 0.35 J05310.39+12107.4 14.63 0.041 82.792649 12.184864		>11.407 >12.019 >11.864 10.706 >12.423 >11.959 (8.601) >12.027 >10.751 >12.254 9.495	0.124	1	I	0000	0	AAUU
82.868585 12.2881695 0.113 J053128.45+121717.3 15.736 0.073 82.877498 12.292915 0.617 J053130.63+121735.1 15.06 0.041 82.877498 12.292915 0.617 J053130.63+121735.1 15.06 0.041 82.87252 12.2111915 0.044 J053129.49+121249.9 13.035 0.025 82.8233125 12.2186419 1.716 J053117.58+121127.3 14.995 0.044 82.8233125 12.1865735 1.117 J053119.64+121111.2 15.085 0.044 82.83331573 12.1865742 0.375 J053109.69+121051.2 15.448 0.064 82.7906454 12.1845672 0.375 J053109.69+121051.2 15.448 0.064 82.7906454 12.186742 0.355 J053109.69+121051.2 15.448 0.064 82.7906454 12.1845672 0.375 J053109.69+121051.2 15.448 0.064 82.7906454 12.1845864 0.355 J05310.39+12107.4 14.639 0.041 82.792639 12.11		> 12.019 > 11.864 10.706 > 12.423 > 11.959 (8.893) (8.601) > 12.027 > 10.751 > 12.264 9.495	0.124	>8.283	I	0000	0	AAUU
82.877498 12.2929915 0.617 1053130.63+121735.1 15.06 0.041 82.877498 12.2411915 0.044 1053130.34+121428.2 10.653 0.023 82.87252 12.2411915 0.044 1053129.34+121428.2 10.653 0.023 82.820695 12.2186419 1.716 1053131.79+121308.0 16.088 0.071 82.8233122 12.1910026 0.25 1053117.58+121127.3 14.995 0.044 82.831573 12.1865735 1.175 1053119.64+121111.2 15.085 0.046 82.7909414 12.1845672 0.375 1053119.69+121111.2 15.085 0.046 82.7906454 12.1805146 1.672 1053119.69+121111.2 15.085 0.041 82.792518 12.1881804 0.156 1053119.69+121107.4 14.04 0.032 82.8273239 12.1854864 0.335 1053119.59+121107.4 14.639 0.041 82.8622399 12.1723873 0.099 1053119.55+120941.2 12.376 0.025 82.8313354 12.1495811 0.187 1053119.51+120858.6 12.209 0.025 82.8313354 12.1547291 0.276 1053119.51+120858.6 12.209 0.025 82.8313354 12.1547291 0.276 105312.95+12045.5 11.744 0.024 82.8375875 12.163443 0.351 105312.95+12045.5 11.744 0.024 82.8375875 12.112343 0.351 105312.95+12045.5 11.744 0.024 82.8375319 12.112797 0.875 1053131.08+120645.5 11.747 0.068 82.881731 12.11191153 0.131 1053131.08+120645.5 11.5457 0.066 82.7896196 12.112544 0.878 1053109.51+120701.0 15.257 0.066		>11.864 10.706 >12.423 >11.959 (9.893) (8.601) >12.027 >10.751 >12.254 9.495	0.124	>8.501	I	0040	0	ABUU
82.87252 12.2411915 0.044 1053129.34+121428.2 10.653 0.023 82.8722908 12.2138781 0.056 1053129.49+121249.9 13.035 0.025 82.82820695 12.2186419 1.716 105313.79+121308.0 16.088 0.07 82.8233122 12.1910026 0.25 1053117.58+121177.3 14.995 0.044 82.8233122 12.1910026 0.25 1053110.64+121111.2 15.085 0.046 82.8233123 12.1865735 1.117 1053110.29+12111.2 15.085 0.046 82.7906454 12.1865746 1.672 1053100.82+121101.4 14.04 0.071 82.7906454 12.1881844 0.167 1053110.29+121107.4 14.639 0.041 82.7926454 12.854864 0.335 105310.58+12100.4 14.639 0.041 82.7826309 12.1723873 0.099 1053119.55+12091.2 12.348 0.025 82.862339 12.164693 0.094 1053119.55+12091.2 12.376 0.025 82.8310571 12.1542		10.706 >12.423 >11.959 (9.893) (8.601) >12.027 >10.751 >12.254 9.495	0.124	>8.87	1	0000	0	AAUU
82.8729098 12.2138781 0.056 J053129.49+121249.9 13.035 0.025 82.8820695 12.2186419 1.716 J053131.79+121308.0 16.088 0.07 82.8233122 12.1910026 0.25 J053117.58+12117.3 14.995 0.044 82.833123 12.1865735 1.117 J05319.64+121111.2 15.085 0.046 82.7909414 12.1845672 0.375 J053109.82+121101.8 15.608 0.071 82.7909444 12.1865146 1.672 J053100.96+121051.2 15.448 0.064 82.7909444 12.1881844 0.335 J053100.59+121071.4 14.639 0.001 82.7909454 12.1854864 0.335 J053105.4121000.4 10.591 0.023 82.862339 12.1723873 0.099 J053126.93+12100.4 10.591 0.023 82.8810571 12.1542772 0.046 J053119.55+120915.3 9.41 0.023 82.8313554 12.1495811 0.187 J053119.51+120916.9 11.744 0.023 82.8313554 12.1		>12.423 >11.959 (9.893) (8.601) >12.027 >10.751 >12.254 9.495	1 1	>8.914	ı	0000	0	AABU
82.8820695 12.2186419 1.716 J053131.79+121308.0 16.088 0.07 82.8233122 12.1910026 0.25 J053117.58+121127.3 14.995 0.044 82.833312 12.1865735 1.117 J053119.64+121111.2 15.085 0.046 82.7909414 12.1845672 0.375 J053109.82+121104.8 15.608 0.071 82.7909444 12.1865146 1.672 J053109.69+121051.2 15.448 0.064 82.7909444 12.1881804 0.156 J053110.29+121107.4 14.03 0.064 82.792638 12.185484 0.35 J053110.29+121107.4 14.639 0.041 82.7826399 12.1723873 0.099 J053126.93+121020.4 10.591 0.023 82.8622399 12.1723873 0.094 J053119.55+120915.3 9.41 0.023 82.8310571 12.1542772 0.046 J053119.55+120915.3 9.41 0.023 82.831354 12.1495811 0.187 J053126.94+120645.6 11.744 0.024 82.8475875 12.12		>11.959 (9.893) (8.601) >12.027 >10.751 >12.254 9.495	I	>8.955	1	0000	0	AAUU
82.8233122 12.1910026 0.25 J053117.58+121127.3 14,995 0.044 82.831573 12.1865735 1.117 J053119.64+121111.2 15.085 0.046 82.7909414 12.1845672 0.375 J053109.82+121104.8 15.608 0.071 82.790944 12.1845672 0.375 J053109.69+121051.2 15.448 0.064 82.7906454 12.1881804 0.156 J053110.29+121117.4 14.04 0.071 82.792639 12.1854864 0.359 J053110.29+121117.4 14.04 0.023 82.862239 12.1723873 0.099 J053126.93+121020.4 10.591 0.023 82.8310571 12.1542772 0.046 J053119.55+120915.3 9.41 0.023 82.831354 12.1495811 0.187 J053119.51+120858.6 12.209 0.025 82.8355319 12.1547291 0.276 J053120.51+120016.9 11.586 0.028 82.8475875 12.1128436 0.683 J053120.84+120645.6 14.974 0.046 82.877455 12.1		(9.893) (8.601) >12.027 >10.751 >12.254 9.495		>8.877	1	0000	0	ABUU
82.831573 12.1865735 1.117 1053119.64+121111.2 15.085 0.046 82.7909414 12.1845672 0.375 1053109.82+121104.8 15.608 0.071 82.7909414 12.1845672 0.375 1053109.69+121011.2 15.085 0.046 82.79029218 12.1881804 0.156 1053110.29+121117.4 14.04 0.054 82.7822309 12.1854864 0.335 105310.82+121107.4 14.639 0.041 82.862239 12.1723873 0.094 1053119.55+12091.2 12.376 0.025 82.8314832 12.1614693 0.094 1053119.55+12091.2 12.376 0.025 82.831354 12.1495811 0.187 1053119.51+120858.6 12.209 0.025 82.8355319 12.1547291 0.276 1053126.91+2041.2 12.376 0.025 82.8355319 12.1547291 0.276 105312.82+120645.6 11.586 0.028 82.8375319 12.1128436 0.683 1053128.24+20735.2 11.744 0.046 82.8742455 12.112797 0.875 1053131.08+120646.5 15.417 0.068 82.881731 12.1191153 0.31 1053131.08+120646.5 15.417 0.068 82.881731 12.1191153 0.31 1053119.56+120645.4 (15.622) 0.086 82.7896196 12.112544 0.876 1053109.56+1206701.0 15.257 0.066		(8.601) >12.027 >10.751 >12.254 9.495 8.11	(0.111)	(7.461)	(0.183)	pppp	0	AABB
82.7909414 12.1845672 0.375 J053109.82+121104.8 15.608 0.071 82.7906454 12.1805146 1.672 J053109.69+121051.2 15.448 0.064 82.7906454 12.1881804 0.156 J053100.29+12117.4 14.04 0.032 82.7826309 12.1854864 0.335 J053107.82+121107.4 14.639 0.041 82.8622399 12.1723873 0.099 J053119.55+12090.4 10.591 0.023 82.8314832 12.1614693 0.094 J053119.55+12091.2 12.36 0.025 82.831354 12.1495811 0.187 J053119.51+120858.6 12.209 0.025 82.8313354 12.1495811 0.187 J053120.51+120916.9 11.586 0.025 82.8355319 12.1547291 0.276 J053128.22+120045.5 11.744 0.024 82.8475875 12.1128436 0.683 J053128.24+120645.6 14.974 0.046 82.877575 0.683 J053129.84+120645.5 15.417 0.046 82.877597155 12.112747 <td< td=""><td></td><td>>12.027 >10.751 >12.254 9.495 8.11</td><td>(0.064)</td><td>(6.404)</td><td>(0.071)</td><td>dddd</td><td>1</td><td>AAAA</td></td<>		>12.027 >10.751 >12.254 9.495 8.11	(0.064)	(6.404)	(0.071)	dddd	1	AAAA
82.7906454 12.1805146 1.672 J053109.69+121051.2 15.448 0.064 82.7929218 12.1881804 0.156 J053110.29+12117.4 14.04 0.032 82.7826309 12.1854864 0.335 J053107.82+121107.4 14.639 0.041 82.8622399 12.1723873 0.099 J053119.55+120904.1 10.591 0.023 82.83104832 12.164693 0.094 J053119.45+120914.2 12.376 0.023 82.8310571 12.1542772 0.046 J053119.51+120838.6 12.209 0.023 82.8310571 12.1547291 0.187 J053120.51+120916.9 11.586 0.023 82.8355319 12.1547291 0.276 J053120.51+120916.9 11.544 0.024 82.8457875 12.1128436 0.683 J053129.84+120645.6 14.974 0.046 82.8797155 12.112797 0.875 J05311.04+120040.6 14.966 0.068 82.7896196 12.1125444 0.288 J0531109.56+120710.0 15.257 0.066 82.7896196		>10.751 >12.254 9.495 8.11	I	>8.549	1	0000	0	ABUU
82.7929218 12.1881804 0.156 J053110.29+121117.4 14.04 0.032 82.7826309 12.1854864 0.335 J053107.82+121107.4 14.639 0.041 82.8622399 12.1723873 0.099 J053126.93+121020.4 10.591 0.023 82.8134832 12.1614693 0.094 J053119.55+120911.2 12.376 0.025 82.8131354 12.1542772 0.046 J053119.45+120915.3 9.41 0.023 82.8313354 12.1445811 0.187 J053119.51+12085.6 12.209 0.025 82.835319 12.1547291 0.276 J053128.22+120735.2 11.744 0.046 82.875375 12.1128436 0.683 J053129.84+120645.6 14.974 0.046 82.87742455 12.112797 0.875 J053131.08+120646.5 15.417 0.046 82.881731 12.1117343 0.131 J053131.64+120708.6 14.974 0.046 82.881731 12.11175454 0.876 J053190.56+120645.4 (15.622) 0.066 82.7895729 <t< td=""><td></td><td>>12.254 9.495 8.11</td><td>I</td><td>>8.241</td><td>1</td><td>0000</td><td>0</td><td>ABUU</td></t<>		>12.254 9.495 8.11	I	>8.241	1	0000	0	ABUU
82.7826309 12.1854864 0.335 1053107.82+121107.4 14,639 0.041 82.8622399 12.1723873 0.099 1053126.93+121020.4 10.591 0.023 82.814832 12.1614693 0.094 1053119.55+120941.2 12.376 0.025 82.8130571 12.1542772 0.046 1053119.45+120915.3 9.41 0.023 82.813354 12.1495811 0.187 1053119.51+12085.6 12.209 0.025 82.835319 12.1547291 0.276 1053120.51+120916.9 11.586 0.024 82.8675875 12.1123436 0.683 1053129.84+120645.6 14.974 0.046 82.877455 12.112749 0.683 1053131.08+120646.5 15.417 0.068 82.881731 12.1117343 0.131 1053131.08+120646.5 15.417 0.068 82.7896196 12.1125454 0.876 1053109.56+120645.4 (15.622) 0.086 82.7895729 12.1169664 0.288 1053109.51+120701.0 15.257 0.066		9.495	I	>8.6	I	0000	0	AAUU
82.8622399 12.1723873 0.099 J053126.93+121020.4 10.591 0.023 82.8314832 12.1614693 0.094 J053119.55+120941.2 12.376 0.025 82.8310571 12.1542772 0.046 J053119.45+120915.3 9.41 0.023 82.831354 12.1495811 0.187 J053119.51+120858.6 12.209 0.025 82.835319 12.1547291 0.276 J053120.51+120916.9 11.586 0.028 82.8675875 12.1124343 0.351 J053129.84+120645.6 14.974 0.046 82.877455 12.112797 0.875 J053131.08+120646.5 15.417 0.068 82.881731 12.1117343 0.131 J053131.08+120646.5 15.417 0.068 82.7896196 12.1125454 0.876 J053130.56+120645.4 (15.622) 0.086 82.7895729 12.1169664 0.288 J053109.51+120701.0 15.257 0.066		8.11	0.083	7.275	0.323	0000	0	AAAB
82.8314832 12.1614693 0.094 J053119.55+120941.2 12.376 0.025 82.8310571 12.1542772 0.046 J053119.45+120915.3 9.41 0.023 82.831354 12.1495811 0.187 J053119.51+120958.6 12.209 0.025 82.835319 12.1547291 0.276 J053120.51+120916.9 11.586 0.025 82.8675875 12.1263543 0.351 J053120.51+120916.9 11.586 0.026 82.8742455 12.1128436 0.683 J053120.84+120645.6 14.974 0.046 82.8797155 12.112797 0.875 J0531310.81+120046.5 15.417 0.068 82.881731 12.1191153 0.131 J053130.54+120645.4 (15.622) 0.086 82.7896196 12.1125454 0.876 J053190.51+120701.0 15.257 0.066			0.075	5.388	0.075	hhdh	1	AAAA
82.8310571 12.1542772 0.046 J053119.45+120915.3 9.41 0.023 82.8313354 12.1495811 0.187 J053119.51+120858.6 12.209 0.025 82.8355319 12.1547291 0.276 J053120.51+120916.9 11.586 0.028 82.8675875 12.1263543 0.351 J053128.22+120735.2 11.744 0.024 82.8774355 12.1128436 0.683 J053129.84+120645.6 14.974 0.046 82.8797155 12.112797 0.875 J053131.08+120646.5 15.417 0.068 82.881731 12.1191153 0.131 0.35131.05+120701.0 15.257 0.066		>10.261	I	>7.201	I	hhdh	0	AAUU
82.835339 12.1495811 0.187 J053119.51+120858.6 12.209 0.025 82.8355319 12.1547291 0.276 J053120.51+120916.9 11.586 0.028 82.8675875 12.1263343 0.351 J053128.22+120735.2 11.744 0.024 82.8742455 12.1128436 0.683 J053129.84+120645.6 14.974 0.046 82.8797155 12.112797 0.875 J053131.08+120646.5 15.417 0.068 82.881731 12.1191153 0.131 J053131.61+120708.6 14.966 0.068 82.7896196 12.112544 0.876 J053199.56+120645.4 (15.622) (0.086) (82.7895729 12.1169664 0.288 J053199.51+120701.0 15.257 0.066		6.426	0.025	(4.563)	(0.048)	0hhh	0	AAAA
82.8355319 12.1547291 0.276 J053120.51+120916.9 11.586 0.028 82.8675875 12.1263343 0.351 J053128.22+120735.2 11.744 0.024 82.8742455 12.1128436 0.683 J053129.84+120645.6 14.974 0.046 82.8797155 12.112797 0.875 J053131.08+120646.5 15.417 0.068 82.881731 12.1191153 0.131 J053131.61+120708.6 14.966 0.068 82.7896196 12.1125454 0.876 J053199.56+120645.4 (15.622) (0.088) 82.7895729 12.1169664 0.288 J053199.51+120701.0 15.257 0.066		9.407	0.234	6.204	0.178	hhdh	1	AABB
82.8675875 12.1263543 0.351 J053128.22+120735.2 11.744 0.024 82.8742455 12.1128436 0.683 J053129.84+120645.6 14.974 0.046 82.8797155 12.112797 0.875 J053131.08+120646.5 15.417 0.068 82.881731 12.1191153 0.131 J053131.61+120708.6 14.966 0.068 82.7896196 12.1125454 0.876 J053199.56+120645.4 (15.622) (0.086) (82.7895729 12.1169664 0.288 J053109.51+120701.0 15.257 0.066		10.049	0.421	6.48	0.22	hhhh	1	AACB
82.8742455 12.1128436 0.683 J053129.84+120645.6 14,974 0.046 82.8797155 12.112797 0.875 J053131.08+120646.5 15.417 0.068 82.881731 12.1191153 0.131 J053131.61+120708.6 14,966 0.068 82.7896196 12.1125454 0.876 J053109.56+120645.4 (15.622) (0.086) (82.7895729 12.1169664 0.288 J053109.51+120701.0 15.257 0.066		>11.589	I	8.409	0.507	0hDH	0	AAUC
82.8797155 12.112797 0.875 J053131.08+120646.5 15.417 0.068 82.881731 12.1191153 0.131 J053131.61+120708.6 14.966 0.068 82.7896196 12.1125454 0.876 J053109.56+120645.4 (15.622) (0.086) (82.7895729 12.1169664 0.288 J053109.51+120701.0 15.257 0.066		9.522	0.341	7.053	0.152	00hh	0	ABBB
82.881731 12.1191153 0.131 J053131.61+120708.6 14.966 0.068 82.7896196 12.1125454 0.876 J053109.56+120645.4 (15.622) (0.086) (82.7895729 12.1169664 0.288 J053109.51+120701.0 15.257 0.066		11.034	0.202	>8.777	1	H400	0	ABBU
82.7896196 12.1125454 0.876 J053109.56+120645.4 (15.622) (0.086) (82.7895729 12.1169664 0.288 J053109.51+120701.0 15.257 0.066		9.47	0.062	7.371	0.153	0hhd	0	AAAB
82.7895729 12.1169664 0.288 J053109.51+120701.0 15.257 0.066	Ŭ	(10.496)	(0.379)	(7.414)	(0.185)	0000	0	ABCB
		10.417	0.35	7.424	0.163	0000	0	ABBB
82.7934952 12.1105013 1.544 J053110.34+120637.0 16.044 0.084		10.104	0.217	7.146	0.15	0000	0	ABBB
82.893931 12.1086094 0.346 J053134.54+120631.3 10.521 0.023		10.248	0.131	>8.569	I	0000	0	AABU
82.8658453 12.0919505 0.218 J053127.81+120530.9 11.185 0.024		5.269	0.017	2.039	0.017	0000	1	AAAA
82.8733996 12.0925052 0.159 J053129.61+120532.8 13.104 0.027		7.57	0.035	4.453	0.053	0hdd	1	AAAA
0.608 J053128.05+120514.6 14.65 0.071		8.878	0.123	4.351	0.04	0hdd	1	AABA
, Values in parenthesis have not been used.								
² Contamination and confusion flag, one per band. 0 for OK, any other value indicate a problem. See source catalog for details (Cutri et al. 2013).	g for details	(Cutri et al.	2013).					

 Table 4. Photometric data for all counterparts, WISE data, release 2013.

Qflag ⁴	AABB	ABB	ABBB	4UU	BUC	BAB	BBB	ACB	AUC	JUC	BCB	UBB	UUC	DOC	BAA	ABA	AAA	3UU	ABB	ACU	BCB	4UU	BAB	ABAB	BBB	4AB	3UU	BAB	BAA	AAA	AAA	AAA	AAA	CUB	JUC	AAA	
Ext ³ Q	0 A	00	0 A	0 A	0 B	0 A	0 A	0 A	0 A	0 B	0 A	0 B	0 Al	0 Al	1 A	0 A	1 A	0 A	0 A	0 A.	0 A	0 A.	0 A	0 A	0 A	1 A	0 B	1 A	1 A	1 A.	1 A.	1 A.	0 A,	0 B	0 B	0 A,	
Cont ² E	00dh	dd0h	0000	0000	000p	0000	hh0h	p0qu	p0qq	H000	00hH	P000	0hdH	0h0h	p000	0000	000h	0000	0000	0000	0000	0000	0000	0000	0000	0000	0000	0000	0000	0000	0000	0000	0000	0000	0000	0000	
eW4 ¹	0.348	0.168	0.215	I	0.493	0.134	0.193	0.287	0.476	0.357	0.271	0.149	I	I	0.09	0.107	0.099	ı	0.151	ı	0.348	ı	0.112	0.2	0.245	0.299	1	0.116	0.089	0.038	0.071	0.097	0.03	0.12	0.464	0.023	
W4 ¹	6.103	6.766	6.693	>7.632	(7.515)	6.924	6.249	6.434	7.129	7.616	7.43	6.774	>8.104	>7.049	5.64	6.299	5.207	>7.74	6.935	>6.759	7.363	>8.118	6.487	7.553	7.648	699.9	>5.85	6.005	6.239	4.973	5.146	5.34	4.976	7.272	8.852	2.93	
eW3 ¹	~ ~	0.197				0.058					0.48													0.103							0.04			I		0.014	
W3 ¹	8.34	8.984	9.623	×11.119	>10.397	9.528	9.225	9.892	>9.323	×10.929	10.851	10.073	-11.429	>10.208	8.705	10.049	7.605	>10.754	9.94	10.135	10.078	>10.436	9.104	9.446	9.528	9.186	-10.029	8.891	89.6	7.786	8.228	8.007	8.437	-11.366	-11.993	4.929	
eW2 ¹	0.055							_			0.176		1											0.115							0.094	_				0.019	
W2 ¹	13.0	10.085	16.098	15.144	15.603	16.523	15.573	15.006	15.053	-17.025	15.807	•17.089	-17.053	-16.636	15.886	14.719	13.078	15.729	14.204	14.959	15.479	15.05	15.609	15.295	15.422	14.606	14.483	14.819	14.364	13.617	14.231	14.235	11.299	16.737	-16.426	7.594	
eW1 ¹	0.063																																				
W1	13.14	10.136	15.862	15.428	15.951	16.246	15.538	15.068	15.118	16.477	15.412	16.259	15.497	15.764	14.561	14.362	13.222	15.576	14.307	14.952	15.15	15.074	15.127	15.565	15.726	14.17	14.388	14.194	13.913	13.491	14.086	13.806	12.049	16.664	17.336	8.578	
WISE ID	J053124.19+120525.0 J053121.66+120547.5	J053121.47+120543.7	J053135.62+120504.0	J053135.81 + 120450.4	J053136.47+120455.3	J053135.40+120521.7	J053130.87 + 120413.6	J053132.00+120410.7	J053132.70+120406.3	J053129.66+120429.8	J053129.76+120447.5	J053130.31 + 120438.0	J053128.52+120418.0	J053129.13+120420.3	J053122.40+120411.3	J053119.30+120447.8	J053121.99+120507.9	J053118.15+120513.2	J053114.42+120546.8	J053113.53+120514.8	J053113.27+120522.3	J053112.99+120506.3	J053112.49+120544.2		J053106.16 + 120501.6	J053108.31 + 120340.5	J053108.35+120400.9	1053109.99 + 120347.6	J053112.74+120339.6	J053114.48 + 120335.1	J053116.20+120347.8	J053115.84 + 120333.0	J053212.30+120955.6	J053213.37+120951.5	J053214.08+121007.9	J053013.12+120845.8	
Dist (arcsec)	0.147	0.23	1.509	2.197	0.278	0.862	2.155	3.469	0.983	1.938	0.372	2.299	969.0	0.669	0.659	0.285	0.258	0.754	0.396	0.865	2.263	1.893	0.956	1.02	1.987	0.397	0.546	1.46	0.641	1.782	1.118	0.857	0.264	1.641	0.594	0.183	
DEC(ind)	12.0902626	12.0955432	12.0846224	12.0812626	12.081975	12.0892541	12.070272	12.0692825	12.0684093	12.0754017	12.0797718	12.0778312	12.0718283	12.0724084	12.075634	12.080038	12.0856044	12.0871155	12.0964232	12.0876884	12.0901575	12.0845908	12.0958843	12.0824242	12.0832968	12.0612638	12.067079	12.0631026	12.0608531	12.0592594	12.0635955	12.0589838	12.1654158	12.1640244	12.1689034	12.1460333	not been used.
RA(ind)	82.8508555	82.8394462	82.8988495	82.899437	82.90199	82.8977103	82.879810	82.8842633	82.8865316	82.8733007	82.8740083	82.8761053	82.8687196	82.8712059	82.844633	82.8303947	82.8416812	82.8254809	82.8100128	82.8064117	82.8052597	82.8040515	82.8020477	82.784874	82.7759399	82.7845362	82.784803	82.7912491	82.8030423	82.8103715	82.8175493	82.8158798	83.0513535	83.0553741	83.0588531	82.5546799	Values in parenthesis have not been used
B30-ID	LB20_a	LB20_d	$LB21_a$	$LB21_b$	$LB21_c$	$LB21_{_i}$	$LB22_b$	$LB22_c$	$LB22_d$	LB23_a	$LB23_b$	$LB23_c$	$LB23_d$	$LB23_h$	$LB24_f$	$LB25_b$	$LB25_c$	$LB26_a$	$LB27_a$	$LB27_b$	$LB27_c$	$LB27_d$	$LB27_f$	$LB28_b$	$LB28_c$	$LB29_b$	$LB29_c$	$LB29_d$	$LB30_a$	$LB30_g$	$LB31_b$	$LB31_c$	$LB32_a$	$LB32_d$	$LB32_f$	LB33_a	Values in p.

Values in parenthesis have not been used.

2 Contamination and confusion flag, one per band. 0 for OK, any other value indicate a problem. See source catalog for details (Cutri et al. 2013).

3 Extended source flag. 0 for OK, any other value indicate a problem. See source catalog for details.

4 Photometric quality flag. A, B, C for S/N > 10, in the range 3-10 and <3. U stand for upper limit.

Table 5. Optical and near-IR photometry from 2MASS.

1	ı																																			1	
e_K	0.031 0.105	0.261	0.019	0.046	0.037						0.07			0.154		0.018	0.023	0.018	0.036	0.02			0.021		0.222		0.023	0.04	0.075	0.038	0.055		0.058	0.049	0.027	0.164	
K2M	12.047 14.784	15.819	10.775	13.542	13.522	ı	1	1	1	1	14.206	1	ı	15.154	ı	10.887	12.451	10.091	13.135	11.797	ı	ı	11.818	1	15.547	1	11.027	12.763	12.996	12.921	13.838	1	13.682	10.037	10.239	14.81	
e_H	0.035	0.225	0.021	0.042	0.042	ı	ı	ı	1	ı	0.051	1	ı	0.096	ı	0.02	0.026	0.023	0.059	0.024	ı	ı	0.021	1	0.153	1	0.024	0.08	0.078	0.035	0.054	1	0.049	0.049	0.025	0.0	
Н2М	12.257 15.423	16.458	11.015	14.262	14.522	ı	ı	1	ı	ı	14.585	ı	ı	15.375	ı	11.249	12.766	10.776	14.735	12.096	ı	ı	12.006	1	16.046	I	11.792	14.596	13.407	13.159	14.548	1	14.122	10.24	10.519	14.801	
e_J	0.029	0.167	0.02	0.067	0. IZ4	ı	ı	1	1	1	0.045	1	ı	0.086	ı	0.022	0.023	0.022	0.132	0.023	1	ı	0.02	1	0.255	1	0.026	0.0	0.038	0.04	0.079	1	0.057	0.045	0.029	0.217	
J2M	12.891 16.56	16.871	11.596	15.685	16.51	ı	ı	1	1	ı	15.239	1	ı	16.13	ı	11.956	13.378	11.987	16.645	12.72	ı	ı	12.718	1	17.39	ı	13.45	16.319	14.139	13.764	15.903	1	15.144	10.946	11.386	16.629	
err_i²	0.033 0.167	0.166	0.03	0.068	0.293	0.613	0.31	0.578	0.113	0.416	0.241	1.062	0.567	0.05	0.515	0.039	0.03	0.038	0.163	0.03	0.233	0.197	0.0	0.302	0.711	0.562	0.038	0.0	0.20	0.052	0.155	1.089	0.335	0.03	0.031	0.147	
2 i	14.073 19.768	19.761	12.884	18.727	50.155	20.926	20.213	20.864	19.137	20.52	17.125	21.497	20.845	18.083	20.745	14.61	15.558	14.584	19.536	15.003	19.911	19.734	13.946	20.188	21.079	20.835	17.533	91.001	16.971	15.236	91.001	21.522	17.491	12.273	13.146	19.423	
em_r²	0.035 0.367	0.305	0.031	0.14	0./0	1.04	0.61	1.014	0.153	0.973	0.311	1.503	0.733	890.0	0.661	0.113	0.051	0.055	0.37	0.05	0.181	0.212	0.0	0.286	1.324	1.255	0.112	0.0	0.949	0.077	0.0	0.848	0.617	0.03	0.032	0.193	
1	15.178 21.672	21.468	14.311	20.574	27.748	22.667	22.091	22.64	20.544	22.595	18.137	23.063	22.29	19.316	22.178	17.023	17.699	16.116	21.548	17.154	20.745	20.928	15.093	21.266	22.927	22.869	20.148	95.001	19.325	16.567	95.001	22.447	18.867	13.132	14.485	20.823	
I^{1}	13.917	1 9	12.835	I	I	I	I	1	1	1	16.956	1	I	I	I	ı	15.227	14.486	1	14.653	1	ı	13.946	ı	I	I	I	I	I	14.906	I	I	1	11.842	I	1	
R	14.963	1 9	14.059	I	I	I	I	I	I	ı	17.961	I	I	I	I	I	17.054	16.016	I	16.455	I	I	15.093	I	I	I	I	I	I	16.266	I	I	I	12.809	I	1	
V	15.968	1 ;	15.114	I	I	I	I	ı	1	1	19.43	1	I	I	I	I	18.602	17.561	I	17.782	1	I	16.162	I	I	I	I	I	I	17.473	I	I	I	13.76	I	1	
DEC (deg)	12.3743267 12.2905016	12.2881695	12.2411915	12.2423194	12.2138781	12.195165	12.1845672	12.1863344	12.1805146	12.1827567	12.1881804	12.1864233	12.1905084	12.1854864	12.1732308	12.1723873	12.1614693	12.1542772	12.1495811	12.1547291	12.1508073	12.1454723	12.1263543	12.1178684	12.1191153	12.110386	12.1086094	12.0919505	12.0917727	12.0905224	12.0925052	12.0885397	12.0902626	12.0966039	12.0955432	12.0930814	
RA (deg)	82.8103943 82.8828009	82.8685852	82.872252	82.8752217	82.8729098	82.8490389	82.7909414	82.7897077	82.7906454	82.7940554	82.7929218	82.795761	82.792862	82.7826309	82.7977769	82.8622399	82.8314832	82.8310571	82.8313354	82.8355319	82.8256866	82.8302892	82.8675875	82.8619391	82.881731	82.7840129	82.893931	82.8658453	82.8676553	82.8686592	82.8733996	82.8614809	82.8508555	82.8402513	82.8394462	82.8394127	(2001).
B30-ID	LB01_a LB03_c	LB03_g	$LB05_a$	LB05_b	LB06_a	$LB08_b$	$LB10_a$	$LB10_b$	$LB10_d$	$LB10_f$	$LB10_h$	$LB10_{-i}$	$LB10_{-j}$	$LB10_{k}$	LB11_d	$LB12_a$	$LB13_a$	$LB14_a$	$LB14_b$	$LB14_c$	$LB14_e$	LB14_j	LB15_a	$LB15_b$	$LB16_c$	$LB17_g$	$LB18_a$	$LB19_a$	$LB19_b$	$LB19_c$	$LB19_d$	$LB19_e$	$LB20_a$	$LB20_c$	$LB20_d$	$LB20_e$	¹ Dolan & Mathieu (2001

Dolan & Mathieu (2001).
² INT/WFC, this work.

Table 5. Optical and near-IR photometryfrom 2MASS.

DEC (deg)	V^{I} \mathbb{R}^{I}	I^{1}	Γ^2	err_r²	2 i	err_i²	J2M	e_J	H2M	e_H	K2M	e_K
1		1	22.648	1.022	21.406	0.973	1	1	1	1	1	
I		1	21.039	0.234	19.358	0.139	1	ı	1	I	1	
I		1	23.115	1.577	20.607	0.452	1	ı	1	ı	ı	
I		1	21.672	0.415	20.296	0.335	ı	ı	ı	ı	ı	
I		1	19.246	990.0	18.105	0.05	16.587	0.214	15.539	0.149	16.019	0.0
I		1	21.971	0.546	20.002	0.253	ı	ı	ı	ı	1	
I		1	21.335	0.305	20.023	0.258	ı	ı	ı	ı	1	
I		1	20.556	0.154	18.78	0.083	16.386	0.175	15.095	0.113	14.672	0.121
I		1	19.271	0.902	18.147	0.609	15.655	0.089	14.688	0.07	14.316	0.091
I		1	21.311	0.298	20.01	0.255	1	1	1	ı	1	
ı		1	22.359	0.782	20.624	0.459	16.856	0.0	15.641	0.181	14.63	0.117
I		1	22.676	1.049	20.396	0.369	1	ı	1	ı	1	
I		1	22.46	0.858	20.799	0.543	1	1	1	1	1	
I		1	18.783	0.57	17.883	0.479	15.99	0.084	15.147	0.071	14.794	0.112
I		1	22.406	0.816	21.192	0.792	ı	ı	ı	ı	ı	
I		1	21.431	0.333	19.985	0.249	ı	ı	ı	ı	ı	
I		1	19.744	0.085	18.725	0.079	ı	ı	ı	ı	ı	
I		1	18.821	0.058	18.055	0.049	17.078	0.195	16.429	0.223	15.654	0.236
1		1	21.18	0.265	19.31	0.133	16.703	0.143	15.399	0.094	15.285	0.176
1		1	22.607	0.984	21.543	1.111	ı	ı	ı	ı	1	
I		1	20.855	0.199	19.373	0.141	I	ı	I	ı	ı	
I		1	22.812	1.191	21.714	1.309	1	1	1	ı	1	
1		1	20.609	0.161	19.129	0.113	16.827	0.171	15.88	0.157	15.415	0.196
I		1	21.231	0.278	18.916	0.093	16.295	0.182	15.855	0.202	15.163	0.195
I		1	21.664	0.412	20.103	0.279	1	1	1	ı	1	
I		1	20.661	0.168	19.817	0.213	1	ı	1	ı	ı	
	15.63	3 15.109	15.679	0.043	15.179	0.05	14.217	0.03	13.427	0.031	12.653	0.028
16.294 15	5.79	4 15.307	15.816	0.046	15.408	0.058	14.817	0.041	14.374	0.054	14.257	0.082
			17.362	0.152	17.022	0.219	16.514	0.128	15.764	0.143	15.776	0.251
I		I	17.859	0.241	17.509	0.34	ı	ı	ı	ı	1	
13.836	13.055	5 12.282	13.055	0.0	12.282	0.0	10.954	0.022	10.12	0.023	9.557	0.018

¹ Dolan & Mathieu (200 ² INT/WFC, this work.

Table 6. Akari photometry for our APEX/LABOCA sources.

e_S09 S18 e_S18 S65 e_S65 S90 e_S90 S140 e_S140 S160 e_S160 NameAkari		- 5.865 0.923 11.2 0.245 25.0 3.92 29.19 9.29 0531239+121115	0531194+120915	0531278+120531	531219+120513	0532122+120959	0530131+120845	
$e_{-}S160$		9.29	I	I	10.1	I	I	:14.784 Jy.
S160		29.19	I	1	4.37 18.12	I	I	.04e+01±
$e_{-}S140$		3.92	I	1		$^{\circ}$	I	fy, [100]=7 +01 Jy.
S140		25.0	I	I	11.14	2.112	I	±1.7765]
$e_{-}S90$		0.245	ı	I	2.5 1.21 9.587 0.682 11.14	0.0628	I	=9.35e+00 25 Jy, [100
S30		11.2	1	1	9.587	1.124	I	Jy, [60]= +00±0.17
e_S65		0.923	I	I	1.21	0.0	I	00 ± 0.2101
S65		5.865	I	I	2.5	1.201	I	=1.91e+0
e_S18		ı		0.0319	ı	I	0.00562	0899, $[12]=7.79e-01\pm0.0779$ Jy, $[25]=1.91e+00\pm0.2101$ Jy, $[60]=9.35e+00\pm1.7765$ Jy, $[100]=7.04e+01\pm14.784$ Jy, $[629, [12] < 2.50e-01$ Jy, $[25] < 2.71e-01$ Jy, $[60]=1.15e+00\pm0.1725$ Jy, $[100] < 2.66e+01$ Jy.
S18		ı	I	0.845	ı	I	0.28	$\frac{3e-01\pm0.0}{0e-01 \text{ Jy}}$
e_S00		ı	0.095 0.0111	I	ı	I	0.0152	, [12]=7.79 , [12] <2.5
806 806		ı	0.095	1	I	I	0.242	+12.0899 +12.1629
DEC	(deg)	12.1911092	12.1542772	12.0919505	12.0856044	12.1654158	82.5546799 12.1460333 0.242 0.0152 0.28 0.00562	2.8671, DEC=
$\mathbf{R}\mathbf{A}$	(deg)	82.8479608 12.1911092	82.8310571 12.1542772	82.8658453	82.8416812 12.0856044	83.0513535 12.1654158	82.5546799	IRAS05286+1203, RA=82.8671, DEC=+12.0899, [12]=7.79e-01 \pm 0.0779 Jy, [25]=1.91e+00 \pm 0.2101 Jy, [60]=9.35e+00 \pm 1.7765 Jy, [100]= IRAS05293+1207, RA=83.0450, DEC=+12.1629, [12] <2.50e-01 Jy, [25] <2.71e-01 Jy, [60]=1.15e+00 \pm 0.1725 Jy, [100] <2.66e+01 Jy.
B30-ID		08_a	14_a	19_a^a	25_c	32_a^b	33_a	^a IRAS0528 ^b IRAS0529

Table 7. Properties and memberships criteria for all counterpars within the APEX/LABOCA beam.

22.8103943 12.3743267 4000 0.2074 0.0045 22.88023496 12.3245833	74 0.0045 18 1.0E4 30 1.0E4	a' च'		•		$A_V = 0.322$				A_V =variable	e	diagrams					
22.8095387 12.3746628	22837818 1237599	ا م	2.8103943	12.3743267	4000	0.2074		2.625	0009	2.8892	-	Y? Y? Y Y	Y	7 13	H	Z Z Z	Y? N N ?
22.8108063 12.376833	22.8108063 22.8820496 12.325374 22.8820496 12.325374 22.8833542 12.3213615 22.8833542 12.3213615 22.8833542 12.3213615 22.8833542 12.3213615 22.8833542 12.2313615 12.288692 1300 0.00301 1.0E-4 22.883809 12.29891899 1300 0.00151 1.0E-4 22.882809 12.2934734 700 0.0020 1.0E-4 22.8878842 12.2894562 12.0040 12.0040 12.0064 1.0E-4 22.8845852 12.2819404 1500 0.0048 1.0E-4 22.8875217 12.293915 1500 0.0048 1.0E-4 22.8875217 12.243194 700 0.0048 1.0E-4 22.8875217 12.217243	'n	78095387	12 3746628							! ! !		'	: ;	١.		
22.8820496 12.325374	2.8820496 12.325374		8108063	12.376833	ı	ı	ı	ı	ı	I	ı	 	ı	!	,	!	!
22.88375.85 22.88335.42 22.88335.42 22.88335.42 22.88335.42 22.88335.42 22.88230.9 22.8828009 22.8828009 22.8828009 22.8828009 22.8828009 22.8781682 22.8781682 22.8781682 22.8781682 22.8781682 22.8781682 22.8781682 22.8781682 22.8781682 22.8781682 22.8781682 22.8781682 22.8781682 22.8781682 22.8781682 22.8781682 22.877498 22.872352 22.881695 22.874498 22.874288 22.874288 22.87428 22.874288 22.874288 22.874288 22.874288 22.874288 22.874288 22.874288 22.874288 22.874288 22.874288 22.874288 22.874288 22.87428 22.8875217 22.243194 22.8875217 22.243194 22.8875217 22.243194 22.8875217 22.243194 22.8875217 22.243194 22.8875217 22.243194 22.8875217 22.243194 22.8875217 22.243194 22.8875217 22.243194 22.8875217 22.243194 22.8875217 22.243194 22.8875219 22.887629 22.1976908 22.99 22.887629 22.1976908 22.99 22.887629 22.887629 22.1976908 22.99 22.887629 22.887629 22.1976908 22.99 22.887629 22.987629 22.9	2.8837585 12.327999		8820496	12 3225374	ı	ı	ı	ı	ı	ı	ı		I	!		!	:
22.88237 12.213615	22.88237 12.313615	_	8837585	12 3257999	ı			ı	ı	ı	I		ı	;			
22.883542 12.212959 1300 0.0018 1.0E-4 22.8715635 12.2891899 1300 0.0030 1.0E-4 22.8715635 12.2891899 1300 0.0030 1.0E-4 22.8728097 12.288692 1500 7.0E-4 1.0E-4 22.87281682 12.2934734 700 0.0020 1.0E-4 22.8752735 12.2891894 1700 0.0020 1.0E-4 22.8752735 12.2891895 1700 0.0040 0.0E-4 22.8649428 12.2894562 3500 0.0048 1.0E-4 22.8747498 12.292915 1500 0.0048 1.0E-4 22.8747498 12.292915 1500 0.0048 1.0E-4 22.875271 12.2411915 2900 0.5969 0.0064 22.875272 12.2411915 2900 0.5969 0.0064 22.875271 12.2423194 700 0.0048 1.0E-4 22.875281 12.2437099 3700 0.0048 1.0E-4 22.875281 12.2437099 3700 0.0025 1.0E-4 22.875280695 12.2186419 1100 0.0013 1.0E-4 22.8817291 12.117243	22.883242 12.312959 1300 0.0018 1.0E-4 22.8715635 12.3891899 1300 0.0030 1.0E-4 22.8782809 12.291899 1300 0.0030 1.0E-4 22.8782809 12.295016 700 0.0151 2.0E-4 22.8752735 12.281695 1700 3.0E-4 0.5E-4 22.8764428 12.2934734 700 0.0020 1.0E-4 22.8764428 12.2934562 1700 3.0E-4 0.5E-4 22.8764428 12.2831695 1700 0.0048 1.0E-4 22.877498 12.292915 1500 0.0048 1.0E-4 22.875221 12.2411915 2900 0.0048 1.0E-4 22.875221 12.2423194 700 0.0025 1.0E-4 22.8875221 12.2423194 700 0.0048 1.0E-4 22.8875221 12.2423194 700 0.0048 1.0E-4 22.887521 12.193047	۰, د	2.0037303	12 3213615												I I	
22.88295742 12.2123959 1300 0.0030 1.0E-4 22.8828009 12.2981899 1300 0.0030 1.0E-4 22.8828009 12.298692 1300 0.0030 1.0E-4 22.8878097 12.288692 1300 0.0030 1.0E-4 22.88781682 12.2934734 700 0.0020 1.0E-4 22.88782452 12.281694 1500 0.0040 2.0E-4 22.887824928 12.2894562 3500 0.0049 1.0E-4 22.887498 12.2929915 1500 0.0048 1.0E-4 22.877498 12.2929915 1500 0.0048 1.0E-4 22.877498 12.2929915 1500 0.0048 1.0E-4 22.877252 12.2411915 2900 0.5969 0.0064 22.877252 12.2411915 2900 0.0948 1.0E-4 22.872863 12.2437099 3700 0.0048 1.0E-4 22.872863 12.2437099 3700 0.0048 1.0E-4 22.8728643 12.2437099 3700 0.0025 1.0E-4 22.872865 12.218419 1100 0.0013 1.0E-4 22.8872509 12.218781 1500 0.0014 1.0E-4 22.8872509 12.1952986 100 0.0014 1.0E-4 22.8872509 12.1952986 100 0.0014 1.0E-4 22.8872509 12.19930475 1800 8.0E-4 0.5E-4 22.887369 12.19930475 1800 8.0E-4 0.5E-4 22.887369 12.1990874 1500 0.0010 1.0E-4 22.887369 12.197526 22.887369 12.197693 22.847087 12.197693 22.847087 12.197693 22.847087 12.197693 22.847087 12.197693 22.847087 12.197693 22.847087 12.197693 22.847087 12.197693 22.847087 12.197693 22.847087 12.197693 22.847087 12.197693 22.847087 12.197693 22.847087 12.197693 22.847087 12.197693 22.847087 12.197693 22.847087 12.197693 22.847087 12.197693 22.847087 12.197693 22.847088 12.197693 22.847089 12.197693 22.847089 12.197693	22.8715635 12.281899 1300 0.0030 1.0E-4 22.878909 12.2801899 1300 0.0030 1.0E-4 22.878809 12.2805016 700 0.0151 2.0E-4 22.8781682 12.2891899 1300 0.0030 1.0E-4 22.8782009 12.2805016 700 0.0151 2.0E-4 22.8752735 12.281644 1500 0.0040 2.0E-4 22.8752735 12.2816494 1500 0.0040 2.0E-4 22.875249428 12.2894562 3500 0.0048 1.0E-4 22.877498 12.292915 1500 0.0048 1.0E-4 22.877498 12.292915 1500 0.0048 1.0E-4 22.877252 12.2411915 2900 0.5969 0.0064 22.877252 12.2411915 2900 0.0048 1.0E-4 22.87252 12.2411915 2900 0.0048 1.0E-4 22.87252 12.2411915 2900 0.0048 1.0E-4 22.8728663 12.2437099 3700 0.0025 1.0E-4 22.8728663 12.2437099 3700 0.0025 1.0E-4 22.88728663 12.2418419 1100 0.0013 1.0E-4 22.88728663 12.2186419 1100 0.0013 1.0E-4 22.8816234 12.1930475 100 0.0014 1.0E-4 22.88725019 12.1927908 100 0.0014 1.0E-4 22.88725019 12.1927908 100 0.0014 1.0E-4 22.8778842 12.1930474 1500 0.0014 1.0E-4 22.8778846 12.1949561 1500 0.0014 1.0E-4 22.8778846 12.1941664 2000 2.0E-4 0.5E-4 22.8778087 12.194088 22.8478087 12.1847886 22.8478087 12.1847886 22.8478087 12.1847886 22.8478087 12.1867886 22.8478087 12.1867886 22.8478087 12.1900185 22.8478087 12.1940187 12.1940187 1		2.000237	12.3213013	1200	0.0010	1 00 7	I	I	I	I		د ا			111	7 N 7 6 N
2.8787039 1.22871939 1.500 0.0020 1.0024 2.8828009 12.2905016 700 0.0151 2.0624 2.8828009 12.2905016 700 0.0151 2.0624 2.88752735 12.2814044 1500 0.0020 1.0624 2.8858242 12.2881695 1700 0.0040 2.0624 2.8875273 12.281695 1700 0.0040 2.0624 2.8875273 12.2891695 1500 0.0048 1.0624 2.8877498 12.292915 1500 0.0048 1.0624 2.8877498 12.292915 1500 0.0048 1.0624 2.8877252 12.2411915 2900 0.5969 0.0064 2.8877252 12.2411915 2900 0.0948 1.0624 2.8877252 12.2411915 2900 0.0048 1.0624 2.8872521 12.2423194 700 0.0048 1.0624 2.8872521 12.2423194 700 0.0048 1.0624 2.8872521 12.2423194 700 0.0048 1.0624 2.8872522 12.2411915 2900 0.0048 1.0624 2.8872501 12.2423194 700 0.0048 1.0624 2.88872501 12.217243	2.878997 12.289192 1500 0.0020 1.0E-4 1.0E-4 1.28878997 12.289192 1500 0.0020 1.0E-4 1.28878997 12.289193 12.00001 12.2905016 700 0.0151 2.0E-4 2.8781682 12.2934734 700 0.0020 1.0E-4 2.8782879 12.2891404 1500 0.0020 1.0E-4 2.8882842 12.2891404 1500 0.0040 2.0E-4 2.887498 12.292915 1500 0.0048 1.0E-4 2.877498 12.242194 700 0.0048 1.0E-4 2.877252 12.2411915 2900 0.5969 0.0064 22.872863 12.2411915 2900 0.0048 1.0E-4 2.8872909 12.241744 700 0.0025 1.0E-4 2.8872909 12.2138781 1500 0.0025 1.0E-4 2.8872909 12.2138781 1500 0.0025 1.0E-4 2.8872909 12.2138781 1500 0.0025 1.0E-4 2.8872069 12.2196247		2.0033342	12.3129339	1300	0.0010	1.0E-4	I	ı	I	ı	V V V V V V	. 62	0 %	-	1 1 1	
2.8.783977 1.2.803024 1.200 1.0.0151 1.0.0151 1.2.0614 1.2.8781682 1.2.934734 700 0.0020 1.0.614 0.5164 1.2.8781682 1.2.934734 700 0.0020 1.0.614 0.5164 1.2.8685852 1.2.881695 1.700 0.0040 1.0.614 0.5164 1.2.8649428 1.2.289165 1.700 0.0040 1.0.614 0.5164 1.2.2877498 1.2.292915 1.500 0.0048 1.0.614 0.5164 1.2.2877498 1.2.292915 1.500 0.0048 1.0.614 0.5164 0.	22.8828099 12.2934734 700 0.0050 1.0E-4 0.208-482.8781682 12.2934734 700 0.0050 1.0E-4 0.28781682 12.2934734 700 0.0020 1.0E-4 0.28781682 12.2934734 700 0.0020 1.0E-4 0.28649428 12.2894562 3500 0.0040 2.0E-4 0.287498 12.2894562 3500 0.0048 1.0E-4 0.2874798 12.292915 1500 0.0048 1.0E-4 0.2874798 12.292915 1500 0.0048 1.0E-4 0.28747836 12.2423194 700 0.0048 1.0E-4 0.287252 12.2411915 2900 0.5969 0.0064 22.87252 12.2411915 2900 0.0048 1.0E-4 0.287252 12.2411915 2900 0.0048 1.0E-4 0.2887250 12.2186419 1100 0.0013 1.0E-4 0.28816234 12.1965027 2000 2.0E-4 0.5E-4 0.28825019 12.1950804 1500 0.0016 1.0E-4 0.28882519 12.1990874 1500 0.0010 1.0E-4 0.28885421 12.1990874 1500 0.0010 1.0E-4 0.28885421 12.1990874 1500 0.0010 1.0E-4 0.28885421 12.1990874 1500 0.0010 1.0E-4 0.288847087 12.194561 1500 0.0010 1.0E-4 0.288847087 12.194561 1500 0.0010 1.0E-4 0.288847087 12.194564 2000 0.0010 1.0E-4 0.288847087 12.194564 2000 0.0010 1.0E-4 0.288847087 12.194586		2.67.13033	12.2621632	1500	0.0030 7.0E.4	1.0E-4	I	I	I	ı		. >	0 c		! !	
22.82.802.903 22.83.7404 22.87.741682 22.87.7406 22.87.7406 22.87.7406 22.87.7406 22.87.7406 22.87.7406 22.87.7406 22.87.7406 22.87.7408 22.87.7408 22.87.7408 22.87.7408 22.87.7408 22.87.7408 22.87.7408 22.87.7408 22.87.7408 22.87.7409 22.88.74090 22.88.74090 22.88.74090 22.88.74090 22.88.74090 22.88.74090 22.88.74090 22.88.74090 22.88.74090 22.88.74090 22.88.74090 22.88.74090 22.88.74090 22.88.74090 22.88.74090 22.88.74090 22.88.740000 22.88.74000 22.88.74000 22.88.74000 22.88.74000 22.88.740000 22.88.74000 22.	22.872809 22.87281682 12.2934734 700 0.0020 1.0E-4 22.8704761 12.2830072 1700 3.0E-4 0.5E-4 22.870428 12.2831695 1700 0.0040 2.0E-4 22.8649428 12.289456 3500 0.0013 1.0E-4 22.877498 12.289456 1500 0.0048 1.0E-4 22.877498 12.292915 1500 0.0048 1.0E-4 22.877252 12.2411915 2900 0.3969 1.0E-4 22.872251 12.243194 700 0.0369 2.0E-4 22.872263 12.2437099 3700 0.0368 2.0E-4 22.872209 12.243714 700 0.0025 1.0E-4 22.872209 12.243714 700 0.0025 1.0E-4 22.872209 12.243714 700 0.0025 1.0E-4 22.872863 12.248719 1700 0.0013 1.0E-4 22.887260 12.1965027 2000 0.0016 1.0E-4 22.888750 12.1965027 2000 0.0016 1.0E-4 22.888750 12.1965027 2000 2.0E-4 0.5E-4 22.888750 12.1990874 1500 0.0010 1.0E-4 22.887589 12.1990874 1500 0.0010 1.0E-4 22.8847088 12.1911092 1700 0.0010 1.0E-4 22.847088 12.1911092 1700 0.0010 1.0E-4 22.847088 12.1911092 1700 0.0010 1.0E-4 22.847088 12.1911092 1700 0.0010 1.0E-4 22.847088 12.1900185		2.0709097	12.266092	0001	7.0E-4	1.00.0	ן ע	1 6	0.0216	100		1 2	. r		¦ <	:
2.8.872476 2.8.872476 2.8.872476 2.8.872476 2.8.868585 2.8.8649428 2.8.868585 2.2.881695 2.8.87498 2.8.87498 2.2.892915 2.8.9700 2.0043 2.8.87498 2.2.829915 2.900 2.0048 2.8.87252 2.2.2411915 2.900 2.0048 2.0064 2.8.8725217 2.2.242194 2.8.8725217 2.2.4211915 2.900 2.9069 2.8.8725217 2.2.4211915 2.900 2.9069 2.8.875217 2.2.4211915 2.900 2.9069 2.8.875217 2.2.431099 2.8.875219 2.8.817291 2.2.437099 2.8.872501 2.2.481522 2.8.817291 2.2.117243 2.8.8817291 2.2.117243 2.8.8817291 2.2.117243 2.8.8817291 2.2.117243 2.8.8817291 2.2.119292986 2.8.885421 2.1.1925986 2.8.885421 2.1.19292986 2.8.885421 2.1.19292986 2.8.885421 2.1.19292986 2.8.885421 2.1.19292986 2.8.885421 2.1.19292986 2.8.885421 2.1.1929286 2.8.885421 2.1.1929286 2.8.885421 2.1.1929286 2.8.885421 2.1.1929286 2.8.885421 2.1.1929286 2.8.885421 2.1.1924769 2.8.885421 2.1.1927908 2.8.8783659 2.2.197586 2.8.8783659 2.2.1976932 2.8.8783659 2.1.1976932 2.8.847087 2.1.1927698 2.8.847087 2.8.847087 2.8.847087 2.8.8487087 2.8.8487087 2.8.8487087 2.8.8487087 2.8.8487087 2.8.8487087 2.8.8487087 2.8.8487087 2.8.8487087 2.8.8487087 2.8.8487087 2.8.848888 2.8.848888888888888888888888	2.8.761062. 12.25347.4 1700 0.0020. 1.0024 2.8.872476 12.2881695 1700 0.0040 0.0E-4 2.8.87248 12.289165 1700 0.0040 1.0E-4 2.8.87498 12.292915 1500 0.0048 1.0E-4 2.8.87498 12.292915 1500 0.0048 1.0E-4 2.8.87252 12.2411915 2900 0.5969 0.0064 2.8.87252 12.2411915 2900 0.5969 0.0064 2.8.87252 12.242194 700 0.0048 1.0E-4 2.8.87252 12.243194 700 0.0025 1.0E-4 2.8.875217 12.243194 700 0.0025 1.0E-4 2.8.875217 12.243194 700 0.0025 1.0E-4 2.8.875219 12.1481522 1700 2.0E-4 0.5E-4 2.8.8817291 12.117243		2.0020009	12.2903016	00 6	0.000	7.0E-4	2.73	7200	0.0310	7.0E-4	1 1 1 1 1 1 1 1 1 V	. · · ·	2.2		- W -	
22.874701 12.2819404 1500 5.0E-4 0.5E-4 22.8685825 12.2819404 1500 6.0E-4 0.5E-4 0.5E-4 22.8685825 12.2819404 1500 6.0E-4 0.5E-4 0.2869428 12.2894562 3500 0.0048 1.0E-4 22.87498 12.292915 1500 0.0048 1.0E-4 22.877498 12.292915 1500 0.0048 1.0E-4 22.87252 12.2411915 2900 0.5969 0.0064 22.87252 12.2411915 2900 0.5969 0.0064 22.87252 12.241394 700 0.0468 2.0E-4 22.872863 12.2437099 3700 6.0E-4 0.5E-4 22.872865 12.2437099 3700 0.0025 1.0E-4 22.872865 12.2437099 3700 0.0025 1.0E-4 22.8817291 12.213791 1500 0.0013 1.0E-4 22.8817291 12.213781 1500 0.0013 1.0E-4 22.8817291 12.195547	2.8.74701 2.2.804701 2.2.8045235 2.2.8649428 2.2.8649428 2.2.8649428 2.2.894562 2.0.0043 2.2.872438 2.2.82915 2.0.0048 2.2.872439 2.2.872252 2.2.411915 2.0.0048 2.2.872252 2.2.411915 2.0.0048 2.2.872291 2.2.872394 2.2.872394 2.2.872394 2.2.872399 2.2.872399 2.2.872394 2.2.872399 2.2.872399 2.2.872399 2.2.872399 2.2.872399 2.2.872399 2.2.872399 2.2.872399 2.2.872399 2.2.872399 2.2.872399 2.2.872399 2.2.87290 2.2.872399 2.2.872399 2.2.872399 2.2.872399 2.2.872399 2.2.872399 2.2.872399 2.2.872399 2.2.872399 2.2.872399 2.2.872399 2.2.872399 2.2.872399 2.2.872399 2.2.87239 2.2.87239 2.2.87239 2.2.87239 2.2.87239 2.2.87239 2.2.87239 2.2.87239 2.2.87369 2.2.87369 2.2.87369 2.2.87369 2.2.87369 2.2.877389 2.		2.0/01002	12.2934734	00/	0.0020	1.00.1	100	1 6	1 10 3	1 0	II		0 z		!!!!	
22.875273 12.281695 1700 0.016-4 0.75-4 0.284928 12.2881695 1700 0.0040 2.06-4 0.28480488 12.292915 1500 0.0048 1.06-4 0.287498 12.292915 1500 0.0048 1.06-4 0.2874282 12.2811915 2900 0.5969 0.0064 0.0064 1.06-4 0.2875217 12.24211915 2900 0.5969 0.0064 0.28752217 12.24211915 2900 0.5969 0.0064 0.	22.874.98 12.281695 1700 0.016-4 0.75-4 0.25-4 0.28648585 12.2881695 1700 0.0040 2.06-4 0.28648428 12.2881695 1700 0.0048 1.06-4 0.28648428 12.292915 1500 0.0048 1.06-4 0.2877498 12.292915 1500 0.0048 1.06-4 0.2877498 12.292915 1500 0.0048 1.06-4 0.287252 12.411915 2900 0.5969 0.0064 22.8752217 12.242194 700 0.0468 2.06-4 0.28742852 12.247199 3700 0.0025 1.06-4 0.28728663 12.247099 3700 0.0025 1.06-4 0.28728663 12.247099 3700 0.0025 1.06-4 0.28728663 12.2487099 3700 0.0023 1.06-4 0.28728663 12.218781		2.8/04/01	12.2830072	1,00	5.0E-4	0.55-4	7.073	7007	3.0E-4	0.3E-4		- >	† t		; E	IN IN
22.8023.53.2 12.2894562 3500 0.0049 2.016-4 22.874498 12.2929915 1500 0.0048 1.0E-4 22.874498 12.2929915 1500 0.0048 1.0E-4 22.874252 12.4411915 2900 0.5969 0.0064 22.8752217 12.242194 700 0.0468 2.0E-4 22.8752217 12.242199 3700 0.0468 2.0E-4 22.8752663 12.2431522 1700 0.025-4 0.5E-4 22.8752098 12.2138781 1500 0.0237 2.0E-4 22.8817291 12.2117243 22.8817291 12.2117243 22.8817291 12.2117243 22.8816234 12.195627 2000 2.0E-4 0.5E-4 22.8825019 12.1952986 22.8825019 12.1952986 22.8825019 12.1950874 1500 2.0E-4 0.5E-4 22.8825019 12.1950874 1500 0.0010 1.0E-4 22.8873639 12.1951692 1700 0.0010 1.0E-4 22.847088 12.191092 1700 0.0010 1.0E-4 22.847087 12.191092 1700 0.0010 1.0E-4 22.847087 12.191092 1700 0.0010 1.0E-4 22.847087 12.1976932 22.847088 12.1976932 22.847089 12.1976932	22.87498 12.2894562 3500 0.0048 1.0E-4 22.877498 12.292915 1500 0.0048 1.0E-4 22.877498 12.292915 1500 0.0048 1.0E-4 22.877498 12.292915 1500 0.0048 1.0E-4 22.87252 12.2411915 2900 0.5969 0.0064 22.8725217 12.242194 700 0.0468 2.0E-4 22.87286281 12.2437099 3700 0.0468 2.0E-4 22.8728663 12.2437099 3700 0.025 1.0E-4 22.8728663 12.2437099 3700 0.025 1.0E-4 22.88729098 12.213781 1500 0.0237 2.0E-4 22.88729098 12.213781 1500 0.0237 2.0E-4 22.8817291 12.2117243 22.8816234 12.193627 2000 2.0E-4 0.5E-4 22.8825019 12.1929986 22.8872865 12.1990874 1500 2.0E-4 0.5E-4 22.88738659 12.1990874 1500 3.0E-4 0.5E-4 22.88738659 12.1990874 1500 0.0010 1.0E-4 22.8479608 12.194769 22.8478087 12.1949561 1500 0.0010 1.0E-4 22.8478087 12.1841564 2000 2.0E-4 0.5E-4 22.8478087 12.1841564 2000 2.0E-4 0.5E-4 22.843081 12.1925179 1500 7.0E-4 0.5E-4 22.843081 12.1925179 1500 7.0E-4 0.5E-4 22.843081 12.1926188 22.843081 12.1925179 1500 7.0E-4 0.5E-4 22.85338342 12.1925179 1500 7.0E-4 0.5E-4 22.8538342 12.1925179 1500 7.0E-4 0.5E-4		2.0132133	12.2819404	1700	0.00-4	0.0 c	1 575	1000	0300	1 0000	VNVVVNN	- 2	2 /	-		- N N : N
2.8.87498 12.292915 1500 0.0048 1.0E-4 2.8.87498 12.292915 1500 0.0048 1.0E-4 2.8.87438 12.292915 1500 0.0048 1.0E-4 2.8.875217 12.242194 700 0.0468 2.0E-4 2.8.875217 12.242194 700 0.0468 2.0E-4 2.8.872863 12.247099 3700 0.0025 1.0E-4 2.8.872863 12.2437099 3700 0.0025 1.0E-4 2.8.872863 12.2437099 3700 0.0024 0.5E-4 2.8.872863 12.213781 1500 0.0237 2.0E-4 2.8.887291 12.2117243 2.8.817291 12.2117243 2.8.8872095 12.2186419 1100 0.0013 1.0E-4 2.8.885005 12.1965247 2.8.885502 12.196502 2000 2.0E-4 0.5E-4 2.8.885501 12.1952986 2.8.885501 12.1952986 2.8.885501 12.1950874 1500 2.0E-4 0.5E-4 2.8.877884 12.1930475 1800 8.0E-4 0.5E-4 2.8.877884 12.1930475 1800 8.0E-4 0.5E-4 2.8.877884 12.1930475 100 0.0010 1.0E-4 2.8.877885 12.1930874 1500 0.0010 1.0E-4 2.8.877887 12.1941692 1700 0.0010 1.0E-4 2.8.847087 12.1941694 2000 2.0E-4 0.5E-4 2.8.847087 12.1941564 2000 2.0E-4 0.5E-4 2.8.8433117 12.190185 2.8.8410187 12.1967932 2.8.8410187 12.1841564 2000 2.0E-4 0.5E-4 2.8.8333117 12.190185 2.8.8410187 12.1867886 2.8.8410187 12.1967932 2.8.8410187 12.1967932 2.8.84333117 12.190185 2.8.84333117 12.190185 2.8.84333117 12.190185 2.8.843081 12.1941564 2000 2.0E-4 0.5E-4 2.8.8333117 12.1901892 1500 7.0E-4 0.5E-4 2.8.8333117 12.190185 2.8.8410187 12.1957179 1500 7.0E-4 0.5E-4 2.8.83383117 12.190185 2.8.8410187 12.1957184 1500 7.0E-4 0.5E-4 2.8.83383117 12.190185 2.8.8410187 12.1957886 2.8.8410187 12.1957886 2.8.8410187 12.1957886 2.8.8410187 12.1957886 2.8.8410187 12.1957896 2.8.8410187 12.1957896 2.8.8410187 12.1957896 2.8.8410187 12.1957896 2.8.8410187 12.1957896 2.8.8410187 12.1957896 2.8.8410187 12.1957896 2.8410187 12.1957896 2.8410187 12.1957896 2.8410187 12.1957896	2.877498 12.292915 1500 0.0048 1.0E-4 2.87252 12.2411915 2900 0.5969 0.0064 22.872863 12.242194 700 0.0255 1.0E-4 2.872863 12.243194 700 0.0025 1.0E-4 2.8728663 12.243194 700 0.0025 1.0E-4 2.8728663 12.2481522 1700 2.0E-4 0.5E-4 2.88729098 12.2138781 1500 0.0237 2.0E-4 2.88729098 12.2138781 1500 0.0237 2.0E-4 2.88720695 12.2186419 1100 0.0013 1.0E-4 2.8885019 12.195627 2000 2.0E-4 0.5E-4 2.888521 12.1990874 1500 3.0E-4 0.5E-4 2.888521 12.1990874 1500 0.0010 1.0E-4 2.8873659 12.2009678 2.8873659 12.191092 1700 0.0010 1.0E-4 2.8873659 12.1990874 1500 7.0E-4 0.5E-4 2.8873659 12.1990874 1500 0.0010 1.0E-4 2.8873659 12.1990874 1500 0.0010 1.0E-4 2.8873659 12.1990874 1500 0.0010 1.0E-4 2.8873659 12.1990878 2.887366 12.191082 1700 0.0010 1.0E-4 2.887365 12.197683 2.8873840 12.1867886 2.88738342 12.190185 2.88738342 12.190185 2.88738342 12.190185 2.88738342 12.1925179 1500 7.0E-4 0.5E-4 2.88738393117 12.190185 2.88738342 12.1925179 1500 7.0E-4 0.5E-4 2.88738393117 12.190185 2.88738393117 12.190185 2.88738393117 12.190185 2.88738393117 12.1901867886		2.0003032	12.2861093	3500	0.0040	2.0E-4	1.3/3	10000	0.700	0.0010		2 2	, ,		: Z	
2.8.87498 12.292915 1500 0.0046 1.0E-4 2.8.877498 12.292915 1500 0.0048 1.0E-4 2.8.875217 12.2423194 700 0.0468 2.0E-4 2.8.875217 12.2423194 700 0.0468 2.0E-4 2.8.875217 12.2423194 700 0.0468 2.0E-4 2.8.875217 12.2437099 3700 6.0E-4 0.5E-4 2.8.872808 12.2481522 1700 2.0E-4 0.5E-4 2.8.872908 12.2138781 1500 0.0237 2.0E-4 2.8.8716738 12.2136419 1100 0.0013 1.0E-4 2.8.885209 12.2136419 1100 0.0013 1.0E-4 2.8.885209 12.1952986 2.8.885501 12.1952986 2.8.885501 12.1952986 2.8.885201 12.1952986 2.8.885201 12.1952986 2.8.885201 12.1952986 2.8.885201 12.1952986 2.8.885201 12.1952986 2.8.885201 12.1952986 2.8.885201 12.1952986 2.8.885201 12.1952986 2.8.885201 12.1950978 1500 7.0E-4 0.5E-4 2.8.877682 12.1977526 2.8.877682 12.1977526 2.8.877682 12.1977526 2.8.877682 12.1977526 2.8.877682 12.1977526 2.8.877682 12.1977526 2.8.877682 12.1977526 2.8.8777834 12.1950932	2.8.747498 12.292915 1500 0.0046 1.0E-4 2.8.7252 12.2421915 1500 0.0048 1.0E-4 2.8.7252 12.242194 700 0.0468 2.0E-4 2.8.7252 12.2411915 2900 0.0048 1.0E-4 2.8.725217 12.2423194 700 0.0468 2.0E-4 2.8.72866 12.243709 3700 6.0E-4 0.5E-4 2.8.728663 12.243709 3700 6.0E-4 0.5E-4 2.8.8128098 12.2138781 1500 0.0237 2.0E-4 2.8.817291 12.2117243 2.8.816234 12.196527 100 0.0016 1.0E-4 2.8.882726 12.1965247 2.8.882726 12.196527 2000 2.0E-4 0.5E-4 2.8.882726 12.196527 2000 2.0E-4 0.5E-4 2.8.882726 12.1990874 1500 3.0E-4 0.5E-4 2.8.885421 12.1990874 1500 3.0E-4 0.5E-4 2.8.885421 12.1990874 1500 0.0010 1.0E-4 2.8.8847087 12.194561 1500 0.0010 1.0E-4 2.8.847088 12.191092 1700 0.0010 1.0E-4 2.8.847088 12.191092 1700 0.0010 1.0E-4 2.8.847088 12.1910185	-	2.8049428	12.2894362	3300	0.0013	1.0E-4	I	I	I	ı		Z >	ر د د		; 2	: : : : : : : : : : : : : : : : : : : :
2.8.87498 12.2929915 1500 0.00488 1.0E-4 2.8.87252 12.2411915 2900 0.5969 0.0064 2.8.872252 12.2421194 700 0.0468 2.0E-4 2.8.8747886 12.2437194 700 0.0468 2.0E-4 2.8.872908 12.2437099 3700 6.0E-4 0.5E-4 2.8.872908 12.2138781 1500 0.0237 2.0E-4 2.8.8716738 12.2138781 1500 0.0237 2.0E-4 2.8.8716738 12.2136419 1100 0.0013 1.0E-4 2.8.8816234 12.1965027 2000 2.0E-4 0.5E-4 2.8.885421 12.1965027 2000 2.0E-4 0.5E-4 2.8.885421 12.1952986 2.8.885421 12.1950976	2.877252 12.291915 1500 0.0048 1.0E-4 2.877252 12.2411915 2900 0.5969 0.0064 2.8772517 12.2423194 700 0.0468 2.0E-4 2.8772517 12.2423194 700 0.0468 2.0E-4 2.8772908 12.2437099 3700 6.0E-4 0.5E-4 2.8752908 12.2138781 1500 0.0237 2.0E-4 2.8817291 12.2117243 — — — — — — — — — — — — — — — — — — —		2.87 /498	12.2929915	0051	0.0048	1.0E-4	I	I	I	I	I - I I I I I I	н ;	٠ د د د		' Z ;	1 1 1 1 1 1
2.8.87222 12.2411915 2900 0.5909 0.0004 22.8752217 12.2423194 700 0.0468 2.0E-4 22.8762281 12.2437099 3700 0.0025 1.0E-4 22.8762881 12.2437099 3700 0.0025 1.0E-4 22.8752098 12.2138781 1500 0.0237 2.0E-4 22.8817291 12.2117243 22.8817291 12.2117243 22.8817291 12.2117243 22.8825029 12.2136781 1100 0.0013 1.0E-4 22.881520 12.1965247 22.881520 12.1965247 22.881520 12.1965027 200 2.0E-4 0.5E-4 22.881520 12.1962986 22.8825019 12.1952986 22.8825019 12.1992986 22.8825019 12.1992986 22.8825019 12.1992986 22.8825019 12.1992986 22.8825019 12.1992986 22.8825019 12.1992986 22.8825019 12.1992986 22.8825019 12.1992986 22.882501 12.1992986	2.8 12.22 1.2.411915 2900 0.5909 0.0004 2.8 752217 1.2.423194 700 0.0468 2.0E-4 2.8 752217 1.2.423194 700 0.0468 2.0E-4 2.8 762281 1.2.423194 700 0.0025 1.0E-4 2.8 756281 1.2.423194 700 0.0025 1.0E-4 2.8 756281 1.2.423709 3700 0.0237 2.0E-4 2.8 756281 1.2.13781 1500 0.0237 2.0E-4 2.8 8 17291 1.2.117243 2.8 8 17291 1.2.117243 2.8 8 17291 1.2.116362 1500 0.0016 1.0E-4 2.8 8 12 216362 1500 0.0016 1.0E-4 2.8 8 12 216362 1.2.186419 1100 0.0013 1.0E-4 2.8 8 12 2163624 2.2 8 1 2.195298 2.8 8 1 2.195298 1600 3.0E-4 0.5E-4 2.8 8 1 2.195298 1600 3.0E-4 0.5E-4 2.8 8 1 2.195298 1600 3.0E-4 0.5E-4 2.8 8 1 2.195298 100 1.0E-4 2.8 8 1 2.195298 100 1.0E-4 2.8 8 1 2.195298 100 1.0E-4 2.8 8 1 2.195165		2.877498	12.2929915	1500	0.0048	1.0E-4	1 1 1 1	1 6	1	1 0	Y - Y Y Y Y Y Y	,	χ ·	. 1	- Z -	
2.8.872217 12.2423194 700 0.0408 2.0E-4 2.8.872283 12.2473099 3700 0.0025 1.0E-4 2.8.872863 12.2437099 3700 0.0025 1.0E-4 2.8.8729098 12.2138781 1500 0.0237 2.0E-4 22.8817291 12.2117243 2.8.8716738 12.216362 1500 0.0016 1.0E-4 2.8.882505 12.2186419 1100 0.0013 1.0E-4 2.8.882505 12.196547 2.8.881529 12.1965047 2.8.882509 12.1965047 2.8.882509 12.1965047 2.8.882509 12.1965047 2.8.882509 12.1952986 2.8.885421 12.1992986 2.8.885421 12.1990874 1500 2.0E-4 0.5E-4 2.8.885421 12.1990874 1500 7.0E-4 0.5E-4 2.8.873689 12.195165 2.000 0.0010 1.0E-4 2.8.847088 12.1911692 1700 0.0010 1.0E-4 2.8.847088 12.191692 1700 0.0030 1.0E-4 2.8.847087 12.1976932 2.8.847087 12.1976932 2.8.847087 12.1976932 2.8.847087 12.1976932	2.8752217 12.2423194 700 0.0408 2.0E-4 22.8747836 12.247714 700 0.0025 1.0E-4 22.8762881 12.2477099 3700 0.0025 1.0E-4 0.5E-4 0.5		2.87.2252	12.2411915	7900	0.5969	0.0064	5.775	31000	398.306	0.0064	Y 'Y Y Y Y	×	S 15	≡ H	Z : Z : Z :	Y? N
2.8747836 12.247114 700 0.0025 1.0E-4 22.8662881 12.2437099 3700 6.0E-4 0.5E-4 22.872663 12.2481522 1700 2.0E-4 0.5E-4 0.5E-4 0.28729098 12.218781 1.500 0.0237 2.0E-4 0.5E-4 0.28817291 12.2117243 — — — — — — — — — — — — — — — — — — —	2.8747836 12.247714 700 0.0025 1.0E-4 22.8747836 12.247714 700 0.0025 1.0E-4 22.8728663 12.2437099 3700 6.0E-4 0.5E-4 0.5E-4 0.28729098 12.2138781 1500 0.0237 2.0E-4 0.5E-4 0.28729098 12.2138781 1500 0.00237 2.0E-4 0.5E-4 0.288720695 12.2186419 1100 0.0013 1.0E-4 0.28816234 12.1965027 2000 2.0E-4 0.5E-4 0.28828726 12.1965027 2000 2.0E-4 0.5E-4 0.28828726 12.1950806	۹.	2.8752217	12.2423194	700	0.0468	2.0E-4	6.3	2900	0.1286	2.0E-4	YYYYYY	ζ.;	$\frac{5}{2}$ $\frac{12}{2}$	Ħ	A N A	Y? N N ?
22.8662881 12.2437099 3700 6.0E-4 0.5E-4 22.8728663 12.2481522 1700 2.0E-4 0.5E-4 22.8712908 12.2138781 1500 0.0237 2.0E-4 22.8817291 12.2117243 – – – 22.8816234 12.216362 1500 0.0016 1.0E-4 22.8826065 12.2186419 1100 0.0013 1.0E-4 22.882502 12.196527 2000 2.0E-4 0.5E-4 22.882501 12.1952986 – – – – 22.882501 12.1952986 – – – – 22.882501 12.1952986 – – – – 22.882501 12.1952986 – – – – 22.882501 12.1952986 – – – – 22.8875824 12.1952986 – – – – 22.8875824 12.1952986 – – – – – 22.8875824 12.1952986 – – – – – 22.8875824 12.1952986 – – – – – 22.8875824 12.195768 – – – – – 22.8767882 12.1977526 – – – – 22.8767882 12.1977526 – – – – 22.8767882 12.1977526 – – – – 22.8767882 12.1977526 – – – – 22.8767882 12.1977526 – – – – – 22.8767882 12.1977526 – – – – – 22.8767882 12.1977526 – – – – – 22.8767882 12.1977526 – – – – – 22.8767882 12.1977526 – – – – – 22.8767882 12.1977526 – – – – – 22.8767882 12.1977526 – – – – – 22.8767882 12.1977526 – – – – – 22.8767882 12.1977526 – – – – – – 22.8767882 12.1977526 – – – – – – – 22.8767882 12.1977526 – – – – – – – – 22.8767882 12.1977526 – – – – – – – – – – – – 22.8767882 12.1977526 – – – – – – – – – – – – – – – – – – –	22.8662881 12.2437099 3700 6.0E-4 0.5E-4 22.8728663 12.2481522 1700 2.0E-4 0.5E-4 22.8729098 12.218781 1500 0.0237 2.0E-4 22.87129098 12.2117243		2.8747836	12.247714	700	0.0025	1.0E-4	ı	ı	I	ı	Y - Y Y Y Y Y Y	×	3.5			
22.8728663 12.2481522 1700 2.0E-4 0.5E-4 2.8729088 12.2183781 1500 0.0237 2.0E-4 2.28716738 12.2134781 1500 0.0237 2.0E-4 2.28716738 12.2136419 1100 0.0013 1.0E-4 2.28845502 12.196524	22.8728663 12.2481522 1700 2.0E-4 0.5E-4 22.8729088 12.218381 1500 0.0237 2.0E-4 22.8817291 12.2117243 – – – – – – – – – – – – – – – – – – –		2.8662881	12.2437099	3700	6.0E-4	0.5E-4	3.15	4000	0.0012	1.0E-4	NNNY?NNN	Z	5.5			
22.8729098 12.2138781 1500 0.0237 2.0E-4 22.8817291 12.2113243 – – – 22.8817291 12.2113243 – – – 22.8820695 12.2186419 1100 0.0013 1.0E-4 22.8820695 12.2186419 1100 0.0013 1.0E-4 22.8816234 12.1965027 2000 2.0E-4 0.5E-4 22.8823726 12.1952986 – – – – 22.8825019 12.1927908 1600 3.0E-4 0.5E-4 22.885421 12.1930475 1800 8.0E-4 0.5E-4 22.8873659 12.1090874 1500 7.0E-4 0.5E-4 22.8773682 12.1990874 1500 7.0E-4 0.5E-4 22.87736901372 12.1990874 1500 7.0E-4 0.5E-4 22.8773659 12.2009678 – – – – 22.8773659 12.197526 – – – – 22.8773682 12.197526 – – – – 22.8773682 12.197692 1700 0.0010 1.0E-4 22.8783649 12.197692 1700 0.0010 1.0E-4 22.847087 12.197693 – – – – 22.847088 12.1917692 1700 0.0014 1.0E-4 22.847389 12.197693 – – – – 22.847389 12.197693 – – – – 22.8453841 12.1967693 – – – – 22.8453841 12.1900185 – – – – 22.84538341 12.1900185 – – – – 22.84538342 12.1925179 1500 7.0E-4 0.5E-4 22.8538342 12.1926925 – – – – – – – – – – – – – – – – – – –	22.8729098 12.2138781 1500 0.0237 2.0E-4 22.8817291 12.2117243		2.8728663	12.2481522	1700	2.0E-4	0.5E-4	ı	ı	ı	I	Y-Y?-N	Z.	33		!	
22.8817291 12.2117243 – – – – – – – – – – – – – – – – – – –	22.8817291 12.2117243 – – – – – – – – – – – – – – – – – – –		2.8729098	12.2138781	1500	0.0237	2.0E-4	7.875	2000	0.0819	2.0E-4	YYYYYYY	Y	5 12	Ħ	NAN	Y? N
22.8716738 12.216362 1500 0.0016 1.0E-4 22.8825065 12.2186419 1100 0.0013 1.0E-4 22.882502 12.1965027	22.8716738 12.216362 1500 0.0016 1.0E-4 22.8820695 12.2186419 1100 0.0013 1.0E-4 22.882502 12.196419 1100 0.0013 1.0E-4 22.882502 12.1965027 2000 2.0E-4 0.5E-4 22.8825019 12.1927908 1600 3.0E-4 0.5E-4 22.885421 12.19930475 1800 8.0E-4 0.5E-4 22.885421 12.1990874 1500 7.0E-4 0.5E-4 22.873869 12.2009678 22.8743689 12.191092 1700 0.0014 1.0E-4 22.8743689 12.1911092 1700 0.0014 1.0E-4 22.8743089 12.191654 2000 0.0014 1.0E-4 22.8743087 12.184564 2000 2.0E-4 0.5E-4 22.8743087 12.184564 2000 2.0E-4 0.5E-4 22.87538342 12.1926179 1500 7.0E-4 0.5E-4 22.87538342 12.1926179 1500 7.0E-4 0.5E-4 22.87538342 12.1925179 1500 7.0E-4 0.5E-4 22.87538342 12.1925179 1500 7.0E-4 0.5E-4 22.8538342 12.1925179 1500 7.0E-4 0.5E-4 22.8538342 12.1925179 1500 7.0E-4 0.5E-4 22.8538342 12.1925179 1500 7.0E-4 0.5E-4 22.85383842 12.1925179 1500 7.0E-4 0.5E-4		2.8817291	12.2117243	1	1	1	ı	ı	ı	1		ı	;		!!!	
22.8820695 12.2186419 1100 0.0013 1.0E-4 22.8845502 12.1965247 – – – 22.8816234 12.1965027 2000 2.0E-4 0.5E-4 22.8825019 12.1992986 – – 0.5E-4 22.8825019 12.1957908 1600 3.0E-4 0.5E-4 22.8875824 12.1930475 1800 8.0E-4 0.5E-4 22.8875824 12.1930874 1500 7.0E-4 0.5E-4 22.8775824 12.1930874 1500 7.0E-4 0.5E-4 22.877582 12.1990874 1500 7.0E-4 0.5E-4 22.874508 12.1911092 1700 0.0010 1.0E-4 22.8490389 12.195165 – – – 22.8490389 12.195165 – – – 22.8490389 12.195165 – – – 22.847087 12.1849561 1500 0.0010 1.0E-4 22.845084 12.1841564 2000 2.0E-4 0.5E-4 22.845084 12.1841564 2000 2.0E-4 0.5E-4 22.84538317 12.1900185 – – – 22.84538342 12.195179 1500 7.0E-4 0.5E-4 22.8538342 12.195179 1500 7.0E-4 0.5E-4 22.8538342 12.195179 1500 7.0E-4 0.5E-4 22.8538342 12.1925179 1500 7.0E-4 0.5E-4 22.8538340 0.4000 a Spitzer/IRAC (11 - 12, 13 - 14) CCD.	22.8820695 12.2186419 1100 0.0013 1.0E-4 22.8845502 12.1965247		2.8716738	12.216362	1500	0.0016	1.0E-4	ı	ı	1	ı	Y - Y Y Y Y Y Y Y	Y	35			
32.8845502 12.1965247 – – – – – – – – – – – – – – – – – – –	82.8845502 12.1965247 - - -		2.8820695	12.2186419	1100	0.0013	1.0E-4	1	1	ı	1	Y - Y Y Y Y Y?N	N.	35			
32.8816234 12.1965027 2000 2.0E-4 0.5E-4 2.8828726 12.1992986 – – – – – – – – – – – – – – – – – – –	82.8816234 12.1965027 2000 2.0E-4 0.5E-4 2.8828726 12.1992986 – – – – – – – – – – – – – – – – – – –		2.8845502	12.1965247	1	1	1	1	1	ı	1	X Y	Y?	;		:	
32.8828726 12.1992986 – – – – – – – – – – – – – – – – – – –	32.8828726 12.1992986 - - - 32.8825019 12.1992908 - - - 2.8875824 12.1993475 1800 8.0E-4 0.5E-4 2.8885421 12.1993506 - - - 2.88783659 12.1993676 - - - 2.8787865 12.2009678 - - - 2.8787968 12.1911092 1700 0.0010 1.0E-4 2.847682 12.1911092 1700 0.0014 1.0E-4 2.847087 12.1945165 2000 0.0030 1.0E-4 2.847087 12.1976932 - - - 2.8487087 12.1976932 - - - 2.84410187 12.190185 - - - 2.8333117 12.190185 - - - 2.8333342 12.1925179 1500 7.0E-4 0.5E-4 2.8538342 12.1925179 1500 7.0E-4 0.5E-4		2.8816234	12.1965027	2000	2.0E-4	0.5E-4	6.825	4000	0.0012	1.0E-4	N'N Y Y'N N N N	Z	5 5	,	!	
32.8825019 12.1927908 1600 3.0E-4 0.5E-4 22.885421 12.1930475 1800 8.0E-4 0.5E-4 22.885421 12.1930475 1800 8.0E-4 0.5E-4 22.885421 12.1990596	32.8825019 12.1927908 1600 3.0E-4 0.5E-4 32.8875824 12.1930475 1800 8.0E-4 0.5E-4 22.8885421 12.1990876 - - - 23.8835459 12.1990874 1500 7.0E-4 0.5E-4 22.8767882 12.1910927 - - - 22.847608 12.1911092 - - - 22.8478087 12.195165 2000 0.0014 1.0E-4 22.8478087 12.1976932 - - - 22.847087 12.1976932 - - - 22.8410187 12.1976932 - - - 22.8410187 12.1976932 - - - 22.8410187 12.1967886 - - - 22.833342 12.1967886 - - - 22.8538342 12.1957179 1500 7.0E-4 0.5E-4 22.8410187 12.19671886 - - -		2.8828726	12.1992986	1	1	ı	ı	ı	ı	ı	X ? Y	Y?	;	,	!	
22.885421 12.1990874 1800 8.0E-4 0.5E-4 22.885421 12.1999506 – – – – – – – – – – – – – – – – – – –	32.8775824 12.1930475 1800 8.0E-4 0.5E-4 22.8885421 12.1999506 - - - 22.8901372 12.1999506 - - - 22.8767882 12.2009678 - - - 22.8476882 12.1911092 1700 0.0010 1.0E-4 22.8490389 12.195165 - - - 22.847087 12.1849561 1500 0.0030 1.0E-4 22.8487087 12.1841564 2000 2.0E-4 0.5E-4 22.8450846 12.1841564 2000 2.0E-4 0.5E-4 22.8410187 12.1900185 - - - 22.833342 12.1867886 - - - 22.8538342 12.1925179 1500 7.0E-4 0.5E-4 22.8538342 12.1925179 1500 7.0E-4 0.5E-4 criteria based on the location on Herzprung-Russell, opticarphiassesment. hotometric points on the SED: Fit and total.		2.8825019	12.1927908	1600	3.0E-4	0.5E-4	9.45	4700	0.0032	1.0E-4	YNYYYYNN	Z	4 5	,	!	
22.8985421 12.1999506 – – – – – – – – – – – – – – – – – – –	82.885421 12.1999506 – – – – – – – – – – – – – – – – – – –		2.8775824	12.1930475	1800	8.0E-4	0.5E-4	1.575	2000	0.0011	1.0E-4	Y Y Y Y Y Y	Y	4 4	,	:	
22.8783659 12.2090874 1500 7.0E-4 0.5E-4 2.28783659 12.2000678 – – – – – – – – – – – – – – – – – – –	82.8901372 12.1990874 1500 7.0E-4 0.5E-4 2.8783659 12.2009678		2.8885421	12.1999506	ı	1	1	ı	ı	ı	ı	1 1 1 1 1 1	1	:		1 1	
32.8783659 12.2009678 – – – – – – – – – – – – – – – – – – –	82.8783659 12.2009678 – – – – – – – – – – – – – – – – – – –		2.8901372	12.1990874	1500	7.0E-4	0.5E-4	ı	ı	ı	ı	Y - Y Y Y Y Y Y N	N;	3.5		1 1	
32.8767882 12.1977526 – – – – – – – – – – – – – – – – – – –	22.8767882 12.1977526 – – – – – – – – – – – – – – – – – – –	_	2.8783659	12.2009678	1	ı	ı	I	ı	1	ı	N	N;			1 1	
\$2.8479608 12.1911092 1700 0.0010 1.0E-4 \$2.8490389 12.195165 2000 0.0014 1.0E-4 \$2.8478087 12.1849561 1500 0.0030 1.0E-4 \$2.8487087 12.1957632 - \$2.8450846 12.1841564 2000 2.0E-4 0.5E-4 \$2.8410187 12.1900185 - \$2.8410187 12.1867886 - \$2.8538342 12.1925179 1500 7.0E-4 0.5E-4 \$2.8538342	82.8479608 12.1911092 1700 0.0010 1.0E-4 82.8490389 12.195165 2000 0.0014 1.0E-4 82.8478087 12.1849561 1500 0.0030 1.0E-4 82.8487087 12.1976932		2.8767882	12.1977526	1	ı	ı	I	ı	1	ı	X?	Y?			1 1	
82.8490389 12.195165 2000 0.0014 1.0E-4 22.8478087 12.1849561 1500 0.0030 1.0E-4 22.8487087 12.1976932 32.8450846 12.1841564 2000 2.0E-4 0.5E-4 32.8410187 12.1900185 32.8410187 12.1867886 32.8538342 12.1925179 1500 7.0E-4 0.5E-4	32.8490389 12.195165 2000 0.0014 1.0E-4 32.8478087 12.1849561 1500 0.0030 1.0E-4 22.8487087 12.1976932 – – – – – – – – – – – – – – – – – – –		2.8479608	12.1911092	1700	0.0010	1.0E-4	ı	ı	1	ı	Y - Y Y Y Y N N	Y?	35			
32.8478087 12.1849561 1500 0.0030 1.0E-4 22.8487087 12.1976932 – – – 32.8450846 12.1841564 2000 2.0E-4 0.5E-4 32.8410187 12.1900185 – – – – 32.8410187 12.1867886 – – – – 32.8538342 12.1925179 1500 7.0E-4 0.5E-4	32.8478087 12.1849561 1500 0.0030 1.0E-4 22.8487087 12.1976932 – – – 22.8450846 12.1841564 2000 2.0E-4 0.5E-4 32.84393117 12.1900185 – – – – 32.8410187 12.1867886 – – – – – 32.8538342 12.1925179 1500 7.0E-4 0.5E-4 criteria based on the location on Herzprung-Russell, optiviship assessment. hotometric points on the SED: Fit and total.	þ	2.8490389	12.195165	2000	0.0014	1.0E-4	5.25	3900	0.0057	1.0E-4	YNYYYYNN	Z	4 5		1 1	
32.8487087 12.1976932 – – – – – – – – – – – – – – – – – – –	32.8487087 12.1976932 – – – – – – – – – – – – – – – – – – –	ပ	2.8478087	12.1849561	1500	0.0030	1.0E-4	ı	ı	ı	ı	Y - Y Y Y Y N Y	N.	3.5			
32.8450846 12.1841564 2000 2.0E-4 0.5E-4 2.8393117 12.1900185	82.8450846 12.1841564 2000 2.0E-4 0.5E-4 22.8393117 12.1900185		2.8487087	12.1976932	ı	1	ı	ı	ı	ı	ı	N-N	N.	:			
32.8393117 12.1900185 – – – – – – – – – – – – – – – – – – –	22.84303117 12.1900185		2.8450846	12.1841564	2000	2.0E-4	0.5E-4	7.35	5100	0.0024	1.0E-4	N'N N Y'N N N'N	Z	55		:	! ! ! ! ! !
32.8410187 12.1867886 – – – – – – – – – – – – – – – – – –	32.8410187 12.1867886 – – – – – – – – – – – – – – – – – –		2.8393117	12.1900185	1	ı	I	ı	I	ı	ı		I	!		:	! ! ! ! ! !
32.8538342 12.1925179 1500 7.0E-4 0.5E-4 criteria based on the location on Herzprung-Russell, optionship assessment. Thotometric points on the SED: Fit and total. class based on a Spitzer/IRAC (11 – 12, 13 – 14) CCD.	32.8538342 12.1925179 1500 7.0E-4 0.5E-4 criteria based on the location on Herzprung-Russell, opticrship assessment. hotometric points on the SED: Fit and total. class based on a Spitzer/IRAC (11 – 12, 13 – 14) CCD.		2.8410187	12.1867886	ı	1	ı	ı	ı	ı	ı		I	-			
criteria based on the location on Herzprung-Russell, optionship assessment. hotometric points on the SED: Fit and total. class based on a Spitzer/IRAC (11 – 12, 13 – 14) CCD.	criteria based on the location on Herzprung-Russell, opticrship assesment. hotometric points on the SED: Fit and total. class based on a Spitzer/IRAC (11 – 12, 13 – 14) CCD.		2.8538342	12.1925179	1500	7.0E-4	0.5E-4	ı	1	I	1	Y - Y Y Y N Y N	N.	35		:	
² Final membership assessment. ³ Number of photometric points on the SED: Fit and total. ⁴ Evolutionary class based on a Spitzer/IRAC ($II - I2$, $I3 - I4$) CCD.	² Final membership assessment. ³ Number of photometric points on the SED: Fit and total. ⁴ Evolutionary class based on a Spitzer/IRAC ($II - I2$, $I3 - I4$) CCD. ⁵ IRAC slone.	Membership	xiteria based	on the location	on Herz	prung-Rus	sell, optica	1-IR CCE	s and CM	Ds: HRD(/	$A_V = 0.322$),	$HRD(A_V \text{ variable}), (J, J, J$	(I - II), (J,)	J - I2, (H, E)	! – II), (H	', H - I2), (K, K - I1), (K, K)
³ Number of photometric points on the SED: Fit and total. 4 Evolutionary class based on a Spitzer/IRAC (1 1 – 1 2, 1 3 – 1 4) CCD.	 Number of photometric points on the SED: Fit and total. Evolutionary class based on a Spitzer/IRAC (I1 - I2, I3 - I4) CCD. IRAC slone. 	² Final member	ship assesme	int.													
⁴ Evolutionary class based on a Spitzer/IRAC (11 – 12, 13 – 14) CCD.	4 Evolutionary class based on a Spitzer/IRAC ($II-I2,I3-I4$) CCD. 5 IRAC slone	3 Number of ph	otometric po	ints on the SEL): Fit and	total.											
	5 IRAC slone	⁴ Evolutionary	class based o	n a Spitzer/IRA	C (11 – 1	12, 13 - 14	CCD.										

Table 7. Properties and memberships criteria for all counterpars within the APEX/LABOCA beam (continuation).

Color Colo
Ay=variable diagrams 1 Y - Y Y Y Y Y Y Y Y Y Y Y Y Y Y Y Y Y Y
Y = Y Y Y Y Y Y Y Y Y Y Y Y Y Y Y Y Y
Y = - Y Y Y Y Y Y Y Y Y Y Y Y Y Y Y Y Y
\$100 0.0052 1.0E4 Y YYYYYYYYYYYYYYYYYYYYYYYYYYYYYYYYYY
\$\begin{array}{cccccccccccccccccccccccccccccccccccc
\$100 0.0052 1.0E4 YNYNYNYN Y 35
\$100 0.0052 1.0E4 YNYYYY? N \$55 \$100 0.0052 1.0E4 YNYYYY? N \$55 \$100 0.0078 1.0E4 NNYYYYY? N \$35 \$100 0.0078 1.0E4 NNYYYYYY Y Y Y Y Y Y Y Y Y Y Y Y Y Y Y
3600 0.0015 1.0E4 YNYYYY? Y? 444
4600 0.0078 1.0E4 NNYYNYNN Y? 46
4600 0.0078 1.0E4 NNYYNNN Y?? 46T.
N
N
7 Y Y Y Y Y Y Y Y Y Y Y Y Y Y Y Y Y Y Y
7-YYYYNY Y 35 7-YYYYYYY Y 35 7000 0.4199 3.0E-4 YNYYYYYYYY Y 37 6400 0.0597 2.0E-4 YNYYYYNYN N 34 6400 0.0597 2.0E-4 YNYYYYNYN N 33 7-YYYYYY N N N N N N N N N N N N N N N N
7000 0.4199 3.0E-4 YNYYYYYYYYYYYYYYYYYYYYYYYYYYYYYYYYYYY
$\begin{array}{cccccccccccccccccccccccccccccccccccc$
$\begin{array}{cccccccccccccccccccccccccccccccccccc$
0.0597 2.0E-4 YNYY?YNYN Y? 510 0.400 0.0597 2.0E-4 YNYY?YNYN Y? 510 1
$\begin{array}{cccccccccccccccccccccccccccccccccccc$
$\begin{array}{cccccccccccccccccccccccccccccccccccc$
$\begin{array}{cccccccccccccccccccccccccccccccccccc$
$ \begin{array}{cccccccccccccccccccccccccccccccccccc$
$ \begin{array}{cccccccccccccccccccccccccccccccccccc$
4600 0.0017 1.0E-4 NNNNNN N 44 4000 0.0010 1.0E-4 NNNY? NNNY? NN 45 4000 0.0010 1.0E-4 NNNY? NNNY? NN 45 8000 7.911 0.0025 YY? YY YY Y 5111 IIII AAA Y YY YY YY Y YY Y
$\begin{array}{cccccccccccccccccccccccccccccccccccc$
$\begin{array}{cccccccccccccccccccccccccccccccccccc$
$\begin{array}{cccccccccccccccccccccccccccccccccccc$
$\begin{array}{cccccccccccccccccccccccccccccccccccc$
$ \begin{array}{cccccccccccccccccccccccccccccccccccc$
$ \begin{array}{cccccccccccccccccccccccccccccccccccc$
$ \begin{array}{cccccccccccccccccccccccccccccccccccc$
X-YYYYYY X 36 . T. T. X-YYYYYY X 36 . T. T. X T. X T. X T. X X T. X X X X X X X X X X X X X
2900 1.0535 0.0017 YYYYYYYY Y 34
Y-YYYYY Y 36T 1 YY - YY - Y 36T 1 YY Y
2900 1.0535 0.0017 YYYYYYY Y 915 III NNN '
2900 1.0535 0.0017 YYYYYYYY Y 915 III NNN '
2900 1.0535 0.0017 YYYYYYYY Y 915 III NNN '

Final membership assessment.

Final membership assessment.

Number of photometric points on the SED: Fit and total.

Evolutionary class based on a Spitzer/IRAC (II – I2, I3 – I4) CCD.

Evolutionary class based on a Spitzer/IRAC (II – I2, I3 – I4) CCD.

IRAC slope.

IR excess based on optical, near-IR and Spitzer Color-Color and Color-Magnitude Diagrams: (II, II – I4), (II – I4, I4 – M1), (I2 – I3, I3 – I4), (I1 – I3, I2 – I4), (I2, I2 – I4).

Table 7. Properties and memberships criteria for all counterpars within the APEX/LABOCA beam (continuation).

																																											K, K - I1),
IR excess ⁶		YYYNNY	Y? N N ?	!				1 1 1 1 1 1				Y? N N ?			1 1 1 1 1		:	:	1 1 1 1 1 1 1 1 1 1 1 1 1 1 1 1 1 1 1 1		1 1 1 1 1 1 1 1 1 1 1 1 1 1 1 1 1 1 1 1							6 IN IN IL LOX								N; Y Y N N Y		A IN IN A A GIN		ONN N		N - G	or-Color and Color-Magnitude Diagrams: $HRD(A_V = 0.322)$, $HRD(A_V$ variable), $(J, J - II)$, $(J, J - I2)$, $(H, H - II)$, $(H, H - I2)$, $(K, K - II)$,
IRAC ⁵ slope	•	TTT	NAN	:	:		!	1 1	:		:	Z Z Z	:		1	Z	1 1	Z		:	!	- T -	, N	:	- T -	:	1		A A A	!	:	:	:	:	: 1	$_{\overline{1}}^{\mathrm{TT}}$	<u>'</u> ;	- E	1	111	1 1 1	;	(J, J - I2, (
Class ⁴		пп	: =	,			ı			1		Ш		,	,	,	ı	ı	,		,							. E	∄ .	,					. ,	_			- -	Т/П	11/1		(J, J - I1),
Npoints ³		8 16 6 13	8 15	3.4	3.5	33	55	3.4	33	-	:	9 15	5.5	3.4	1	3.9	36	5 9		;	!	8 4	3 8	:	;	;	4 c	55	3.5	36	:	3.5	35	35	; ;	5 15	5 11	8 12	CI 4	()	: :	;	variable),
Final ²		> >	Υ Υ	Y	Z	λ 3	Z	X	Y?	Z	ı	Y?	Z	Z	1	λ	Z;	Z	Z Z	. 1	ı	Y?	Y	ı	ı	ı	۲.5 ۲	ZÞ	- >	.X	ı	Y	S.	Z.	λ;	> ;	Ϋ́	Y.7	- >	- >	٦ ١	λ	2), HRD(A ₁
Membership ¹ HR & CM	diagrams	Y Y Y Y Y Y y y y y y y y y	YYYYYY	$Y-Y\ Y\ Y\ Y$	N-NYNYNY	YY-Y	NNYYYYYNNN	Y-YYYY	Y-Y-Y	Y Y Y Y		YNYYYYY	NNYYYYNN	N-NNNN		Y - Y Y Y Y Y N	Y-YYYYNY	YYYYYN	N	Y - Y		YNYYYNN	Y - Y Y Y Y Y Y? Y?	1 1 1 1 1 1 1	1 1 1 1 1 1 1 1		Y? N Y Y? Y Y?	Y - Y N Y Z N N	Y - Y Y Y Y Y Y	Y - Y - Y		Y - Y Y Y Y Y Y	Y - Y Y? Y? N N N	Y - Y Y Y Y N Y	Y Y	YYYYYY	YNYYYYY	YNYYYYY	I I I I	\ \ \ \ \ \ \ \ \ \ \ \ \ \ \ \ \ \ \	T	X	grams: $HRD(A_V = 0.322)$
$\begin{array}{c} \text{eLbol} \\ (L_{\odot}) \end{array}$		0.0042 3.0E-4	0.0021	ı	ı	ı	1.0E-4	ı	ı	1	1	0.0088	1.0E-4	1	1	1	1	2.0E-4	ı	ı	1	1.0E-4	1	1	ı	1	1.0E-4	1000	0.0014	1	ı	ı	ı	ı		2.0E-4	7.0E-4	0.0015	4.00.4	I	1 1	1	gnitude Dia
$\begin{array}{c c} Lbol \\ (L_{\odot}) \end{array}$	A_V =variable	6.8753	1.923	ı	ı	ı	0.0050	ı	ı	ı	1	1.2524	0.0112	1	1	ı	1	0.0103	ı	ı	ı	0.0171	1	1	ı	1	0.0887	- 605.0	1086.0	1	ı	ı	ı	ı	1 0	0.0612	0.7158	0.35/5	0.0013	ı	1 1	ı	Color-Mag
Teff (K)	'	5500	2900	I	ı	ı	4200	ı	ı	ı	1	6200	4900	1	1	1	ı	2000	ı	ı	ı	5500	ı	ı	ı	ı	14000	1	2000	ı	ı	ı	ı	ı	1 1	1200	7600	0000	2000	I	l I	I	-Color and
A_V (mag)		6.3	0:0	ı	I	I	5.25	ı	ı	ı	ı	3.15	5.25	I	ı	ı	I	4.725	ı			7.875	I	ı	ı	I	9.975	100	C/0./	1	1	ı	ı	ı	1 1	1.05	4.725	3.15	7.072	I	1 1	ı	1-IR Color
$\begin{array}{c} \text{eLbol} \\ (L_{\odot}) \end{array}$	1	0.0042 3.0F-4	0.0021	1.0E-4	0.5E-4	0.5E-4	1.0E-4	0.5E-4	0.5E-4	ı	ı	0.0088	1.0E-4	0.5E-4	ı	1.0E-4	1.0E-4	2.0E-4	ı	ı	ı	1.0E-4	1.0E-4	ı	ı	1	0.5E-4	1.0E-4	0.0014 1.0E-4	0.5E-4	ı	1.0E-4	1.0E-4	1.0E-4	; 	2.0E-4	7.0E-4	0.0015	4.0E-4	1.00	1 1	1	ell, optica
$\begin{array}{c c} Lbol \\ (L_{\odot}) \end{array}$	$A_V = 0.322$	0.6658	0.1839	0.0013	8.0E-4	7.0E-4	0.0014	8.0E-4	4.0E-4	ı	ı	0.2189	0.0023	7.0E-4	ı	0.0042	0.0042	0.0071	ı	ı	ı	0.0013	0.0059	ı	ı	1	3.0E-4	0.0027	0.0050	6.0E-4	I	0.0011	0.0012	0.0010	0	0.0787	0.0505	0.0836	0.0203	0.0010	1 1	ı	rung-Russ
Teff (K)		1600	2900	1300	2900	700	3700	1300	1900	ı	ı	2900	3600	4200	1	1500	700	700	ı	ı	ı	2000	700	ı	ı	I	2000	700	700	700	ı	700	700	1500	0	800	2700	7800	1000	8	1 1	I	on Herzp
DEC (deg)	i	12.1542772	12.1547291	12.1530748	12.1508073	12.1520706	12.1492848	12.147645	12.1463334	12.1454723	12.1468297	12.1263543	12.1178684	12.1307359	12.1172072	12.1128436	12.112797	12.1191153	12.1161898	12.1217787	12.1202306	12.1125454	12.1169664	12.1080471	12.1105013	12.1139727	12.116857	12.110386	12.1086094	12.1082994	12.1055759	12.1071047	12.0998372	12.1000721	12.1037709	12.0919505	12.0917727	12.0905224	12.0923032	12.0865537	12.080033	12.0875591	on the location
RA (deg)	i	82.8310571	82.8355319	82.8285637	82.8256866	82.8350675	82.835154	82.8313458	82.8294198	82.8302892	82.8271388	82.8675875	82.8619391	82.8632264	82.8631076	82.8742455	82.8797155	82.881731	82.8767443	82.87578313	82.8718226	82.7896196	82.7895729	82.7956702	82.7934952	82.7967072	82.7934146	82.7840129	82.893931	82.900058	82.8994244	82.8907647	82.8979923	82.8914648	82.8959583	82.8658453	82.8676553	82.8686592	82.8733990	82.8014809	82.8612144	82.8668776	Membership criteria based on the location on Herzprung-Russell, optical-IR Colo
B30-ID		LB14_a	LB14_c	$LB14_d$	$LB14_e$	$LB14_f$	$LB14_g$	$LB14_h$	$LB14_{j}$	LB14_j	$LB14_k$	$LB15_a$	$LB15_b$	$LB15_c$	$LB15_d$	$LB16_a$	LB16_b	LB16c	LB16 d	LB16 e	LB16 f	$LB17_a$	$LB17_b$	$LB17_c$	$LB17_d$	LB17_e	LB17_f	LB1/_g	LD10_a	LB18 c	$LB18_d$	$LB18_e$	$LB18_f$	$LB18_g$	LB18_h	LB19_a	LB19_b	LB19_c	LB19_d	LB19_c	LB19_1 I R19 °	LB19_h	¹ Membershi

⁽K, K - I2).

² Final membership assessment.

³ Number of photometric points on the SED: Fit and total.

⁴ Evolutionary class based on a Spitzer/IRAC (II – I2, I3 – I4) CCD.

⁵ IRAC slope.

⁶ IR excess based on optical, near-IR and Spitzer Color-Color and Color-Magnitude Diagrams: (I1, II – I4), (H – K, K – M1), (I1 – I4, I4 – M1), (I2 – I3, I3 – I4), (I1 – I3, I2 – I4).

Table 7. Properties and memberships criteria for all counterpars within the APEX/LABOCA beam (continuation).

																																														H - I2). (4
IR excess ⁶			1 1 1 1 1			!!!!!!!!!!!!!!!!!!!!!!!!!!!!!!!!!!!!!!!		!					N? G			1	1	!	:								1 1 1			N? N N -	!!!!!!!!!!!!!!!!!!!!!!!!!!!!!!!!!!!!!!!		N.: G						1			5-N)		N? N N G	(H, H-II). $(H, H-II)$
IRAC^5 slope			:	; ;	- Z ;	z Z	! !	1 1				!	LZ			1	!	:	!		I I	: :	:			:	:	- T -	:	$_{ m T}$ $_{ m T}$	- T -	: 1	T : 7	· Z	Ż		ż		<u>-</u>	· ;	!	;	<u>-</u>	· :	TTT	I = I - I
Class ⁴					ı		1	i	,	1		,		,		ı	,		ı								,			1/11									,	,	,	,		,	11/11	II-III
Npoints ³		5 11	33	813	5 11	5 9	5 5	33		4	33	;	1		×) (r) 4) 4	- 4			3.6	5 .	4 4	+ ox) (C	5.5	35	4 5	33	35	38	39	/ 4 /	0 11	י ע	0 4	+ « + 4	۱ ۱	3.7	: :		;	3 6	3 °C	37	Av variable
Final ²		i X	Υ?	у;	Υ	Υ.;	Z	Y?	$\dot{\lambda}$	Y	Y?	ı	1	6.	٠, ٧		; >	· >-	۱ ۲		>	٠ ،	>	· 2	Z Z	z	X	Y	Z	Y	Υ.;	ζ;	>	Z 2	z z	6 X	. · · ×		>	۱ ۱	ı	ı	λ	Š		HRD
Membership ¹ HR & CM	diagrams	YNYYYYY	Y - Y - Y	Y Y Y Y Y Y	Y Y Y Y Y	YNYYYYY	YNYYY?NNN	Y - Y - Y	Y Y	Y Y Y Y Y Y	Y Y Y	 	 	X Y X Y	NNN CAN-A	NANACAA-A	Y Y Y Y Y Y	Y - Y Y Y Y	'		V_V_V_V	<u>.</u>	Y Y Y Y Y	N-XNXX-N	N-XXXX-X	ZZZZZZZ	Y-YYYYY	Y Y Y Y Y Y	NN	Y Y Y	N – Y Y? Y N Y Y?	Y-YYYYN	Y Y Y Y Y Y			- A A A A A A A	V-Y-Y-Y-		YY-Y-Y	,	 	 	Y-YYYYY?	N N Z Z Z Z Z Z Z Z Z Z Z Z Z Z Z Z Z Z	Y-YYYYY	Membershin criteria based on the location on Herzonna-Russell, ontical-IR Color-Color and Color-Masonitude Diagrams: HRD(A_v =0.322) HRD(A_v variable) (1.1 – 11) (1.1 – 12) (H H – 11) (H H – 12) (6
$_{(L_{\odot})}^{\text{eLbol}}$		3.0E-4	0	0.0229	0.0054	5.0E-4	1.0E-4	1	1	1.0E-4	ı	1	ı	ı	ı	ı	0 5F-4		ı				1 0F-4	1:0:1		1.0E-4		1.0E-4	ı	ı	ı		1.0E-4	3.0E-4	1.0E-4	1.0E-4	1.00.1		1	ı	1	ı	ı	ı	ı	aonitude Di
$\stackrel{\text{Lbol}}{(L_{\odot})}$	A_V =variable	0.296	1	2.1228	3.9349	0.0126	0.0040	ı	1	0.0011	1	ı	1	ı	ı	1	4 OF-4	1	ı				0.0017	0.00.1		0.0044	1	8.0E-4	1	ı	ı	, ,	7.0E-4	5.1204	0.0021	0.0033	0.002		1	I	ı	ı	ı	ı	1	d Color-M
Teff (K)		0059	1	5100	2600	3500	4000	1	1	1900	1	ı	1		ı		1900) 	ı				2000	0007 1	ı ı	4400		1900	1	ı	ı	1 1	1900	4000	000	3100	010		ı	I	ı	ı	ı	ı	ı	r-Color an
A_V (mag)		5.775		1.575	5.6/5	3.15	5.775	1	1	2.625	1	ı	1		ı	1	1 05	; ,	ı				505	; I		2.625	1	1.575	1	ı	ı	1 6	2.1	5.77.5	63.7	8 02.5	0.77		ı	ı	ı	ı	ı	ı	ı	I-IR Colo
$_{(L_{\odot})}^{\text{eLbol}}$			1.0E-4	0.0229	0.0054	5.0E-4	0.5E-4	0.5E-4	1	0.5E-4	0.5E-4	ı	1		0.5F-4	0.5E-4	0.5E-4	0.5E-4	! !		1 OF 1	1.0.1	0.5E-4	1.0F-4	1.0E-4	1.0E-4	1.0E-4	0.5E-4	0.5E-4	0.5E-4	0.5E-4	1.0E-4	0.5E-4	0.0E-4	1.0E-4	0.5E-4	1.0F-4	10:1	0.5E-4	!	ı	ı	1.0E-4	0.5E-4	1.0E-4	sell ontics
$\stackrel{\text{Lbol}}{(L_{\odot})}$	$A_V = 0.322$	0.0231	0.0011	1.3842	0.7616	0.0123	8.0E-4	4.0E-4	ı	7.0E-4	4.0E-4	ı	ı	ı	6.0F-4	6.0E-4	3.0E-4	7.0E-4	 		0.0035	00000	7 0F-4	0.004	0.0040	0.0019	0.0011	4.0E-4	7.0E-4	4.0E-4	8.0E-4	0.0031	4.0E-4	0.0000 4 OE 4	4.0E-4	6.0E-4	0.0024	200.0	7.0E-4		ı	ı	0.0031	8.0E-4	0.0022	nring-Riis
Teff (K)		2000	1500	4500	3400	700	2000	1500	ı	1500	1600	ı	ı	ı	2000	1800	1700	1600)		700	20 1	1600	3700	700	3700	700	1600	3100	1500	3300	1500	0000	0000	2000	1600	1800	0001	1900) } 	ı	ı	1700	1800	700	n on Herz
DEC (deg)		12.0902626	12.0917094	12.0966039	12.0955432	12.0930814	12.096629	12.0959187	12.0966218	12.0983201	12.0926289	12.0846224	12.0812626	12 081975	12.081346	12.0878377	12.0928322	12.0873348	12 0861282	12.0801282	12.0072741	12.070267	12.0762237	12.06/2023	12.069021	12.0706474	12.0713157	12.0709514	12.0659626	12.0683098	12.0754017	12.0797718	12.07/8312	12.0716263	12 0757307	12 0814827	12.0814827	12 080151	12.0748369	12.0784426	12.0800447	12.0770445	12.072453	12.0696761	12.08225	on the location
RA (deg)		82.8508555	82.8513261	82.8402513	82.8394462	82.8394127	82.8468218	82.8439374	82.844606	82.8430989	82.8529105	82.8988495	82.899437	82 90199	82 8997765	82 906055	82 8998506	82.8943406	82 8972397	82.8277103	59200808	82.88227.03	82.87.837.43	82.8865316	82.883323	82.8850515	82.886582	82.876306	82.879455	82.8845747	82.8733007	82.8740083	82.8761053	07.000/190	82.8084924	82.8084088	82.87.33448	82.87.86	82.8498907	82.8529587	82.8439484	82.8440552	82.8468915	82.8432544	82.8469663	n criteria hased
B30-ID		$LB20_a$	$LB20_b$	LB20_c	LB20_d	LB20_e	$LB20_f$	$LB20_g$	$LB20_h$	LB20 i	$LB20^{-1}$	LB21	LB21 b	1 R21 c	1 R21 d	I B21 -	LB21_5	LB21_g	1.R21 h	LB21_1	1 B22 a	LB22_a	LB22_c	1 R22 d	LB22_e	LB22_f	LB22_g	$LB22_h$	$LB22_{-i}$	LB22_j	LB23_a	LB23_b	LB23_c	LD23_d	LB23_C	LB23_1	LD23_E	LB23_II	LB24_a	LB24 b	LB24 c	LB24_d	LB24_e	LB24 f	LB24_g	¹ Membershi

(K, K – I2).
² Final membership assessment.
³ Number of photometric points on the SED: Fit and total.
⁴ Evolutionary class based on a Spitzer/IRAC (I1 – I2, I3 – I4) CCD.
⁵ IRAC slope.
⁶ IR excess based on optical, near-IR and Spitzer Color-Color and Color-Magnitude Diagrams: (I1, I1 – I4), (H – K, K – M1), (I1 – I4, I4 – M1), (I2 – I3, I3 – I4), (I1 – I3, I2 – I4), (I2, I2 – I4).

Article number, page 33 of 48

Table 7. Properties and memberships criteria for all counterpars within the APEX/LABOCA beam (continuation).

																																																		(K, K-I1),
IR excess ⁶		YGGG	N? N G G		N? N G				Y?	N - G						1 1 1 1 1 1		N? N G -			1 1 1 1 1 1			N? - Y N N G				N?G	N? N G G		N? NN G			!!!!!!!!!!!!!!!!!!!!!!!!!!!!!!!!!!!!!!!	5 N N - 6N	O NI NI !NI		!			!		N? Y Y N N -			:		A IN IN A A GIN	N. Y Y N N Y	(H, H - II), (H, H - I2)
IRAC ⁵ slope		TNT	TTT	; -	$_{ m TTT}$	- T -	:	:	NAN	:	:	:	:	:	:	1 1	1 1	TTT	:	Ļ.		:	- T -	TTT	:	:	:	T	TTT	:	TTT	:			- E	. T.		;	<u>-</u>	;	:	:	TTT	- N	:	:	:	: E	1 1 1	, (J, J - I2,
Class ⁴		1/п	Π/I		1/11	` 1	,	,		,						,	,	1/11	I/I	٠,		,	,	11/11	` '	,	,	,	II/I	,	II/I				. 11/1	11 /r		,	,	,	,	,	11/1	,		,	1	. =	П	(J, J - II)
Npoints ³		3 8 5 12	6 13 2 5	ה ני ה	35	3 8	3.5	3 6	5 11	;	1	3.7	1	:	35	1	1	3.7	3 12	3.9	5 11	4 9	36	3.8	3.7	33	3.5	99	6 12	3.5	3.7	: 3	3,6	3 &		3.6	0 K	- « - «	69	33	4 4	3.4	7 16	10 10	4 6	33	33	2 1 2	0 10	v variable)
Final ²		Y Y?	Y?	 	Y?	Υ?	N;	Z	Υ	1	1	Z	ı	1	Y	I	ı	Y	Y?	Y?	Z	Z	Z	Y?	Y	Y?	Y	Z	Υ?	Y	Υ?	1	>	Z	ı	ı >	· >	· Z	; >	Υ?	Y	Z	Y?	Z	Z	z	Y?	Υ.;	Ĭ	2), HRD(A
Membership ¹ HR & CM	ulagranis	YNYYYYNN	YNYYYYY	Y-YYYY-Y	YYY-Y?-	Y - Y Y Y Y Y Y	Y - Y Y Y? Y N Y	N-YY?YNYY?	YYYYYYY			Y - Y Y Y Y Y N			Y - Y Y Y Y Y Y		 	Y-YYYYYY	Y - Y Y? Y N Y N	Y - Y Y Y N Y? N	NYNYYNYN	NNYNYN	Y - Y? Y? Y? N N N	NNNNN-N	Y - Y Y	N? - Y - Y	Y - Y Y Y Y Y Y	N N N N	YNYYYY?Y?N	Y - Y Y Y Y Y Y	Y-YYYYY		Y-YYYYYYYYYYYYYYYYYYYYYYYYYYYYYYYYYYYY	N - Y Y Y Y Y	 	\ \ \ \ \ \ \ \ \ \ \ \ \ \ \ \ \ \ \	V-V-V-V	NNNiAiANA	VVVVVVV	Y	Y Y Y Y Y Y	N-Y-Y-Y-	N N Y Y	N N N N	NNNN	N - N N	Y - Y Y	YY	Y Y Y Y	or-Color and Color-Magnitude Diagrams: $HRD(A_V=0.322)$, $HRD(A_V$ variable), $(J,J-I1)$, $(J,J-I2)$, $(H,H-I1)$, $(H,H-I2)$, $(K,K-I1)$,
eLbol (L_{\odot})		- 3.0E-4	3.0E-4	1 1	ı	ı	ı	ı	2.0E-4	ı	1	1	1	1	ı	ļ	I	ı	ı	ı	2.0E-4	1.0E-4	ı	1	1	1	ı	2.0E-4	2.0E-4	ı	I	I	I	I	I			3.0E-4	4 OF-4		1.0E-4	ı	0.0021	0.0017	3.0E-4	I	ı	1010	0.0121	agnitude Di
$\begin{array}{c} \text{Lbol} \\ (L_{\odot}) \end{array}$	AV=variable	0.0558	7.7318	1 1	1	ı	1	1	0.0207	1	1	1	1	1	ı	ı	ı	ı	ı	ı	0.0501	0.0708	ı	1	1	ı	ı	0.2458	0.1219	ı	I	I	I	ı	I			0.0709	0.2404	! !	0.0010	ı	0.0848	0.0668	0.0000	1	1	- 6	7.7174	d Color-Ma
Teff (K)	T.	5400	22000	1 1	1	ı	ı	ı	2700	1	1	ı	ı	1	ı	I	ı	ı	ı	ı	5700	14000	1	ı	ı	ı	ı	13500	2000	ı	I	I	I	I	ı	1 1		6400	9200		1900	1	4100	5700	4600	1	1	-	4200	r-Color and
A_V (mag)		5.25	7.875	1 1	I	ı	ı	ı	6.825	1	1	ı	ı	1	ı	ļ	ı	ı	ı	ı	3.675	7.35	1	ı	ı	ı	ı	4.2	7.35	I	I	I	I	I	I	1 1		6.3	6.825	1	0.0	ı	0.525	0.525	0.0	ı	1	- 275	c/c·I	al-IR Colo
$\frac{\text{eLbol}}{(L_{\odot})}$.	1.0E-4 3.0E-4	3.0E-4	1.0E-4 0.5E-4	0.5E-4	1.0E-4	1.0E-4	1.0E-4	2.0E-4	I	ı	1.0E-4	I	ı	1.0E-4	I	ı	1.0E-4	0.5E-4	1.0E-4	2.0E-4	0.5E-4	1.0E-4	1.0E-4	0.5E-4	0.5E-4	0.5E-4	2.0E-4	2.0E-4	0.5E-4	0.5E-4	1	1.0E-4	1.0E-4	I	1 OF-4	0.5E-4	3.0E-4	4 OE-4	0.5E-4	0.5E-4	1.0E-4	0.0021	0.0017	3.0E-4	1.0E-4	0.5E-4	1010	0.0121	ssell, optic
$\frac{\text{Lbol}}{(L_{\odot})}$	AV=0.52	0.0017	0.0134	0.0010 6.0F-4	4.0E-4	0.0051	0.0026	0.0019	0.012	ı	1	0.0074	ı	1	0.0028	ı	ı	0.0013	7.0E-4	0.0030	0.0109	6.0E-4	0.0011	0.0048	4.0E-4	3.0E-4	6.0E-4	0.0069	0.0071	6.0E-4	7.0E-4	1	0.0096	0.0035	I	0.0074	6.0E-4	0.0055	0.0056	9.0E-4	7.0E-4	0.0016	0.082	0.0574	0.0104	0.0106	9.0E-4	1 2220	1.3239	prung-Ru
Teff (K)	000	1700	2000	1500	1500	200	700	4100	200	ı	ı	700	ı	ı	200	ı	ı	1800	2000	2100	3300	3200	2200	5100	700	2200	1700	4400	1700	1800	1800	1	700	3/00	I	700	1500	1800	2100	2200	1600	4400	4300	5400	4800	6200	1600	-	3900	n on Herz
DEC (deg)	100000	12.0851035	12.0856044	12 0861197	12.0872619	12.0871155	12.0823778	12.0792754	12.0964232	12.0876884	12.0901575	12.0845908	12.0896969	12.0958843	12.0847157	12.0824242	12.0832968	12.085662	12.0624632	12.0612638	12.067079	12.0631026	12.0644042	12.0668983	12.0645025	12.0659296	12.0589337	12.0558409	12.0608531	12.0605056	12.0635964	12.064775	12.0592594	12.0633933	12.0369636	12.0024612	12.0577.023	12.0558984	12.0538983	12.0656361	12.0627859	12.0560849	12.1654158	12.1675291	12.1644573	12.1640244	12.1649246	12.1689034	12.1460333	Membership criteria based on the location on Herzprung-Russell, optical-IR Cold
RA (deg)	220120000	82.8303947 82.8303947	82.8416812	82 8342835	82.8397243	82.8254809	82.82662	82.8216294	82.8100128	82.8064117	82.8052597	82.8040515	82.8021317	82.8020477	82.7841035	82.784874	82.7759399	82.7767727	82.7869358	82.7845362	82.784803	82.7912491	82.7846915	82.7910175	82.7809669	82.7803662	82.7808674	82.787634	82.8030423	82.801508	82.8016933	82.8019218	82.8103715	82.81/3493	82.8138798	82.8140333	82.808337	82.8131356	82.8147323	82.8149427	82.8187075	82.8188762	83.0513535	83.0526962	83.0493698	83.0553741	83.0466461	83.0588531	87.3340/99	ip criteria basec
B30-ID		LB25_a LB25_b	LB25_c	LB25_d	LB25_f	$LB26_a$	$LB26_b$	$LB26_c$	$LB27_a$	$LB27_b$	$LB27_c$	$LB27_d$	$LB27_e$	$LB27_f$	$LB28_a$	$LB28_b$	$LB28_c$	$LB28_d$	$LB29_a$	$LB29_b$	LB29 c	LB29_d	LB29e	$LB29_f$	$LB29_g$	$LB29_h$	$LB29_{\underline{i}}$	$LB29_{j}$	$LB30_a$	$LB30_b$	$LB30_c$	$LB30_d$	LB30_g	LB31_b	LB31_c	LD31_a	LB30 f	LB31 g	LB31 h	LB31 d	LB31_e	$LB31_f$	$LB32_a$	$LB32_b$	$LB32_c$	$LB32_d$	LB32_e	LB32_f	LB33_a	¹ Membershi

(K, K-I2).
² Final membership assessment.
³ Number of photometric points on the SED: Fit and total.
⁴ Evolutionary class based on a Spitzer/IRAC (II-I2,I3-I4) CCD.
⁵ IRAC slone.

Article number, page 34 of 48

Table 8. Temperatures and luminosities for Barnard 30 objects with significant infrared excesses.

B30-ID	RA2000	DEC200	Teff	Lhol	Group	Teff	Lbol	MemF	Thol	Thol ²	Lbol	Lbol ²	$I_{(int)}^3$	Class ⁴	Type	Npoint	Į t
	0007171		101	1000	died d	101	1007		1001	1001		1007		(142)	27.6	Todio	1
	(deg)	(deg)	$A_V=$	$A_V = 0.322$	APEX	$A_V = va$	v=variable			Inte	Integration						
LB14a	82.8310571	12.1542772	1600	0.6658	A1, YSO	5500	6.8753	Y	ı	1284	I	866.0	0.276	Ш	CTT	2	0
LB14b	82.8313354	12.1495811	1100	0.0510	A1, YSO	1700	0.1135	Y	1093	246	0.046	0.253	I	I←I	CTT/YSO	1	4
$LB19a^{5}$	82.8658453	12.0919505	800	0.0787	A1, YSO	1200	0.0612	Y	I	238	I	1.218	0.402	Ι	YSO		S
LB19d	82.8733996	12.0925052	1600	0.0203	A1, YSO	3000	0.0815	Υ?	281	249	0.172	0.199	0.094	I	YSO/VeLLO		7
LB24d	82.8440552	12.0770445	I	I	B1, excess	I	I	Y ? †	353	88	0.056	≤0.524	≥0.604	I	YSO	-	7
LB11a	82.7921273	12.1737653	I	I	C1, excess	1	I	Υ?	I	163	I	0.029	I	I	YSO/protoBD		_
LB12a	82.8622399	12.1723873	2200	0.3283	C1, excess	8000	7.911	Y	I	2234	I	0.392	1	П	WTT	D.	S
LB12d	82.858020	12.166592	I	I	C1, excess	I	I	Y?	177	136	0.051	0.084	I	I	YSO/protoBD	. Ba	4
LB18a	82.893931	12.1086094	1500	0.3083	C1, excess	3000	0.5961	Y	I	1753	I	0.249	I	П	WTT	arra	4
$LB22b^7$	82.8780746	12.0702267	I	I	C1, YSO	I	I	λi_{\downarrow}	255	82	0.016	0.064	I	I	YSO/protoBD	ıdo	∞
$LB22j^8$	82.8845747	12.0683098	1500	0.0004	C1, YSO	I	I	Y	243	47	0.008	0.060	I	0 <u>↑</u> I	YSO/protoBD	et a	9
LB30g	82.8103715	12.0592594	700	0.0096	C1, excess	I	I	Y	354	239	0.059	0.103	I	Ι	YSO/protoBD	- al.:	_
LB31c	82.8158798	12.0589838	I	I	C1, excess	1	I	1	264	190	0.048	0.074	I	Ι	YSO/protoBD	Ea	9
LB32a	83.0513535	12.1654158	4300	0.0820	C1, YSO	4100	0.0848	Υ?	I	414	I	0.657	I	I	YSO	rly	11
LB33a	82.5546799	12.1460333	3900	1.3239	C1, YSO	4500	2.7174	Y	I	1920	I	2.079	I	П	CTT	Ph:	0
LB08a	82.8479608	12.1911092	1700	0.0010	A2, YSO	1	I	Υ?	I	20	I	12.01	1.223	0	YSO	ase	_
$LB23a^6$	82.8733007	12.0754017	3300	0.0008	A2, excess	1	I	Υ?	312	62	0.008	0.160	0.189	0 <u>↑</u>	YSO/protoBD	s in	
LB23b	82.8740083	12.0797718	1500	0.0031	A2, excess	I	I	Y?	<i>L</i> 69	I	0.006	I	I	П	CTT/BD	the	0
LB23c	82.8761053	12.0778312	1500	0.0004	A2, excess	1900	7.0E-4	Y	290	135	0.008	0.024	I	Ι	YSO/protoBD	e st	
LB25c	82.8416812	12.0856044	2000	0.0134	A2, YSO	22000	7.7318	Υ?	69	99	1.709	2.325	0.557	0	YSO	<a>℃	0
LB29a	82.7869358	12.0624632	2000	0.0007	$A2^*, YSO$	I	I	Y?	I	*(0/)	I	$(0.271)^*$	0.337	1/0	YSO/protoBD*	r a	7
LB29b	82.7845362	12.0612638	2100	0.0030	$A2^*, YSO$	I	I	Y?	$(533)^*$	(85)*	$(0.016)^*$	$(0.266)^*$	I	I	YSO/protoBD*	nd	3
LB29f	82.7910175	12.0668983	5100	0.0048	$A2^*, YSO$	1	I	Y?	$(926)^*$	$(85)^{*}$	$(0.010)^*$	$(0.257)^*$	I	$I {\leftarrow} I$	YSO/protoBD*	- sub	7
1 Grouping	Grouping based on the detection at 70 and 24 μ m and presence of counterparts, as discussed in subsection 2.7: A1	detection at 7	0 and 2	4 μ m and	presence of c	ounterpar	ts, as dis	cussed in	subsection	n 2.7: A		= Detection at 70 and 24 μ m; A2 =	and 24 μm	1; $A2 = c$	detection at 70	stel	
and upper I	and upper limit at $24 \mu \text{m}$; B1 = upper limit at 70 μm and detection at $24 \mu \text{m}$; C1 = no data at 70 μm and detection at $24 \mu \text{m}$. Objects without detected emission at $24 \mu \text{m}$ and $24 \mu \text{m}$ and $24 \mu \text{m}$.	B1 = upper li	mit at 70) µm and 0	letection at 24	μm; Č1	= no data	at 70 µm	and dete	tion at 2	4 μ m. Obje	ects withou	t detected	emision a	t 24 and/or 70	lar :	
μ m are not	μ m are not listed here (B2 and C2). Tentative classification:	and C2). Tent	ative cla	sification												for	
YSO = YOU	YSO = Young Stelalr Object, with a optical and/or nearIR sources within	ject, with a op	otical an	d/or nearI	R sources with		sec of AP	EX/LABC	CA cen	ral coord	linate. Our	tentative i	nterpretati	on is that	5 arcsec of APEX/LABOCA central coordinate. Our tentative interpretation is that most of them	mat	
are proto-si	are proto-stars or proto-BDs. Excess = Optical and/or nearIR sources with	Ds. Excess =	Optical	and/or ne	arIR sources v	vith exce	sses withi	n the API	EX/LAB(CA bear	m but farth	er than 5 a	rcsec. The	submm	excesses within the APEX/LABOCA beam but farther than 5 arcsec. The submm source cannot	ion	
be asssigne	be assigned unambiguously to any counterpart so its nature remains unknown. Starless = Possible starless core, since there is neither counterparts closer than 5 arcsec nor a	sly to any cou	nterpart	so its natı	ıre remains un	known. S	tarless =	Possible s	tarless co	ore, since	there is n	either coun	terparts clo	oser than	5 arcsec nor a	and	
optical/IR s	optical/IR source farther away with excess.	way with exce	SS.													d e	
² Including	\tilde{z} Including the flux at 870 μ m from APEX/LaBoca and, if present, MIPS M2	μm from APE	X/LaBc	ca and, if	present, MIPS	M2.										vol	
⁵ Internal lt	Internal luminosity, based on MIPS flux at 70 μ m, after Dunham et al. (2008)	d on MIPS flu	x at 70 μ	ım, after L	unham et al. (2008).										utic	
⁴ SED class	SED classification based on the T_{bol} vs. L_{bol} diagram.	I on the T_{bol} vs	. L_{bol} dia	agram.												on	

There is a submm source nearby, namely SB08, detected with APEX/SABOCA at 350 µm (Huélamo et al. 2017)

⁶ There is a submm source nearby, namely SB05, detected with APEX/SABOCA at 350 μ m (Huélamo et al. 2017). ⁷ There is a submm source nearby, namely SB04, detected with APEX/SABOCA at 350 μ m (Huélamo et al. 2017).

⁸ There is a submm source nearby, namely SB03, detected with APEX/SABOCA at 350 μm (Huélamo et al. 2017) Membership status updated from - (Tab. 7) to Y? based on all the available data and our analysis.

Possible detection at MIPS 24 mum, but it real, it might be affected by the inhomogeneous extended emission by the nebulosity.

Appendix A: Classification of the LABOCA submm sources and the counterparts

Appendix A.1: Group A: LABOCA sources detected at 70 μm

Maps obtained with Spitzer/MIPS M2 might cover only half of the surveyed area due to the loss of one detector. This is our case and we do not have measured fluxes at 70 μ m for 20 APEX/LABOCA sources. Of the other 14, only six have been detected at this wavelength and they are discussed in this section. The size of the MIPS M2 beam is about 18.6 arcsec (Frayer et al. 2009), about half of the value of APEX/LABOCA, whereas the MIPS M1 beam is much small, 5.8 arcsec. Thus, a visual inspection has been carried out in order to confirm our identifications (Fig. A.1 and Fig. A.3). We note that APEX/LABOCA has a nominal pointing error below ~2 arcsec. As stated before, the actual rms of the pointing is about 1 arcsec. Although these optical/IR sources are the most probable counterparts to the submm detections, there are additional young sources within the LABOCA beam that might contribute to (or less probably be responsible of) the measured flux. Thus, we discuss here all sources within the LABOCA beam which have been detected and present mid-IR emission.

Appendix A.1.1: Group A1: LABOCA sources detected at 24 μm

B30-LB14.- B30-LB14a is a Class II object (based on the IRAC data displayed Fig. 3, and in the SED, shown in Fig. A.2), as classified based on IRAC photometry, located within the central 5 arcsec of the LABOCA beam. It is one of the brightest objects in our sample, fully within the stellar domain. The SED has been represented in Fig. A.2. For comparison, we have overplotted in the SED panel the expected emission of a 3 Myr object with 0.072 M_{\odot} without interstellar absorption and with a value of $A_V = 10$ magnitudes (black solid lines). We note, however, that the interstellar extinction as estimated with the A_V map from 2MASS data is 2.471 mag (subsect. 2.5.6). The SED allows to derived bolometric temperature and luminosity of 1284 K and 0.998 L_{\odot} . The internal luminosity, as derived from the MIPS M2 flux, is 0.276 L_{\odot} . This source has been detected with ALMA, see details in Huélamo et al. (2017) and it can be classified as a CTT. The envelope mass can be estimated as 0.051 M_{\odot} , based on the flux at 870 μ m.

South of the central counterpart is located B30-LB14b (Fig. A.1), also detected at 24 μm (both objects have been detected with WISE W3 and W4 filters at 12 and 22 μm). The bolometric temperature and luminosity of #b, taken into account the fluxes up to 24 μm (i.e., including MIPS M1), are 1093 K and 0.046 L_{\odot} (i.e., within the substellar domain, in full agreement with the SED analysis with VOSA). Thus, the evolutionary status would correspond to a Class II brown dwarf. However, due to the uncertainty in the assignment of the 70 and 870 fluxes, we have repeated the calculation assuming that these fluxes correspond to source #b. Thus, we have derived T_{bol}^{70+870} =246 K and L_{bol}^{70+870} =0.253 L_{\odot} . Figure 6 displays L_{bol} versus T_{bol} . The arrow links both sets of values for B30-LB14b and suggests this counterpart might be a Class I object at the border between stars and brown dwarfs (a very low mass YSO or massive substellar analog).

Other interesting objects within the B30-LB14 beam are #d and #h. Both are very faint and have been detected only at J, H, I1 and I2 and with increasing fluxes. The data for #f and #i are even more scarce. All four are worth further follow-up, since they might be in the substellar domain.

B30-LB19.- B30-LB19 can be identified with the source IRAS05286+1203 (RA=82.8671, DEC=+12.0899). This object was included in the work by Connelley et al. (2008), which focused on Class I stellar sources. However, due to the lack of spatial resolution and the large number of objects, we have not included the IRAS data (indicated in Fig. A.2) in any calculation. In any case, the APEX/LABOCA source is also extended with a size of 24 arcsec. The central source, B30-LB19a, is within the 5 arcsec peak and is a probable member. It can also be classified as a very low-mass, Class I member based on the IRAC data and the near-IR photometry (see also Fig. 6). It does not have an optical counterpart and it is at the border line between brown dwarfs and stars. We estimate the mass of the envelope as 0.116 or 0.182 M_{\odot} , depending whether we take the peak intensity or all the submm emission - the total flux density, respectively. The bolometric luminosity is 1.218 L_{\odot} with T_{bol} =238 K, whereas the internal luminosity can be estimated as 0.402 L_{\odot} from the flux at 70 μ m. This source has been detected with ALMA and by APEX/SABOCA, see details in Huélamo et al. (2017). It can be classified as a YSO. B30-LB19b is also within 5 arcsec of the nominal center of the LABOCA emission. Its photometric data indicate it is a very low-mass stellar object with IR excess.

The MIPS M2 image also contains another source which nicely overlaps in near and mid-IR with B30-LB19d. The SED of this object is consistent with a Class I object with T_{bol} =281 K and L_{bol} =0.172 L_{\odot} , in agreement with the IRAC data. Adding the 870 μ m flux (i.e., estimating a upper limit for the luminosity) would modify these values by about a 10%. We note however that the near-IR images reveal/suggest a high-inclined system with a bipolar nebula (Huélamo

et al. 2017). The L_{int} , as derived by the 70 μ m flux, is 0.094 L_{\odot} . Thus, it seems we are dealing with a bona fide VeLLO in what seems to be a wide multiple system

Other interesting objects, based on their membership and SED, are #e and #f. Both have been classified as Class I and I/II based on the IRAC data and seem to be substellar. This fact reinforces the idea that we are dealing here with a probable young, multiple system with very low individual masses.

Appendix A.1.2: Group A2: LABOCA sources undetected at 24 μm

B30-LB08.- This source is extended, with an estimated size of 27 arcsec, with elongated contours (Fig. A.3). It has been detected by ALMA (Huélamo et al. 2017). The SED corresponding to #a, as displayed in Fig. A.4, is quite remarkable. A possible member of the association, this object is barely within the central 5 arcsec and seems to be, in principle, substellar, has no excess in IRAC or MIPS/M1 (undetected) and has a very strong excess in the far-IR, as measured with Akari/FIS and MIPS/M2. However, there is an offset with the near-IR source (the M2 center is closer to the #g counterpart), although in part it might be due to the beam size and the positional uncertainty. The alternative is that this contribution comes from another source. The envelope mass is 0.106 M_{\odot} or $0.066~M_{\odot}$ (total submm flux or the peak intensity, respectively). Based on these data, it would be a substellar transitional object between embedded and Classical T-Tauri stages (a YSO). However, the integrated bolometric luminosity for #a, as derived from the SED and taking into account the far-IR fluxes, is 12.007 L_{\odot} , and T_{bol} reaches 50 K, although these values should be used with caution, based on the above discussion. The internal luminosity, following the prescription by Dunham et al. (2008) and using the emission at 70 μ m, is much smaller, L_{int} =1.223 L_{\odot} , but still much higher than typical values for VeLLOs. Other counterparts have been classified as non-members and have not been plotted on the figure.

B30-LB23.- The dust mass from the submm emission can be estimated as 0.046 M_{\odot} whereas the internal luminosity is 0.189 L_{\odot} . There is no optical or near-IR counterpart within 5 arcsec of the nominal center of the APEX/LABOCA beam. The closest is B30-LB23a and neither it or any other possible counterpart have a detected emission at $24\,\mu\mathrm{m}$ with MIPS. However, another two sources, namely #b and #c, have been detected with WISE W4. In any event, the M2 detection is located between #a and #c and we have computed their bolometric luminosity and temperature with and without including the fluxes at 72 and 870 $\mu\mathrm{m}$, yielding T_{bol} =312 K and L_{bol} =0.008 L_{\odot} , or $\mathrm{T}_{bol}^{M2+870}$ =62 K and $\mathrm{L}_{bol}^{M2+870}$ =0.160 L_{\odot} for #a; T_{bol} =290 K and L_{bol} =0.008 L_{\odot} , or $\mathrm{T}_{bol}^{M2+870}$ =62 K and $\mathrm{L}_{bol}^{M2+870}$ =0.161 L_{\odot} for #c. With these properties, they would be YSO of possible substellar nature (proto-BDs).

In addition, counterpart #b is characterized by 697 K and $0.006 L_{\odot}$, assuming that the W4 measurement is real. These values are represented in Fig. 6. As in the other counterparts, we may be dealing with a proto-BD, in any case a YSO.

Other interesting counterparts, red and faint but not detected at mid-IR, are #g and #h. We note that the MIPS M1 image taken in 2005 has an artifact centered at counterpart #f, as can be easily detected by comparison with the image obtained at the beginning of the mission one year earlier.

B30-LB25.- B30-LB25 is extended (34 arcsec) with a total mass of the envelope of 0.0126 M_{\odot} (0.076 M_{\odot} for the peak emission). It is close to B30-LB20 and B30-LB26 (Fig.1). To avoid ambiguity, the common sources have been assigned to B30-LB25. Another nearby submm source is B30-LB24. The maximum emission in Spitzer/MIPS at 24 μ m, but is diffuse, and happens to be in between both APEX/LABOCA sources.

We have assigned the M2 flux to the component B30-LB25c, which is located close to a source detected with the Akari satellite with FIS (Fig. A.3). The integrated fluxes for #c, including the 70 μm value, produce $T_{bol}=69~K$ and $L_{bol}=1.709~L_{\odot}$. Adding the flux at 870 μm modifies these values resulting into $T_{bol}^{70+870}=56~K$ and $L_{bol}^{70+870}=2.325~L_{\odot}$. The internal luminosity is 0.557 L_{\odot} . In any event, B30-LB25c would be a YSO o Class 0 proto-star (Class I/II from the IRAC CCD, Fig. 6).

At the center of the B30-LB25 submm emission is #a, likely substellar. Moreover, the counterpart #e is within the central 5 arcsec, fainter than #a and seems to be also a Class I object. Thus, it is quite possible we have identified a visual very young brown dwarf binary with an angular separation of 5.5 arcsec which might be (or not) bounded to a more massive component. Although it might be a projection effect, in principle the likelihood is very small and more probable they are coming from the same clump.

In addition, #b resembles a massive BD with an excess at 8 μ m. The counterpart #f is interesting, but there is not enough data to characterize it properly, except that the IRAC data indicates it is a class I/II object.

B30-LB29.- Counterpart #a is a possible member and has an extended emission with MIPS at 24 μ m. It also has been detected at 70 μ m. It is within the central 5 arcsec of the submm peak. We note, however, that we might be dealing

with a multiple system or at least with several unevolved BDs which have been born inside the same clump. Its bolometric temperature is 70 K, at the border between Class 0 and Class I (Chen et al. 1995), and the integrated luminosity reaches 0.271 L_{\odot} , whereas the internal luminosity, as derived from Dunham et al. (2008), is L_{int} =0.337 L_{\odot} . This value is larger than L_{bol} derived from the integration along the SED. This fact might be due to the way Lint has been estimated. Firstable, Lint is affected by a factor two uncertainty (as derived by the spread in their Figure 4). On the other hand, our fluxes in B30 are below the lower limit in the case of the Taurus members used by Dunham et al. (2008) and this extrapolation might have a consequence on the derived Lint. In any case, as in previous candidates, the mass from the envelope, 0.064 M_{\odot} , is inside the substellar domain. Our tentative classification corresponds to a YSO, perhaps in the substellar domain (a massive proto-BD). On the other hand, B30-LB29 #b and #f have near-IR excesses and can be classified as YSO. Their bolometric temperature and luminosity are 533 K and 0.016 L_{\odot} and 926 K and 0.010 $L_{\odot},$ respectively. Counterpart #g, faint and detected only at J, I1, and I2, present increasing fluxes at longer wavelengths. Another interesting object is #i, substellar if member. Again, we may be dealing with a multiple system or at least with several unevolved BD, perhaps physically associated.

Appendix A.2: Group B: LABOCA sources undetected at 70 µm

Appendix A.2.1: Group B1: LABOCA sources with detection at 24 $\mu \mathrm{m}$

B30-LB24.- The MIPS M1 image (or the contours in the *J* image, Fig. A.5) indicates that there is an extended emission at 24 μ m. Two sources are within it, B30-LB24 #c and #d. None of them is within the central 5 arcsec. The first one is characterized by $L_{bol} \leq 0.555 \ L_{\odot}$ and $T_{bol} = 71 \ K$, whereas the other has $L_{bol} = 0.099 \ L_{\odot}$ and $T_{bol} = 254 \ K$ ($\leq 0.531 \ L_{\odot}$ and 88 K if the upper limit at 70 μ m is included). Both look like Class I stellar members (YSO). The mass of the envelope is $0.044 \ M_{\odot}$ with $L_{int} \leq 0.604 \ L_{bol}$. Other relevant possible members within the LABOCA beam are #a, #e and #g, especially this last one, whose SED corresponds to a class I or II object, possibly of substellar nature.

Appendix A.2.2: Group B2: LABOCA sources undetected at 24 $\mu \mathrm{m}$

There are seven LABOCA sources without emission at 24 μ m and detection limits at 70 μ m, namely B30-LB01, B30-LB02, B30-LB09, B30-LB13, B30-LB15, B30-LB20 and B30-LB28. B30-LB01, B30-LB13 and B30-LB15 do not display any special behavior (apart of the substellar candidate B30-LB13b) and they will not be discussed in this subsection. However, in all these three cases the optical or near-IR counterpart are farther than 5 arcsec from the center of the LABOCA emission and this could indicate they are, in fact, starless cores (subsection 3.5).

B30-LB02.- The counterpart #a only has been detected with IRAC I1 and I2, being the flux at 4.5 μ m stronger than at 3.6 μ m, although close to the detection limits. It is outside the central 5 arcsec. The mass of the submm envelope can be estimated as 0.099 M_{\odot} and the internal luminosity as $L_{int} < 0.230 L_{bol}$. Thus, this source is an interesting candidate since, if member, it would be substellar. Counterpart #d has only been detected with IRAC and its colors correspond to a Class I object (Fig. 3), but the SED suggests it is a Class II BD, if membership is confirmed

B30-LB09.- There are several probable and possible members within the B30-LB09 beam (Fig. A.6). All three seem to be substellar (Fig. A.7) and, in fact, #a is located within the submm peak and has not been detected with MIPS either at 24 μ m or at 70 μ m. The upper limit at 70 μ m an internal luminosity of $L_{int} \leq 0.422 \, L_{bol}$. Therefore, we have identified it as the origin of the LABOCA emission and it is another excellent brown dwarf candidate with a significant submm emission and an envelope mass of 0.043 M_{\odot} (subsection 3.1). We note, however, that the near-IR slope in the SED is not rising. Apart from the central source, there are two probable members within the B30-LB09 beam, namely #c and #e (Fig. A.6). Both seem to be substellar.

B30-LB20.- This LABOCA source has two interesting counterparts, identified as #a and #d. Both are far from the submm peak (Fig. A.6). Moreover, they have been detected with WISE W3 and W4, but only #d has a possible, extended flux with MIPS M1. Most likely, both are class II stars. The total mass of the envelope is 0.048 M_{\odot} and the internal luminosity is $L_{int} \leq 0.592~L_{\odot}$.

In addition, there are another two interesting objects, namely #b and #g, which could be substellar. They only have three data-points in the SED, but the shape suggests they might be Class II or even Class I. We note that B30-LB20c is DM142, but it does no show any IR excess. Moreover, Huélamo et al. (2017)

have detected a 350 μ m source with APEX/SABOCA within the LABOCA beam, but it does not have any optical or IR counterpart.

B30-LB28.- The envelope mass for this submm source is 0.071 M_{\odot} . Although the WISE fluxes measured for components #b and #c are uncertain, both have dubious emission at 24 μ m and their SED indicates they are Class I or even Class 0 (the shortest wavelength they display correspond to WISE W1). Thus, they are potential proto-BD candidates but additional data are required. In any case, there is no optical or IR source within the central 5 arcsec and the LABOCA source is elongated in the north-east direction, toward the very intense submm source B30-LB27.

Counterpart #d has been classified as I/II from the IRAC CCD (Fig. 3) and the complete SED agrees with this classification. If member, it would be substellar. This is the case of #a, but contrary to #d, there is no IR excesses. We note, however, that there is submm emission as seen by APEX/SABOCA at 350 μm (Huélamo et al. 2017), However, because the shape of the SED (Fig.A.7), we believe that they are unrelated although we cannot discard completely that B30-LB28a has a submm excess.

Appendix A.3: Group C: LABOCA sources with no data at 70 um

Appendix A.3.1: Group C1: LABOCA sources detected at 24 μm

B30-LB11.- The counterpart #a, detected with MIPS M1, is quite distant from the peak of the submm emission (Fig. A.8). The integrated properties are T_{bol} =145 K, L_{bol} =0.028 L_{bol} and an envelope mass of 0.046 M_{\odot} . Thus, is seems it could be a Class I object in the substellar domain (a proto-BD candidate).

Moreover, counterpart #c displays an interesting SED with a significant flux at 8 μ m. If member, it would also be substellar. Other interesting sources are #b and #e, since there are also red and faint.

B30-LB12.- From the flux at 870 μ m we derive an envelope mass of 0.087 M_{\odot} . Counterparts #a and #d have been detected at 24 μ m. The first one is the probable origin of the submm emission, since it is almost within the central 5 arcsec, and has L_{bol} =0.418 L_{\odot} and T_{bol} =2108 K. The IRAC data indicate it is a class III star and the SED shows that the excess is only at 24 μ m (i.e., a WTT).

More interesting is #d, with L_{bol} =0.058 L_{\odot} and T_{bol} =174 K. If the 870 μ m flux is considered, the values change to L_{bol}^{870} =0.094 L_{\odot} and T_{bol}^{870} =138 K, although it is at the edge of the submm beam. In any case, its properties make it a substellar Class I object (proto-BD candidate).

Other interesting possible or probable members are #c, #g and #j, specially the first one, very faint and classified as Class I based on the IRAC colors. In other words, another proto-BD candidate.

B30-LB18.- Counterpart #a is not within the submm peak. It is a class III star (possibly a WTT) with L_{bol} =0.249 L_{bol} , T_{bol} =1748 K and an excess only at 24 μ m, being the mass for the dust envelope, as estimated with the flux at 870 μ m, 0.059 M_{\odot} .

The counterparts #b and #c might be of substellar nature. The first one, close to #a, presents increasing fluxes up to I2, suggesting it might be a class I BD associated to #a (i.e., a proto-BD candidate y physical association to a more evolved low-mass star).

B30-LB22.- Counterpart #a is located very close to the nominal center of the submm, it is a probable member and has a peculiar SED (although with only four points, Fig. A.9), indicating it is a Class I source of the substellar nature, with an envelope mass of $0.088~M_{\odot}$. However, although #a is not detected at 24 μ m, there is a SABOCA source at 350 μ m (Huélamo et al. 2017). In addition, there is a source at this wavelength west of it, halfway toward component #b, which seems to the origin of it.

In the case of the counterpart B30-LB22b, Without taking into account the 870 μm flux, we derive $L_{bol}{=}0.016~L_{\odot}$ and $T_{bol}{=}255$ K. When including the flux at 870 μm the estimates are $L_{bol}^{870}{=}0.064~L_{\odot}$ and $T_{bol}^{870}{=}82$ K. In either case, a Class I YSO of possible substellar nature. Counterpart #j is also detected at 24 μm and has 243 K and 0.008 L_{\odot} , possibly a Class I BD (proto-BD candidate).

The LABOCA source includes another possible embedded object, namely #h. Finally, there are other two probable members: #c and #g. In addition, there is some overlap with B30-LB23 (Fig. 1), but there are not common optical or IR sources. B30-LB22f is also a submm source at 350 μ m (Huélamo et al. 2017), but it does not seem to belong to the association and might be extra-galactic.

B30-LB30.- The submm emission is extended and the derived mass for the envelop is $0.123~M_{\odot}~(0.101~M_{\odot}$ at peak intensity). There is no counterpart within the submm peak, but nearby there are two objects detected either with MIPS M1 (#g) or W4 (#a). We have derived $0.059~L_{\odot}$ and 354 K for B30-LB30g without taking into account the $870~\mu$ m flux. With it, the bolometric luminosity and temperature for each of them would be L_{bol}^{870} =0.103 L_{\odot} and T_{bol}^{870} =239 K. In any case, it seems we are dealing with very low-mass Class I object (YSO), perhaps of the substellar nature. Counterpart #b lacks excess and might be substellar. Finally, #c has been classified, based on the IR data, as class I/II BD (Fig. 3).

B30-LB31.- This LABOCA source has also been detected by ALMA (Huélamo et al. 2017). The mass of the envelope is 0.082 M_{\odot} . Counterpart #a is almost within the 5 arcsec beam of the submm source and presents a possible extended emission at 24 μ m.

In addition, LB30-LB31c has been detected at 24 μ m and its properties are L $_{bol}$ =0.048 L_{\odot} and T $_{bol}$ =264 K. Adding up the 870 μ m would change these values to L $_{bol}^{870}$ =0.074 L_{\odot} and T $_{bol}^{870}$ =190 K. Then, it is possible Class I proto-BD candidate. Other relevant objects, because their faintest and red SEDs, are #h, #e and, especially because of the increased fluxes toward longer wavelength, #d.

B30-LB32.- LB32a can be identified with the source IRAS 05293+1207 (RA=83.0450, DEC=+12.1629). It was only detected at 60 μ m and the flux, [60]=1.15e+00±0.1725 Jy, agrees very well with the current SED (Fig. A.9) and the fluxes detected with Akari/FIS. It is outside the M2 FOV but it is detected with MIPS/M1. The integrated bolometric luminosity is 0.657 L_{\odot} with T_{bol} =414 K, and the mass of the envelope is 0.123 M_{\odot} . In any event, we are dealing with a Class I stellar member of the association (a YSO), although the small dip observed at 4.5 μ m might indicate it has already started to lose part of the envelope.

B30-LB33 and **LB34.-** This double peak submm source is located at the Western border of our LABOCA map and outside the clustering of submm sources (or the dust structure seen with IRAC). The individual values for the masses of each envelope are $0.087\ M_{\odot}$ and $0.064\ M_{\odot}$, respectively. There is only one optical and near-IR counterpart located closer to B30-LB33 (counterpart #a, Fig. A.8), both identified previously by Dolan & Mathieu (1999, 2002) and by Duerr et al. (1982). It is GY Ori, identified by those works as DM115 and DIL19, respectively. There is no MIPS/M2 data but it has been has been detected at 24 μ m. Thus, B30-LB33a has T_{bol} =1920 K and L_{bol} =2.079 L_{\odot} . We have classified B30-LB33a as a Class II stellar member.

Appendix A.3.2: Group C2: LABOCA sources undetected at 24 $\mu \mathrm{m}$

B30-LB03 and **LB04.-** The sources B30-LB03 and B30-LB04 are very close to each other, as shown in Fig. A.10. While B30-LB04 does not show any counterpart within 5 arcsec, B30-LB03 shows one source, a YSO.

The SED of central source of B30-LB03, #a for short, together with the previous analysis based on CC and CM diagrams, indicates its is a possible member with substellar nature, but without IR excesses up to 3.6 μ m. Some excess might be at 4.5 μ m, although it is unclear. The center of the LABOCA source is outside the MIPS/M2 images (due to the malfunctioning of one of the detectors), but the counterpart #a is not detectable at 24 μ m. Thus, it is not completely clear whether this object is the origin of the submm emission. In any case, the mass of the envelope can be estimated as 0.057 M_{\odot} (subsection 3.1), well below the stellar/substellar limit.

Source #b, located close to the B30-LB04 peak, is a probable substellar member without any detectable excess. The mass of the envelope is $0.059~M_{\odot}$.

In addition, we have classified as cluster candidates #d and #c –possible, and #e, #i, and #f –probable members. This last one is a very red object with a step slope which can be classified as a Class I source based on the IRAC CCD. Therefore, we are dealing with a very low luminosity object (in the optical to mid-IR range, lower than the characteristic luminosity of Class II or III brown dwarfs) and a quite extended emission in the submm, which might not be directly associated to it, although the visual inspection indicates that B30-LB03f is in the middle of a filament like asymmetric structure about 60×30 arcsec.

B30-LB05.-

This is an extended submm source with an estimated size, after deconvolving with a Gaussian to take into account the core, of 36 arcsec. The mass of the envelope can be estimated as $0.081 M_{\odot}$ (full beam) or $0.051 M_{\odot}$ (peak).

B30-LB05a is located within 5 arcsec of the submm peak intensity and it is not detected at $24~\mu m$, as measured with Spitzer/MIPS, but it is outside the M2 FOV. This source seems to be the origin of the submm excess. We note, however, that #a is a Class III star based on its IRAC data.

In addition, B30-LB05c, at $\sim\!\!25$ arcsec from the main source (Fig. A.10), seems to be a bona-fide, substellar member. We note that both optical/IR counterparts (#a and #c) are within the APEX/LABOCA beam.

B30-LB07.- Counterpart #a, located close to the center, might be the origin of the submm emission (Fig. A.10). The SED suggests it is a substellar object, if it is indeed a member of B30 (its membership status is Y?, although it is based on only three data-points). The total mass of the submm envelope (subsection 3.1) is $0.052~M_{\odot}$, which provides a stronger hint regarding its proto-BD status. However, there is no information regarding emission at $70~\mu m$ and it lacks emission at $24~\mu m$, which casts some doubts about the actual connection between the near-IR and the submm sources.

B30-LB07e is also an interesting object, since it is a probable member whose luminosity indicates it is substellar. Other interesting sources are #c and #i, which have a relatively flat spectrum and have been classified as possible members. In addition, B30-LB07f has been detected in only two bands, so no membership status has been assigned, but its SED slope is positive.

B30-LB10.- As can be seen in Fig. 1, B30-LB11 is located southeast of B30-LB10 and overlaps with it. All sources in the common area have been assigned to B30-LB10. It has been detected by ALMA (Huélamo et al. 2017). The source #a is just at the center, with a weak mid-IR excess as derived with IRAC. There is no M2 flux (outside the FOV) and it is not detected with M1 at 24 μ m. It is a possible member and, if membership is confirmed, it would be substellar. The envelope mass has been estimated as 0.046 M_{\odot} .

This submm source includes eight probable (#c, #e, #g and #m) and possible members (#a, #h, #i and #k, see Fig. A.10). Some of them might be substellar, but they display no special feature in the SED.

B30-LB17.- Although the closest counterpart to the submm peak is #a, #d shows a significant IR excess, including the emission at 12 and 22 μ m (WISE W3 and W4, with extended with MIPS M1 and no data for M2), as can be seen in the SED included in Fig. A.9. Both seem to be below the substellar limit. The envelope mass is about half of the limit between stars and brown dwarfs, with a value of 0.059 M_{\odot} (subsection 3.1). Thus, B30-LB17a is a BD candidate and B30-LB17d might be a proto-BD candidate. Figure A.8 includes another interesting substellar candidate: #b is a probable member without IR excess.

B30-LB21.- Counterpart #a, located at the submm peak and with a dubious extended emission at $24~\mu m$, is possibly a Class I object. This source is also extended and the Gaussian fit gives an angular size of 62 arcsec, the largest among all our APEX/LABOCA sources. We note that this component is located in the ionizing edge produced by the star λ Ori (Fig.1), as projected on the sky, and is also very close to B30-LB22. The mass of the envelope can be estimated as $0.108~M_{\odot}~(0.061~M_{\odot})$ just for the peak, see detail in subsection 3.1) and based on the SED it might be substellar, making it a candidate as an irradiated brown dwarf embryo, although a more detail analysis is required.

LB21f and B30-LB21g are two probable members of substellar nature. However, they do not show IR excesses, The SED of counterpart #c is similar to #f and #g, except that it has been detected with WISE W4 although the measured flux seems dubious, since might be affected by source confusion. Other possible members are #d and #h.

B30-LB27.- No object is within the central 5 arcsec of the LABOCA peak. The brightest counterpart in the optical/near-IR within the B30-LB27 beam is #a, but it seems to be a Class II BD or very low-mass star, if member, detected with WISE W3 and W4 but with no measurement at MIPS M1 (L_{bol} =0.014 L_{\odot} T_{bol} =988 K).

The flux at 870 μ m has been assigned to #b, which has a possible extended emission at 24 μ m. We note that we have also assigned to this source the SABOCA flux at 350 μ m, although it is approximately NW from it (elongated in the same direction, (Huélamo et al. 2017).

There are two other interesting objects: components #c and #f. Both have been detected with WISE W3 and W4 and in the case of #f, there is also a possible detection at 24 μ m. Since the mass of the envelope is 0.279 M_{\odot} (0.150 M_{\odot} at peak intensity) and these three objects have low values of the bolometric temperature and luminosity, regardless the assignment of the submm flux, they look like bona fide BDs candidates.

On the other hand, B30-LB06, B30-LB16, and B30-LB26 have not been detected with MIPS and there are no detectable optical nor near-IR sources within the 5 arcsec central peak. Several facts have to be taken into account. B30-LB16 has an envelope mass of 0.053 M_{\odot} . Counterpart #a might also be substellar. There is a counterpart only detected at 24 μ m (#f), but it seems to be a artifact and we have not considered it for further discussions. Thus, we believe it is a good candidate to be starless core. In the case of B30-LB06, the counterparts #a and #c seem to be substellar but they lack IR excess. The submm source is extended with masses of 0.210 and 0.077 M_{\odot} (whole beam and peak, respectively). Again, it is starless core candidate. A similar situation appears for B30-LB26a, with a envelope mass of 0.058 M_{\odot} . However, this last one might have a small IRAC excess and its submm emission is connected with B30-LB25 (in fact it is elongated into that direction), which has been detected both at 24 and at 70 μ m (see Fig. A.3 for the finding chart and Fig. A.4 for the SED).

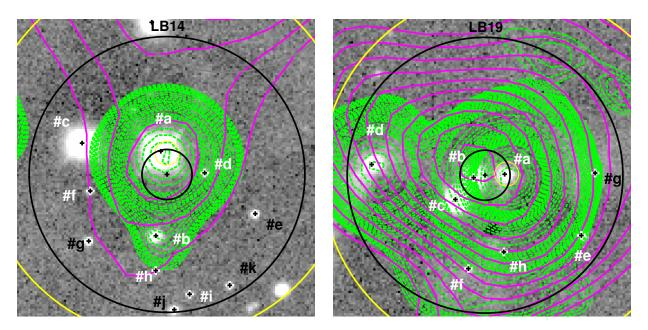


Fig. A.1. Finding charts for the relevant sources detected also both at 70 and 24 μ m with MIPS (A1 group). The black large and small circles correspond to APEX/LABOCA beam size and the search radius, 27.6 and 5 arcsec respectively, whereas the yellow big and small circles represent the Akari/FIS and Akari/IRC beams. White labels denote possible and probable members of B30, whereas black labels are used for non-members or objects with unknown status. The background images correspond to CAHA/Omega2000 in the J band. The green, dashed contours come from the Spitzer/MIPS image at 24 micron after removing the difuse emission by the nebulosity (see subsection 2.4), whereas the magenta levels comes from the APEX/LABOCA and correspond to S/N starting at 2 with increments of 1.

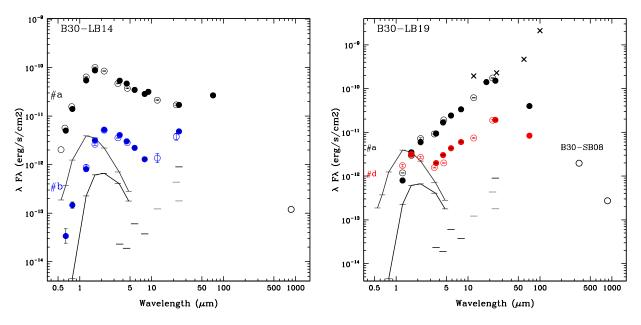


Fig. A.2. Spectral energy distribution for the relevant sources detected also both at 70 and 24 μ m with MIPS (A1 group). Completeness and detection limits have been included for Spitzer data, as gray and black line segments, respectively. For comparison, we have overplotted in the SED panel the expected emission of a 3 Myr object with 0.072 M_{\odot} at the distance of B30 –400pc, without interstellar absorption and with a value of $A_V = 10$ magnitudes (black solid lines).

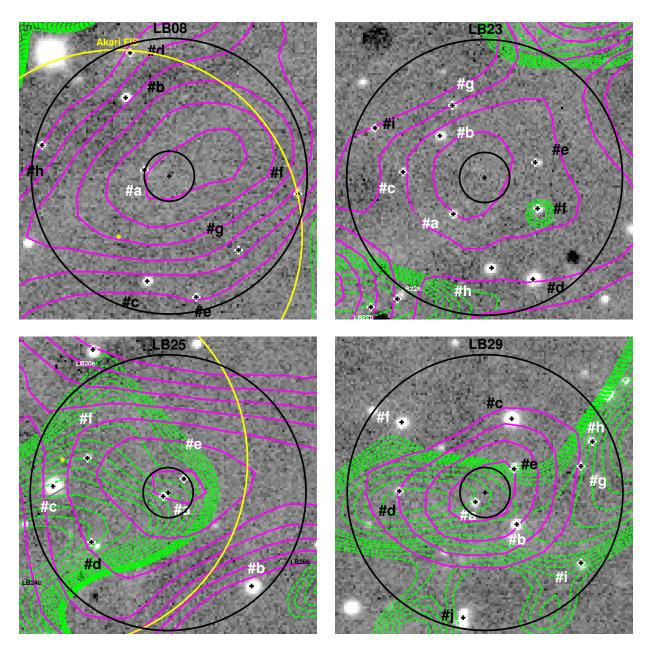


Fig. A.3. Finding charts for the relevant sources detected also at 70 and undetected at 24 μ m (A2 group). Symbols are in Fig. A.1. We note that the feature displayed at 24 μ m for B30-LB23f corresponds to an artifact.

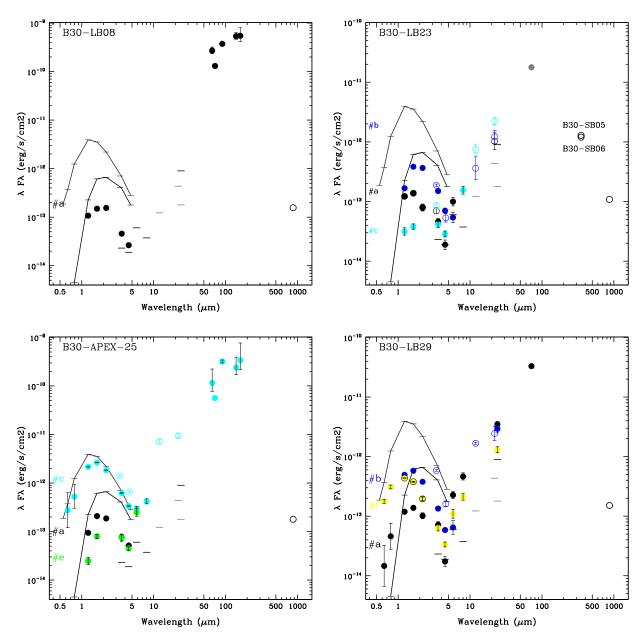


Fig. A.4. Spectral energy distribution for the relevant sources with emission at 70 μ m but undetected at 24 μ m (A2 group). We note that several counterparts for B30-LB29 have a possible extended emission at 24 μ m. Symbols as in Fig. A.2.

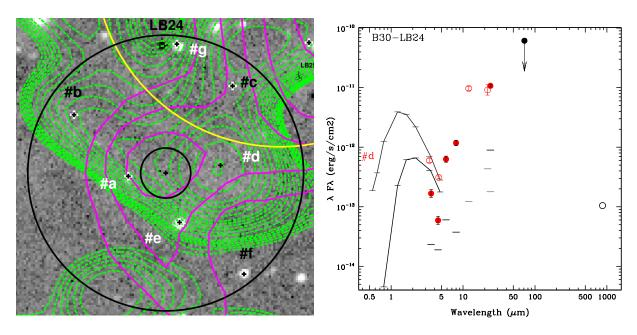


Fig. A.5. Finding chart and spectral energy distribution for B30-LB24, the only member within the B1 group (upper limit at 70 μ m emission at 24 μ m). Symbols are as in Fig. A.1 and Fig. A.2.

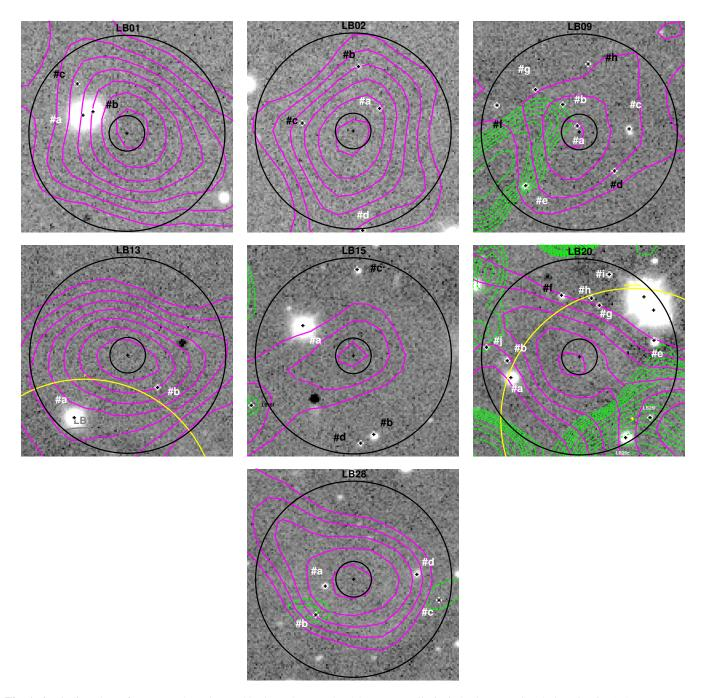


Fig. A.6. Finding charts for group B2, undetected both at 70 μ m and at 24 μ m (upper limits in both cases). Symbols as in Fig. A.1.

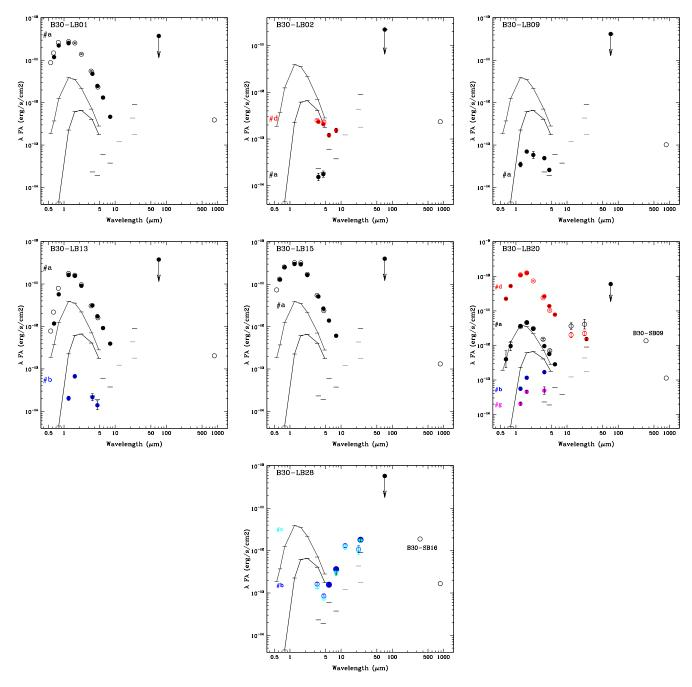


Fig. A.7. Spectral energy distribution for group B2 sources undetected at 70 and 24 μ m (upper limits). We note that B30-LB20 and B30-LB28 have a possible extended emission at 24 μ m. Symbols as in Fig. A.2.




Fig. A.8. Finding charts for group C1 or sources outside the FOV of the MIPS M2 image. All have been detected at 24 μ m with MIPS. Symbols as in Fig. A.1.

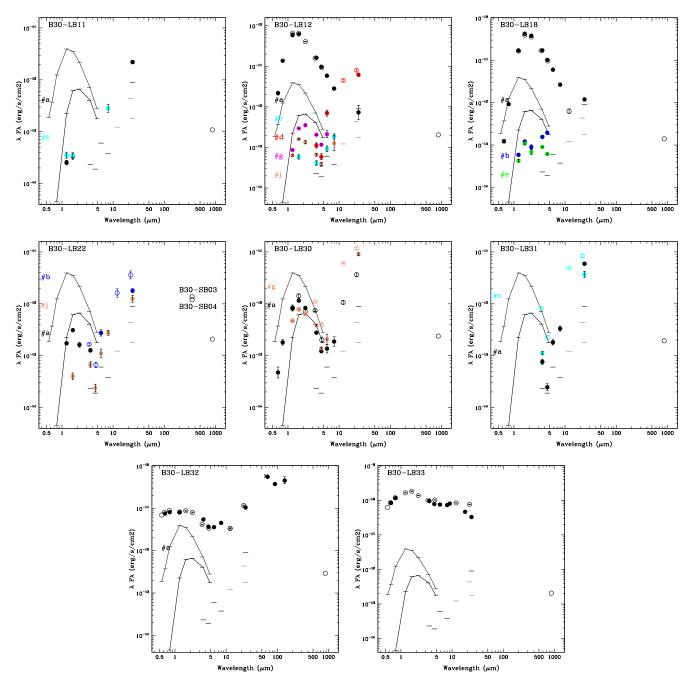


Fig. A.9. Spectral energy distribution for some relevant sources outside the FOV of the MIPS M2 image. All have been detected at 24 μ m with MIPS. Symbols as in Fig. A.2.

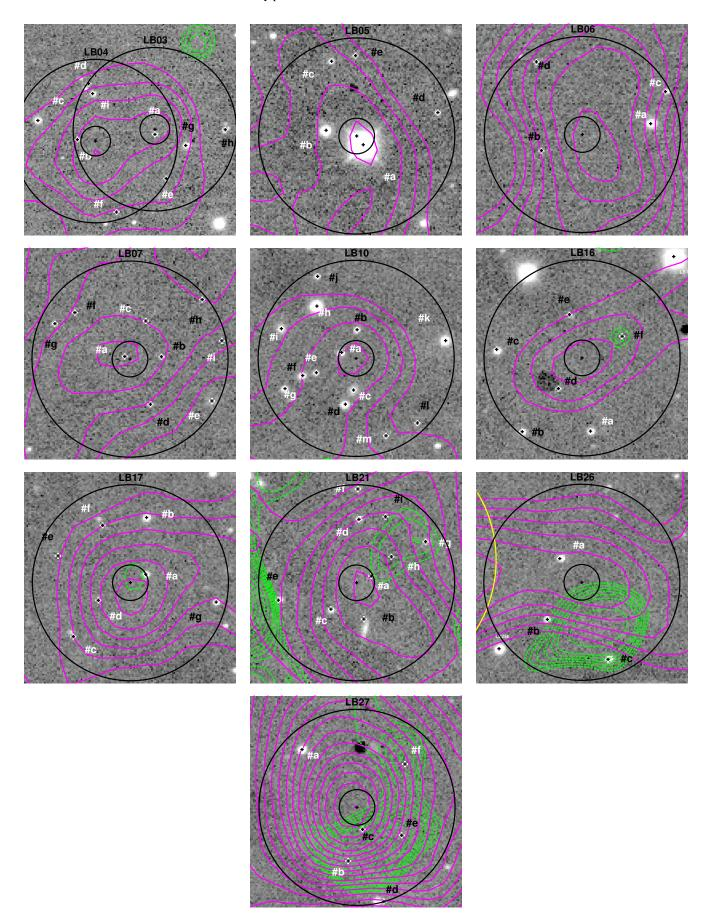


Fig. A.10. Finding charts for group C2 or sources outside the FOV of the MIPS M2 image. None of them have been detected 24 μ m with MIPS. Symbols as in Fig. A.1. We note that the feature displayed at 24 μ m for B30-LB16f corresponds to an artifact.

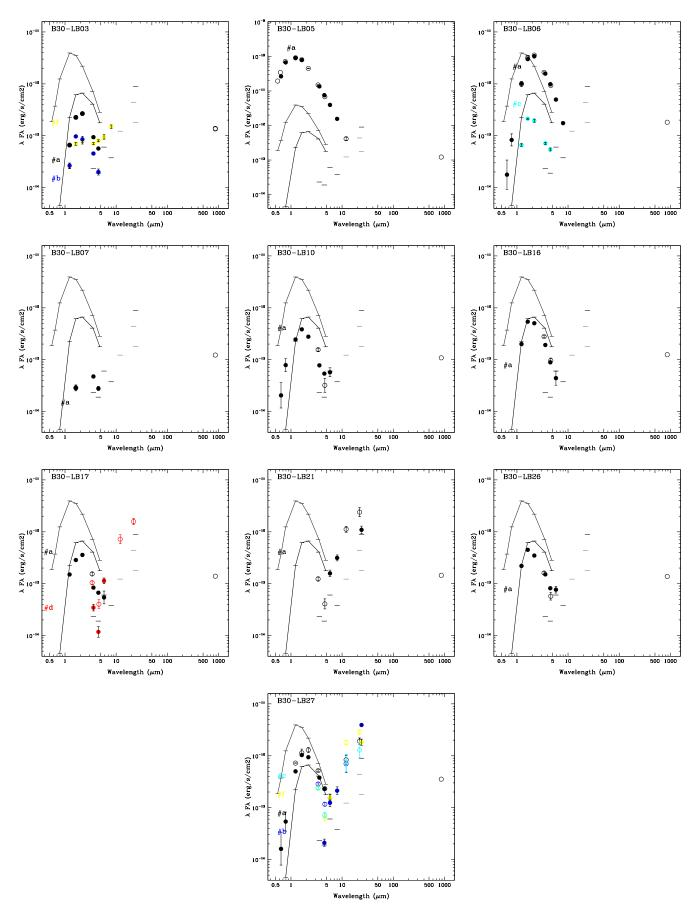


Fig. A.11. Spectral energy distribution for group C2 or sources outside the FOV of the MIPS M2 image. None of them have been detected at 24 μ m with MIPS. However, we note that B30-LB21 and B30-LB27 have a possible extended emission at 24 μ m. Symbols as in Fig. A.2.