## Frustration-induced internal stresses are responsible for quasilocalized modes in structural glasses

Edan Lerner<sup>1</sup> and Eran Bouchbinder<sup>2</sup>

<sup>1</sup>Institute for Theoretical Physics, University of Amsterdam, Science Park 904, 1098 XH Amsterdam, The Netherlands

<sup>2</sup>Chemical and Biological Physics Department, Weizmann Institute of Science, Rehovot 7610001, Israel

It has been recently shown [E. Lerner, G. Düring, and E. Bouchbinder, Phys. Rev. Lett. 117, 035501 (2016)] that the non-phononic vibrational modes of structural glasses at low-frequencies  $\omega$  are quasi-localized and follow a universal density of states  $D(\omega) \sim \omega^4$ . Here we show that the gapless nature of the observed density of states depends on the existence of internal stresses which generically emerge in glasses due to frustration, thus elucidating a basic element underlying this universal behavior. Similarly to jammed particulate packings, low frequency modes in structural glasses emerge from a balance between a local elasticity term and an internal stress term in the dynamical matrix, where the difference between them is orders of magnitude smaller than their typical magnitude. By artificially reducing the magnitude of internal stresses in a computer glass former in three dimensions, we show that a gap is formed in the density of states below which no vibrational modes exist, thus demonstrating the crucial importance of internal stresses. Finally, we show that while better annealing the glass upon cooling from the liquid state significantly reduces its internal stresses, the self-organizational processes during cooling render the gapless  $D(\omega) \sim \omega^4$  density of state unaffected.

The statistical and structural properties of lowfrequency vibrations in structural glasses have been the focus of many experimental [1-3], theoretical [4-7] and computational [8–12] research efforts for a few decades now. It is now established [11-15] and quite widely accepted that (i) low-frequency glassy (non-phononic) vibrations in generic structural glasses in three dimensions follow a universal gapless density of states  $D(\omega) \sim \omega^4$ , where  $\omega$  denotes the frequency, and (ii) the modes that populate the  $\omega^4$  regime are quasilocalized — they feature a power-law spatial decay beyond a localization length and their participation ratio (see precise definition below) scales as  $N^{-1}$ , where N is the number of particles in the glass. Effective medium [6] and other meanfield theories [7] fail to capture this behaviour of the vibrational density of states (vDOS); they predict instead  $D(\omega) \sim \omega^2$ , independently of the spatial dimension, and cannot (by construction) predict the quasilocalization of glassy modes.

The physical origin of the universal  $\omega^4$  law in the vDOS of structural glasses is still a subject of current investigation. In [14] it has been found that some extreme cooling conditions of computer glassy samples can give rise to vDOSs that grow as  $\omega^\beta$  with  $\beta\!<\!4$ . Notwithstanding, in the same work it has also been shown that any physically realistic cooling rate (i.e. in which heat is extracted a rate which is much slower than the inverse vibrational time) results in a glass that exhibits the  $\omega^4$  law, highlighting the role of the self-organizational processes that the glass undergoes as it explores lower energy states upon cooling.

In this note we focus on the role of frustration-induced internal stresses in forming the gapless  $\omega^4$  vDOS observed in generic structural glasses. We show that a careful,

artificial reduction of the degree of frustration-induced internal stresses in the glass leads to the opening of a gap in the vDOS, and the suppression of quasilocalized vibrational modes. In [15] it was shown that a complete, artificial relaxation of internal stresses in harmonic soft spheres near unjamming leads to the disappearance of quasilocalized vibrational modes. Here we perform a quantitative study of the gradual suppression of quasilocalized vibrational modes as internal stresses are relieved. In the model studied, we find that reducing the internal stresses by merely 3% leads to the elimination of the quasilocalized vibrational modes that populate the  $\omega^4$  regime of the vDOS.

We employ a generic computer glass forming model: a 50:50 binary mixture of 'large' and 'small' particles in three dimensions (3D) that interact via an inverse power-law pairwise potential ( $\sim 1/r^{10}$ , with r being the pairwise distance). A detailed description of the model can be found in e.g. [14]. Glassy samples are prepared by continuous cooling high-temperature liquids states at a rate of  $\dot{T} = 10^{-3} \epsilon/(k_B T \tau)$  [14], where  $\epsilon$  is a microscopic energy scale,  $\tau$  is a microscopic time scale, and  $k_B$  is Boltzmann's constant. In what follows all data are reported in terms of the relevant microscopic units, as defined in [14].

In our model system the potential energy is given by a sum over all pairs of particles, namely

$$U = \sum_{\alpha} \varphi_{\alpha}(r_{\alpha}), \qquad (1)$$

where  $\alpha$  labels pairs and  $r_{\alpha}$  is the distance between the particles in each pair. In the harmonic approximation of the potential energy  $U \simeq U_0 + \frac{1}{2} \boldsymbol{x} \cdot \boldsymbol{\mathcal{M}} \cdot \boldsymbol{x}$ , expressed in terms of the dynamical matrix  $\boldsymbol{\mathcal{M}} \equiv \frac{\partial^2 U}{\partial \boldsymbol{x} \partial \boldsymbol{x}}$  (where

x is the 3N-dimensional vector of particles' positions in 3D), any solid comprised of particles that interact via radially symmetric pairwise potentials can be thought of as a collection of masses connected by Hookean springs. The springs are characterized by stiffness (local elasticity spring constants) given by the actual interaction stiffness  $\kappa_{\alpha} \equiv \varphi_{\alpha}^{"} \geq 0$ , and rest-length determined by the internal forces (stresses)  $f_{\alpha} \equiv -\varphi_{\alpha}^{'} \geq 0$ . The emergence of frustration-induced internal forces (stresses)  $f_{\alpha}$  is a generic property of glasses [16]. The dynamical matrix is then expressed as [17]

$$\mathcal{M} = \sum_{\alpha} \kappa_{\alpha} \frac{\partial r_{\alpha}}{\partial x} \frac{\partial r_{\alpha}}{\partial x} - \sum_{\alpha} f_{\alpha} r_{\alpha}^{-1} \frac{\partial^{2} r_{\alpha}}{\partial x \partial x}. \tag{2}$$

We thus observe that the dynamical matrix  $\mathcal{M}$  is a difference between a contribution that involves a sum over the local elastic constants  $\kappa_{\alpha}$  and a contribution that involves a sum over the internal forces (stresses)  $f_{\alpha}$ . Consequently, each vibrational frequency  $\omega = \sqrt{\Psi \cdot \mathcal{M} \cdot \Psi}$ , where  $\Psi$  is the eigenvector corresponding to the eigenvalue  $\omega^2$ , can be expressed as  $\omega = \sqrt{\omega_\kappa^2 - \omega_f^2}$ . We verified that low-frequency glassy modes, with  $\omega \to 0$  in the  $\omega^4$ regime of the vDOS, emerge not because  $\omega_{\kappa}^2$  and  $\omega_f^2$  are each small, but rather because their difference is small, orders of magnitude smaller than their typical magnitude (data not shown). Similar observations have been made for jammed particulate packings [18], for which the  $\omega^4$ vDOS is not observed. This almost perfect balance between the local elasticity contribution  $\omega_{\kappa}^2$  and the internal stresses contribution  $\omega_f^2$  suggests that internal stresses play a crucial role in the emergence of the universal nonphononic  $\omega^4$  law in the vDOS of structural glasses.

To directly test this idea, we artificially reduced the internal stresses in our glassy samples by defining a parameterized dynamical matrix  $\mathcal{M}(\delta)$  obtained from Eq. (2) by replacing  $f_{\alpha}$  with  $(1-\delta)f_{\alpha}$ , where  $0 \le \delta \le 1$ . That is, these artificial glassy states correspond to the harmonic approximation of the original Hookean spring network in which the rest-length of each spring is altered as to reduce the magnitude of the spring force by a factor  $1 - \delta$ . The result of such an alteration would be to decrease the magnitude of internal stresses by exactly the same factor. The same procedure has been introduced and utilized numerically to reduce internal stresses in packings of soft harmonic spheres and discs near the unjamming point [6, 19]. Note that  $\delta = 0$  corresponds to the original glass and that  $\delta > 0$  alters both the eigenvalues  $\omega^2$  and the eigenvectors  $\Psi$  of the artificial glass compared to the original glass.

We calculated  $\mathcal{M}(\delta)$  in 50,000 independently quenched glassy samples of N=2000 particles [11], and analyzed the low-frequency regime of the corresponding vDOS  $D_{\delta}(\omega)$ . The results are presented in Fig. 1. For the unaltered system we cleanly observe the  $\omega^4$  scaling,

i.e. the spectrum is gapless. Once  $\delta>0$  is set, we find a gap formed in the vDOS, that appears to be proportional to  $\delta$ . At  $\delta$  as small as 0.03, the  $\omega^4$  regime of the vDOS is fully suppressed. The fact that such a small reduction in the internal stresses is sufficient to suppress the  $\omega^4$  regime of the vDOS can be understood in the framework of a simple perturbation theory to leading order in  $\delta$ , which predicts that this should occur at  $\delta \sim 1/\omega_f^2$ . Indeed, in our calculations  $\omega_f^2 \sim 10^2$ , which predicts  $\delta \sim 10^{-2}$ , as observed.

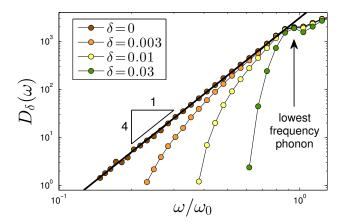


FIG. 1. Vibrational density of states  $D_{\delta}(\omega)$  measured for our ensemble of glassy samples. The scale  $\omega_0 = 2$  was chosen for visualization purposes. We find that a gap opens up as the parameter  $\delta$  is increased from zero.

We next consider the effect of artificially reducing internal stresses on the degree of localization of glassy modes. The latter is effectively quantified by considering the participation ratio of each mode  $\Psi$ , defined as  $e \equiv (N \sum_i (\Psi_i \cdot \Psi_i)^2)^{-1}$ , where  $\Psi_i$  is the threedimensional vector of the Cartesian components of  $\Psi$ pertaining to the  $i^{\text{th}}$  particle.  $e \sim \mathcal{O}(N^{-1})$  corresponds to quasilocalized glassy modes (in 3D) [11, 13], while  $e \sim \mathcal{O}(1)$  corresponds to extended phonons (plane-waves). It is known that the presence of phonons leads to hybridization with glassy modes, i.e. to a significant increase in their participation ratio [13]. In Fig. 2 we plot the mean participation ratio of vibrational modes, binned over frequency, for systems parameterized by the same values of  $\delta$  as shown in Fig. 1. Interestingly, we find that artificially relieving the internal stresses leads to weaker hybridizations of glassy modes with phonons, as evident by the sharper increase of e upon approaching the first phonon peak. This resembles the trends observed of the participation ratio for better annealed glasses, as shown in [14]. Furthermore, we see no significant change in the degree of localization of glassy modes at the lowest frequencies due to artificially relieving the internal stresses.

Finally, we compare in Fig. 3 the vDOS of glassy sam-

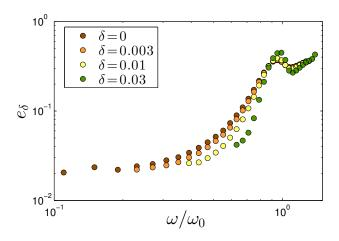


FIG. 2. Mean participation ratios  $e_{\delta}$  measured for vibrational modes calculated for systems in which the internal stresses are reduced by a factor  $1-\delta$ . The scale  $\omega_0=2$  was chosen for visualization purposes.

ples in which internal stresses are artificially relieved (orange symbols) by reducing the internal stress by a factor  $1-\delta$ , to systems in which stresses are relieved by a slower quench (brown symbols). The magnitude  $\sigma$  of internal stresses of each ensemble is compared to that found in the ensemble shown in Fig. 1 for the reference glass,  $\delta = 0$ , denoted by  $\sigma_0$  in the legend of Fig. 3. In the two compared ensembles, internal stresses are reduced by  $\approx 8\%$  and 1%for the better annealed glasses and the artificially stressrelieved glasses, respectively. Interestingly, despite the substantially larger reduction of internal stresses in the annealed glasses, the spectrum of those glasses appears to maintain its gapless nature, whereas in the spectrum of the artificially stress-relieved glasses a gap is created. Consequently, the annealed glass possesses many more modes at the very lowest frequencies compared to the artificially stress-relieved glasses.

To summarize, we have shown in this note that artificially reducing the internal stresses in a model structural glass leads to the disappearance of low-frequency quasilocalized modes. This implies that the existence of low-frequency quasilocalized modes depends on the presence of such stresses, which are generic in glasses [16]. We further demonstrated that although better annealing of glasses can lead to a significant relieving of internal stresses, its effect on the form of the density of vibrational modes is qualitatively different compared to artificially reducing the internal stresses. This difference highlights once again the marginal nature of structural glasses and the importance of the self-organizational processes taking place during cooling from the liquid state. An interesting question to be addressed next is whether the gapless  $\omega^4$  law observed under mild annealing is robust to extremely slow annealing, e.g. in vapor deposited glasses [20], or glasses created by the swap monte-carlo

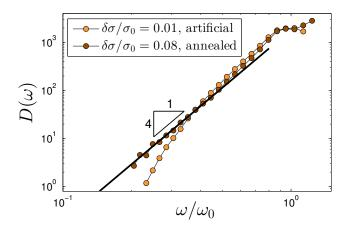


FIG. 3. Comparison of the density of vibrational modes of glassy samples in which internal stresses are reduced by a slower annealing upon quenching the glass, or by the  $1-\delta$  procedure as described above. The scale  $\omega_0 = 2$  was chosen for visualization purposes.

method [21].

Acknowledgments.— E. L. acknowledges support from the Netherlands Organisation for Scientific Research (NWO) (Vidi grant no. 680-47-554/3259). E. B. acknowledges support from the Minerva Foundation with funding from the Federal German Ministry for Education and Research, the William Z. and Eda Bess Novick Young Scientist Fund and the Harold Perlman Family

- L. Hong, V. N. Novikov, and A. P. Sokolov, Phys. Rev. E 83, 061508 (2011).
- [2] A. I. Chumakov, G. Monaco, A. Monaco, W. A. Crichton, A. Bosak, R. Rüffer, A. Meyer, F. Kargl, L. Comez, D. Fioretto, H. Giefers, S. Roitsch, G. Wortmann, M. H. Manghnani, A. Hushur, Q. Williams, J. Balogh, K. Parliński, P. Jochym, and P. Piekarz, Phys. Rev. Lett. 106, 225501 (2011).
- [3] H. R. Schober, U. Buchenau, and V. L. Gurevich, Phys. Rev. B 89, 014204 (2014).
- [4] U. Buchenau, Y. M. Galperin, V. L. Gurevich, and H. R. Schober, Phys. Rev. B 43, 5039 (1991).
- [5] D. A. Parshin, H. R. Schober, and V. L. Gurevich, Phys. Rev. B 76, 064206 (2007).
- [6] E. DeGiuli, A. Laversanne-Finot, G. During, E. Lerner, and M. Wyart, Soft Matter 10, 5628 (2014).
- [7] S. Franz, G. Parisi, P. Urbani, and F. Zamponi, Proc. Natl. Acad. Sci. U.S.A. 112, 14539 (2015).
- [8] F. Leonforte, R. Boissière, A. Tanguy, J. P. Wittmer, and J.-L. Barrat, Phys. Rev. B 72, 224206 (2005).
- [9] B. B. Laird and H. R. Schober, Phys. Rev. Lett. 66, 636 (1991).
- [10] N. Xu, V. Vitelli, A. J. Liu, and S. R. Nagel, Europhys. Lett. 90, 56001 (2010).
- [11] E. Lerner, G. Düring, and E. Bouchbinder, Phys. Rev. Lett. 117, 035501 (2016).
- [12] J. Zylberg, E. Lerner, Y. Bar-Sinai, and E. Bouchbinder,

- Proc. Natl. Acad. Sci. U.S.A. 114, 7289 (2017).
- [13] L. Gartner and E. Lerner, SciPost Phys. 1, 016 (2016).
- [14] E. Lerner and E. Bouchbinder, Phys. Rev. E 96, 020104 (2017).
- [15] H. Mizuno, H. Shiba, and A. Ikeda, Proceedings of the National Academy of Sciences 114, E9767 (2017).
- [16] S. Alexander, Physics Reports 296, 65 (1998).
- [17] M. Wyart, in Annales de Physique, Vol. 30 (2005) pp.
- 1-96.
- [18] H. Mizuno, K. Saitoh, and L. E. Silbert, Phys. Rev. E 93, 062905 (2016).
- [19] E. Lerner, E. DeGiuli, G. Düring, and M. Wyart, Soft Matter 10, 5085 (2014).
- [20] L. Berthier, P. Charbonneau, E. Flenner, and F. Zamponi, Phys. Rev. Lett. 119, 188002 (2017).
- [21] A. Ninarello, L. Berthier, and D. Coslovich, Phys. Rev. X  ${f 7},$  021039 (2017).