Charged Compact Boson Stars and Shells in the Presence of a Cosmological Constant

Sanjeev Kumar,^{1, *} Usha Kulshreshtha,^{2,3,†} and Daya Shankar Kulshreshtha^{1,3,‡}

¹Department of Physics and Astrophysics, University of Delhi, Delhi-110007, India

²Department of Physics, Kirori Mal college, University of Delhi, Delhi-110007, India

³Department of Physics and Astronomy, Iowa State University, Ames, 50010 IA

(Dated: March 24, 2022)

In this work we study the boson stars and boson shells in a theory involving massive complex scalar fields coupled to the U(1) gauge field and gravity in a conical potential in the presence of a cosmological constant Λ which we treat as a free parameter taking positive and negative values and thereby allowing us to study the theory in the de Sitter and Anti de Sitter spaces respectively. Boson stars are found to come in two types, having either ball-like or shell-like charge density. We have studied the properties of these solutions and have also determined their domains of existence for some specific values of the parameters of the theory. Similar solutions have also been obtained by Kleihaus, Kunz, Laemmerzahl and List in a theory involving massless complex scalar fields coupled to the U(1) gauge field and gravity in a conical potential in the absence of a cosmological constant Λ .

I. INTRODUCTION

Boson stars and boson shells representing the localized self-gravitating solutions were introduced long ago [1–3] and they have been studied vary widely in the literature [4–28]. Such theories are being considered in the presence of positive [14–17] as well as negative [15, 17– 21] values of the cosmological constant Λ . The theories with positive values of Λ (corresponding to the de Sitter (dS) space) are relevant from observational point of view as they describe a more realistic description of the compact stars in the universe since all the observations seem to indicate the existence of a positive cosmological constant. Such theories are also being used to model the dark energy of the universe. However, the theories with negative values of Λ (corresponding to the Anti de Sitter (AdS) space) are meaningful in the context of AdS/CFT correspondence [29–31].

In Ref. [16], we studied the boson stars and boson shells in a theory of complex scalar field coupled to U(1)gauge field A_{μ} and the gravity in the presence of a *posi*tive cosmological constant Λ (i.e. in the dS space) and in Ref. [15], we studied the boson stars in a theory of complex scalar field coupled to U(1) gauge field A_{μ} and the gravity in the presence of a positive as well as negative cosmological constant Λ allowing us to study the theory in the dS as well as in the AdS space.

In the present work we study not only the boson stars but also the boson shells in this theory of complex scalar field coupled to U(1) gauge field A_{μ} and the gravity and a cosmological constant Λ which we treat as a free parameter and which takes positive as well as negative values and thereby allowing us to study the theory in the dS as well as in the AdS space. As in Ref. [15], for our present investigations also we study the theory in the presence of a potential: $V(|\Phi|) := (m^2 |\Phi|^2 + \lambda |\Phi|)$ (with m and λ being constant parameters). We investigate the properties of the solutions of this theory and determine their domains of existence for some specific values of the parameters of the theory.

Similar solutions have also been obtained by Kleihaus, Kunz, Laemmerzahl and List in a theory involving massless complex scalar fields coupled to the U(1) gauge field and gravity in a conical potential in the absence of a cosmological constant Λ [10, 11]. They have obtained explicitly the domain of existence of compact boson stars and boson shells. They have also considered the boson shells, which do not have an empty inner region $r < r_i$, but instead they harbour a Schwarzschild black hole or a Reissner-Nordström black hole in the region $r < r_i$ [10, 11]. Boson stars have also been studied in the presence of polynomial potentials [22–25]

In the present work, we construct the boson star and boson shell solutions of this theory numerically and we study their properties, where we assume the interior of the shells to be empty space (dS-like or AdS-like). The action and the equations of motion are given in section II. In section III the equations of motion are re-expressed in terms of the rescaled variables. The boundary conditions and the global charges are considered in section IV. The numerical solutions for boson stars and boson shells are studied in section V and finally the summary and conclusions are given in section VI.

II. THE ACTION, ANSÄTZE AND EQUATIONS OF MOTION

The action of the theory under consideration reads:

$$S = \int \left[\frac{R - 2\Lambda}{16\pi G} + \mathcal{L}_M \right] \sqrt{-g} \ d^4 x \,,$$
$$\mathcal{L}_M = -\frac{1}{4} F^{\mu\nu} F_{\mu\nu} - (D_\mu \Phi)^* \left(D^\mu \Phi \right) - V(|\Phi|) \,,$$
$$D_\mu \Phi = \left(\partial_\mu \Phi + ieA_\mu \Phi \right) \,, \quad F_{\mu\nu} = \left(\partial_\mu A_\nu - \partial_\nu A_\mu \right) \,.$$
(1)

^{*} sanjeev.kumar.ka@gmail.com

[†] ushakulsh@gmail.com, ushakuls@iastate.edu

[‡] dskulsh@gmail.com, dayakuls@iastate.edu

Here R is the Ricci curvature scalar, G is Newton's Gravitational constant and Λ is cosmological constant. Also, $g = det(g_{\mu\nu})$ where $g_{\mu\nu}$ is the metric tensor and the asterisk in the above equation denotes complex conjugation. Using the variational principle, equations of motion are obtained as

$$G_{\mu\nu} \equiv R_{\mu\nu} - \frac{1}{2}g_{\mu\nu}R = 8\pi G T_{\mu\nu} - \Lambda g_{\mu\nu},$$

$$\partial_{\mu} \left(\sqrt{-g}F^{\mu\nu}\right) = -i e \sqrt{-g} \left[\Phi^* (D^{\nu}\Phi) - \Phi (D^{\nu}\Phi)^*\right],$$

$$D_{\mu} \left(\sqrt{-g}D^{\mu}\Phi\right) = 2m^2 \sqrt{-g} \Phi + \frac{\lambda}{2} \sqrt{-g} \frac{\Phi}{|\Phi|},$$

$$\left[D_{\mu} \left(\sqrt{-g}D^{\mu}\Phi\right)\right]^* = 2m^2 \sqrt{-g} \Phi^* + \frac{\lambda}{2} \sqrt{-g} \frac{\Phi^*}{|\Phi|}$$
(2)

The energy-momentum tensor $T_{\mu\nu}$ is given by

$$T_{\mu\nu} = \left[(F_{\mu\alpha}F_{\nu\beta} \ g^{\alpha\beta} - \frac{1}{4}g_{\mu\nu}F_{\alpha\beta}F^{\alpha\beta}) + (D_{\mu}\Phi)^*(D_{\nu}\Phi) + (D_{\mu}\Phi)(D_{\nu}\Phi)^* - g_{\mu\nu}\left((D_{\alpha}\Phi)^*(D_{\beta}\Phi)\right)g^{\alpha\beta} - g_{\mu\nu} V(|\Phi|) \right].$$
(3)

To construct spherically symmetric solutions we adopt static spherically symmetric metric with Schwarzschild like coordinates [10, 11]:

$$ds^{2} = \left[-A^{2}Ndt^{2} + N^{-1}dr^{2} + r^{2}(d\theta^{2} + \sin^{2}\theta \ d\phi^{2}) \right].$$
(4)

This leads to the components of Einstein tensor $(G_{\mu\nu})$

$$G_{t}^{t} = \left[\frac{-[r(1-N)]'}{r^{2}}\right], G_{r}^{r} = \left[\frac{2rA'N - A[r(1-N)]'}{Ar^{2}}\right],$$
$$G_{\theta}^{\theta} = \left[\frac{2r[rA'N]' + [Ar^{2}N']'}{2Ar^{2}}\right] = G_{\varphi}^{\varphi}.$$
(5)

Here the arguments of the functions A(r) and N(r) have been suppressed. For solutions with vanishing magnetic field, the Ansätze for the matter fields have the form [10, 11]:

$$\Phi(x^{\mu}) = \phi(r)e^{i\omega t}$$
, $A_{\mu}(x^{\mu})dx^{\mu} = A_t(r)dt.$ (6)

With these Ansätze, the Einstein equations

$$\begin{aligned} G_t^t &= 8\pi G \ T_t^t - \Lambda \ , \quad G_r^r &= 8\pi G \ T_r^r - \Lambda \ , \\ G_\theta^\theta &= 8\pi G \ T_\theta^\theta - \Lambda \ , \quad G_\varphi^\varphi &= 8\pi G \ T_\varphi^\varphi - \Lambda \end{aligned} \tag{7}$$

with the arguments of A(r), N(r), $\phi(r)$ and $A_t(r)$ being suppressed, reduce to:

$$\frac{-1}{r^2} \left[r \left(1 - N \right) \right]' = \frac{-8\pi G}{2A^2 N e^2} \left[N \left[(\omega + eA_t)' \right]^2 + (\omega + eA_t)^2 (\sqrt{2}e\phi)^2 \right],$$
$$+ A^2 N^2 (\sqrt{2}e\phi')^2 + A^2 N m^2 (\sqrt{2}e\phi)^2 + \frac{2e\lambda}{\sqrt{2}} (\sqrt{2}eh) \right] - \Lambda \tag{8}$$

$$\frac{2rA'N - A[r(1-N)]'}{Ar^2} = \frac{8\pi G}{2A^2Ne^2} \left[-N[(\omega + eA_t)']^2 + (\omega + eA_t)^2(\sqrt{2}e\phi)^2 , +A^2N^2(\sqrt{2}e\phi')^2 - A^2Nm^2(\sqrt{2}e\phi)^2 - \frac{2e\lambda}{\sqrt{2}}(\sqrt{2}e\phi) \right] - \Lambda$$
(9)

$$\frac{2r \left[rA'N\right]' + \left[Ar^2N'\right]'}{2Ar^2} = \frac{8\pi G}{2A^2Ne^2} \left[N[(\omega + eA_t)']^2 + (\omega + eA_t)^2(\sqrt{2}e\phi)^2, -A^2N^2(\sqrt{2}e\phi)^2 - A^2Nm^2(\sqrt{2}e\phi)^2 - \frac{2e\lambda}{\sqrt{2}}(\sqrt{2}e\phi) \right] - \Lambda$$
(10)

Here the prime denotes differentiation with respect to rand the equation $G^{\varphi}_{\varphi} = 8\pi G T^{\varphi}_{\varphi} - \Lambda$ also leads to an equation identical with Eq. 10.

$$h(r) = \frac{\sqrt{2} e \phi(r)}{m}, \qquad b(r) = \frac{\omega + eA_t(r)}{m}.$$
 (11)

(12)

We introduce new dimensionless constant parameters:

$$lpha = rac{4\pi G \, m^2}{e^2} \,, \qquad ilde{\lambda} = rac{\lambda \, e}{\sqrt{2} \, m^3} \,, \qquad ilde{\Lambda} = rac{\Lambda}{m^2} .$$

III. THE EQUATIONS OF MOTION IN TERMS OF RESCALED VARIABLES

We redefine $\phi(r)$ and $A_t(r)$ as

(15)

Introducing a dimensionless coordinate \hat{r} defined by $\hat{r} = mr$ (implying $\frac{d}{dr} = m\frac{d}{d\hat{r}}$), Eq. (11) reads as:

$$h(\hat{r}) = \frac{\sqrt{2} e \phi(\hat{r})}{m}, \qquad b(\hat{r}) = \frac{\omega + eA_t(\hat{r})}{m}.$$
 (13)

Equations of motion in terms of $h(\hat{r})$ and $b(\hat{r})$ [where the primes denote differentiation with respect to \hat{r}] read $\operatorname{sign}(h) = \begin{cases} \pm 1 & h > 0, \ h < 0\\ 0 & h = 0 \end{cases}$

 $\left(AN\hat{r}^{2}h'\right)' = \frac{\hat{r}^{2}}{AN} \left[A^{2}N(h+\tilde{\lambda}\operatorname{sign}(h)) - b^{2}h\right], (14)$

With the above Ansätze (with the primes denoting the differentiation with respect to \hat{r}) we obtain

$$\frac{1}{\hat{r}^2} \left[\hat{r} \left(1 - N \right) \right]' = \left[\tilde{\Lambda} + \frac{\alpha}{A^2 N} \left(b^2 h^2 + N b'^2 + A^2 N^2 h'^2 + A^2 N (h^2 + 2\tilde{\lambda} h) \right) \right], \tag{16a}$$

$$\frac{2\hat{r}A'N - A\left[\hat{r}\left(1-N\right)\right]'}{A\hat{r}^2} = \left[-\tilde{\Lambda} + \frac{\alpha}{A^2N}\left(b^2h^2 - Nb'^2 + A^2N^2h'^2 - A^2N(h^2 + 2\tilde{\lambda}h)\right),\tag{16b}$$

where

$$\frac{2r\left[rA'N\right]' + \left[Ar^2N'\right]'}{2Ar^2} = \left[-\tilde{\Lambda} + \frac{\alpha}{A^2N}\left(b^2h^2 + Nb'^2 - A^2N^2h'^2 - A^2N(h^2 + 2\tilde{\lambda}h)\right)\right],\tag{16c}$$

Г

$$h'' = \left[\frac{A^2 N(h + \tilde{\lambda} \operatorname{sign}(h)) - b^2 h}{A^2 N^2} - \frac{2h'}{\hat{r}} - h'\left(\frac{A'}{A}\frac{N'}{N}\right)\right] \quad , \tag{16d}$$

 $\left[\frac{\hat{r}^2 \ b'}{A}\right]' = \left[\frac{\hat{r}^2 h^2 b}{A \ N}\right].$

$$b'' = \left[\frac{b\,h^2}{N} + \frac{b'A'}{A} - \frac{2\,b'}{\hat{r}}\right].$$
 (16e)

Simplifying Eqs.(16a) and (16b) for A' and N' and also using eqs (16d) and (16e) we get

$$h'' = \left[\frac{\alpha \,\hat{r}h'}{A^2 N} \left(A^2 h^2 + 2A^2 h \tilde{\lambda} + b'^2\right) - \frac{h' \left(1 + N - \tilde{\Lambda} \hat{r}^2\right)}{\hat{r}N} + \frac{A^2 N h + A^2 N \tilde{\lambda} \operatorname{sign}(h) - b^2 h}{A^2 N^2}\right],$$
(17a)

$$b'' = \left[\frac{\alpha}{A^2 N^2} \hat{r} b' \left(A^2 N^2 h'^2 + b^2 h^2\right) - \frac{2b'}{\hat{r}} + \frac{bh^2}{N}\right], \quad (17b)$$

$$N' = \left[\frac{1 - N - \tilde{\Lambda}\hat{r}^2}{\hat{r}} - \frac{\alpha\hat{r}}{A^2N} \left(A^2N^2h'^2 + Nb'^2 + b^2h^2 + A^2Nh^2 + 2A^2Nh\tilde{\lambda}\right)\right],$$
(17c)

$$A' = \left[\frac{\alpha \hat{r}}{AN^2} \left(A^2 N^2 h'^2 + b^2 h^2\right)\right].$$
(17d)

To solve equations (17a), (17b) ,(17c), (17d) numerically, we introduce a new coordinate x as follows [10, 11]

$$\hat{r} = \hat{r}_i + x(\hat{r}_o - \hat{r}_i) , \quad 0 \le x \le 1.$$
 (18)

implying that $\hat{r} = \hat{r}_i$ at x = 0 and $\hat{r} = \hat{r}_o$ at x = 1. Thus the inner and outer boundaries of the shell are always at

x = 0 and x = 1 respectively, while their radii \hat{r}_i and \hat{r}_o become free parameters.

IV. THE BOUNDARY CONDITIONS AND GLOBAL CHARGES

For the metric function A(r) we choose the boundary condition

$$A(\hat{r}_{\rm o}) = 1$$
, (19)

where $r_{\rm o}$ is the outer radius of the shell. For constructing globally regular ball-like boson star solutions, we choose

$$N(0) = 1, \quad b'(0) = 0, \quad h'(0) = 0, h(\hat{r}_o) = 0, \quad h'(\hat{r}_o) = 0$$
(20)

For the boson stars, for the positive $\tilde{\Lambda}$ we match the exterior region $\hat{r} > \hat{r}_o$, with the Reissner-Nordström de Sitter solutions and for the negative $\tilde{\Lambda}$ we match with the Reissner-Nodrströöm Anti de Sitter solutions.

For globally regular boson shell solutions with empty space-time in the interior of the shells, $r < r_i$, we choose the boundary conditions

$$N(\hat{r}_i) = 1 - \frac{\Lambda}{3} \hat{r}_i^2, \quad b'(\hat{r}_i) = 0, \quad h(\hat{r}_i) = 0, \\ h'(\hat{r}_i) = 0, \quad h(\hat{r}_o) = 0, \quad h'(\hat{r}_o) = 0.$$
(21)

where \hat{r}_i and \hat{r}_o are the inner and outer radii of the shell.

For the boson shells, for the positive $\hat{\Lambda}$ we match the interior region $\hat{r} < \hat{r}_i$, with the de Sitter vacuum solution and the exterior region $\hat{r} > \hat{r}_o$, with the Reissner-Nordström de Sitter solutions. However, for the negative $\tilde{\Lambda}$ we match the interior region $\hat{r} < \hat{r}_i$, with the Anti de Sitter vacuum solution and the exterior region $\hat{r} > \hat{r}_o$, with the Reissner-Nordström Anti de Sitter solutions.

The conserved Noether current is given by

$$j^{\mu} = -i e \left\{ \Phi (D^{\mu} \Phi)^* - \Phi^* (D^{\mu} \Phi) \right\}, \quad D_{\mu} j^{\mu} = 0.$$
(22)

The charge Q_{sh} of a boson shell is given by

$$Q_{sh} = -\frac{1}{4\pi} \int_{\hat{r}_i}^{\hat{r}_0} j^t \sqrt{-g} \, d\hat{r} \, d\theta \, d\phi \,, \qquad j^t = -\frac{h^2 b}{A^2 N} \,.$$

For a boson star the integration interval starts from zero.

For all the gravitating solutions we obtain the mass parameter M (in the units employed):

$$M = \left(1 - N(\hat{r}_o) + \frac{\alpha Q^2}{\hat{r}_o^2} - \frac{\Lambda}{3} \hat{r}_o^2\right) \frac{\hat{r}_o}{2}.$$
 (23)

V. NUMERICAL SOLUTIONS FOR BOSON STARS AND BOSON SHELLS

In this section we consider the numerical solutions for the boson stars and boson shells for the positive values of $\tilde{\Lambda}$ (corresponding to the dS space) as well as for the negative values of $\tilde{\Lambda}$ (corresponding to the AdS space).

For this we study the numerical solutions of eqs. (17a), (17b), (17c), (17d) (by introducing a coordinate x defined by Eq. 18 under the boundary conditions given by eqs. 19 and 20 for boson stars and under 19 and 21 for boson shells, and we determine their domain of existance for some specific values of the parameters of the theory. We wish to mention that for our numerical investigations we have used the well-known Newton-Raphson scheme with the adaptive stepsize Runge-Kutta method of order 4.

Our theory has three parameters α , $\hat{\lambda}$ and $\tilde{\Lambda}$ and we study the theory by keeping α and $\tilde{\lambda}$ fixed (namely $\alpha = 0.2$ and $\tilde{\lambda} = 1.0$) and we study the theory of boson stars and boson shells for different values of $\tilde{\Lambda}$ giving it positive as well as negative values, and we discuss the corresponding physics. In the first place we discuss in details our results for the case of boson stars. For this we study and discuss the phase diagrams of our theory for boson stars as shown in Figs 1(a), 1(b) and 1(c). In Fig. 1(a), we study it for the fields h(0) and b(0), in Fig. 1(b) we study it for the fields A(0) and b(0) and in Fig. 1(c) we study it for the fields A(0) and h(0) (where h(0), b(0) and A(0) denote the values of these fields at the centre of the star. Fig. 1(d) depicts the plot of \hat{r}_o versus b(0) for different values of $\tilde{\Lambda}$ ranging from $\tilde{\Lambda} = -0.020$ to $\tilde{\Lambda} = +1.000$ (covering the AdS as well as dS spaces). Also the figures shown in the insets in Fig. 1(a)-1(d) represent particular sections of these figures with better precision. The asterisks shown in Figs. 1(a)-1(d) corresponding to h(0) = 0 represent the transition points from the boson stars to the boson shells.

The phase diagram of the theory involving the fields $N(\hat{r}_o)$ and b(0) is shown in Fig. 2(c) (where $N(\hat{r}_o)$ denotes the value of the field at the outer radius of the star and b(0) denotes the value of the gauge field at the centre of the boson star) for different values of $\tilde{\Lambda}$ ranging from $\tilde{\Lambda} = -0.020$ to $\tilde{\Lambda} = +1.000$ (covering the AdS as well as dS spaces).

Our present studies involve investigations corresponding to several properties of the boson stars and boson shells as explained in details in this section. In the case of boson stars we study not only the phase diagrams of the theory for the scalar versus vector fields at the centre of the star (as studied in the work of Ref. [15]) but also the phase diagrams of this theory for (i) the case of the metric field $A(\hat{r})$ at the centre of the boson star (i.e. A(0)) versus the vector field $b(\hat{r})$ at the centre of the star (i.e. b(0)) (depicted in Fig 1(b)) and for (ii) the case of the metric field $A(\hat{r})$ at the centre of the boson star (i.e. A(0)) versus the scalar field $h(\hat{r})$ at the centre of the star (i.e. h(0)) (depicted in Fig 1(c)) and for (iii) the case of the phase diagram of the theory involving the metric field $N(\hat{r})$ at the outer radius of the boson star (i.e. $N(\hat{r}_o)$) versus b(0) (depicted in Fig 2(c)). Also all these studies are done for different values of $\tilde{\Lambda}$ ranging from $\tilde{\Lambda} = -0.020$ to $\tilde{\Lambda} = +1.000$ covering the AdS and dS spaces.

As discussed in details in Ref. [15] some interesting phenomenon occurs hear near some specific values of $\tilde{\Lambda}$ when the system is seen to have four bifurcation points B_1 , B_2 , B_3 and B_4 which correspond to four different values of the cosmological constant $\tilde{\Lambda}$: $\tilde{\Lambda}_{c_1} \simeq 0.22521$, $\tilde{\Lambda}_{c_2} \simeq 0.52605$, $\tilde{\Lambda}_{c_3} \simeq 0.54076$ and $\tilde{\Lambda}_{c_4} \simeq 0.541250$ respectively. The theory is seen to have rich physics in the domain $\tilde{\Lambda} = +0.500$ to $\tilde{\Lambda} \simeq +0.62$.

For a proper understanding of the richness of the physics observed in our phase diagrams obtained in our present investigations it is important to recapitulate some of the related important points from our earlier investigation (cf. work of Ref. [15]). In fact, an understanding of the physics contents of the phase diagrams depicted in Fig. 1(b) and Fig. 1(c) necessitates a proper recount of the physics contents of the phase diagram depicted in Fig. 1(a).

In Fig. 1(a), we have divided our phase diagram into four regions denoted by IA, IB, IIA and IIB in the vicinity of B_1 . The asterisks seen in Fig. 1(a) coinciding with the axis b(0) (i.e. corresponding to h(0) = 0), represent the transition points from the boson stars to boson shells.

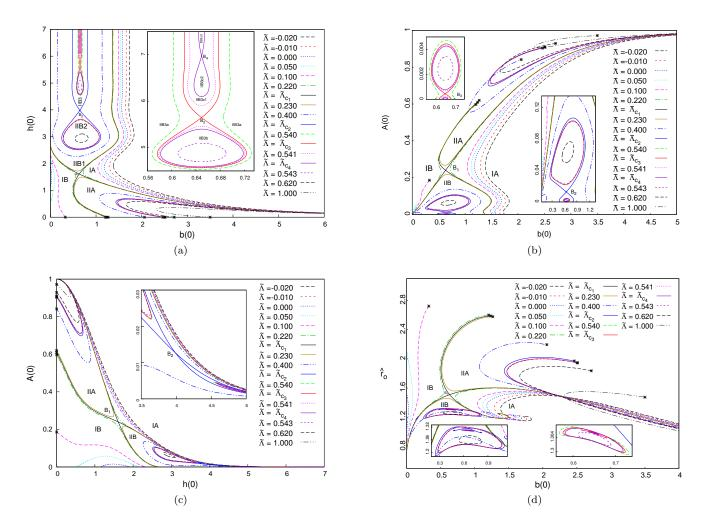


FIG. 1. Figs. (a) to (c) depict the phase diagrams of the theory showing respectively the plots of h(0) versus b(0), A(0) versus b(0) and A(0) versus h(0) (where h(0), b(0) and A(0) denote the values of these fields at the centre of the star) and Fig. (d) depicts a plot of \hat{r}_o versus b(0). Also, all these four figures show the plots for different values of $\tilde{\Lambda}$ ranging from $\tilde{\Lambda} = -0.020$ to $\tilde{\Lambda} = +1.000$ (covering the AdS as well as dS spaces). The figures shown in the insets in Figs. (a)–(d) represent particular sections of these figures with better precision.

The regions IA, IB and IIA do not have any bifurcation points, however, the region IIB is seen to contain rich physics evidenced by the occurrence of more bifurcation points in this region. For better details, the region IIB is also plotted in Fig. 1(b). This region IIB is further divided into the regions IIB1, IIB2 and IIB3 in the vicnity of B_2 as seen in Fig. 1(a).

The region IIB3 is seen to have further bifurcation point B_3 . In the vicinity of B_3 we further subdivide the phase diagram into the regions IIB3a, IIB3b and IIB3c. The region IIB3b is seen to have closed loops and the behavior of the phase diagram in this region is akin to that of the region IIB2. Also the figures shown in the inset represent part of the diagrams with better precision.

The region IIB3c is again seen to have further bifurcation point B_4 , and in the vicinity of B_4 , we again subdivide the phase diagram in to the regions IIB3c1, IIB3c2 and IIB3c3. The region IIB3c2 is again seen to have closed loops and the behavior of the phase diagram in this region is akin to that of the regions IIB2 and IIB3b.

The regions IA and IB could be divided into two subregions corresponding to positive and negative values of $\tilde{\Lambda}$, implying the dS and AdS regions corresponding to positive and negative values of $\tilde{\Lambda}$. In the region IA, as we change the value of $\tilde{\Lambda}$ in the AdS region from $\tilde{\Lambda} = 0.000$ to $\tilde{\Lambda} = -0.020$, we observe a continuous deformation of the curves in the phase diagram. In the region IB, as we change the value of $\tilde{\Lambda}$ in the domain $\tilde{\Lambda} = 0.000$ to $\tilde{\Lambda} \simeq -0.02$ the theory is seen to have solutions for the boson stars only, without having transition points from boson stars to boson shells and the curves corresponding to the solutions disappear in the phase diagram of the theory for the values $\tilde{\Lambda} \lesssim -0.02$.

As we change the value of $\tilde{\Lambda}$ in the dS region from

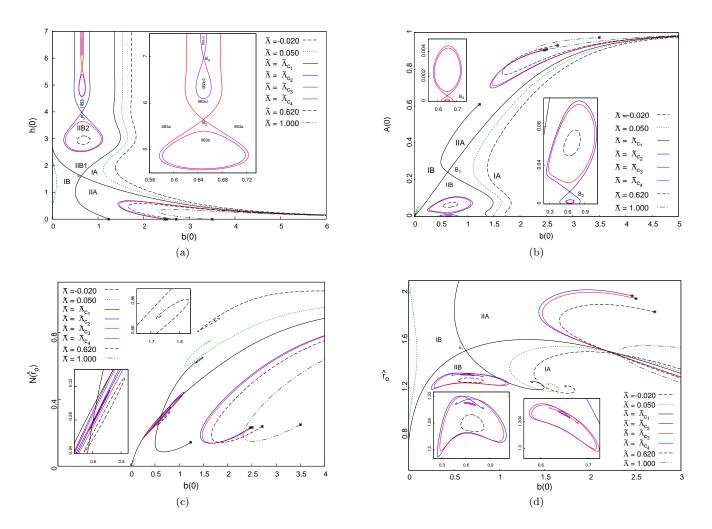


FIG. 2. Figs. (a) and (b) depict the phase diagrams of the theory showing respectively the plots of h(0) versus b(0) and A(0) versus b(0) (where h(0), b(0) and A(0) denote the values of these fields at the centre of the star). Fig. (c) depicts the phase diagram of the theory involving $N(\hat{r}_o)$ and b(0) (where $N(\hat{r}_o)$ denotes the value of the field at the outer radius of the star) and Fig. (d) depicts a plot of \hat{r}_o versus b(0). Also, all these four figures show the plots for different values of $\tilde{\Lambda}$ ranging from $\tilde{\Lambda} = -0.020$ to $\tilde{\Lambda} = +1.000$ (covering the AdS as well as dS spaces). The figures shown in the insets in Figs. (a)–(d) represent particular sections of these figures with better precision.

 $\tilde{\Lambda} = 0.000$ to $\tilde{\Lambda} = 1.000$, we observe a lot of new rich physics. While going from $\tilde{\Lambda} = 0.000$ to some critical value $\tilde{\Lambda} = \tilde{\Lambda}_{c_1}$, we observe that the solutions exist in two separate domains IA and IB (as seen in Fig. 1). However, as we increase $\tilde{\Lambda}$ beyond $\tilde{\Lambda} = \tilde{\Lambda}_{c_1}$ the solutions of the theory are seen to exist in the regions IIA and IIB (instead of the regions IA and IB).

As we increase the value of $\tilde{\Lambda}$ from one critical value $\tilde{\Lambda} = \tilde{\Lambda}_{c_1}$ to another critical value $\tilde{\Lambda} = \tilde{\Lambda}_{c_2}$, we notice that the region IIA in the phase diagram shows a continuous deformation of the curves and the region IIB is seen to have its own rich physics as explained above.

As we increase $\tilde{\Lambda}$ beyond $\tilde{\Lambda}_{c_2}$, we observe that in the region IIA there is again a continuous deformation of the curves all the way up to $\tilde{\Lambda} = 1.000$. The occurrence of more bifurcation points in the region IIB and the asso-

ciated nature of the relevant phase trajectories in the sub-regions of the domain IIB of the phase diagram of the theory (cf. Figs. 1(a) and 1(b)) has been discussed in details in the foregoing (for many further details of our earlier work, we refer to Ref. [15]).

We wish to emphasize here that a proper understanding of the richness of the physics contents of the theory like the occurence of multiple bifurcation points in the phase diagram shown in 1(a) is very crucial for several reasons. This leads not only to a proper understanding of the physics contents of the 2D phase diagrams shown in Figs. 1(b) and 1(c) on the lines parallel to those of Fig. 1(a) but it also leads to a proper understanding of the physics contents of the 3D phase diagrams shown in Figs. 3. This in fact, has necessitated an appropriate mentioning here of some of the important discussion given in our

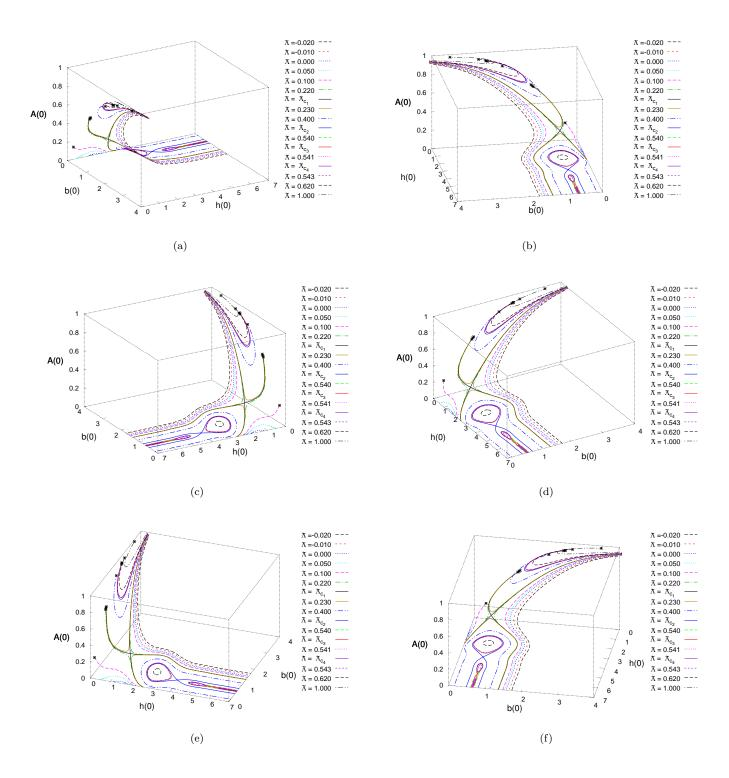


FIG. 3. Properties of gravitating boson stars: Figs. (a), (b), (c), (d), (e) and (f) show the 3D plot (with six different viewing angles) of the scalar field h and the U(1) guage field b versus the metric field A at the centre of the boson star for several values of the cosmological constant $\tilde{\Lambda}$). For the viewing angles denoted by (θ, ϕ) we use the convention such that θ denotes the angle of rotation about the ox-axis in the anticlockwise direction and it can take values between 0 to π and ϕ is the angle of rotation along the oz'-axis also in the anticlockwise direction and it can take values between 0 to 2π . Figs. (a)-(f) correspond respectively to the values: $(\theta, \phi) \equiv (60, 60)$, (60, 170), (60, 240), (130, 30), (130, 70) and (130, 350).

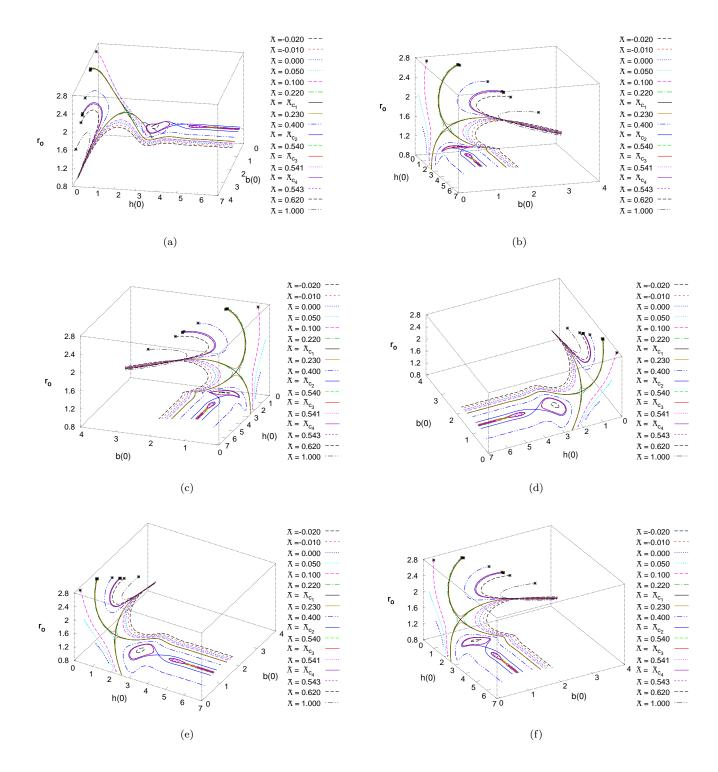


FIG. 4. Properties of gravitating boson stars: Figs. (a), (b), (c), (d), (e) and (f) show the 3D plot (with six different viewing angles) of the scalar field h and the U(1) guage field b at the centre of the boson star versus the radius of the star \hat{r}_o for several values of the cosmological constant $\tilde{\Lambda}$). For the viewing angles denoted by (θ, ϕ) we use the convention such that θ denotes the angle of rotation about the ox-axis in the anticlockwise direction and it can take values between 0 to π and ϕ is the angle of rotation along the oz'-axis also in the anticlockwise direction and it can take values between 0 to 2π . Figs. (a)-(f) correspond respectively to the values: $(\theta, \phi) \equiv (60, 100)$, (112, 17), (60, 200), (35, 245), (140, 60) and (130, 30).

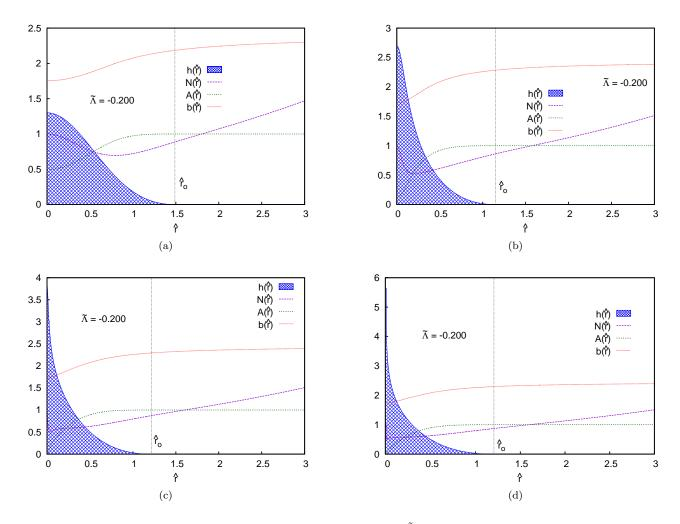


FIG. 5. Figs. (a)–(d) depict plots of $h(\hat{r})$, $N(\hat{r})$, $A(\hat{r})$ and $b(\hat{r})$ versus \hat{r} for $\tilde{\Lambda} = -0.200$ (which corresponds to the AdS space).

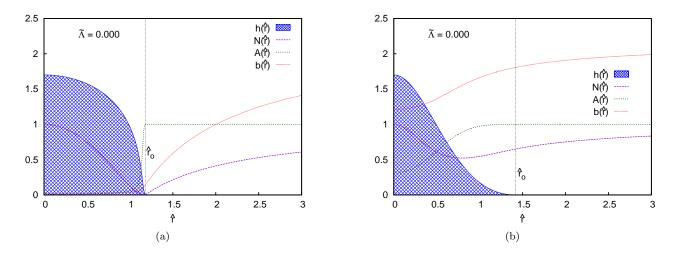


FIG. 6. Figs. (a) and (b) depict plots of $h(\hat{r})$, $N(\hat{r})$, $A(\hat{r})$ and $b(\hat{r})$ versus \hat{r} for $\tilde{\Lambda} = 0.000$.

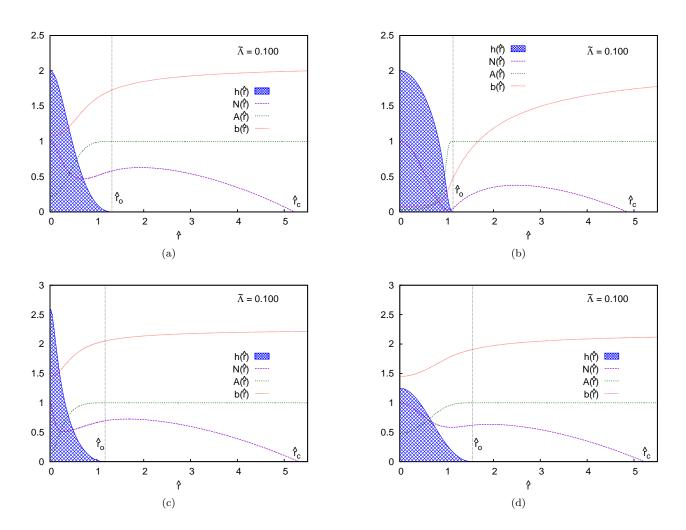


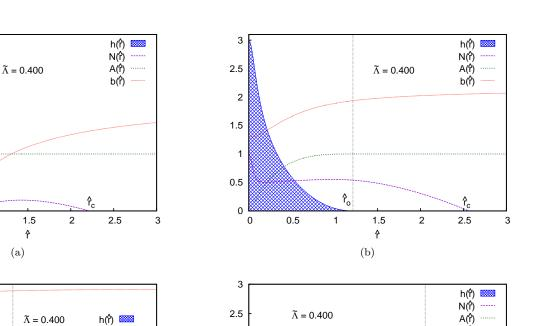
FIG. 7. Figs. (a) to (d) depict plots of $h(\hat{r})$, $N(\hat{r})$, $A(\hat{r})$ and $b(\hat{r})$ versus \hat{r} for $\tilde{\Lambda} = 0.100$ (which corresponds to the dS space).

earlier work (cf. Ref. [15]).

A plot of the vector field at the center of the star b(0) versus the radius \hat{r}_o of the boson star is depicted in Fig. 1(d). As before, the point B_1 corresponds to the bifurcation point and the entire region depicted in Fig. 1(d) is divided into four regions IA, IB and IIA, IIB in the vicinity of the bifurcation point B_1 . The asterisks shown in Fig. 1(d) represent the transition points from the boson stars to the boson shells. The spiral behavior of the solutions is visible in the regions IA and IIB.

Figs. 2(a) and 2(b) represent the simplified versions of the Figs. 1(a) and 1(b) and depict the phase diagrams of the theory showing respectively the plots of h(0) versus b(0) and A(0) versus b(0) (where h(0), b(0) and A(0) denote the values of these fields at the centre of the star). Fig. 2(c) depicts the phase diagram of the theory involving $N(\hat{r}_o)$ and b(0) (where $N(\hat{r}_o)$ denotes the value of the field at the outer radius of the star). Fig. 2(d) again represents a simplified version of Fig. 1(d) and depicts a plot of \hat{r}_o versus b(0). We wish to emphasize here that the Figs. 2 show the plots for 8 different values of $\tilde{\Lambda}$ ranging from $\tilde{\Lambda} = -0.020$ to $\tilde{\Lambda} = +1.000$ (covering the AdS as well as dS spaces). It is to be noted here that Figs. 2 are being plotted only for 8 different values of $\tilde{\Lambda}$ whereas the Figs. 1 are being plotted for 17 different value of $\tilde{\Lambda}$. In this sense Figs. 2(a), 2(b) and 2(d) represent the simplified versions of the Figs. 1(a), 1(b) and 1(d). The figures shown in the insets in Figs. 2(a)-2(d) represent particular sections of these figures with better precision.

We have studied the properties of gravitating boson stars as depicted in Figs. 3(a)-3(f) showing the 3D plots involving the scalar field h and the U(1) guage field band the metric field A at the centre of the boson star for several values of the cosmological constant $\tilde{\Lambda}$ with six different viewing angles. For the viewing angles denoted by (θ, ϕ) we use the convention such that θ denotes the angle of rotation about the ox-axis in the anticlockwise direction and it can take values between 0 to π and ϕ is the angle of rotation along the oz'-axis also in the anticlockwise direction and it can take values between 0 to 2π . Figs. 3(a)-3(f) correspond respectively to the



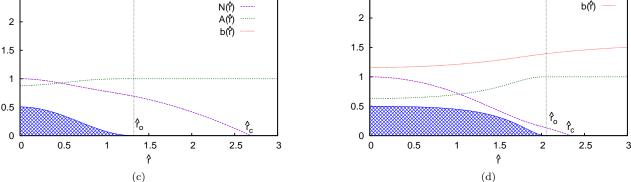


FIG. 8. Figs. (a) to (d) depict plots of $h(\hat{r})$, $N(\hat{r})$, $A(\hat{r})$ and $b(\hat{r})$ versus \hat{r} for $\tilde{\Lambda} = 0.400$ (which corresponds to the dS space).

values: $(\theta, \phi) \equiv (60, 60), (60, 170), (60, 240), (130, 30),$ (130, 70) and (130, 350).

3

2.5

2

1.5

1

0.5

0

3

2.5

0

î,

1

(a)

0.5

We have also studied the properties of gravitating boson stars as depicted in Figs. 4(a)-4(f) showing the 3D plot of the scalar field h and the U(1) guage field b at the centre of the boson star and the radius of the star \hat{r}_{o} for several values of the cosmological constant $\tilde{\Lambda}$) (with six different viewing angles). Figs. 4(a)-4(f) correspond respectively to the values: $(\theta, \phi) \equiv (60, 100), (112, 17),$ (60, 200), (35, 245), (140, 60)and (130, 30).

In the following, we wish to explain that our 3D plots as depicted in Figs. 3 and 4 with some arbitrary values for (θ, ϕ) could be reduced to the 2D plots as depicted in Fig. 1 by choosing some appropriate values for (θ, ϕ) . For example, a choice of $(\theta, \phi) \equiv (0, 0)$ for the Figs. 3 and 4 would reduce these 3D plots to the 2D plot shown in Fig. 1(a) with b(0) being plotted on the x-axis and h(0) being plotted on the v-axis (and A(0) and \hat{r}_{o} being along the z-axis). Similarly, a choice of $(\theta, \phi) \equiv (90, 0)$ for the Figs. 3 and 4 would reduce these 3D plots to the 2D plots shown respectively in the Fig. 1(b) (with b(0))

being plotted on the x-axis and A(0) being plotted on the y-axis) and the Fig. 1(d) (with b(0) being plotted on the x-axis and \hat{r}_o being plotted on the y-axis) (and h(0)being along the z-axis). Also, a choice of $(\theta, \phi) \equiv (90, 90)$ for the Fig. 3 would reduce the 3D plots of Fig. 3 to the 2D plot shown in Fig. 1(c) with h(0) being plotted on the x-axis and A(0) being plotted on the y-axis (and b(0)) being along the z-axis). Also, the asterisks shown in Figs. 3-4 corresponding to h(0) = 0 represent the transition points from the boson stars to the boson shells.

Further, we have invistigated in details the variations of all the four fields involved in our theory, namely $h(\hat{r})$, $N(\hat{r}), A(\hat{r})$ and $b(\hat{r})$ with \hat{r} for several values of the cosmological constant Λ covering the AdS as well as the dS spaces. The variations of our above investigations are plotted in Fig. 5 - Fig. 13.

Here, Figs. 5(a) to 5(d) depict plots of $h(\hat{r})$, $N(\hat{r})$, $A(\hat{r})$ and $b(\hat{r})$ versus \hat{r} for $\tilde{\Lambda} = -0.200$ (which corresponds to the AdS space). In order to understand the Figs. 5(a) to 5(d) more properly we consider a hypothetical 5D parameter space spanned by $(\Lambda, N(0), b(0), h(0), A(0))$. We

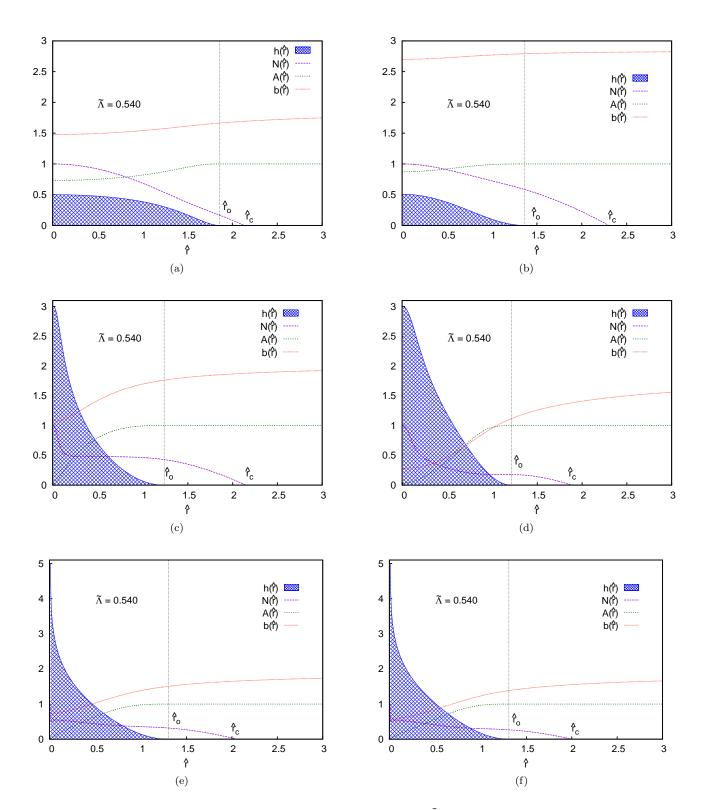


FIG. 9. Figs. (a) to (f) depict plots of $h(\hat{r})$, $N(\hat{r})$, $A(\hat{r})$ and $b(\hat{r})$ versus \hat{r} for $\tilde{\Lambda} = 0.540$ (which corresponds to the dS space).

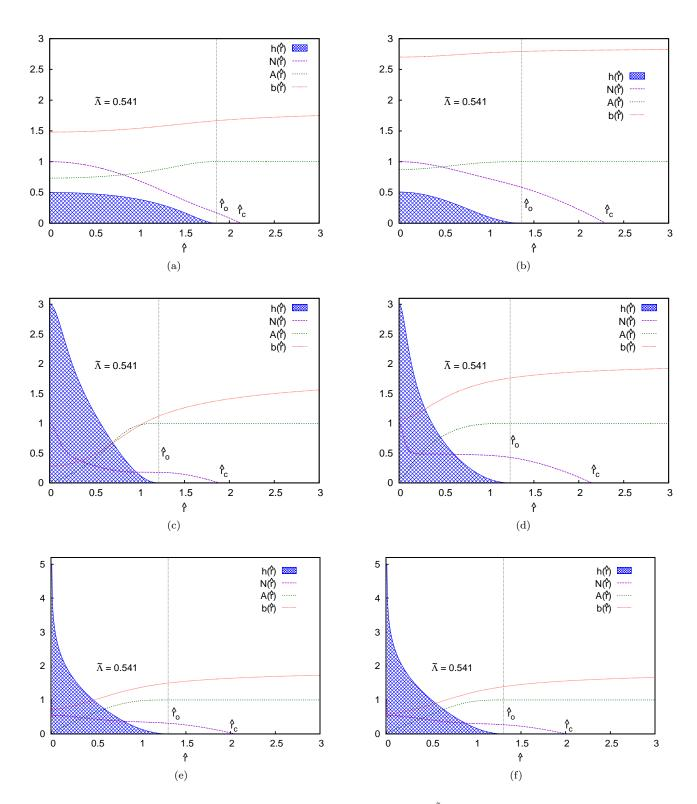


FIG. 10. Figs. (a) to (f) depict plots of $h(\hat{r})$, $N(\hat{r})$, $A(\hat{r})$ and $b(\hat{r})$ versus \hat{r} for $\tilde{\Lambda} = 0.541$ (which corresponds to the dS space).

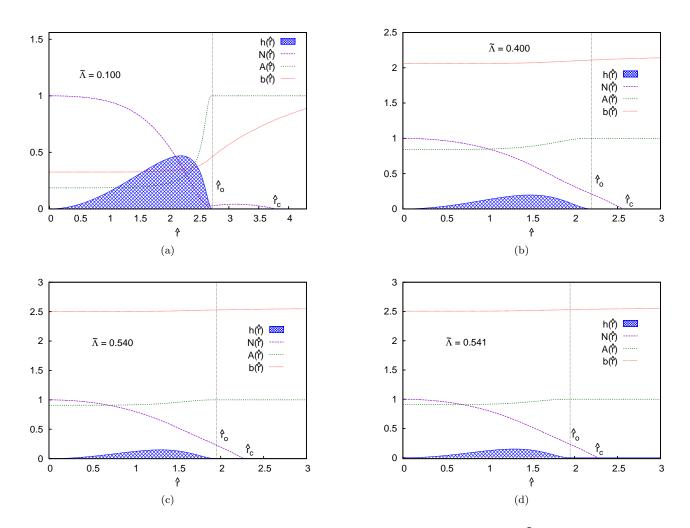


FIG. 11. Figs. (a) to (d) depict plots of $h(\hat{r})$, $N(\hat{r})$, $A(\hat{r})$ and $b(\hat{r})$ versus \hat{r} for shown values of $\tilde{\Lambda}$ (all of which correspond to the dS space). Also, these figures correspond to the transition points of the theory from the bosons stars to the boson shells.

also remind ourselves that for a study of boson stars we have fixed N(0) = 1 for all the cases under study. Next we pick up cases corresponding to different values of Λ . In particular, for the case under study represented by Figs. 5(a)-5(d), we choose the case corresponding to $\tilde{\Lambda} = -0.200$ (which corresponds to AdS space). It is to be noted here that this particular curve lies entirely in the region IA shown in Figs. 1(a) and 1(b). We then choose a particular value of b(0) (namely b(0) = 1.735) and from the phase diagram shown in Fig. 1(a) we pick up four different points (on the curve corresponding to $\tilde{\Lambda} = -0.200$) corresponding to h(0) = 1.30, h(0) = 2.70, h(0) = 3.85and h(0) = 5.65 for the Figs. 5(a)-5(d) respectively. However, we remind ourselves here that corresponding to these four values of h(0), the corresponding value of A(0) gets automatically fixed by virtue of the solutions of the nonlinear differential equations given by Eqs. 17a-17d. We then investigate the variations of the four fields involved in the theory namely, $h(\hat{r})$, $N(\hat{r})$, $A(\hat{r})$ and $b(\hat{r})$ with respect to \hat{r} for the ranges shown in Fig. 5.

This in a way gives us an idea not only about the values of the fields inside as well as outside the boson star but also the variations of these fields in the ranges shown in Fig. 5. In turn, it also explains our motivations behind these studies.

Figs. 6(a) and 6(b) depict plots of $h(\hat{r})$, $N(\hat{r})$, $A(\hat{r})$ and $b(\hat{r})$ versus \hat{r} for the case $\tilde{\Lambda} = 0.000$ (which corresponds to the case of the absence of cosmological constant $\tilde{\Lambda}$ in the theory). For the Figs. 6(a) and 6(b) we choose two points: (h(0) = 1.70, b(0) = 0.019532) and (h(0) = 1.70, b(0) = 1.20812) which lie in the regions IB and IA respectively in the phase diagram of the theory (cf. Fig. 1(a)) on the curves corresponding to $\tilde{\Lambda} = 0.0$. It is to be noted here that the values of A(0) for these two points get automatically fixed by virtue of the solutions of Eqs. 17a-17d. The variations of the four fields involved in the theory namely, $h(\hat{r})$, $N(\hat{r})$, $A(\hat{r})$ and $b(\hat{r})$ are then investigated with respect to \hat{r} for the ranges shown in Figs. 6(a)-6(b).

Figs. 7(a)–7(d) depict plots of $h(\hat{r})$, $N(\hat{r})$, $A(\hat{r})$ and

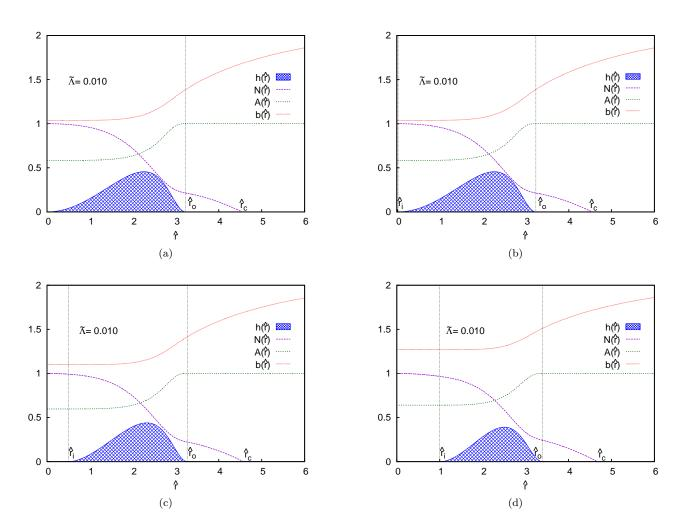


FIG. 12. Figs. (a) to (d) depict plots of $h(\hat{r})$, $N(\hat{r})$, $A(\hat{r})$ and $b(\hat{r})$ versus \hat{r} for $\tilde{\Lambda} = 0.010$ (which corresponds to the dS space).

 $b(\hat{r})$ versus \hat{r} for $\tilde{\Lambda} = 0.100$ (which corresponds to the dS space). For the Figs. 7(a) and 7(b) we choose two points: (h(0) = 2.00, b(0) = 1.071483) and (h(0) = 2.00, b(0) = 0.07008) which lie in the regions IB and IA respectively. Also, For the Figs. 7(c) and 7(d) we choose another two points: (h(0) = 2.600, b(0) = 1.450) and (h(0) = 1.24925, b(0) = 1.450) both of which lie in the region IA of the phase diagram (Fig. 1(a)). We then study the variations of the four fields involved in the theory namely, $h(\hat{r}), N(\hat{r}), A(\hat{r})$ and $b(\hat{r})$ versus \hat{r} for the range shown in the Figs. 7(a)-7(d). It may be important to emphasize here that the cases corresponding to the dS space (having positive values of $\tilde{\Lambda}$) would have some definite values for the radius of the cosmological horizon \hat{r}_c as depicted in Figs. 7–12.

Figs. 8(a)-8(d) depict plots of $h(\hat{r})$, $N(\hat{r})$, $A(\hat{r})$ and $b(\hat{r})$ versus \hat{r} for $\tilde{\Lambda} = 0.400$ (which corresponds to the dS space). For the Figs. 8(a) and 8(b) we choose two points: (h(0) = 3.0, b(0) = 0.05463) and (h(0) = 3.0, b(0) = 1.29837). Both of these points lie in the region IIB1 in the phase diagram: Fig. 1(a). Similarly for

the Figs. 8(c) and 8(d) we choose two points: (h(0) = 0.50, b(0) = 2.900 and h(0) = 0.50, b(0) = 1.15874. Both of these points lie in the region IIA. For these four cases, we then study the variations of the fields of the theory $h(\hat{r}), N(\hat{r}), A(\hat{r})$ and $b(\hat{r})$ versus \hat{r} for the ranges shown in the figures.

Figs. 9(a)–9(f) depict plots of $h(\hat{r})$, $N(\hat{r})$, $A(\hat{r})$ and $b(\hat{r})$ versus \hat{r} for $\tilde{\Lambda} = 0.540$ (which corresponds to the dS space). For the Figs. 9(a) and 9(b) we choose two points: (h(0) = 0.50, b(0) = 1.4791) and (h(0) = 0.50, b(0) = 2.700), which lie in the region IIA in the phase diagram: Fig. 1(a). Similarly for the Figs. 9(c) and 9(d) we choose two points: (h(0) = 3.00, b(0) = 1.0741) and (h(0) = 3.00, b(0) = 0.78123), which lie in the region IIB2. Again for the Figs. 9(e) and 9(f) we choose two points: (h(0) = 5.00, b(0) = 0.72877) and (h(0) = 5.00, b(0) = 0.57149), which lie in the region IIB3a. Corresponding to these six points chosen we then study the variations of the four fields of the theory $h(\hat{r})$, $N(\hat{r})$, $A(\hat{r})$ and $b(\hat{r})$ versus \hat{r} for the ranges shown in the figures.

Figs. 10(a) to 10(f) depict plots of $h(\hat{r})$, $N(\hat{r})$, $A(\hat{r})$

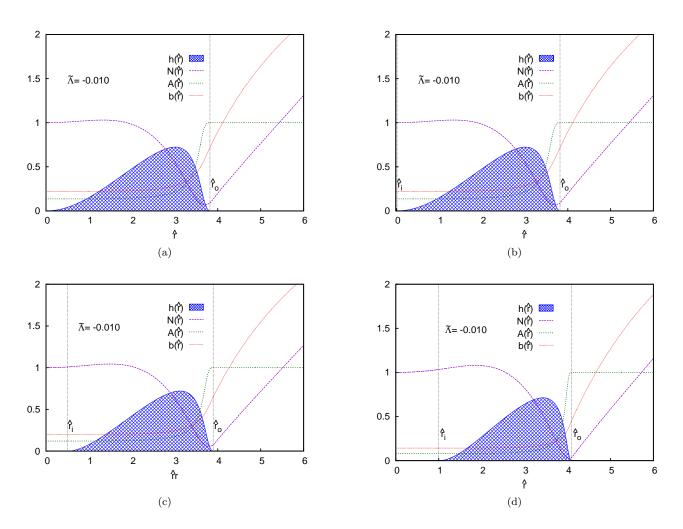


FIG. 13. Figs. (a)–(d) depict plots of $h(\hat{r})$, $N(\hat{r})$, $A(\hat{r})$ and $b(\hat{r})$ versus \hat{r} for $\tilde{\Lambda} = -0.010$ (which corresponds to the AdS space).

and $b(\hat{r})$ versus \hat{r} for $\tilde{\Lambda} = 0.541$ (which corresponds to the dS space). For the Figs. 10(a) and 10(b) we choose two points: (h(0) = 0.50, b(0) = 1.48133) and (h(0) = 0.50, b(0) = 0.50, b(0) = 0.500.50, b(0) = 2.700, which lie in the region IIA in the phase diagram: Fig. 1(a). Similarly for the Figs. 10(c)and 10(d) we choose two points: (h(0) = 3.00, b(0) =(0.28354) and (h(0) = 3.00, b(0) = 1.07199), which lie in the region IIB2. Again for the Figs. 10(e) and 10(f)we choose two points: (h(0) = 5.00, b(0) = 0.71695)and (h(0) = 5.00, b(0) = 0.58354), which lie in the region IIB3b. Corresponding to these six points chosen we then study the variations of the four fields of the theory $h(\hat{r}), N(\hat{r}), A(\hat{r})$ and $b(\hat{r})$ versus \hat{r} for the ranges shown in the figures. Figs. 11(a) to 11(d) depict plots of $h(\hat{r})$, $N(\hat{r}), A(\hat{r}) \text{ and } b(\hat{r}) \text{ versus } \hat{r} \text{ for four values of } \hat{\Lambda}, \text{ namely}$ $\Lambda = 0.100, 0.400, 0.540, \text{ and } 0.541 \text{ respectively (all of}$ which correspond to the dS space). Also, these figures correspond to the transition points of the theory from the bosons stars to the boson shells which implies h(0) = 0.00for all the four figures. Also, these figures actually correspond to b(0) = 0.325587, 2.06006, 2.50273 and 2.50550

respectively. The line h(0) = 0.00 in fact, marks one of the boundaries of the regions IB and IIA.

Figs. 12(a)–12(d) depict plots of $h(\hat{r})$, $N(\hat{r})$, $A(\hat{r})$ and $b(\hat{r})$ versus \hat{r} for the boson shells with different values of the inner radius namely, $\hat{r}_i = 0.000$, 0.001, 0.500, 1.000 respectively for $\tilde{\Lambda} = 0.010$ (which corresponds to the dS space).

Figs. 13(a)–13(d)) depict plots of $h(\hat{r})$, $N(\hat{r})$, $A(\hat{r})$ and $b(\hat{r})$ versus \hat{r} for the boson shells with different values of the inner radius namely, $\hat{r}_i = 0.000, 0.001, 0.500, 1.000$ respectively for $\tilde{\Lambda} = -0.010$ (which corresponds to the AdS space).

We now explain the physics contents of Figs. 14 and 15 and highlight some important points (albeit salient features) of our investigations in the context of these figures. Figs. 14 and 15 depict the physical properties of the compact boson star and boson shell solutions where the case $\alpha = 0$ corresponds to the Q-shell solutions. We also determine the domains of existence of these physical properties for some specific values of the parameters of the theory. In our numerical calculations we have fixed

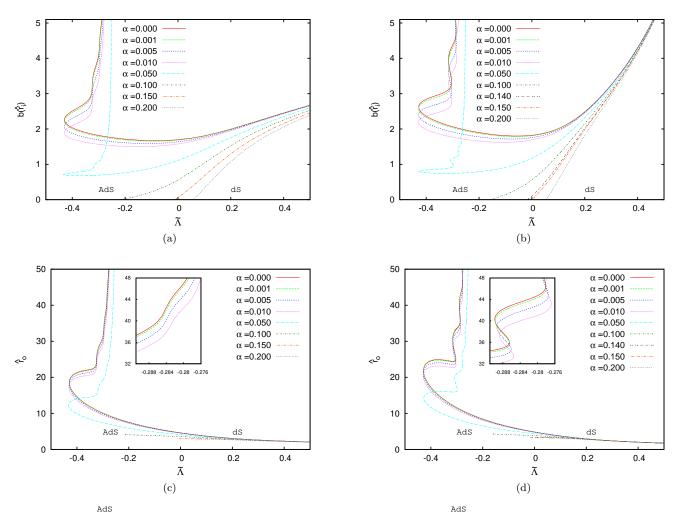


FIG. 14. Figs. (a) and (b) show respectively the properties of the gravitating boson stars and boson shells depicting the plot of $b(\hat{r}_i)$ versus $\tilde{\Lambda}$ for several values of α (where $\hat{r}_i = 0$ for the boson stars). Figs. (c) and (d) show respectively the properties of the gravitating boson stars and boson shells depicting the plot of \hat{r}_o versus $\tilde{\Lambda}$ for several values of α . The figures in the inset show a part of the plots with a better precision for the depicted range of $\tilde{\Lambda}$.

the value of the parameter $\hat{\lambda}$ to be equal to one for the boson stars as well as the boson shells solutions. The value of the parameter \hat{r}_i has been fixed to one for the boson shells and $\hat{r}_i = 0$ for the boson stars.

Figs. 14(a) and 14(b) show respectively the properties of the gravitating boson stars and boson shells depicting the plot of $b(\hat{r}_i)$ versus $\tilde{\Lambda}$ for several values of α (where $\hat{r}_i = 0$ for the boson stars) and Figs. 14(c) and 14(d) show respectively the properties of the gravitating boson stars and boson shells depicting the plot of \hat{r}_o versus $\tilde{\Lambda}$ for several values of α . The figures in the insets show a part of these plots with a better precision for the depicted range of $\tilde{\Lambda}$.

It is apparent from these figures that the minimum value of $b(\hat{r}_i)$ for a particular value of $\tilde{\Lambda}$ keeps decreasing with the increasing value of α until the value of $b(\hat{r}_i)$ reaches zero. In fact, the plot for a particular value of α continuously deforms itself as we increase the value of α . This scenario is more transparent in the domain where the cosmological constant $\tilde{\Lambda}$ is negative (i.e. in the AdS space). Actually with the increase in the value of α the solutions cease to exit in the AdS region for $\alpha \geq 0.150$. For $\alpha \geq 0.150$, the solutions do continue to exist however only in the dS region. Also within the AdS region the damped oscillations of the cosmological constant $\tilde{\Lambda}$ with increasing $b(\hat{r}_i)$ are seen in Figs. 14(a) and 14(b) for some smaller values of α .

Figs. 15(a) and 15(b) show respectively the properties of the gravitating boson stars and boson shells depicting the plot of $A(\hat{r}_i)$ versus $\tilde{\Lambda}$ for several values of α (where $\hat{r}_i = 0$ for the boson stars) and Figs. 15(c) and 15(d) show respectively the properties of the gravitating boson stars and boson shells depicting the plot of $N(\hat{r}_o)$ versus $\tilde{\Lambda}$ for several values of α . Figures in the insets show a part of these plots with a better precision for the depicted range of $\tilde{\Lambda}$.

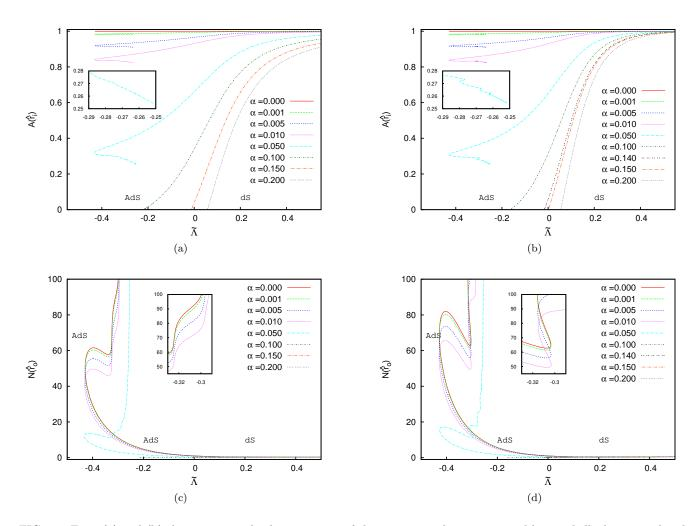


FIG. 15. Figs. (a) and (b) show respectively the properties of the gravitating boson stars and boson shells depicting the plot of $A(\hat{r}_i)$ versus $\tilde{\Lambda}$ for several values of α (where $\hat{r}_i = 0$ for the boson stars). Figs. (c) and (d) show respectively the properties of the gravitating boson stars and boson shells depicting the plot of $N(\hat{r}_o)$ versus $\tilde{\Lambda}$ for several values of α . The figures in the inset show a part of the plots with a better precision for the depicted range of $\tilde{\Lambda}$.

It is apperent from these figures that there is a continuous deformation of the curves as we increase or decrease the value of the cosmological constant $\tilde{\Lambda}$.

VI. SUMMARY AND CONCLUSIONS

The boson stars and boson shells representing the localized self-gravitating solutions have been studied in the literature in the presence of positive as well as negative values of the cosmological constant Λ . The theories in the dS space (corresponding to positive values of Λ) describe somewhat realistic description of the compact stars and are relevant from observational point of view. They are also used in the dark energy models of the universe. However, the theories in the AdS space (with negative values of Λ) are important for the AdS/CFT theories.

In our earlier work (cf. Ref. [16]), we studied the

boson stars and boson shells in a theory of complex scalar field coupled to U(1) gauge field A_{μ} and the gravity in the presence of a *positive* cosmological constant (i.e. in the dS space). However, in the present work we have studied this theory in the presence of *positive as well as negative values* of the cosmological constant treated as a free parameter. This allows us to study the theory in the dS as well as in the AdS space. Also in Ref. [15], we have studied the *boson stars* in a theory of complex scalar field coupled to the U(1) gauge field A_{μ} and the gravity in the presence of a positive as well as negative cosmological constant. Whereas in the present work we have studied *not only the boson stars but also the boson shells* in this theory.

As in Ref. [15], in our present work also, we have studied the theory in the presence of a potential: $V(|\Phi|) := (m^2 |\Phi|^2 + \lambda |\Phi|)$ (with *m* and λ being constant parameters). We have investigated properties of the solutions of this theory and determined their domains of existence for some specific values of the parameters of the theory.

It is important to emphasize here as also explained in the introduction that similar solutions have also been obtained by Kleihaus, Kunz, Laemmerzahl and List in a theory involving massless complex scalar fields coupled to the U(1) gauge field and gravity in a conical potential in the absence of a cosmological constant Λ [10, 11]. They have obtained explicitly the domain of existence of compact boson stars and boson shells. They have also considered the boson shells, which do not have an empty inner region $r < r_i$, but instead they harbour a Schwarzschild black hole or a Reissner-Nordström black hole in the region $r < r_i$ [10, 11].

As mentioned in the foregoing, polynomial potentials have also been used in the literature for a study of the boson stars. For a study of the *compact* boson stars, presence of the *conical piece* of the potential is very crucial. However, the choice of the massless scalar fields (instead of the massive scalar fields as considered in the present work) in the theory reduces the number of free parameters of the theory by one and is expected to produce the results conceptually somewhat similar to our present results although with different numerical details (albeit, with different domains of existence). These studies are currently underway and would be reported later. The inclusion of the quartic and/or sextic terms in the potential is expected to bring-in some new additional features in the results. We propose to undertake such studies in the near future.

In the present work, we have constructed the boson star and boson shell solutions of this theory numerically

- D. A. Feinblum and W. A. McKinley, Phys. Rev. 168, 1445 (1968).
- [2] D. J. Kaup, Phys. Rev. 172, 1331 (1968).
- [3] R. Ruffini and S. Bonazzola, Phys. Rev. 187, 1767 (1969).
- [4] P. Jetzer, Phys.Rept. 220, 163 (1992).
- [5] T. Lee and Y. Pang, Phys.Rept. 221, 251 (1992).
- [6] E. W. Mielke and F. E. Schunck, Nucl.Phys. B564, 185 (2000), arXiv:gr-qc/0001061 [gr-qc].
- [7] S. L. Liebling and C. Palenzuela, Living Rev. Rel. 15, 6 (2012), arXiv:1202.5809 [gr-qc].
- [8] R. Friedberg, T. Lee, and A. Sirlin, Phys.Rev. D13, 2739 (1976).
- [9] S. R. Coleman, Nucl.Phys. **B262**, 263 (1985).
- [10] B. Kleihaus, J. Kunz, C. Lammerzahl, and M. List, Phys.Lett. B675, 102 (2009), arXiv:0902.4799 [gr-qc].
- [11] B. Kleihaus, J. Kunz, C. Lammerzahl, and M. List, Phys.Rev. **D82**, 104050 (2010), arXiv:1007.1630 [gr-qc].
- [12] B. Hartmann, B. Kleihaus, J. Kunz, and I. Schaffer, Phys.Lett. B714, 120 (2012), arXiv:1205.0899 [gr-qc].
- B. Hartmann and J. Riedel, Phys. Rev. D86, 104008 (2012), arXiv:1204.6239 [hep-th].

and we have studied their properties by assuming the interior of the shells to be empty space (dS-like or AdS-like).

In this work, we have shown that these charged shelllike solutions persist in the presence of not only the *positive* cosmological constant (corresponding to dS space) but also for the *negative* cosmological constant (corresponding to AdS space).

The self-gravitating compact boson shells constructed in our present work possess an empty dS-like or AdS-like interior region: $\hat{r} < \hat{r}_i$, and a Reissner-Nordström-dS or Reissner-Nordström-AdS exterior region: $\hat{r} > \hat{r}_o$.

In our future work, we also propose to consider the possibility of filling of the interior region of the boson shells with black holes, analogous to the study in Ref. [11]. It would also be interesting to extend our present studies of the charged compact boson star and boson shell solutions to other dimensions.

VII. ACKNOWLEDGMENT

We thank Jutta Kunz, Burkhard Kleihaus and James Vary for several helpful educative discussions and encouragements. We also like to extend our sincere thanks to the esteemed referee for his/her highly constructive comments and suggestions. This work was supported in part by the US Department of Energy under Grant No. DE-FG02-87ER40371 and by the US National Science Foundation under Grant No. PHY-0904782.

- [14] B. Hartmann, B. Kleihaus, J. Kunz, and I. Schaffer, Phys. Rev. D88, 124033 (2013), arXiv:1310.3632 [gr-qc].
- [15] S. Kumar, U. Kulshreshtha, and D. S. Kulshreshtha, Phys. Rev. D93, 101501 (2016), arXiv:1605.02925 [hep-th].
- [16] S. Kumar, U. Kulshreshtha, and D. Shankar Kulshreshtha, Class.Quant.Grav. 31, 167001 (2014).
- [17] S. Kumar, U. Kulshreshtha, and D. S. Kulshreshtha, Gen. Rel. Grav. 47, 76 (2015).
- [18] D. Astefanesei and E. Radu, Nucl.Phys. B665, 594 (2003), arXiv:gr-qc/0309131 [gr-qc].
- [19] E. Radu and B. Subagyo, Phys.Lett. B717, 450 (2012), arXiv:1207.3715 [gr-qc].
- [20] A. Prikas, Gen.Rel.Grav. 36, 1841 (2004), arXiv:hep-th/0403019 [hep-th].
- [21] Y. Brihaye, B. Hartmann, and S. Tojiev, Class. Quant. Grav. **30**, 115009 (2013), arXiv:1301.2452 [hep-th].
- [22] D. Pugliese, H. Quevedo, J. A. Rueda H., and R. Ruffini, Phys. Rev. D88, 024053 (2013), arXiv:1305.4241 [astro-ph.HE].

- [23] Y. Brihaye, V. Diemer, and B. Hartmann, Phys. Rev. D89, 084048 (2014), arXiv:1402.1055 [gr-qc].
- [24] O. Kichakova, J. Kunz, and E. Radu, Phys. Lett. B728, 328 (2014), arXiv:1310.5434 [gr-qc].
- [25] V. Dzhunushaliev, V. Folomeev, C. Hoffmann, B. Kleihaus, and J. Kunz, Phys. Rev. D90, 124038 (2014), arXiv:1409.6978 [gr-qc].
- [26] H. Arodz and J. Lis, Phys.Rev. D77, 107702 (2008), arXiv:0803.1566 [hep-th].
- [27] H. Arodz and J. Lis, Phys.Rev. D79, 045002 (2009), arXiv:0812.3284 [hep-th].
- [28] H. Arodz, J. Karkowski, and Z. Swierczynski, Acta Phys. Polon. B43, 79 (2012), arXiv:1201.2279 [hep-th].
- [29] J. M. Maldacena, Int. J. Theor. Phys. 38, 1113 (1999),
 [Adv. Theor. Math. Phys. 2, 231(1998)],
 arXiv:hep-th/9711200 [hep-th].
- [30] E. Witten, Adv. Theor. Math. Phys. 2, 253 (1998), arXiv:hep-th/9802150 [hep-th].
- [31] S. J. Brodsky, F.-G. Cao, and G. F. de Teramond, Commun. Theor. Phys. 57, 641 (2012), arXiv:1108.5718 [hep-ph].