Strongly Lensed Repeating Fast Radio Bursts as Precision Probes of the Universe

Zhengxiang Li¹, He Gao¹, Xuheng Ding², Guojian Wang¹, Bing Zhang^{3,4,5}

¹ Department of Astronomy, Beijing Normal University, Beijing 100875, China ² School of Physics and Technology, Wuhan University, Wuhan 430072, China ³ Department of Physics and Astronomy, University of Nevada, Las Vegas, NV 89154, USA ⁴ National Astronomical Observatories of China, Chinese Academy of Sciences, Beijing 100012, China ⁵ Department of Astronomy, School of Physics and Kavli Institute for Astronomy and Astrophysics, Peking University, Beijing 100871, China

Fast Radio bursts (FRBs) are bright transients with millisecond durations at \sim GHz frequencies and typical redshifts zprobably > 0.8. They are likely to be gravitationally lensed by intervening galaxies. Since in a strongly lensed FRB system, the time delay between images can be measured to extremely high precision because of the large ratio $\sim 10^9$ between the typical galaxy-lensing delay time $\sim \mathcal{O}(10 \text{ days})$ and the narrow width of the bursts $\sim \mathcal{O}(\text{ms})$, we propose accurate measurements of time delays between images of lensed FRBs as precision probes of the universe. Here we show that, within the flat ACDM model, the Hubble constant H_0 can be constrained with a sub-percent level ($\sim 0.91\%$) uncertainty from 10 such systems, which could be observed with the Square Kilometer Array (SKA) within < 30 years. More importantly, the cosmic curvature can be constrained to a precision of ~ 0.076 in a model-independent manner. Such a direct and model-independent constraint on the cosmic curvature will provide a stringent direct test for the validity of the cosmological principle and break the intractable degeneracy between the cosmic curvature and dark energy.

INTRODUCTION

Fast Radio bursts (FRBs) are bright transients with millisecond durations at \sim GHz frequencies, whose physical origin is subject to intense debate 1,2. Most FRBs are located at high galactic latitudes and have anomalously large dispersion measures (DMs). Attributing DM to an intergalactic medium origin, the corresponding redshifts z are typically > 0.8. Up to now, more than 30 FRBs have been published 3. One of them, FRB 121102, shows a repeating feature 4. The repetition of FRB 121102 enables high-time-resolution radio interferometric observations to directly image the bursts, leading to the localization of the source in a star-forming galaxy at z=0.19273with sub-arcsecond accuracy ⁵. The cosmological origin of the repeating FRBs is thus confirmed. For other FRBs, although no well-established evidence being published, they are also strongly suggested to be of a cosmological origin, due to their all-sky distribution and their anomalously large values of dispersion measures (DM) 2. It is possible that all FRBs might be repeating, and only the brightest ones are observable. On the other hand, it is also possible that repeating and non-repeating FRBs may originate from different progenitors ⁶. Interestingly, these transient radio sources are likely lensed from small to large scales, e.g., through plasma lensing in their host galaxies 7, gravitational microlensing by an isolated and extragalactic stellar-mass compact object 8,9 , and strong gravitational lensing by an intervening galaxy 10,11 . Here we only focus on the possibility of strongly gravitationally lensed FRBs and their applications to conduct cosmography. Therefore, in our following analysis, "lensed FRBs" only refers to the case that an FRB is strongly gravitationally lensed by an intervening galaxy. For a lens galaxy with the mass of dark matter halo $\sim 10^{12} M_{\odot} h^{-1}$ (h is the Hubble constant in units of 100 $\rm km~s^{-1}~Mpc^{-1}$), the typical time delay and angular separation between different images of lensed FRBs are $\sim \mathcal{O}(10 \text{ days})$ and of the order arcseconds, respectively. These multiple images of lensed FRBs cannot be resolved by radio survey telescopes since their typical angular resolution is of the order of 10 arcminutes. Therefore, a lensed non-repeating FRB source may be observed as a repeating FRB source, showing two to four bursts with respective time delays of several days. The DM value and the scatter-broadening of each burst could be slightly or even significantly different from each other depending on the plasma properties along different lines of sight (LOS). It is therefore difficult to identify the lensed nonrepeating FRBs. However, if a repeating FRB is strongly lensed by an intervening galaxy, a series of image multiplets from the same source will exhibit a fixed pattern in their mutual time delays, appearing over and over again as we detect the repeating bursts ¹¹. Observations of FRB 121102 in radio and its counterpart in optical indicate that this repeater is not lensed (no intervening lens galaxy or multiple images of the host are observed) and the intrinsic repetition happens randomly. Therefore, a fixed temporal pattern associated with a future repeating FRB source would be a smoking-gun signature that it is stronglylensed. Each burst emitted from the source would travel through different paths to reach to the observer with time delays. If these lensed bursts can be imaged, they should appear as different images in the sky. Their spectra and lightcurves might be slightly different from each other because of different paths they traveled through, so that the morphology of bursts may not be the main feature to identify lensed FRBs. For a series of randomlygenerated repeating bursts, the intrinsic time difference between each two adjacent bursts should be the same for all lensed (two or four) images. Therefore, a fixed time pattern of all the repeating bursts is the most robust evidence for identifying a lensed FRB system. Once a survey telescope registered a fixed time pattern repeating two or four times with a delay $\sim \mathcal{O}(10 \text{ days})$, one could then employ more powerful radio telescopes such as Very Large Array (VLA) or the future SKA to observe more repetitions and resolve multiple images of the bursts. Meanwhile, one could observe the source using optical and near-IR telescopes to identify an intervening lens galaxy near the LOS as well as the multiple images of the host galaxy (Einstein ring or arcs) with angular separations of the order of arcseconds. If the image locations in both radio and optical (or near-IR) bands match each other, in combination with the fixed time delay repetition pattern mentioned above, a lensed FRB system can be confirmed and the host and the lens galaxies identified.

Current FRB observations suggest a sufficiently high all-sky FRB rate of $\sim 10^3 - 10^4$ per day ^{?,2}. Upcoming surveys such as

the Swinburne University of Technology's digital backend for the Molonglo Observatory Synthesis Telescope array (UTMOST) 13 , the Hydrogen Intensity and Real-time Analysis eXperiment (HIRAX) 14 , the Canadian Hydrogen Intensity Mapping Experiment (CHIME) $^{?}$, and especially the SKA project 16 will map a considerable fraction of the sky with a detection rate of FRBs of >100 per day 17 . For an FRB happening at $z\gtrsim1$, the probability for it to be strongly lensed is \sim a few $\times10^{-4}$ 18 . As a result, future radio surveys, such as SKA, will have the ability to discover >10 strongly lensed FRBs per year $^{9-11}$. According to the current data, at least 3% (1/30) observed FRBs are repeating FRBs. With a conservative estimate, \sim 10 strongly lensed repeating FRBs are expected to be accumulated within <30 years with the operation of SKA.

Owing to the small ratio ($\sim 10^{-9})$ between the the short duration of each burst $\sim \mathcal{O}(\text{ms})$ and the typical galaxy-lensing delay time $\sim \mathcal{O}(10$ days), time delays between images of these systems can be measured to great precision. Moreover, due to overwhelmingly accurate localizations of lensed FRB images from deep VLA observations (or future SKA observations) and clean high-resolution images of the host galaxy without a dazzling active galactic nucleus (AGN), the mass profile of the lens can be also modeled with high precision. Therefore, we propose that lensed FRB systems can be a powerful probe for studying cosmology. Lensing theory predicts that the difference in arrival time between image A and image B, i.e. the "time delay" $\Delta\tau_{\rm AB}$, is expressed as

$$\Delta \tau_{\rm AB} = \frac{\Delta \Phi_{\rm AB}}{c} D_{\Delta t} = \frac{\Delta \Phi_{\rm AB}}{c} \cdot (1 + z_l) \frac{D_l^{\rm A} D_s^{\rm A}}{D_{ls}^{\rm A}}, \tag{1}$$

where $\Delta\Phi_{\rm AB}$ is the Fermat potential difference between the two image positions, c is the speed of light, $D_{\Delta t}$, the so-called "time delay distance", is just a multiplicative combination of the three angular diameter distances (D_l^A : from the observer to the lens, $D_s^{\rm A}$: from the observer to the source, $D_{ls}^{\rm A}$: from the lens to the source), z_l is the redshift of lens. This quantity has the dimension of distance and is inversely proportional to the Hubble constant, H_0 , which sets the age and length scale for the present universe and is one of the most important parameter for cosmology. Therefore, the time delay distance $D_{\Delta t}$ is primarily sensitive to H_0 and that measured from lensed quasar systems has been used to measure the Hubble constant. Moreover, the relations among these three angular diameter distances is highly dependent on the geometric properties of the space. We introduce dimensionless comoving angular diameter distances, $d_l \equiv d(0, z_l) \equiv (1+z_l)H_0D_l^A/c, d_s \equiv d(0, z_s) \equiv (1+z_s)H_0D_s^A/c,$ and $d_{ls} \equiv d(z_l, z_s) \equiv (1+z_s)H_0D_{ls}^{\rm A}/c$ (z_s is the redshift of source), to illustrate this. For example, qualitatively and intuitively, $d_{\rm s}$ is greater, equal to, or smaller than $d_{\rm l}+d_{\rm ls}$ if the space is open, flat, or closed, respectively (see Methods section for quantitative details). Therefore, in combination with distances from type Ia supernova (SNe Ia) observations, the time delay distance can be used to directly measure the spatial curvature Ω_k in a cosmological-model-independent manner. Decades of observations have ushered in the era of precision cosmology. The flat Λ CDM model is found to be consistent with essentially all the conservational constraints. Yet recent direct local-distanceladder measurements of H_0 have reached a 2.4% precise measurement: $H_0 = 73.24 \pm 1.74 \text{ km s}^{-1} \text{ Mpc}^{-1}$, which greatly increased the tension with respect to the latest Planck-inferred value $(H_0 = 67.27 \pm 0.66 \text{ km s}^{-1} \text{ Mpc}^{-1})^{20}$ to 3.4 σ . Lensed FRBs, as a powerful probe and completely independent dataset based on a different physical phenomenon, would provide com-

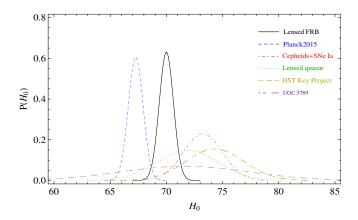


Figure 1 | Probability distribution functions (PDFs) of the Hubble constant constrained from 10 lensed FRBs and some other currently available observations. Besides the result obtained from 10 lensed FRB systems in this work (the black solid line), from top to bottom the lines represent H_0 inferred from the Planck satellite CMB measurements (67.27 \pm 0.66 km s $^{-1}$ Mpc $^{-1}$) 20 , local distance measurements (73.24 \pm 1.74 km s $^{-1}$ Mpc $^{-1}$) 19 , time-delay cosmography of strongly lensed quasars (71.9 $^{+2.4}_{-3.0}$ km s $^{-1}$ Mpc $^{-1}$) 21 , distance measurements from the Hubble Space Telescope (HST) key project (74.3 \pm 2.6 km s $^{-1}$ Mpc $^{-1}$) 26 , and VLBI observations of water masers orbiting within the accretion disc of UCG 3789 (71.6 \pm 5.7 km s $^{-1}$ Mpc $^{-1}$) 27 , respectively.

plementary information and therefore are of vital importance to clarify this issue.

RESULTS

In order to investigate the constraining power of lensed FRBs on some fundamental cosmological parameters, we perform a series of simulations with the proper inputs in the following three aspects (see Methods section for details): i) the redshift distribution of incoming FRBs; ii) for a source at redshift z_s , the lens redshift z_l to produce the maximal differential lensing probability; iii) the uncertainty of each factor contributing to the accuracy of time delay distance measurement. Since the time delay distance is very sensitive to the Hubble constant, we estimate the constraining power on H_0 by simulating 10 lensed FRBs in the flat Λ CDM with the matter density being fixed as $\Omega_m=0.3.$ With the assumed fiducial model (flat $\Lambda {\rm CDM}$ model with $H_0=70~{\rm km~s^{-1}~Mpc^{-1}}$ and $\Omega_m=0.3$) and three factors outlined above specified, we perform 10000 simulations each containing 10 lensed FRB systems and obtain the probability distribution of the estimated H_0 . Two different redshift distributions, $N_{\text{const}}(z)$ and $N_{\text{SFH}}(z)$, are considered (see Methods section for details). They do not lead to significant differences in the constraint on H_0 and consistently give stringent constraints with a $\sim 0.91\%$ uncertainty. Results are shown in Figure 1. It is suggested that compared to the currently available results, ~ 10 lensed FRBs will have obvious predominance in precision in constraining H_0 . For instance, it improves by a factor ~ 5 with respect to the current state-of-the-art case of lensed quasars 21.

In addition to constraining the Hubble constant within the flat Λ CDM model, one can also give a model-independent estimate of the cosmic curvature using lensed FRBs. The spatial curvature of the universe is one of the most fundamental parameters. On one hand, estimating the curvature is a robust way to test the assumption that the universe is exactly described by the homogeneous and isotropic Friedmann-Lemaître-Robertson-Walker (FLRW) metric 22 . On the other hand, the spatial curvature is also closely related to some other important problems such as

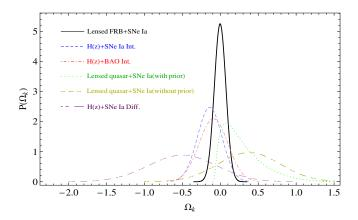


Figure 2 | Model independent probability distribution functions (PDFs) of the cosmic curvature estimated from 10 lensed FRBs and some other currently available observations. Besides the result obtained from 10 lensed FRB systems in this work (the black solid line), from top to bottom the lines are Ω_k inferred from the integral method with expansion rate (i.e., the Hubble parameter H(z)) and SNe Ia observations $(-0.140\pm0.161)^{28}$, the integral method with expansion rate and BAO observations $(-0.09\pm0.19)^{29}$, distance sum rule with the prior $\Omega_k > -0.1$ $(0.25^{+0.72}_{-0.33})^{24}$, distance sum rule without the prior $\Omega_k > -0.1$ $(-0.38^{+1.01}_{-0.84})^{24}$, and the differential approach with the expansion rate and SNe Ia observations $(-0.50^{+0.54}_{-0.36})^{30}$, respectively.

the evolution of the universe and the nature of dark energy 23. Recently, the sum rule of distances along null geodesics of the FLRW metric was put forward as a consistency test for the validity of the homogeneous and isotropic background ²⁴. More recently, with an upgraded distance sum rule, time delay distance measurements from lensed guasars were proposed to test the FLRW metric and estimate the cosmic curvature (see Methods section for details) 25 . Here in combination with ~ 4000 type la supernova observations from the near future Dark Energy Survey (DES), we examine the ability of the lensed FRBs for constraining the cosmic curvature. We find that the constraints from lensed FRBs with the two considered redshift distributions are very similar and the spatial curvature parameter can be constrained to a precision of ~ 0.076 . Results from lensed FRBs and other currently available model-independent methods are presented in Figure 2. Again, in this model-independent domain, lensed FRBs are the most promising tools for constraining the cosmic curvature. Moreover, the precision of the results from lensed FRBs potentially approaches that inferred from the Planck satellite observations within the standard Λ CDM model, where $\Omega_k = -0.004 \pm 0.015$ was obtained ²⁰.

DISCUSSION

Here we propose strongly lensed repeating FRBs as a precision cosmological probe. Representatively, we investigate the constraining power of lensed FRB systems observed in the near future on two of the most important cosmological parameters, Hubble constant H_0 and cosmic curvature Ω_k . For H_0 , we obtain that it can be constrained with a relative $\sim 0.91\%$ uncertainty from 10 lensed FRB systems. This promising constraint with sub-percent uncertainty level suggests that lensed FRBs, as a powerful probe and completely independent dataset based on a different physical phenomenon, would provide complementary information and therefore are of vital importance to clarify the tension between the latest Planck-inferred H_0 and the one from direct local-distance-ladder observations. For Ω_k , it can be constrained to a precision of ~ 0.076 from 10 lensed FRB

systems in a model-independent way on the basis of the distance sum rule. This result is the most precise one in the field of model-independent estimations for the cosmic curvature. On one hand, such a direct and model-independent constraint on the cosmic curvature will provide a stringent direct test for the validity of the Friedmann-Lemaître-Robertson-Walker metric and break the intractable degeneracy between the cosmic curvature and dark energy, offering the opportunity in investigating the nature of dark sectors of the universe. On the other hand, having model-dependent and direct measurements of the same quantity is of utmost importance. In the absence of significant systematic errors, if the standard cosmological model is the correct one, indirect (model-dependent) and direct (model-independent) constraints on this parameter should be consistent. If they were significantly inconsistent, this would provide evidence of physics beyond the standard model or unaccounted systematic errors. Strongly lensed FRBs can help to reach such a goal.

METHODS

In order to examine the potential of using lensed FRBs as cosmological probes, three related aspects need to be addressed: i) the redshift distribution of the incoming FRBs; ii) for a source at redshift z_s , the lens redshift z_l to produce the maximal differential lensing probability; iii) the uncertainties of different factors contributing to the accuracy of time delay distance measurements. We discuss these three items one by one. In addition, we also introduce the distance sum rule for estimating the cosmic curvature.

FRB redshift distribution We consider two possible scenarios suggested in 9 . The first one invokes a constant comoving number density, so that the number of FRBs in a shell of width dz at redshift z is proportional to the comoving volume of the shell $dV(z)^{-31}$. By introducing a Gaussian cutoff at some redshift $z_{\rm cut}$ to represent an instrumental signal-to-noise threshold, the constant-density distribution fuction $N_{\rm const}(z)$ is expressed as

$$N_{\text{const}}(z) = \mathcal{N}_{\text{const}} \frac{\chi^2(z)}{H(z)(1+z)} e^{-D^{L^2}(z)/[2D^{L^2}(z_{\text{cut}})]}, \quad (2)$$

where $\chi(z)$ is the comoving distance and $D^{\rm L}$ is the luminosity distance. $\mathcal{N}_{\rm const}$ is a normalization factor to ensure that the integration of $N_{\rm const}(z)$ is unity and H(z) is the Hubble parameter at redshift z. The second distribution requires that FRBs follow the star-formation history (SFH) 13 , so that

$$N_{\rm SFH}(z) = \mathcal{N}_{\rm SFH} \frac{\dot{\rho}_*(z)\chi^2(z)}{H(z)(1+z)} e^{-D^{\rm L}^2(z)/[2D^{\rm L}^2(z_{\rm cut})]}, \quad (3)$$

where $\mathcal{N}_{\mathrm{SFH}}$ is the normalization factor and is chosen to have $N_{\mathrm{SFH}}(z)$ integrated to unity. The density of star-formation history is parametrized as

$$\dot{\rho}_*(z) = h \frac{\alpha + \beta z}{1 + (z/\gamma)^{\delta}},\tag{4}$$

with $\alpha=0.017,~\beta=0.13,~\gamma=3.3,~\delta=5.3,$ and $h=0.7^{32,33}.$ For redshifts of currently available FRBs, different from previous estimation using a simple relataion between DM and z proposed by loka 34 , we re-estimate them with a more precise DM-z relation given in $^{35}.$ It is found that the inferred z values are systematically greater than previously estimated ones, which are typically >0.8 and with several FRBs having z>1 even after properly subtracting the DM contribution from the FRB host. In this case, for these two FRB distribution functions, a cutoff $z_{\rm cut}=1$ is chosen to match redshifts of currently detected events. In our

analysis, $N_{\rm const}$ and $N_{\rm SFH}$ are employed to investigate whether cosmological implications from lensed FRBs are dependent on the assumed redshift distributions.

Lensing probability According to the lensing theory $^{36},$ the probability for a distant source at redshift z_s lensed by an intervening dark matter halo is

$$P = \int_0^{z_s} dz_l \frac{dD^{\rm p}}{dz_l} \int_0^\infty \sigma(M, z_l) n(M, z_l) dM, \tag{5}$$

where dD^{p}/dz_{l} is the proper distance interval, $\sigma(M,z_{l})$ is the lensing cross-section of a dark matter halo with its mass and redshift being M and z_{l} , respectively, $n(M,z_{l})dM$ is the proper number density of the deflectors with masses between M and M+dM. For a singular isothermal sphere (SIS) lens, the cross-section producing two images with a flux ratio being smaller than a given threshold r is 37

$$\sigma(< r) = 16\pi^{3} \left(\frac{\sigma_{v}}{c}\right)^{4} \left(\frac{r-1}{r+1}\right)^{2} \left(\frac{D_{l}^{A} D_{ls}^{A}}{D_{s}^{A}}\right)^{2}, \tag{6}$$

where σ_v is the velocity dispersion. Moreover, the comoving number density of dark matter halos within the mass range (M, M+dM) at redshift z is

$$n(M,z)dM = \frac{\rho_0}{M}f(M,z)dM,\tag{7}$$

where ρ_0 is the present value of the mean mass density in the universe, and f(M, z)dM is the Press-Schechter function ³⁸. For any FRB at redshift z_s following the distribution $N_{
m const}$ or $N_{
m SFH}$, we determine the lens redshift z_l by maximizing the differential lensing probability, dP/dz. Assuming an SIS-like lens halo of mass $M = 10^{12} M_{\odot} h^{-1}$ ($h = H_0/100 \text{ km s}^{-1} \text{ Mpc}^{-1}$) and $r \le 5$, the function of the lens redshift z_l producing the maximal differential lensing probability with respect to the source reshift z_s was shown in Figure 2 of ¹⁰. In our analysis, this function is used to determine the lens redshift z_l for any given source at redshift z_s . Uncertainty contribution In order to estimate the time delay distance from individual lensing systems for an accurate cosmography, as suggested in Equation (1), it has been recognized that three key analysis steps should be carried out 39,40: i.e., 1) time delay measurement, 2) lens galaxy mass modeling which can be used to predict the Fermat potential differences, 3) and the line of sight (LOS) environment modeling, which is adopted to account for the weak lensing effects due to massive structures in the lens plane and along the LOS.

The differences in the arrival time between images can be precisely measured for a lensed FRB system since the short duration of each burst $\sim \mathcal{O}(\text{ms})$ is much smaller $(\sim 10^{-9})$ than the typical galaxy-lensing time delay $\sim \mathcal{O}(10$ days). Therefore, errors of time delay measurements for lensed FRBs are negligible. Compared to the best 3% uncertainty of time delay measurements in traditional lensed quasars $^{21,41},$ the precision for the case of FRBs is greatly improved.

For the lens galaxy mass modeling, it requires a high-resolution, good-quality image of the lensed host galaxy and accurate localizations of the lensed FRB images. The advantage of a lensed FRB system is that it does not have a bright AGN, so that clean host images can be obtained before or after FRB. In practice, once a strongly lensed repeating FRB is identified by a large field-of-view radio survey program (e.g. CHIME), images of the lensed FRBs can be accurately localized from the deep follow-up observations with VLBI or SKA. High-quality optical images of the host galaxy can be obtained from follow-up facilities such as HST or the near future James Webb Space Telescope

(JWST), which can be used to study the mass distribution of the deflector with lens modeling techniques.

In order to quantitatively estimate the uncertainty level of lens modeling from integrated lensed host image without a dazzling AGN, we carry out a series of simulations. First, we generate mock lensed images following the industrial standard as introduced in ^{21,42}. Specifically, in our simulation, the Sérsic profile ⁴³ is used to describe light profiles of the source (background) and the lens (foreground) galaxies. For lens mass profile, it is assumed to follow the power-law mass distribution of elliptical galaxies. Images are supposed to be observed by HST using the Wide Field Camera 3 (WFC3) IR channel in the F160W band. The settings related to the quality of mock images, such as the exposure time and drizzling process, are chosen based on the H0LiCOW program. Even though, in the simulation, FRB is nonluminous in optical/IR band and thus does not contribute any light to the surface brightness of images, locations of FRB images are considered to calculate the difference of the Fermat potential between each point source in the image plane. The final simulated image is shown in Fig. 3 (left panel). We apply a Monte Carlo Markov Chain (MCMC) approach to find the best fit parameters (and parameter uncertainty) for the light and mass profiles of the source and lens galaxies, by fitting the mock image with Glafic 44. The best-fit and the residual maps are shown in the middle and the right panel of Fig. 3, respectively. We then calculate the differences of Fermat potentials between each pair of images based on the fitting results and plot their contours together with the slope of the power-law lens mass profile and the Einstein radius $R_{\rm ein}$ (see Fig. 4). There appears to be an obvious degeneracy between the slope of the power-law mass profile γ and the Fermat potential differences ($\Delta\Phi_{\rm BA}, \Delta\Phi_{\rm CA}$, and $\Delta\Phi_{\mathrm{DA}}$), which is understandable since the latter are derived from the fitting results and theoretically the mass slope γ determines the lens mass distribution and thus determines the Fermat potential distribution (see Eq. (38) in ⁴⁵). Additional observational information, such as stellar velocity dispersion of the lens galaxy, can be possibly collected for providing complementary constraints on γ and thus are helpful for reducing uncertainties of Fermat potential differences. More importantly, as suggested in Fig. 4, the uncertainty of Fermat potential difference between two point sources is about 1%. In time-delay cosmography, the concerned parameters, such as H_0 and Ω_k , are inferred based on the combination of time delay and Fermat potential difference between each pair of images. For a quadruply lensed system, we find that the uncertainty from lens modeling on cosmological parameters (H_0 and Ω_k) inference is 0.8%. Here we choose a power-law model to fit the lens mass profile. In the literature, it has been noted that adopting the power-law mass distribution as a specific prior might lead to a potential bias due to mass-sheet degeneracy⁴⁶⁻⁴⁸. However, it also has been argued that such a bias could be reduced by carefully taking into account kinematic constraints and additional sources of systematic uncertainty 48. We want to point out here that this 0.8% uncertainty level is valid when fitting the lens with a correct parameterized model (i.e., we generate the mock image with power-law lens mass profile and fit the image also with a power-law model). Incorrectness of the lens model would lead to potential bias in the inference of H_0 . where greater deviation of the models leading to more significant bias. For instance, when we use the "Jaffe" model 50,51 to fit the mock lensing system shown in the left panel of Fig. 3 where a power-law profile is considered, we even find 6% - 10% bias in the inference of H_0 . In practice, fortunately, high quality optical/IR image of the source-lens system could help us to avoid

choosing obviously wrong models. To briefly demonstrate this, we use the power-law profile to simulate the lens arc but use the "Jaffe" mass model (i.e., a wrong model) to fit the mock arc. We find that when the exposure time is longer than 5000 seconds, the χ^2 (Chisq) map for the "Jaffe" model starts to be prominent (see Fig. 5) and the reduced χ^2 values are much larger than the power-law ones (see Fig. 6). This simple test demonstrates that the performance of different lens models could be distinguished when the quality of observed images is high enough (e.g., the exposure time is longer than 5000 seconds with the HST). For current available systems studied by the H0LiCOW program, the typical exposure time with the HST is $\sim\,10^4~\text{seconds}^{-21}$. It is reasonable to expect that for each interesting lensed FRB system, extremely high quality images can be obtained from the HST or the near future JWST to distinguish among different lens models. Moreover, to mitigate such a potential bias, different parameterized models are often adopted so that a joint-consistent inference could be achieved. For example, in H0LiCOW IV 49, besides the power-law model, some other popular mass models were also adopted and resulted in consistent inferences with the power-law ones (see Fig. 9 therein). Overall, we conclude that for the near future lensed FRB systems of great interest, lens mass modeling would contribute an uncertainty at a 0.8% level.

The last ingredient of uncertainty contribution for time delay cosmography is the one from LOS environment modeling. The distribution of mass external to the lens, such as that associated with galaxies which are close in projection to the lens system along the LOS, affects the time delays between lensed images. An external convergence ($\kappa_{\rm ext}$) can be absorbed by the lens and source model leaving the fits to observables of a lens system (i.e., image positions, flux ratios for point sources, and the image shapes for extended sources) unchanged, but the predicted time delays altered by a factor of $(1 - \kappa_{\rm ext})$. Consequently, the true $D_{\Delta t}$ is related to the modeled one via $D_{\Delta t} = D_{\Delta t}^{\text{model}}/(1 - \kappa_{\text{ext}})$. For the lens HE 0435-1223 ⁵², by using various combinations of relevant informative weighing schemes for the galaxy counts 53 and ray-tracing through the Millennium Simulation 54, it was found that the most robust estimate of κ_{ext} has a median value $\kappa_{\rm ext}^{\rm med} = 0.004$ and a standard deviation $\sigma_{\kappa} = 0.025$, which corresponds to a 2.5% uncertainty on the time delay distance ⁵⁵. More recently, using deep *r*-band images from Subaru-Suprime-Cam and an inpainting technique and Multi-Scale Entropy filtering algorithm, a weak gravitational lensing measurement of the external convergence along the line of sight to HE 0435-1223 has achieved $\kappa_{\rm ext} = -0.012^{+0.020}_{-0.013}$, which corresponds to $\sim 1.6\%$ uncertainty on the time delay distance ⁵⁶. Furthermore, the distribution of $\kappa_{\rm ext}$ is robust to choices of weights, apertures, and flux limits, up to an impact of 0.5% on the inferred time delay distance ⁵⁷. Here we assume that for lensed FRBs systems, LOS environment contributes a systematic uncertainty at an averaged 2% level to the inferred time delay distance, with expecting that every lensed FRB system is given enough attention by the community so that we can combine auxiliary follow-up data from facilities at different wavelengths and other available simulations with convergence maps. It is still worth noticing that larger LOS systematic uncertainty could lead to larger error bars of cosmological parameters. In addition to the distribution of mass external to the lens, the mass distribution in the outskirt of the lens halo, in which there are little optical light traces, might lead to errors in the inferred time delay distance at the percent level and it was shown that weak gravitational lensing and simulations may help to reduce these uncertainties ⁵⁸.

Distance sum rule In a homogeneous and isotropic universe

with maximum symmetry, the spacetime is described by the FLRW metric

$$ds^{2} = -c^{2}dt^{2} + a^{2}(t)\left(\frac{dr^{2}}{1 - Kr^{2}} + r^{2}d\Omega^{2}\right),$$
 (8)

where a(t) is the scale factor and K is a constant relating to the geometry of three dimensional space. In this metric, the dimensionless comoving angular diameter distance of a source at redshift z_s as observed at redshift z_l is written as

$$d(z_l, z_s) = \frac{1}{\sqrt{|\Omega_k|}} S_K \left(\sqrt{|\Omega_k|} \int_{z_l}^{z_s} \frac{\mathrm{d}x}{E(x)} \right), \tag{9}$$

where

$$S_K(X) = \begin{cases} \sin(X) & \Omega_k < 0 \\ X & \Omega_k = 0 \\ \sinh(X) & \Omega_k > 0, \end{cases}$$
(10)

 $\Omega_k \equiv -K/H_0^2 a_0^2~(a_0=a(0)$ is the present values of the scale factor and the Hubble parameter $H=\dot{a}/a$), and $E(z)\equiv H(z)/H_0$. In addition, we respectively denote $d(z)\equiv d(0,z),~d_l\equiv d(0,z_l),~d_s\equiv d(0,z_s),~$ and $d_{ls}\equiv d(z_l,z_s).~$ If the relation between the cosmic time t and redshift z is a single-valued function and d'(z)>0, these distances in the FLRW frame are connected via a simple sum rule 59

$$d_{ls} = d_s \sqrt{1 + \Omega_k d_l^2} - d_l \sqrt{1 + \Omega_k d_s^2}.$$
 (11)

Apparently, the distances can be simply added together in a spatially flat universe. Notice that one has $d_s>d_l+d_{ls}$ or $d_s< d_l+d_{ls}$ for $\Omega_k>0$ or $\Omega_k<0$, respectively. Furthermore, Equation (11) can be rewritten as

$$\frac{d_{ls}}{d_s} = \sqrt{1 + \Omega_k d_l^2} - \frac{d_l}{d_s} \sqrt{1 + \Omega_k d_s^2}.$$
 (12)

Recently, on the basis of Equation (12), a model-independent consistency test for the FLRW metric was discussed by comparing the distance ratios d_{ls}/d_s measured from strongly lensed quasar systems with distances measured from SNe la observations²⁴. More recently, we upgraded the distance sum rule and rewrote it as 25

$$\frac{d_{ls}}{d_l d_s} = T(z_l) - T(z_s),\tag{13}$$

where

$$T(z) = \frac{1}{d(z)}\sqrt{1 + \Omega_k d^2(z)},\tag{14}$$

to test the FLRW metric and estimate the cosmic curvature with time delay distance measurements.

Statistical analysis. In order to estimate constraining power from 10 lensed FRB systems, we propagate the relative uncertainties of time delay $(\delta \Delta \tau = 0)$, Fermat potential difference $(\delta \Delta \Phi = 0.8\%)$, and line of sight contaminations $(\delta \kappa_{\rm ext} = 2\%)$ to the relative uncertainty of $D_{\Delta t}$, and then to the (relative) uncertainties of cosmological parameters: $(\delta \Delta t, \delta \Delta \Phi, \delta \kappa_{\rm ext}) \sim \delta D_{\Delta t} \sim (\delta H_0, \sigma_{\Omega_k})$. Then we perform Markov Chain Monte Carlo (MCMC) minimization of the following χ^2 objective function:

$$\chi^{2} = \sum_{i=1}^{10} \left(D_{\Delta t,i}^{\text{th}}(z_{d,i}, z_{s,i}; \mathbf{p}) - D_{\Delta t,i}^{\text{sim}} \right)^{2} / \sigma_{D_{\Delta t,i}}^{2},$$
(15)

where $D_{\Delta t}^{\rm th}$ is the theoretical time delay distance in the assumed cosmological model or from the combination of distance sum rule

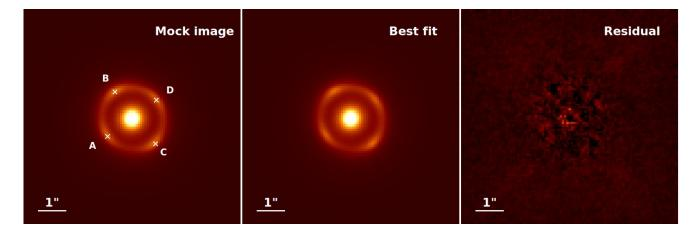


Figure 3 | Left: Simulation results based on HST, WFC3/F160w with image drizzled to 0.08". Middle: Best-fit image. Right: Residual map.

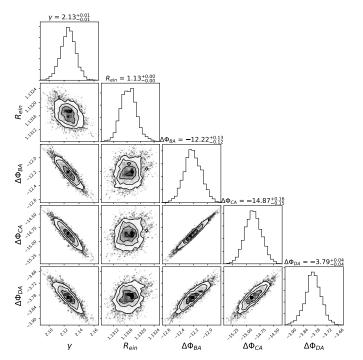


Figure 4 | The contours of parameters inferred from the MCMC technique. The demonstrated parameters are the Einstein radius $R_{\rm ein}$ (in units of arcsecond), power-law mass profile slope γ and differences of Fermat potentials between each pair of images. Note that Fermat potentials have not units, and we have re-scaled their values to better present the uncertainty level.

and SNe Ia observations, while $D_{\Delta t}^{\rm sim}$ is the corresponding simulated distance with its uncertainty is $\sigma_{D_{\Delta t,i}} = \delta D_{\Delta t,i} D_{\Delta t,i}$. ${\bf p}$ represents cosmological parameters (H_0,Ω_k) to be constrained and they are sampled in ranges $H_0 \in [0,150], \ \Omega_k \in [-1,1]$.

we perform 10000 simulations each containing 10 lensed FRB systems. For each dataset, we carry out the above-mentioned MCMC minimization to obtain the best-fit value of correponding parameters. Then we plot the probability distributions of the best-fit H_0 and Ω_k in Figure 1 and Figure 2, respectively. **Data availability.** The data that support the findings of this study are available from the corresponding author upon request.

- Lorimer, D.R., et al. A Bright Millisecond Radio Burst of Extragalactic Origin. Science 318, 777 (2007)
- Thornton, D., et al. A Population of Fast Radio Bursts at Cosmological Distances. Science 341, 53 (2013)
- 3. Petroff, E., et al. FRBCAT: The Fast Radio Burst Catalogue. Publications of the Astronomical Society of Australia 33, e045 (2016)
- 4. Spitler, L. G., et al. A repeating fast radio burst. Nature 531, 202 (2016)
- Chatterjee, S., et al. A direct localization of a fast radio burst and its host. Nature 541, 58 (2017)
- Palaniswamy, D., Li, Y. & Zhang, B., Are There Multiple Populations of Fast Radio Bursts? Astrophys. J. Lett., 854, 1 (2017)
- Cordes, J. M., et al. Lensing of Fast Radio Bursts by Plasma Structures in Host Galaxies. Astrophys. J. 842, 35 (2017)
- Zheng, Z., et al. Probing the intergalactic medium with fast radio bursts. Astrophys. J. 797, 71 (2014)
- 9. Muñoz, J. B., *et al.* Lensing of Fast Radio Bursts as a Probe of Compact
- Dark Matter. *Physical Review Letters* 117, 091301 (2016)
 Li, C., Li, L., Constraining fast radio burst progenitors with gravitational lensing. *Science China Physics, Mechanics, and Astronomy* 57, 1390 (2014)
- Dai, L., Lu, W., Probing motion of fast radio burst sources by timing strongly lensed repeaters. *Astrophys. J.* 847, 19 (2017)
- Champion et al. (2016)]champion16 Champion, D. J., et al. Five new fast radio bursts from the HTRU high-latitude survey at Parkes: first evidence for two-component bursts. Monthly Notices of the Royal Astronomical Society 460. L30 (2016)
- Caleb, M., et al. Fast Radio Transient searches with UTMOST at 843 MHz. Monthly Notices of the Royal Astronomical Society 458, 718 (2016)
- Newburgh, L. B., et al. HIRAX: a probe of dark energy and radio transients. Ground-based and Airborne Telescopes VI 9906, 99065X (2016)
- Bandura et al. (2014)]bandura14 Bandura, K., et al. Canadian Hydrogen Intensity Mapping Experiment (CHIME) pathfinder. Ground-based and Airborne Telescopes V 9145, 914522 (2014)
- Macquart, J. P., et al. Fast Transients at Cosmological Distances with the SKA. Advancing Astrophysics with the Square Kilometre Array (AASKA14), 55 (2015)
- Fialkov, A., Loeb, A., A Fast Radio Burst Occurs Every Second throughout the Observable Universe. Astrophys. J. Lett. 846, L27 (2017)
- Hilbert, S., et al. Strong-lensing optical depths in a ΛCDM universe II.
 The influence of the stellar mass in galaxies. Monthly Notices of the Royal Astronomical Society 386, 1845 (2008)
- Riess, A. G., et al. Determination of the Local Value of the Hubble Constant. Astrophys. J. 826, 56 (2016)
- Ade, P. A. R., et al. Planck 2015 results XIII. Cosmological parameters. A&A 594, A13 (2016).
- Suyu, S. H., et al. HOLiCOW I. H₀ Lenses in COSMOGRAIL's Well-spring: program overview. Monthly Notices of the Royal Astronomical Society 468, 2590 (2017)
- Clarkson, C., et al. A General Test of the Copernican Principle. Physical Review Letters 101, 011301 (2008)
- Clarkson, C., et al. Dynamical dark energy or simply cosmic curvature? *Journal of Cosmology and Astroparticle Physics* 8, 011 (2007)
- Räsänen, S., et al. New Test of the Friedmann-Lemaître-Robertson-Walker Metric Using the Distance Sum Rule. Physical Review Letters 115, 101301 (2015)

- 25. Liao, K., *et al.* Test of the FLRW Metric and Curvature with Strong Lens Time Delays. *Astrophys. J.* **839**, 70 (2017)
- Freedman, W. L., et al. Carnegie Hubble Program: A Mid-Infrared Calibration of the Hubble Constant. Astrophys. J. 758, 24 (2012)
- Reid, M. J., et al. The Megamaser Cosmology Project: IV. A Direct Measurement of the Hubble Constant from UGC 3789. Astrophys. J. 676, 154 (2013)
- Li, Z., et al. Model-independent Estimations for the Cosmic Curvature from Standard Candles and Clocks. Astrophys. J. 833, 240 (2016)
- Yu, H., Wang, F.-Y., New Model-independent Method to Test the Curvature of the Universe. Astrophys. J. 828, 85 (2016)
- Mörtsell, E., Jönsson, J., A model independent measure of the large scale curvature of the Universe. Preprint at https://arxiv.org/abs/1102.4485 (2011)
- Oppermann, N., Connor, L., Pen, U. L., The Euclidean distribution of fast radio bursts. *Monthly Notices of the Royal Astronomical Society* 461, 984 (2016)
- 32. Cole, S., et al. The 2dF galaxy redshift survey: near-infrared galaxy luminosity functions. *Monthly Notices of the Royal Astronomical Society* 326, 255 (2001)
- Hopkins, A. M., Beacom, J. F., On the Normalization of the Cosmic Star Formation History. Astrophys. J. 651, 142 (2006)
- Ioka, K., The Cosmic Dispersion Measure from Gamma-Ray Burst Afterglows: Probing the Reionization History and the Burst Environment. Astrophys. J. Lett. 598, L79 (2003)
- Deng, W., Zhang, B., Cosmological Implications of Fast Radio Burst/Gamma-Ray Burst Associations. Astrophys. J. Lett. 783, L35 (2014)
- Schneider, P., Ehlers, J., Falco E. E., Gravitational Lenses. Berlin: Springer-Verlag, (1992)
- Li, L. X., Ostriker, J. P., Semianalytical models for lensing by dark halos.
 I. Splitting angles. Astrophys. J. 566, 652 (2002)
- Press, W. H., Schechter, P., Formation of galaxies and clusters of galaxies by self-similar gravitational condensation. *Astrophys. J.* 187, 425 (1974)
- Treu, T., Strong lensing by galaxies. Annu. Rev. Astron. Astrophys. 48, 87 (2010)
- Treu, T., Marshall, P. J., Time delay cosmography. Astron. Astrophys. Rev. 24, 11 (2016)
- Liao, K., et al. Strong Lens Time Delay Challenge: II. Results of TDC1. Astrophys. J. 800, 11 (2015)
- Ding, X., Liao, K., Treu, T., et al. H0LiCOW VI. Testing the fidelity of lensed quasar host galaxy reconstruction. Monthly Notices of the Royal Astronomical Society 465, 4634 (2017)
- 43. Sérsic, J. L., Influence of the atmospheric and instrumental dispersion on the brightness distribution in a galaxy. *Boletin de la Asociacion Argentina de Astronomia* 6, 41 (1963)
- 44. Oguri, M., The Mass Distribution of SDSS J1004+4112 Revisited. *Publications of the Astronomical Society of Japan* 62, 1017 (2010)
- Alessandro, S. On the choice of lens density profile in time delay cosmography. Monthly Notices of the Royal Astronomical Society 474, 4648 (2018)
- Schneider, P., Sluse, D., Mass-sheet degeneracy, power-law models and external convergence: Impact on the determination of the Hubble constant from gravitational lensing. *Astron. Astroph.* 559, A37 (2013)
- Xu, D., et al. Lens galaxies in the Illustris simulation: power-law models and the bias of the Hubble constant from time-delays. Monthly Notices of the Royal Astronomical Society 456, 739 (2015)
- Tagore, A. S., et al. Reducing biases on H₀ measurements using strong lensing and galaxy dynamics: results from the EAGLE simulation. Monthly Notices of the Royal Astronomical Society in press (2017)
- Wong, K. C., et al. HoLiCOW IV. Lens mass model of HE 0435-1223 and blind measurement of its time-delay distance for cosmology. Monthly Notices of the Royal Astronomical Society 465, 4895 (2017)
- Jaffe, W., A simple model for the distribution of light in spherical galaxies.
 Monthly Notices of the Royal Astronomical Society 202, 995 (1983)
- Keeton, C. R., A Catalog of Mass Models for Gravitational Lensing. Preprint at http://arxiv.org/abs/astro-ph/0102341 (2001)
- Wisotzki, L., et al. HE 0435-1223: A wide separation quadruple QSO and gravitational lens. Astron. Astroph. 395, 17 (2002)
- Fassnacht, C. D., Koopmans, L. V. E., Wong, K. C., Galaxy number counts and implications for strong lensing. *Monthly Notices of the Royal Astronomical Society* 410, 2167 (2011)
- 54. Springel, V., et al. Simulations of the formation, evolution and clustering of galaxies and guasars. *Nature* **435**, 629 (2005)
- Cristian, E. R., et al. H0LiCOW III. Quantifying the effect of mass along theline of sight to the gravitational lens HE 0435-1223 through weighted galaxy counts. Monthly Notices of the Royal Astronomical Society 467, 4220 (2017)


- Tihhonova, O., et al. HOLiCOW VIII. A weak lensing measurement of the external convergence in the field of the lensed quasar HE 0435-1223. Monthly Notices of the Royal Astronomical Society 477, 5657 (2018)
- Bonvin, V., et al. H0LiCOW V. New COSMOGRAIL time delays of HE 0435-1223: H0 to 3.8% precision from strong lensing in a LCDM model. Monthly Notices of the Royal Astronomical Society 465, 4914 (2017)
- 58. Muñoz, J. B., Kamionkowski, M., Large-distance lens uncertainties and time-delay measurements of H_0 . *Physical Review D* **96**, 103537 (2017)
- Peebles, P. J. E., Principles of Physical Cosmology (Princeton University Press, Princeton, NJ, 1993)

Acknowledgements We would like to thank Liang Dai, Sherry H. Suyu, and Zong-Hong Zhu for reading the manuscript and their constructive suggestions. We are indebted to Kai Liao for his great help in lens modeling. This work was supported by the Ministry of Science and Technology National Basic Science Program (Project 973) under Grants No. 2014CB845806, the National Natural Science Foundation of China under Grants Nos. 11505008, 11722324, 11603003, 11373014, and 11633001, the Strategic Priority Research Program of the Chinese Academy of Sciences, Grant No. XDB23040100. X. Ding acknowledges support by China Postdoc Grant No. 2017M622501.

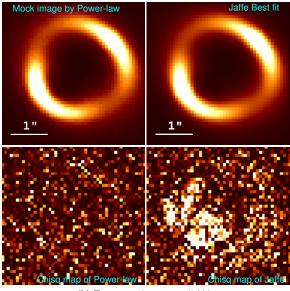
Author contributions Z.-X.L. and H.G. initiated the idea using accurate measurements of time delays between images of lensed FRBs as a powerful probe for precision cosmology and drafted the paper. B.Z. contributed in discussion about this idea and in writing the manuscript. X.-H. D. and Z.-X.L. contributed in discussions and simulations for lens modeling. G.-J.W. and Z.-X.L. contributed in calculations for cosmological parameters inferences.

Competing interests The authors declare no competing interests.

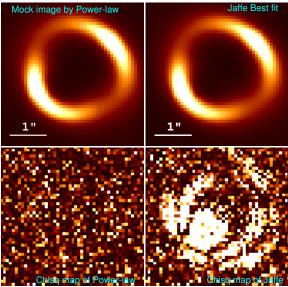
Materials & Correspondence Correspondence and requests for materials should be addressed to H.G. (gaohe@bnu.edu.cn).



(a) Exposure time set as 1,000s



(b) Exposure time set as 5,000s



(c) Exposure time set as 10,000s

Figure 5 \mid Results of the the simulation tests by generating the lensed arc with a power-law mass distribution model but fitting with the Jaffe model.

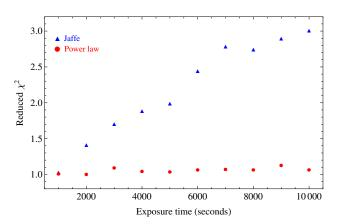


Figure 6 | The reduced χ^2 values by fitting the mock data with true model (i.e. power-law) and the wrong model (i.e. Jaffe) when varying the exposure time from 1,000s to 10,000s.