# Approximations and Bounds for (n, k) Fork-Join Queues: A Linear Transformation Approach

Huajin Wang\*<sup>†</sup>, Jianhui Li\*, Zhihong Shen\* and Yuanchun Zhou\*

\*Computer Network Information Center, Chinese Academy of Sciences, China Email: {wanghj, lijh, bluejoe, zyc}@cnic.cn

<sup>†</sup>University of Chinese Academy of Sciences, China

Abstract—Compared to basic fork-ioin queues, a job in (n, k)fork-join queues only needs its k out of all n sub-tasks to be finished. Since (n, k) fork-join queues are prevalent in modern popular distributed systems such as Cassandra, MapReduce and Spark, estimating the sojourn time of such queues is critical for the performance measurement and resource plan of these systems. However, the estimating keeps to be a well-known open challenge for years, and only rough bounds for a limited range of load factors have been given. In this paper, we developed a close-form linear transformation technique for identical random variables: An order statistic can be represented by a linear combination of maxima. This brand-new technique is then used to transform the sojourn time of non-purging (n, k) forkjoin queues into a linear combination of the sojourn times of basic  $(k,k) \sim (n,n)$  fork-join queues. Consequently, existing approximations for basic fork-join queues can be bridged to the approximations for non-purging (n, k) fork-join queues. The uncovered approximations are then used to improve the upper bounds for purging (n, k) fork-join queues. Simulation experiments show that this linear transformation approach is practiced well for moderate n and relatively large k.

#### I. INTRODUCTION

The performance of fork-join queues is a highly focused research topic for many years for the ubiquitousness of fork-join queues in both real-life workflows and computing systems. In a fork-join queueing system, a job is *forked* into *n* sub-tasks when it arrives at a control node, and each sub-task is sent to a single node to be conquered. Results of finished sub-tasks are summarized at a central *join* node. When the job arrival rate  $\lambda$  is high, a sub-task may have to wait for service in the subqueue of its hosting node in a first-in-fist-out order. A basic fork-join queue considers a job is done after all results of the job have been received at the join node (see Fig. 1 (a)).

In Big Data era, more and more mainstream computing infrastructures become distributively deployed, and inevitably recruit fork-join queues to facilitate the storing and processing of large-scale datasets. For example: 1) Cassandra [1] and Dynamo [2], two popular key-value data stores, use fork-join queues to concurrently perform read and write operations on all the replicas of the target key-value pairs; 2) Hadoop YARN [3] uses fork-join queues to allocate resource containers for either MapReduce jobs or Spark jobs.

Latency is commonly a critical concern in building and optimizing Big Data systems/platforms. For example, in Amazon's cloud platform, services commonly have latency requirements which are in general measured at the 99.9th percentile of the distribution [2]. The Dynamo storage system must be capable of meeting such stringent SLAs. In this scenario, basic forkjoin queues may cause serious performance issues when the number of data replicas are large, since they require all the subtasks of a job to be finished before making the job's response. By contrast, (n, k) fork-join queues, as named in [4], only require the job's any k out of n sub-tasks to be finished, and thus have performance advantages in such scenarios. For example, a write request in Casandra can either be responded when a quorum of replicas have been successfully written, or just get responded once the fast answer from all touched replicas is acknowledged when there is a need to pursue high throughputs.

As depicted in Fig. 1, there are mainly two versions of (n, k) fork-join queues: The purging one removes all the remaining sub-tasks of a job from both sub-queues and service stations once it receives the job's  $k^{th}$  answer. For example, Hadoop will start speculative sub-tasks for straggler sub-tasks and kill remaining sub-tasks once the first finished sub-task appeared. As a contrast, the non-purging one keeps queuing and executing remaining sub-tasks. For example, a write operation in Cassandra needs to update all the replicas of the target key-value pair, while can response to user as soon as a quorum of replicas have been successfully written.

a) The State-of-the-Art Research on Basic Fork-Join Queues: The popularity of fork-join systems has drawn great attentions from database/OS/networking communities to the performance analyses of fork-join queues for a rather long period of time. Unfortunately, there is still no exact closed-form solution of the sojourn time of a job in  $n \ge 3$  basic fork-join queues. The difficulty lies in the fact that the sojourn times of the sub-tasks of a job are not independent, as those sub-tasks share a same arrival time point. Since most of existing exact analysis techniques are developed for independent and identical (iid) random variables, it is very hard to trace the sojourn time distribution for fork-join queues.

An initiative approximation work for  $n \ge 3$  fork-join queues with iid exponential service time distributions was proposed by Nelson et al. [5] in 1988, which is based on

This work was supported by the National Key Research Program of China (2016YFB1000600, 2016YFB0501900). Corresponding author is Jianhui Li.

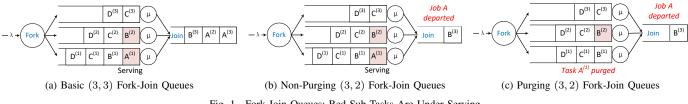


Fig. 1. Fork-Join Queues: Red Sub-Tasks Are Under Serving

the fact that the sojourn times  $X_{1,..,k}$  of sub-tasks 1,..,kare associated variables, whose maximum can be bounded by the maximum of their iid equivalents [6]:  $P(X_{1,..,n} \leq$ t)  $\geq \prod_{i=1}^{n} P(X_i^{IID} \leq t)$ . According to that, the upper bounds and closed-form approximations of the sojourn time are given in this work. Simulation experiments in [7] showed that Nelson's approximation is still the most reliable one, compared to following works such as [8] and [9]. Nelson's approximation technique has been extended to general service time distributions in [8] and [10]. Recently, Rizk et al. [11] proposed the first computable bounds on waiting and sojourn times of fork-join queues with general service times by using martingales. However the upper bound is looser than Nelson's when it comes to the exponential service time distribution.

b) The State-of-the-Art Research and Open Challenges on (n, k) Fork-Join Queues: Despite the popularity of (n, k)fork-join queues in Big Data systems and many other fields, there are even no practical approximations on the sojourn time of (n, k) fork-join queues: Unlike the maximum, the  $k^{th}$  order statistic cannot be bounded by using the property of associated variables, which makes the sojourn time of (n, k) fork-join queues more hard to analyze, compared to basic fork-join queues.

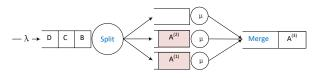


Fig. 2. (3,2) Split-Merge Queues

Currently, there are only exact quantity analyses for purging (n, 1) fork-join queues [12], [13], because such a queue is equivalent to a single queue with n times the service rate. For general purging (n, k) fork-join queues, there are only rough bounds have been given: Joshi et al. [4], [14] resort to the split-merge queue model (see Fig. 2) to find proper upper and lower bounds. Compared to purging (n, k) fork-join queues, all empty sub-queues in the split-merge model are blocked and cannot serve subsequent tasks until k sub-tasks of the current job are completed, which makes the split-merge model much easier to trace. However, these spit-merge based bounds tend to be extremely loose when increasing k or the load factor  $\rho$ , as we depict in Section IV.

Since non-purging (n, k) fork-join queues cannot be reduced to the split-merge model, they are more difficult to analyze, even including (n, 1) queues. Recently, Fidler et al. [15] gave non-asymptotic statistical bounds on the sojourn times for non-purging fork-join queues. However, no reasonable approximations have been proposed.

c) Methodology and Contributions: This paper aims at fixing the lack of proper approximations for non-purging (n, k) fork-join queues and tackling the uncontrollability of bounds for purging (n, k) fork-join queues. To achieve these objectives, we trace fork-join queues in a fundamental way: The linear relationship between (n, k) fork-join queues and their basic  $(k, k) \sim (n, n)$  equivalents is depicted for the first time; This relationship is then used to bridge the existing approximations for basic fork-join queues to the approximations and bounds for (n, k) fork-join queues.

Our innovations and contributions are highlighted as follows:

- · A brand-new close-form linear transformation technique for identical random variables, by which order statistics can be transformed into a close-form linear combination of maxima. Besides, there is no need to assume the independence of variables.
- The first reasonable and practical method to approximate the expected sojourn time of non-purging (n, k) forkjoin queues with general service time distributions. This method relies on the cooperation between the linear transformation technique and existing approximations for basic fork-join queues.
- Improvements over the upper bounds on the expected sojourn time of purging (n, k) fork-join queues, which are gained by resorting the expected sojourn time of purging (n, k) fork-join queues to that of non-purging equivalent (n, k) fork-join queues.

This paper is organized as follows: The linear transformation technique, our key innovation, is developed in Section II; This technique is then employed in Section III to find proper approximations for non-purging (n, k) fork-join queues; The flaws of existing bounds for purging (n, k) fork-join queues and our improvements over upper bounds are depicted in Section IV; In Section V, we discuss the limitation of this linear transformation technique and propose some workarounds to it; Related works are reviewed in Section VI; We conclude this work and point out some promising future research directions in Section VII.

# **II. PRELIMINARIES: LINEAR TRANSFORMATIONS OF ORDER STATISTICS**

In this section, we consider a set of random variables  $X_{1,2,\ldots,n}$ , which share the same cumulative distribution (thus called identical random variables). We denote their  $k^{th}$  order statistic as  $X_{(n,k)}, 1 \le k \le n$ . To facilitate further analyses, we introduce the concept of mixed possibility.

**Definition 1** (Mixed Possibility). The (n, k)-Mixed Possibility  $P_{n,k}$  of n identical random variables  $X_{1,...,n}$  is the following possibility:

$$P_{n,k} = P(X_{1,2,\dots,k} \le t, X_{k+1,k+2,\dots,n} > t).$$

Specially, we use  $P_n$  to denote  $P_{n,n}$ .

**Lemma 1.** There exists a linear transformation from the distributions of maxima to mixed possibilities:

$$P_{n,k} = \sum_{i=k}^{n} A_i^{n,k} P_i, 1 \le \forall k \le n,$$

$$\tag{1}$$

where the const coefficient

$$A_{i}^{n,k} = \begin{cases} 1 & i = k, \\ -\sum_{j=1}^{i-k} {n-i+j \choose j} A_{i-j}^{n,k} & k+1 \le i \le n \end{cases}$$

Proof. Let

$$P_{\overline{n-k}|k} \equiv P(X_{k+1,k+2,..,n} > t | X_{1,2,..,k} \le t),$$
  
$$P_{\overline{n-i},i-k|k} \equiv P(X_{i+1,..,n} > t, X_{k+1,..,i} \le t | X_{1,..,k} \le t),$$

where  $k + 1 \leq i \leq n$ . Then

$$P_{n,k} = P_{\overline{n-k}|k} P_k,\tag{2}$$

$$P_{\overline{n-k}|k} = 1 - \sum_{i=k+1}^{n} \binom{n-k}{i-k} P_{\overline{n-i},i-k|k}.$$
 (3)

As

$$P_{\overline{n-i},i-k|k} = \frac{P_{n,i}}{P_k},\tag{4}$$

by insertion of Eq. 4 and 3 into Eq. 2, we derive

$$P_{n,k} = P_k - \sum_{i=k+1}^{n} \binom{n-k}{i-k} P_{n,i}$$
(5)

Expanse Eq. 5, we complete the proof of Lemma 1.

# A. Linear Transformation of Order Statistics

**Theorem 1** (LT of Order Statistics). *There exists a linear transformation from maxima to order statistics:* 

$$X_{(n,k)} = \sum_{i=k}^{n} W_i^{n,k} X_{(i,i)}, 1 \le \forall k \le n,$$
(6)

where the const coefficient

$$W_i^{n,k} = \sum_{j=k}^i \binom{n}{j} A_i^{n,j} \tag{7}$$

*Proof.* Let  $F_{n,k} \equiv P(X_{(n,k)} \leq t)$  be the cumulative distribution of the  $k^{th}$  order statistic. Equivalently, we need to proof

$$\sum_{i=k}^{n} W_{i}^{n,k} P(X_{(i,i)} \le t) \equiv \sum_{i=k}^{n} W_{i}^{n,k} P_{i} = F_{n,k}.$$
 (8)

 $F_{n,k}$  can be transformed into a linear combination of mixed possibilities:

$$F_{n,k} = \sum_{i=k}^{n} \binom{n}{i} P_{n,i} = \sum_{i=k+1}^{n} \binom{n}{i} P_{n,i} + \binom{n}{k} P_{n,k}.$$

According to Lemma 1, we derive

$$F_{n,k} = \begin{cases} P_n & k = n, \\ F_{n,k+1} + \binom{n}{k} \sum_{i=k}^n A_i^{n,k} P_i & 1 \le k \le n-1. \end{cases}$$
(9)

Expanse Eq. 9, we complete the proof of Theorem 1.

*Remark.* There is no need to assume the independence of the identical variables  $X_{1,2..,n}$ .

*Remark.* There may exist other linear transformations of order statistics than the one given by Eq. 7.

**Definition 2** (*W* Coefficient). For any possible linear transformations from maxima to order statistics, the corresponding const coefficient  $W_i^{n,k}$  of  $X_{(i,i)}, 1 \le k \le n$  is named as a *W* coefficient.

*Remark.* The calculation of the W coefficient given by Eq. 7 is not straightforward, as it consists of many items. We use a simple solver (see appendix) to give these W coefficient values.

#### B. Linear Transformation of Expectations

Let  $\mathbb{E}_{n,k} \equiv E[X_{(n,k)}]$  be the expectation of the  $k^{th}$  order statistic of identical random variables  $X_{1,2..,n}$ . Specially, we use  $\mathbb{E}_n$  to denote  $\mathbb{E}_{n,n}$ . Then the following theorem holds.

**Theorem 2** (LT of Expectations). *There exists a linear transformation from the expectations of maxima to the expectations of order statistics:* 

$$\mathbb{E}_{n,k} = \sum_{i=k}^{n} W_i^{n,k} \mathbb{E}_i, 1 \le \forall k \le n.$$
(10)

Proof.

$$E[X_{(n,k)}] = E[\sum_{i=k}^{n} W_i^{n,k} X_{(i,i)}] = \sum_{i=k}^{n} W_i^{n,k} \mathbb{E}_i$$

**Theorem 3** (Checksum). For positive identical random variables, the sum of their W coefficients:

$$S_{n,k} \equiv \sum_{i=k}^{n} W_i^{n,k} = 1, (\forall n, 1 \le k \le n).$$

We call  $S_{n,k}$  as the checksum of W coefficients.

Proof.

$$\mathbb{E}_{n,k} = \int_{0}^{+\infty} (1 - F_{n,k}) dt$$
  
=  $\int_{0}^{+\infty} \left[ \sum_{i=k}^{n} (W_{i}^{n,k} - W_{i}^{n,k}P_{i}) + 1 - S_{n,k} \right] dt$   
=  $\underbrace{\int_{0}^{+\infty} (1 - S_{n,k}) dt}_{0} + \sum_{i=k}^{n} W_{i}^{n,k} \underbrace{\int_{0}^{+\infty} (1 - P_{i}) dt}_{\mathbb{E}_{i}}$ 

The proof of  $\mathbb{E}_i = \int_0^{+\infty} (1-P_i) dt$  is given by Theorem 4.23 in [16]. As  $\mathbb{E}_{n,k} \leq \mathbb{E}_n$  is finite,  $\int_0^{+\infty} (1-S_{n,k}) dt$  must be 0, or  $\mathbb{E}_{n,k}$  will be either  $+\infty$  or  $-\infty$ .

*Remark.* This Checksum theorem need to hold for all the potential linear transformations from maxima to order statistics, when target random variables are positive.

# III. Approximations for Non-Purging (n, k)Fork-Join Queues

We consider a homogenous cluster consisting of n nodes, where each node i  $(1 \le i \le n)$  has the same service time distribution when processing sub-tasks of the same job. Each node owns a first-come-first-serving sub-queue  $q_i$   $(1 \le i \le n)$ with the assumption of unlimited queue capacity. These n subqueues constitute a homogenous fork-join queue.

Let  $t_i^j$  be the sojourn time of the  $j^{th}$  job's sub-task assigned to node *i*. Then, the stable sojourn time of a sub-task in the sub-queue  $q_i$  is  $t_i = \lim_{j \to \infty} t_i^j$ , and the sojourn time of a job in the (n, k) fork-join queue is  $t_{(n,k)}$  consequently.

**Definition 3** (Series of Fork-Join Queues). All the basic and non-purging fork-join queues under the same job arrival process and with the same service time distribution constitute a series of fork-join queues.

**Definition 4** (Equivalent Queues). Queues belonging to the same series of fork-join queues are called equivalent queues to each other.

**Lemma 2.** For a series of fork-join queues, the stable sojourn times of all sub-queues constitute a set of identical random variables, no matter which fork-join queue the sub-queue belongs to.

*Proof.* Recall that all the sub-queues have an unlimited capacity, then the sojourn time distribution of a sub-task in a sub-queue depends only on the job arrival process and the service time distribution of this sub-queue. For fork-join queues belongs to the same series, all their sub-queues share the same job arrival process and have the same service time distribution. Obviously, all sub-queues have the same stable sojourn times distribution.

According to Lemma 2, all conclusions drawn in the preliminary section can be applied here.

# A. Approximations for General Queues

**Theorem 4** (LT of Sojourn Time). The sojourn time of a non-purging (n, k) fork-join queue with a general service time distribution can be represented by a linear combination of the sojourn times of equivalent basic fork-join queues:

$$t_{(n,k)} = \sum_{i=k}^{n} W_i^{n,k} t_{(i,i)}$$
(11)

where  $W_i^{n,k}$  is the corresponding W coefficient.

**Theorem 5** (LT of Expected Sojourn Time). The expected sojourn time  $\mathbb{T}_{n,k} \equiv E[t_{(n,k)}]$  of a non-purging (n,k) forkjoin queue with a general service time distribution can be represented by a linear combination of the expected sojourn times of equivalent basic fork-join queues:

$$\mathbb{T}_{n,k} = \sum_{i=k}^{n} W_i^{n,k} \mathbb{T}_i \tag{12}$$

where  $\mathbb{T}_i$  is the expected sojourn time of the equivalent basic (i,i) fork-join queue and  $W_i^{n,k}$  is the corresponding W coefficient.

*Remark.* The independence of the service times of the subqueues is not required for Theorem 4 and 5 to hold.

#### B. Approximations for IID Exponential Queues

Here, we use Theorem 5 to approximate the expected sojourn time of non-purging (n, k) fork-join queues with iid exponential service times, seeing such queues have well-form high-precision approximations proposed by Nelson et al. [5]:

$$\mathbb{T}_1 = \frac{1}{\mu(1-\rho)}$$
$$\mathbb{T}_2 = \frac{12-\rho}{8}\mathbb{T}_1$$
$$\mathbb{T}_n \simeq \left[\frac{H_n}{H_2} + \frac{4}{11}\left(1 - \frac{H_n}{H_2}\right)\rho\right]\mathbb{T}_2, n \ge 2,$$

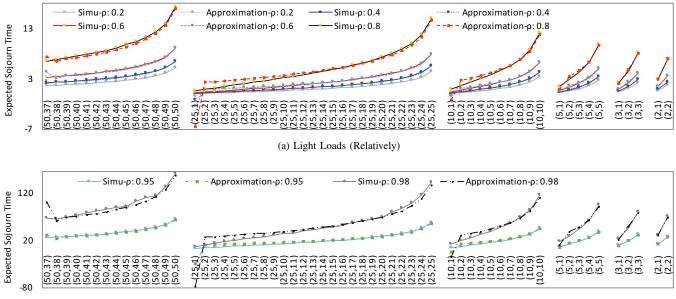
where  $\lambda$  and  $\mu$  are respectively the job arrival rate and the service rate of these basic fork-join queues,  $\rho \equiv \frac{\lambda}{\mu}$  is called the load factor of the queue,  $\mathbb{T}_n$  is the expected sojourn time of (n, n) basic fork-join queue, and  $H_n = \sum_{i=1}^n \frac{1}{i}$  is called the harmonic number.

Consequently, our approximations can be specified in the following theorem.

**Theorem 6** (LT Approximations for IID Exponential Non-Purging Queues). *The expected sojourn time of an iid exponential non-purging* (n, k) *fork-join queue can be approximated as follow:* 

$$\mathbb{T}_{n,k} \simeq \begin{cases} \frac{n}{\mu(1-\rho)} + \frac{12-\rho}{88\mu(1-\rho)} \times \\ \sum_{i=2}^{n} W_{i}^{n,1} \left[ \frac{11H_{i}+4\rho(H_{2}-H_{i})}{H_{2}} \right] \\ \frac{12-\rho}{88\mu(1-\rho)} \sum_{i=k}^{n} W_{i}^{n,k} \left[ \frac{11H_{i}+4\rho(H_{2}-H_{i})}{H_{2}} \right] \\ \end{cases} \quad k \ge 2.$$
(13)

where  $\lambda$  and  $\mu$  are respectively the job arrival rate and the service rate of the target queue, and  $\rho \equiv \frac{\lambda}{\mu}$  is the load factor of the target queue.



(b) Heavy Loads

Fig. 3. Linear-Transformation Approximations for Exponential Non-Purging (n,k) Fork-Join Queues  $(\mu = 1)$ 

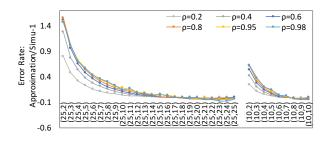


Fig. 4. Error Rates of Linear-Transformation Approximations ( $\mu = 1$ )

We examine these linear-transformation approximations in Eq. 13 against the mean sojourn times of jobs sampled from various simulated non-purging fork-join queues (details of simulation can be found in appendix). The value of W coefficients used in Eq. 13 are given by Eq. 7. The results depicted in Fig. 3 and Fig. 4 confirmed the validity of our technique under a moderate value of n ( $n \leq 50$ ) and a relatively large value of k (compared to n).

We notice that when k is relatively small, the approximation tends to be uncontrollable, which can be due to the fact that the smaller k is, the more items in Eq. 13 are summed, and consequently, the more error rates introduced by Nelson's approximations are accumulated.

These results also confirmed the high-precision merit of Nelson's approximations, since W coefficients tend to be very large with the increase of n, for example  $W_{16}^{25,9} = 13146544125$ . As a result, the error rate introduced by Nelson's approximation has to be amplified by the large value of the corresponding W coefficient value.

# IV. Bounds for Purging (n, k) Fork-Join Queues

Unlike in non-purging (n, k) fork-join queues, the sojourn time distribution of a sub-task in purging (n, k) fork-join queues changes when either n or k varies, and thus differs from the sojourn time distribution of a sub-task in *equivalent basic fork-join queues* (queues with the same service time distributions and under the same job arrival process as the purging queues, namely). As a result, we cannot build similar lineartransformation approximations for purging queues. However, the expected sojourn time of a non-purging queue can serve as the upper bound on the expected sojourn time of the equivalent purging queue.

#### A. The Naive Upper Bounds

**Theorem 7** (Naive Upper Bounds). The expected sojourn time  $\mathbb{T}_{n,k}$  of a purging (n,k) fork-join queue can be upper bounded as follow:

$$\mathbb{T}_{n,k} \le \sum_{i=k}^{n} W_i^{n,k} \mathbb{T}_i \tag{14}$$

where  $\mathbb{T}_i$  is the expected sojourn time of the basic fork-join queue with the same service time distribution and under the same job arrival process as the target purging queue.

*Proof.* The right side of Eq. 14 is the expected sojourn time of the equivalent non-purging (n, k) fork-join queue. As the expected queue length of a stable purging (n, k) fork-join queue is no longer than that of the equivalent stable non-purging queue, the expected sojourn time of the purging (n, k) fork-join queue is thus no larger than that of its non-purging equivalent.

a) Comparing with Existing Stat-of-the-Art Upper Bounds: Existing state-of-the-art upper bounds on the expected sojourn time of purging (n, k) fork-join queues with iid service times are the *split-merge upper bounds* given by Joshi et al. [14]:

$$\mathbb{T}_{n,k} \le E[X_{(n,k)}] + \frac{\lambda E[X_{(n,k)}^2]}{2(1 - \lambda E[X_{(n,k)}])}$$
(15)

where  $\lambda$  is the job arrival rate and  $X_{(n,k)}$  is the  $k^{th}$  order statistic of the iid service times  $X_{1,..,n}$ .

The right side of Eq. 15 is the expected sojourn time of a split-merge queue with the same service time distribution and under the same job arrival process as the target purging queue.

**Corollary 1.** Split-merge upper bounds become much looser than naive upper bounds when  $\lambda \to \frac{1}{E[X_{(n,k)}]}$ 

*Proof.* When  $\lambda \to \frac{1}{E[X_{(n,k)}]}$ , the bounds given by Eq. 15 approach  $+\infty$ . Moreover, the bounds become meaningless when  $\lambda \geq \frac{1}{E[X_{(n,k)}]}$ . As a contrast, our naive bounds are finite meaningful values, as long as  $\lambda < \left[\mu \equiv \frac{1}{E[X_{(1,1)}]} \geq \frac{1}{E[X_{(n,k)}]}\right]$ .  $\Box$ 

*Remark.* Apparently there is a range of load factors  $\frac{E[X_{(1,1)}]}{E[X_{(n,k)}]} \leq \left[\rho \equiv \frac{\lambda}{\mu}\right] < 1$  cannot be bounded by Eq. 15, and the larger k is, the smaller bounded-able  $\rho$  range becomes, while the naive bounds are applicable as long as  $\rho < 1$ .

# **Corollary 2.** Naive upper bounds become much looser than split-merge upper bounds when $k \rightarrow 1$ .

*Proof.* When  $k \to 1$ , more and more sub-tasks are purged from both the sub-queues and the service stations when the  $k^{th}$  finished sub-task is acknowledged by the queue, as a result of which, the expected queue length becomes shorter and shorter than that of the equivalent non-purging queue. On the contrary, the expected queue length of the target purging (n,k) fork-join queue becomes closer and closer to that of the equivalent split-merge queue. At last, the purging (n,1) fork-join queue equates to the (n,1) split-merge queue, which gives us the following exact close-form solution:  $\mathbb{T}_{n,1} = E[X_{(n,1)}] + \frac{\lambda E[X_{(n,1)}^2]}{2(1-\lambda E[X_{(n,1)}])}$ 

*Remark.* On the other side of Corollary 2, when  $k \to n$ , the expected queue length of the purging (n,k) fork-join queue becomes closer and closer to that of the equivalent non-purging queues. At last, the purging (n,n) fork-join queue equates to the equivalent non-purging (n,n) fork-join queue.

# B. The Refined Upper Bounds

**Theorem 8** (Refined Upper Bounds). The expected sojourn time  $\mathbb{T}_{n,k}$  of a purging (n,k) fork-join queue with iid service times can be upper bounded as follows:

$$\mathbb{T}_{n,k} \leq \begin{cases} \sum_{i=k}^{n} W_i^{n,k} \mathbb{T}_i & \lambda \geq \frac{1}{E[X_{(n,k)}]}, \\ \min\left(\sum_{i=k}^{n} W_i^{n,k} \mathbb{T}_i, \frac{\lambda E[X_{(n,k)}^2]}{2(1-\lambda E[X_{(n,k)}])}\right) & otherwise. \end{cases}$$

$$(16)$$

where  $\mathbb{T}_i$  is the expected sojourn time of the equivalent basic fork-join queue,  $\lambda$  is the job arrival rate, and  $X_{(n,k)}$  is the  $k^{th}$  order statistic of the iid service times  $X_{1,..,n}$ .

*Proof.* According to Corollary 1 and 2, and excluding the split-merge bounds when  $\lambda \ge \frac{1}{E[X_{(n,k)}]}$ , we derive Eq. 16.  $\Box$ 

*Remark.* Although Eq. 16 has extended the bounded-able range of  $\rho$  from  $[0, \frac{E[X_{(1,1)}]}{E[X_{(n,k)}]})$  to [0, 1), there is still an untamed range of  $\rho$ , since purging (n, k) fork-join queues may still keep stable even when  $\rho \geq 1$ .

a) Upper Bounds for IID Exponential Queues: Specially, we give the refined upper bounds for purging (n, k) fork-join queues with iid exponential service times.

**Theorem 9** (Refined Upper Bounds for Exponential Purging Queues). The expected sojourn time  $\mathbb{T}_{n,k}$  of a purging (n,k) fork-join queue with iid exponential service times can be upper bounded as follows:

$$\mathbb{T}_{n,k} \leq \begin{cases} \frac{12-\rho}{88\mu(1-\rho)} \times \\ \sum_{i=k}^{n} W_{i}^{n,k} \left[ \frac{11H_{i}+4\rho(H_{2}-H_{i})}{H_{2}} \right] \\ \text{when } k \geq 2 \text{ and } \rho \geq \frac{1}{H_{n}-H_{n-k}}, \\ \\ \text{min} \left( \underbrace{\frac{Split-Merge}{\frac{H_{n}-H_{n-k}}{\mu} + \frac{\rho[(H_{n^{2}}-H_{(n-k)}^{2})+(H_{n}-H_{(n-k)})^{2}]}{2\mu[1-\rho(H_{n}-H_{n-k})]}}_{otherwise.} \right) \\ \end{cases}$$

$$(17)$$

where  $\lambda$  and  $\mu$  are respectively the job arrival rate and the service rate of the target purging (n,k) fork-join queue,  $\rho \equiv \frac{\lambda}{\mu}$ , and  $H_{n^2} = \sum_{i=1}^{n} \frac{1}{i^2}$ .

*Proof.* The split-merge part of the Eq. 17 is already given by Theorem 2 of [4]. According to Theorem 6 and 8, we derive Eq. 17.  $\Box$ 

We make numerical comparisons between naive upper bounds and split-merge upper bounds, and examine refined upper bounds against the mean sojourn times of jobs sampled from various simulated purging fork-join queues. The value of W coefficients used in Eq. 17 are given by Eq. 7. We find that:

- The split-merge upper bounds become extremely pessimistic with the increase of k, but tend to be much tighter than naive bounds when k is small (see Fig. 5 (a)). These results are consistent with Corollary 1 and 2.
- There is still plenty of room of improving the upper bounds when k is relatively large (see Fig. 5 (b)).

#### C. Lower Bounds

To complete our work, we review and compare the stateof-the-art lower bounds for purging (n, k) fork-join queues.

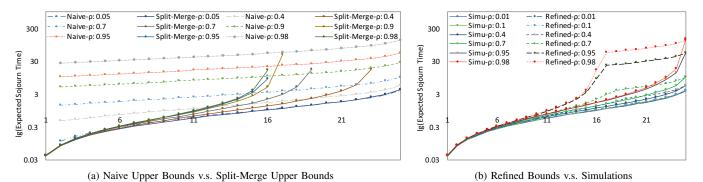


Fig. 5. Upper Bounds for Exponential Purging  $(25, 1) \sim (25, 25)$  Fork-Join Queues  $(\mu = 1)$ 

a) Lower Bounds for IID General Queues: The stateof-the-art lower bounds for purging (n, k) fork-join queues with iid general service times are the *split-merge lower bounds* given in [14]:

$$\mathbb{T}_{(n,k)} \ge E[X_{(n,k)}] + \frac{\lambda E[X_{(n,1)}^2]}{2(1 - \lambda E[X_{(n,1)}])}$$
(18)

where  $\lambda$  is the job arrival rate and  $X_{(n,k)}$  is the  $k^{th}$  order statistic of the iid service times  $X_{1,..,n}$ .

b) Lower Bounds for IID Exponential Queues: For purging (n, k) fork-join queues with iid exponential service times, there is another staging analysis based lower bound [4]:

$$\mathbb{T}_{n,k} \ge \frac{H_n - H_{n-k}}{\mu} + \frac{\rho (H_{n(n-\rho)} - H_{(n-k)(n-k-\rho)})}{\mu}$$
(19)

where  $\lambda$  and  $\mu$  are respectively the job arrival rate and the service rate of the target purging (n,k) fork-join queue,  $\rho \equiv \frac{\lambda}{\mu}$ , and  $H_{n(n-\rho)} = \sum_{i=1}^{n} \frac{1}{i(i-\rho)}$ . This staging lower bound is adapted from the staging lower

This *staging lower bound* is adapted from the staging lower bound for basic fork-join queues proposed in [9]. As the staging analysis requires a memory-less property of the service time distribution, this bound cannot be applied to purging queues with general service times.

**Theorem 10.** The staging lower bounds are tighter than the split-merge lower bounds.

*Proof.* The exact form of Eq. 18 for exponential queues can be transformed into:

$$\mathbb{T}_{(n,k)} \ge \frac{H_n - H_{n-k}}{\mu} + \frac{\rho(H_{n(n-\rho)} - H_{(n-1)(n-1-\rho)})}{\mu}.$$

As  $H_{(n-k)(n-k-\rho)}$  <  $H_{(n-1)(n-1-\rho)}$  when k > 1, we derive Theorem 10.

We examine bounds for exponential purging queues against simulations. Fig. 6 depicts the large gap between the upper bounds and the lower bounds when k is relatively large, due to which, we can hardly find reasonable approximations of the expected sojourn time of purging (n, k) fork-join queues.

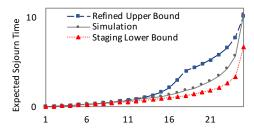


Fig. 6. Bounds v.s. Simulations for Exponential Purging  $(25,1)\sim(25,25)$  Fork-Join Queues  $(\mu=1,\rho=0.7)$ 

TABLE I Approximated  $\mathbb{T}_{n,k}$  Based on Simulated  $\mathbb{T}_i$   $(\mu = 1)$ 

(n,k)	$\rho: 0.05$	$\rho$ :0.4	$\rho$ : 0.8
(20,17)	25.17029838	-37.93974618	70.76161205
(20, 18)	0.412468275	6.238904164	3.024177347
(20,19)	2.772567927	3.796009747	11.47066833

#### V. DISCUSSION

Currently, there is an unnegligible limitation when put the new proposed linear transformation technique into practices: The value of W coefficient given by Eq. 7 increases explosively with the increase of n, for example  $W_{37}^{40,37} = \begin{pmatrix} 40 \\ 37 \end{pmatrix} = 9880$ ,  $W_{37}^{50,37} = \begin{pmatrix} 50 \\ 37 \end{pmatrix} = 354860518600$ , and  $W_{37}^{100,37} = \begin{pmatrix} 100 \\ 37 \end{pmatrix} = 3.42002954749393 \times 10^{27}$ , as a result of which, the original negligible error rate of  $\mathbb{T}_i$  in Theorem 5 will be amplified into a huge deviation of the approximated  $\mathbb{T}_{n,k}$ . Consequently, the practicability of the linear transformation technique depends on whether we can find high-precision approximated or simulated  $\mathbb{T}_i$ . For example, when we use simulated  $\mathbb{T}_i$  to estimate  $\mathbb{T}_{n,k}$ , the results are far from acceptable (see Table I), and also far behind the approximated  $\mathbb{T}_{n,k}$  based on Nelson's approximations (see Fig. 3). These surprising results can be due to the fluctuation of the simulated  $\mathbb{T}_i$  (see Fig. 7). Fig. 3 has depicted that the accuracy of Nelson's approximations is acceptable when  $n \leq 50$  and kis relatively large (for example, k > 37 when n = 50). However the approximations are similarly unacceptable when k is relatively small (see Table II).

The fundamental solution of this problem is to scale down

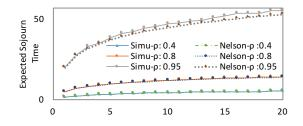


Fig. 7. Simulations v.s. Nelson's Approximations for Basic  $(1,1)\sim(20,20)$  Fork-Join Queues  $(\mu{=}1)$ 

TABLE II Approximated  $\mathbb{T}_{n,k}$  Based on Nelson's  $\mathbb{T}_i$   $(\mu = 1)$ 

(n,k)	$\rho$ : 0.2	$\rho$ :0.4	$\rho$ : 0.8
(50,34)	-317.7265625	-203.25	-580.0859375
(50,35)	23	-7.599609375	-18.87890625
(50,36)	-4.269042969	4.208007813	9.935546875

W coefficients, a promising research direction needs further efforts. Before we can do that, a workaround is resorting the approximation of  $\mathbb{T}_{n,k}$  to  $\mathbb{T}_k$  when the approximated  $\mathbb{T}_{n,k}$  is larger than  $\mathbb{T}_k$ , or to the lower bound of the equivalent purging queue when the approximated  $\mathbb{T}_{n,k}$  is smaller than the lower bound.

Anyway, this linear transformation technique is capable of estimating the performance of most of practical purging or non-purging (n, k) fork-join queueing systems, where nrarely exceeds 10, a result of cost-effective tradeoff. For example, the replication factor of either Dynamo or Cassandra is commonly 3. Under such configurations, a write operation in Dynamo/Cassandra will be forked into 3 copies exactly.

From another perspective, the linear transformation technique can be used to check simulators' precision and to find better close-form approximations for basic fork-join queues.

# VI. RELATED WORKS

a) Order Statistics: Bertsimas et al. [17] gave some tight bounds on the expectation of the  $k^{th}$  order statistic given the first and second moment information on *n* real-valued random variables. We gave exact linear transformations for  $k^{th}$  order statistic instead of bounds. Shi et al. [18] proposed a dynamic programming algorithm to compute the order statistics of a set of correlated random variables whose distributions are not required to be identical. This algorithm relies on the existence of computing methods for the distributions of both minimum and maximum of target variables. As a contrast, our work is more formal and easier to practice for the reveal of the closeform linear transformation, and only relies on the existence of computing methods for the maximum's distribution.

b) Basic Fork-Join Queues: The most influential approximation work for  $n \ge 3$  exponential fork-join queue was proposed by Nelson et al. in 1988 [5], which is based on the fact that the sojourn times  $X_{1,..,k}$  of sub-tasks 1,..,k are associated variables [6], whose maximum can be bounded by the maximum of their iid equivalents. The lower bound is obtained by neglecting queueing effects. The approximation is a linear mixture of the upper and lower bounds. Parameters of the mixture are learned based on the mean sojourn times of jobs sampled from simulated basic fork-join queues. Varki et al. [9] improved the lower bound by using an staging analysis technique [19] based on the memory-less property of exponential service times, and use the mean value of Nelson's upper bound and the staging lower bound as the approximation. According to experiments in [7], Nelson's approximation is still the most reliable one for exponential queues, compared to following works including [8] and [9].

Varma et al. [8] extended Nelson's approximation to general service time distribution using a light traffic interpolation technique. Thomasian et al. [10] employed linear regression over the statistics of simulated fork-join jobs to find the parameters of their approximation equation for the expected sojourn time. However any change in service time distribution will require for re-simulations and re-regressions. Recently, Rizk et al. [11] proposed the first computable bounds on waiting and sojourn time of fork-join queues with general service times by using martingales. However the upper bound is looser than Nelson's when it comes to the exponential service time distribution. Fidler et al. [15] considered the multi-stage nature of many fork-join queue networks, and proposed their end-to-end delay bounds.

We refer readers to [20] for a more comprehensive survey on fork-join queuing systems. To conclude, our work is orthogonal to existing approximation methods for basic forkjoin queues.

c) Purging (n, k) Fork-Join Queues: There are some exact quantity analyses [12], [13] for purging (n, 1) fork-join queues, as it is equivalent to a single queue with n times the service rate. Gardner et al. [12] gave comprehensive research on purging (n, 1) fork-join queues, with considerations on multi-class jobs, interferences from un-forked jobs and heterogeneous service time distributions. Lee et al. [13] take the purging overheads into consideration, since the cancellation of running jobs typically incurs unnegligible delays in practice.

For purging (n, k > 1) fork-join queues, there are even no applicable approximations currently. Joshi et al. [4] extended the staging analysis to exponential (n, k) fork-join queues to find the lower bounds. Bounds for queues with general service times are given by [4] and [14], by resorting the fork-join queue to the split-merge queue model, where all empty subqueues are blocked until any k sub-tasks of the current job are completed. As depicted in Fig. 5 (a), the proposed upper bounds tend to be very rough when increasing k or the load factor  $\rho$ .

d) Non-Purging (n, k) Fork-Join Queues: A typical use case of non-purging (n, k) fork-join queues is the writing process in Cassandra [21]. Fidler et al. [15] gave non-asymptotic statistical bounds on the sojourn time of non-purging (n, k) fork-join queues. As a contrast, we give proper approximations instead of bounds.

# VII. CONCLUSION AND FUTURE WORK

Despite the popularity of (n, k) fork-join queues, there were no practical existing approximations of their expected sojourn times. Only some rough bounds have been given, which tend to be extremely loose when increasing k or the load factor  $\rho$ . This paper gave the first applicable approximation method for non-purging (n, k) fork-join queues and tackled the uncontrollability of the bounds for purging (n, k) forkjoin queues:

- A brand-new close-form linear transformation technique is developed for identical random variables, and is then employed to approximate the expected sojourn time of non-purging (n, k) fork-join queues with the help of existing approximation techniques for basic fork-join queues.
- Improvements over upper bounds on the expected sojourn time of purging (n, k) fork-join queues are also gained by resorting the purging queues to their non-purging equivalents.

Above innovations are examined by simulation experiments and numerically compared to the stat-of-the-arts. Results show that this linear transformation approach is practiced well for iid exponential (n, k) fork-join queues with moderate n and relatively large k. However, as currently found W coefficients (coefficients of the linear combination) increase explosively with the increase of n, there is an uncontrollable deviation in new proposed approximations when n is large and k is relatively small. Although approximations for real-life forkjoin systems are unlikely influenced by this problem, we proposed some workarounds to it.

In the future, more efforts should be put into: Scaling down W coefficients, improving the approximation and the simulation for basic fork-join queues with the help of the linear transformation technique, and analyzing/optimizing the performance of real-life (n, k) fork-join systems as complement to existing experimental methods [22], [23].

#### APPENDIX

The simulator employed by this work is Fokulator- $p^1$ , which is modified from Forkulator [24] with additional features of simulating purging queues. For each (n, k) pair, the service rate  $\mu$  is set to 1, simulated jobs are sampled at a rate of 1%, and the mean sojourn times are calculated on 10000 samples.

The solver for currently found W coefficients and some frequently used values can be accessed from: https://github.com/excelwang/WCoefficients

#### REFERENCES

- A. Lakshman and P. Malik, "Cassandra: A decentralized structured storage system." *Operating Systems Review*, vol. 44, no. 2, pp. 35–40, 2010.
- [2] G. DeCandia, D. Hastorun, M. Jampani, G. Kakulapati, A. Lakshman, A. Pilchin, S. Sivasubramanian, P. Vosshall, and W. Vogels, "Dynamo: Amazon's highly available key-value store," in *twenty-first ACM SIGOPS symposium*. New York, New York, USA: ACM Press, 2007, pp. 205–220.

<sup>1</sup>https://github.com/excelwang/forkulator-p

- [3] V. K. Vavilapalli, A. C. Murthy, C. Douglas, S. Agarwal, M. Konar, R. Evans, T. Graves, J. Lowe, H. Shah, S. Seth, B. Saha, C. Curino, O. O'Malley, S. Radia, B. Reed, and E. Baldeschwieler, "Apache Hadoop YARN: Yet another resource negotiator." *SoCC*, pp. 1–16, 2013.
- [4] G. Joshi, Y. Liu, and E. Soljanin, "Coding for fast content download," in 2012 50th Annual Allerton Conference on Communication, Control, and Computing (Allerton). IEEE, 2012, pp. 326–333.
- [5] R. D. Nelson and A. N. Tantawi, "Approximate analysis of fork/join synchronization in parallel queues." *IEEE Trans. Computers*, vol. 37, no. 6, pp. 739–743, 1988.
- [6] J. D. Esary, F. Proschan, and D. W. Walkup, "Association of random variables, with applications," *The Annals of Mathematical Statistics*, vol. 38, no. 5, pp. 1466–1474, Oct. 1967.
- [7] A. Lebrecht and W. Knottenbelt, "Response time approximations in forkjoin queues," 2007.
- [8] S. Varma and A. M. Makowski, "Interpolation approximations for symmetric fork-join queues." *Perform. Eval.*, vol. 20, no. 1, pp. 245–265, 1994.
- [9] E. Varki, "Response time analysis of parallel computer and storage systems." *IEEE Trans. Parallel Distrib. Syst.*, 2001.
- [10] A. Thomasian and A. N. Tantawi, "Approximate solutions for m/g/1 fork/join synchronization." Winter Simulation Conference, pp. 361–368, 1994.
- [11] A. Rizk, F. Poloczek, and F. Ciucu, "Computable bounds in fork-join queueing systems." SIGMETRICS, pp. 335–346, 2015.
- [12] K. Gardner, S. Zbarsky, S. Doroudi, M. Harchol-Balter, and E. Hyytiä, "Reducing latency via redundant requests: Exact analysis." *SIGMET-RICS*, pp. 347–360, 2015.
- [13] K. Lee, R. Pedarsani, and K. Ramchandran, "On scheduling redundant requests with cancellation overheads," *IEEE/ACM Transactions on Networking*, vol. 25, no. 2, pp. 1279–1290, 2017.
- [14] G. Joshi, E. Soljanin, and G. W. Wornell, "Efficient redundancy techniques for latency reduction in cloud systems." *TOMPECS*, vol. 2, no. 2, pp. 1–30, 2017.
- [15] M. Fidler and Y. Jiang, "Non-asymptotic delay bounds for (k, l) fork-join systems and multi-stage fork-join networks." *INFOCOM*, 2016.
- [16] A. F. K. auth, *Probability*, 1st ed., ser. Springer Texts in Statistics. Springer-Verlag New York, 1993.
- [17] D. Bertsimas, K. Natarajan, and C.-P. Teo, "Tight bounds on expected order statistics," *Probability in the Engineering and Informational Sciences*, vol. 20, no. 04, p. 441, Sep. 2006.
- [18] Y. Shi, J. Xiong, V. Zolotov, and C. Visweswariah, "Order statistics for correlated random variables and its application to at-speed testing," ACM *Transactions on Design Automation of Electronic Systems (TODAES)*, vol. 18, no. 3, pp. 42–20, Jul. 2013.
- [19] K. S. Trivedi, "Probability and statistics with reliability, queuing, and computer science applications." 1982.
- [20] A. Thomasian, "Analysis of fork/join and related queueing systems." ACM Comput. Surv., vol. 47, no. 2, pp. 1–71, 2014.
- [21] X. Huang, J. Wang, J. Bai, G. Ding, and M. Long, "Inherent replica inconsistency in cassandra," in 2014 IEEE International Congress on Big Data (BigData Congress). IEEE, 2014, pp. 740–747.
- [22] H. Wang, J. Li, H. Zhang, and Y. Zhou, "Benchmarking replication and consistency strategies in cloud serving databases: Hbase and cassandra." in *BPOE@ASPLOS/VLDB, LNCS*, vol. 8807, no. Chapter 6. Springer, Cham, 2014, pp. 71–82.
- [23] Kuhlenkamp, Jörn, Klems, Markus, and Röss, Oliver, "Benchmarking scalability and elasticity of distributed database systems." PVLDB, 2014.
- [24] M. Fidler, B. Walker, and Y. Jiang, "Non-asymptotic delay bounds for multi-server systems with synchronization constraints," *arxiv*: 1610.06309, Oct. 2016.