Local stability and global instability in iron-opaque disks

Mikołaj Grzędzielski (mikolaj@cft.edu.pl)¹, Agnieszka Janiuk¹, and Bożena Czerny¹

Center for Theoretical Physics, Polish Academy of Sciences, Al. Lotnikow 32/46, 02-668 Warsaw, Poland

Received ...; accepted ...

ABSTRACT

The thermal stability of accretion disk and the possibility to see a limit-cycle behaviour strongly depends on the ability of the disk plasma to cool down. Various processes connected with radiation-matter interaction appearing in hot accretion disk plasma contribute to opacity. For the case of geometrically thin and optically thick accretion disk, we can estimate the influence of several different components of function κ , given by the Roseland mean. In the case of high temperatures (~ 10⁷) K, the electron Thomson scattering is dominant. At lower temperatures atomic processes become important. The slope $d \log \kappa / d \log T$ can have locally stabilizing or destabilizing effect on the disk. Although the local MHD simulation postulate the stabilizing influence of the atomic processes, only the global time-dependent model can reveal the global disk stability range estimation. This is due to global diffusive nature of that processes. In this paper, using previously tested GLADIS code with modified prescription of the viscous dissipation, we examine the

... 1_1

<page-header><page-header>

$$\tau_{r\phi} = \alpha P^{\mu}_{\text{tot}} P^{1-\mu}_{\text{gas}} \,. \tag{1}$$

The above model leads to the unstable disk behaviour, which manifests in a limit-cycle type of oscillations of the emitted luminosity, characteristic for the periodically heated and cooled inner regions of the accretion disk. This kind of cycle is possible, if only the thermal runaway is captured by some stabilizing process. This might be advection of heat onto a black hole, as proposed for the so-called 'slim disk' solution (Abramowicz et al. 1988). The presence of radiation pressure instability in action of cosmic sources has been a matter of debate (see e.g., review by Blaes (2014)). Nevertheless, there are strong observational hints which support the limit-cycle type of behaviour in

at least two well-known microquasars, GRS 1915+105 and IGR J17091-324, in some of their spectral states (Belloni et al. 2000; Altamirano et al. 2011). The limit-cycle oscillations were detected also in the Ultraluminous X-ray source HLX-1, claimed to contain an intermediate-mass black hole (Farrell et al. 2009; Lasota et al. 2011; Servillat et al. 2011; Godet et al. 2012; Wu et. al 2016). Furthermore, some type of non-linear dynamics characteristic for an underlying unstable accretion flow was suggested for a number of other XRBs (Sukova et al. 2015), while the statistical studies of a large sample of sources support the 'reactivation' scenario in the case of compact radio sources hosting supermassive black holes (Czerny et al. 2009). On the other hand, many of XRBs and AGN seem to be powered by a stable accretion, despite even large accretion rates. Therefore, some stabilizing mechanisms in the accretion process have been invoked, apart from the viscosity prescription itself. For instance, the propagating fluctuations in the flow (Janiuk & Misra 2012) may suppress the thermal instability, or at least delay the development of the instability (Ross, Latter & Tehranchi 2017). As recently discussed by Jiang, Davis & Stone (2016), a possible stabilizing mechanism for the part of an accretion flow might be the opacity changes connected with the ionization of heavy elements. Using the shearing-box simulations of MRI-driven fluid in the gravitational potential of supermassive black hole (a particular value of black hole mass, $M = 5 \times 10^8 M_{\odot}$, was used), Jiang, Davis & Stone (2016) have shown that the flow is stable against the thermal instability, if the opacity includes transitions connected with absorption and scattering on iron ions. This is because the cooling rate, which includes now not only the Thomson scattering (constant) term, but also the absorption and line emission in the Roseland mean opacity, will depend strongly on density and temperature in some specific regions of the disk. In fact, as we discuss below in more detail, the dominant term from opacity changes may completely stabilize the flow locally. The simulations of Jiang, Davis & Stone (2016) showed that effect but they did not describe the global evolution of the flow, which is the subject of our present work. In our paper we consider the disk stability for the range of black hole masses, characteristic for either XRBs or AGN. We find that the influence of the opac-

©ESO 2018

ity changes on the global time evolution of the flow is essential, although do not prevent the instability form developing. We show examples of lightcurves produced by our numerical simulation to illustrate this. The paper is organized as follows: in Sect. 2 we present the analytical condition for local thermal instability, in Sect. 3 we present the values of κ opacities for the typical accretion disk densities and temperatures and range of the Iron Opacity Bump, to reveal its influence on global disk behaviour in Sect. 4.

2. Local thermal stability in accretion disks

The domination of radiation pressure in the accretion disk leads to the thermal instability (Pringle, Rees & Pacholczyk 1973; Lightman & Eardley 1974; Shakura & Sunyaev 1976; Janiuk, Czerny & Siemiginowska 2002). At the instability the heating rate Q_+ grows faster with temperature than cooling rate Q_- . The appearance of local thermal instability is given by the condition:

$$\frac{d\log Q_-}{d\log T} < \frac{d\log Q_+}{d\log T}.$$
(2)

The analysis performed in Grzędzielski et al. (2017), under the assumption on constant surface density during thermal timescales leads to following formula on heating rate derivative:

$$\frac{d\log Q_+}{d\log T} = 1 + 7\mu \frac{1-\beta}{1+\beta},\tag{3}$$

where $\beta = P_{\text{gas}}/P$. For the case of this work, we assume $\alpha = 0.02$ and $\mu = 0.56$, being typical for the IMBH and AGN disk case. We have chosen these values since the dynamics of the outbursts of the disk matches the observed properties of the sources as shown in Grzędzielski et al. (2017). These values reproduce the correlation between the bolometric luminosity and outburst duration known for the observed sources, especially microquasars and Intermediate Mass Black Holes. The radiative cooling rate depends on disk surface density Σ and physical constants Stefan-Boltzmann σ_b and speed of light. The radiative cooling rate is given by following formula (Janiuk, Czerny & Siemiginowska 2002; Janiuk et al. 2015; Grzędzielski et al. 2017):

$$Q_{-} = \frac{4\sigma_b}{3c\Sigma} \frac{T^4}{\kappa}.$$
 (4)

For the radiation pressure dominated disk, combined with Eqs.(2) and (3), from Eq. (4) for $\mu = 0.56$ we get:

$$\frac{d\log Q_-}{d\log T} < 4.92. \tag{5}$$

In our previous papers, only Thomson scattering was assumed, which resulted in the appearance of global radiation pressure instability among all scales of sub-Eddington accretion disks. The recent results of Jiang, Davis & Stone (2016) are based on stabilizing influence of the iron opacity components. To confront the results of their short time, local 3D MHD shearing-box simulation, we propose the global model, used previously for the case of Intermediate Mass BH HLX-1 accretion disk (Wu et. al 2016; Grzędzielski et al. 2017). According to the lower temperatures in radiation-pressure dominated areas of the accretion disks, we include in our model also the atomic opacity components. Assuming κ being function of ρ and T, we get the formula for log derivative of Q_{-} :

$$\frac{d\log Q_{-}}{d\log T} = 4 + \frac{\partial\log\kappa}{\partial\log T} - \frac{4 - 3\beta}{1 + \beta} \frac{\partial\log\kappa}{\partial\log\rho}.$$
(6)

Article number, page 2 of 5

The Eq. 6 shows possible stabilizing influence of the negative slope of κ dependent on *T* and destabilizing influence of the positive slope of κ . Also the dependence on ρ has inluence on disk stability. The value of κ itself is not important in the local stability analysis. In case of unstable disk, less efficient cooling being an effect of the greater κ lowers the temperature of unstable equilibrium solution, and enlarge the temperature of stable solution, which can modify the duty cycle quantitatively but not qualitatively. Similarly to Grzędzielski et al. (2017), we can derive the necessary value for the thermal instability:

$$\beta < \frac{7\mu + 3 - \frac{\partial \log \kappa}{\partial \log T} + 4\frac{\partial \log \kappa}{\partial \log \rho}}{7\mu - 3 + \frac{\partial \log \kappa}{\partial \log T} - 4\frac{\partial \log \kappa}{\partial \log \rho}}$$
(7)

We can also define the thermal stability parameter *s*:

$$s = \frac{d\log Q_+}{d\log T} - \frac{d\log Q_-}{d\log T}$$
(8)

Using the Eqs. (3) and (6), we can write Eq. (8) as follows:

$$s = -3 + 7\mu \frac{1-\beta}{1+\beta} - \frac{\partial \log \kappa}{\partial \log T} + \frac{4-3\beta}{1+\beta} \frac{\partial \log \kappa}{\partial \log \rho}$$
(9)

The *s* parameter is connected with the Lyapunov exponent for the system described by the energy equation in the accretion disk with stress tensor given by Eq. (1). The value s > 0 means locally thermally unstable disk, $s \le 0$ - locally thermally stable. Assuming $\mu = 0.56$ and $\beta << 1$ for $\rho = 10^{-8}$ g cm⁻³ and $T = 10^5$ K we get s = -11 which corresponds to local thermal stability. Nevertheless, for this density the parameter *s* gains positive values for $T > 3 \times 10^5$ K. Below this temperature, for $T > 1.75 \times 10^5$ K, the disk is locally thermally stable because of the negative slope of the bump. For temperatures in the range $1.1 - 1.75 \times 10^5$ K, the disk is locally thermally unstable.

3. The variable κ - Iron Opacity Bump

The opacity κ is the local function describing interaction of photons with matter from accretion disks. Under the assumptions of local thermal equilibrium, radiation and gas contribution to the total pressure, and local vertical hydrostatic equilibrium, both the heating and cooling rates can be described as a function of radius r, local density ρ and local temperature T. Although the radius r, affecting the angular momentum transport is important for the heating rate in the α -disk model, it affects the stability analysis only indirectly, via the parameters of stationary solutions. In Fig. 1 we present the profiles of the total opacity for solar metallicity, computed as a function of density and temperature (Alexander et al. 1983; Seaton et al. 1994; Rozanska et al. 1999). The combined conditions (3) and (4) to the opacity values results in the significant local stabilization for the temperatures of $1 - 4 \times 10^5$ K and densities about 10^{-8} g cm⁻³ typical for the AGN accretion disks. We fitted the κ function with following formulae:

$$\kappa = \kappa_{\rm Th} + \kappa_{pl} + \kappa_{\rm bump}$$
,
$$\kappa_{\rm Th} = 0.34 {\rm cm}^2 {\rm g}^{-1},$$

$$\kappa_{pl} = 4.6 \times 10^{23} \rho T^{-3.5},$$
(10)

 $\rho = 1 \text{ g cm}^{-3}$

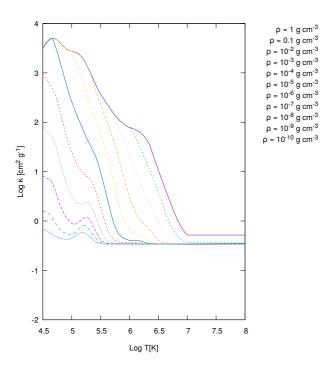


Fig. 1. The opacity κ functions including atomic components. The data are taken from (Alexander et al. 1983; Seaton et al. 1994; Rozanska et al. 1999).

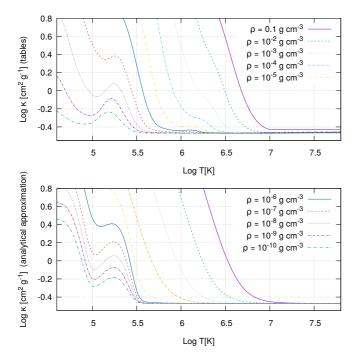


Fig. 2. Top panel shows results from the tables (Alexander et al. 1983; Seaton et al. 1994; Rozanska et al. 1999), and bottom panel shows the analytical approximation (Eq. 10).

$$\kappa_{\text{bump}} = 39.8\rho^{0.2}(0.8 \exp{-(\frac{T - 1.75 \times 10^5 \text{K}}{8.2 \times 10^4 \text{K}})^2} + 6.3 \exp{-(\frac{T - 4 \times 10^4 \text{K}}{3 \times 10^4 \text{K}})^2)}.$$

The negative stabilizing slope of the Iron Opacity Bump is visible in the Figure 1. In Fig. 2 in the upper panel we show the opacities directly from the tables (Alexander et al. 1983;

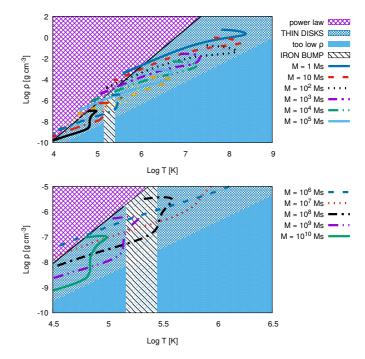


Fig. 3. Typical values of the ρ and T for Eddingtonian thin disks for central object mass between 1 and $10^{10} M_{\odot}$. We set $\dot{m} = 0.03$.

Seaton et al. 1994; Rozanska et al. 1999), and in the lower panel we present the analytical approximation of opacity function from Eq. (??). The detailed results of the dynamical model are presented in Section 4.

4. Global model

4.1. Values of ρ and T

In Fig. 3 we present typical values of ρ and T for the wide range of accretion disks, computed via the GLADIS code. For the values of ρ and T in the upper left corner, the power law term of κ dominates, but matter with this parameter is too dense and too cold for central areas of sub-Eddington accretion disks. The oblique belt below presents typical values of ρ and T for the accretion disks with different masses. This area, for $5.1 < \log T <$ 5.4, is covered by the Iron Opacity Bump, with stabilizing negative slope (See Sect. 2). According to these results, the stabilizing effect of the negative slope of the Iron Opacity Bump can be visible only for the Active Galactic Nuclei accretion disks with $M\approx 10^8-10^9 M_{\odot}.$

4.2. Results for the full model with bump

We perform the simulations of the global disk behaviour using the time-dependent global code GLADIS (Grzędzielski et al. 2017). The GLADIS code is a time-dependent code, which solves hydrodynamic equations, describing the long-time behaviour of accretion disk under the assumption of the vertical hydrostatic equilibrium. The code models the time evolution of the flow in thermal and viscous timescales. Moreover, the code assumes axial symmetry, and Keplerian angular velocity. In this paper we set $\alpha = 0.02, \mu = 0.56$, and $M = 5 \times 10^8 M_{\odot}$. The major change in comparison to Grzędzielski et al. (2017) is replacing constant Thomson κ with Eq. (??). Similarly to Jiang, Davis & Stone (2016), we assumed the Eddington rate $\dot{m} = 0.03$. The results of the time-dependent model are presented

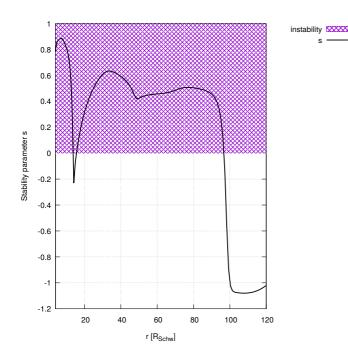


Fig. 4. The stability parameter, defined in Eq.(8) during the outburst for $M = 5 \times 10^8 M_{\odot}$, $\dot{m} = 0.03$ (same as in Jiang, Davis & Stone (2016)).

in Fig. 4. The local shearing-box simulation resulted in the significant stabilization of the disk (Jiang, Davis & Stone 2016). However, the global model does not confirm these results. The stabilization of the disk, which appears according to local prediction, is not found in global models considering a large range of radii. Fig. 4 presents the stability parameter profile s defined in Eq. 8. For the inner area of the disk, Thomson component of opacity dominates and temperature is too large to expect any form of stabilization. Outer area of the disk characterize the larger value of total opacity temperature about $1.5 - 2 \times 10^5 K$ and negative values of s (the bump temperatures). The significant gradient of the s is correlated with the gradient of temperature and gradient of κ in the opposite direction. The stability parameter, presented in Fig. 4 can reach values between -3 and $-3 + 7\mu$ (0.92 for our choice of μ). In Fig. 4 the typical profile of the *s* parameter is presented. As the bump is approximately Gaussian function, centered at 1.75×10^5 K, with standard deviation $\sigma = 0.82 \times 10^5$ K, it is expected that the strongest effect of the stabilizing slope would be visible for such temperatures. The combined outcome of the stabilizing influence of the negative slope of the bump and destabilizing influence of the positive slope of the bump for the dynamical model is presented in Fig. 5. In contrast to the results of Jiang, Davis & Stone (2016), the iron bump does not stabilize the disk. However, it complicates the lightcurve pattern (many small short flares preceding main outbursts instead of one simple flare), due to the complexity of the photon absorption process, but the inner regions of the disk remains hot enough to perform the limit-cycle oscillations. In effect, the bump partially stabilizes the disk - the amplitude $L_{\rm max}/L_{\rm min}$ decreases from 156 for model with constant κ from lower panel of 5 to 16.1 for model with bump (upper panel of 5). The detailed analysis of the lightcurve shape is presented in Table 1. Since the timescales presented in Fig. 5 are much longer than the duration of observation (lasting up to several decades), it is impossible to find such a lightcurve using the direct method. For such a black hole mass, during the phase of

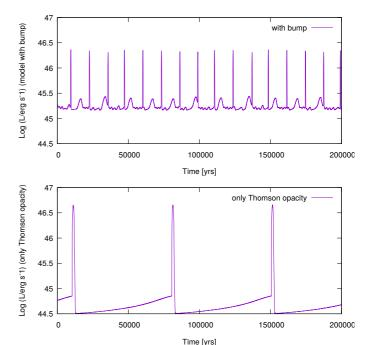


Fig. 5. Results of the time-dependent model for $M = 5 \times 10^8 M_{\odot}$, $\dot{m} = 0.03$ (same as in Jiang, Davis & Stone (2016)).

model	amplitude A	period P [yrs]	width Δ
κ with bump	16.1	12635	0.0023
Thomson <i>κ</i>	156	70197	0.0044

Table 1. The table describing the flare parameters for the model from Fig. 5 with κ described by formula (??) (second row) and only Thomson κ (third row). Those parameters were described more precisely in Grzędzielski et al. (2017).

fastest growth of the luminosity, the luminosity change can reach 1 per cent per year. The shape of the lighturve can be reflected in the Eddington rate statistic - similar objects, being in the different phase of the limit-cycle presented in Fig. 4 can emit the radiation with different luminosity and spectra. However, in case of much smaller black hole masses new timescales are perhaps accessible to observations. For example, digitalization of Harvard plates (Grindlay et al. 2012)¹ will bring lightcurves on the order of a hundred years and perhaps the outbursts of AGN disks can be discovered.

5. Conclusions

In our previous paper (Grzędzielski et al. 2017) we computed large grids of models confirming the universality of radiation pressure instability across the BH mass-scale. In this paper we changed the opacity prescription to examine the heavy atoms influence on the accretion disk instability. Comparison between two models presented in Table 1 leads to the conclusions that heavy atoms stabilize the disk partially, but do not imply that the variability vanishes. This stabilizing effect manifests itself rather in a significant period and amplitude decrease, without a relative broadening of the outbursts with respect to their separation . Additionally, some mild *precursors*, being an outcome of a non-monotonic profile of the *s* parameter distribution, are also visible. That partial stabilization, being an important effect for

¹ http://dasch.rc.fas.harvard.edu/

the Active Galactic Nuclei, has only weak influence on the radiation pressure among all BH mass-scale in accretion disk under the assumption of solar metallicity. In case of sources with different metallicity, this effect can change its extent. Finally, we conclude that the radiation pressure driven limit cycle oscillations, suffering some disturbances from the *Iron Opacity Bump* in case of the AGN disks are also expected, at least for moderately large supermassive black holes ($M = 5 \times 10^8 M_{\odot}$).

Acknowledgments

This work was supported in part by the grants DEC-2012/05/E/ST9/03914 and 2015/18/M/ST9/00541 from the Polish National Science Center.

References

- Abramowicz, M. A., Czerny, B., Lasota, J. P., Szuszkiewicz, E. E. J., et al. 1988, ApJ, 332, 646
- Alexander, D. R., Rypma, R. L., Johnson, H. R. 1983, ApJ, 272, 773
- Altamirano, D., Belloni, T., Linares, M., van der Klis, M. et al. 2011, ApJ, 742, L17
- Belloni, T., Klein-Wolt, M., Méndez, M., van der Klis, M., van Paradijs, J. 2000, A&A, 335, 271
- Blaes, O. 2014, Space Sci. Rev., 183, 221
- Czerny, B., Siemiginowska, A., Janiuk, A., Nikiel-Wroczyński, B., Stawarz, Ł. 2009, ApJ, 698, 840
- Farrell, S. A., Webb, N. A., Barret, D., Godet, O., Rodrigues, J. M. 2009, Nature, 460, 73
- Farrell, S. A., Webb, N. A., Barret, D., Godet, O., Rodrigues, J. M. 2012, ApJ, 752, 34
- Grindlay, J., Tang, S., Los, E. and Servillat, M. 2012, New Horizons in Time Domain Astronomy, Proceedings of the International Astronomical Union, 285, 29
- Grzędzielski, M., Janiuk, A., Czerny, B., Wu, Q. 2017, in press, ArXiv e-prints, 1609.09322
- Janiuk, A., Czerny, B., Siemiginowska, A. 2002, ApJ, 576, 908
- Janiuk, A., Grzędzielski, M., Capitanio, F., Bianchi, S. 2015, A&A, 574
- Janiuk, A., Misra, R., A&A, 540, 114
- Jiang, Y.-F., Davis, S. W., Stone, J. M. 2016, ApJ, 827, 10
- Lasota, J.-P., Alexander, T., Dubus, G., Barret et al. 2011, ApJ, 735, 89
- Lightman, A. P., Eardley, D. M. 1974, ApJ, 187, 1
- Pringle, J. E., Rees, M. J., Pacholczyk, A. G. 1973, A&A, 29, 179
- Ross, J., Latter, H., Tehranchi, M. 2017, arXiV e-prints, 1703.00211
- Różańska, A., Czerny, B., Życki, P. T., Pojmański, G. 1999, MNRAS, 305, 491
- Seaton, M. J., Yan, Y., Mihalas, D., Pradhan, A. K. 1994, MNRAS, 266, 805
- Servillat, M., Farrell, S. A., Lin, D., Godet, O., Barret, D., Webb, N. A. 2011, ApJ, 743, 6
- Shakura, N. I., Sunyaev, R. A. 1973, A&A, 24, 337
- Shakura, N. I., Sunyaev, R. A 1976, MNRAS, 175, 613
- Szuszkiewicz, E. 1990, MNRAS, 244, 377
- Wu, Q., Czerny, B., Grzędzielski, M., Janiuk et al. 2016, ApJ, 833, 79