A Consistent Theory of Decaying Dark Matter Connecting IceCube to the Sesame Street

Marco Chianese a,b,c* and Alexander Merle c†

^aINFN, Sezione di Napoli,
Complesso Univ. Monte S. Angelo, I-80126 Napoli, Italy
^bDipartimento di Fisica Ettore Pancini, Università di Napoli Federico II,
Complesso Univ. Monte S. Angelo, I-80126 Napoli, Italy
^cMax-Planck-Institut für Physik (Werner-Heisenberg-Institut),
Föhringer Ring 6, 80805 München, Germany

November 5, 2021

Abstract

The high energy events observed at the IceCube Neutrino Observatory have triggered many investigations interpreting the highly energetic neutrinos detected as decay products of heavy unstable Dark Matter particles. However, while very detailed treatments of the IceCube phenomenology exist, only a few references focus on the (non-trivial) Dark Matter production part – and all of those rely on relatively complicated new models which are not always testable directly. We instead investigate two of the most minimal scenarios possible, where the operator responsible for the IceCube events is directly involved in Dark Matter production. We show that the simplest (four-dimensional) operator is not powerful enough to accommodate all constraints. A more non-minimal setting (at mass dimension six), however, can do both fitting all the data and also allowing for a comparatively small parameter space only, parts of which can be in reach of future observations. We conclude that minimalistic approaches can be enough to explain all data required, while complicated new physics seems not to be required by IceCube.

*email: chianese@na.infn.it †email: amerle@mpp.mpg.de

1 Introduction

The IceCube Neutrino Observatory, a neutrino telescope located at the Amundsen-Scott South Pole Station, is a unique window to observe highly energetic neutrinos reaching the Earth's surface, originating from sources as close as the upper regions of the atmosphere up to extra-galactic objects [1]. Its applications to closer sources range from a more precise determination of the atmospheric neutrino flux [2] over measuring the properties of active neutrinos [3] and constraining those of sterile neutrinos [4] to astrophysical findings such as the shadowing effect of the moon on cosmic rays [5]. As for the wider sources, IceCube's goal is to investigate several types of astrophysical neutrino emitters, its possible applications ranging from astrophysical point sources [6] over Dark Matter annihilation [7] to supernovae [8]. Finally, also certain exotic particles may leave visible signatures in the detector, such as magnetic monopoles [9].

A big surprise in the data taken between 2010 and 2013 was the detections of three very high energy events, reported in Refs. [10–12]. These events have been under such scrutiny and have generated such an amount of interest, that they have even been given names after characters of the Sesame Street [13] for better recognition: Ernie (1.14 PeV), Bert (1.04 PeV), and Big Bird (2.2 PeV).

The origin of these very high energy events is still unclear, though. The initial discussion was immediately targeting various astrophysical sources, see Refs. [14–16] for comprehensive treatments and extensive lists of references. However, in the particle physics community, great interest arose instead in relating the detections to the physics of Dark Matter (DM), in order to address one of the most fascinating topics in all of science. It had been argued that such high energy events probably cannot originate from DM annihilation [17] because of the unitarity bound [18, 19]. Thus, although this bound may be circumvented [20], most works have focused on DM decay instead. Looking at the literature, most authors consider the decay of superheavy DM-type particles [17, 21–32], although some work has also been presented on lower-mass candidates boosted to high energies [33,34]. While all kinds of phenomenological aspects of the signal are considered, like e.g. its variation with the DM profile [35], most settings are not specified very accurately from the particle physics side, making it tempting to unify the treatments based on a set of effective operators mediating DM decay [36, 37]. Although the IceCube part has been treated in great detail, the literature on how to produce such a type of DM in the first place appears a bit scarce in comparison. Nevertheless, there are some notable exceptions which treat the full course of DM production down to an analysis of the IceCube signal: in the examples found, the DM particles are e.g. produced in a secluded sector [38], by freeze-out with resonantly enhanced annihilations [39], or via freeze-in [40].

It is this latter mechanism we would also like to focus on in our current work. While Ref. [40] investigated a full model based on left-right symmetry, we go the opposite way and try to be very minimalistic by asking the question which of the possible operators mediating DM decay [36,37] could at the same time be responsible for DM production in the early Universe. We will in particular focus on the 4-dimensional operator discussed in Ref. [36], which allows the DM particle to directly decay into a neutrino and a SM Higgs,

as well as on an alternative leptophilic 6-dimensional operator which has a somewhat richer phenomenology and features the same predictions as the one discussed in Ref. [37]. As we will see, while the minimal (d=4)-operator is in fact not sufficient to bring DM production in accordance with the IceCube signal (unless both parts are disentangled, as in Ref. [40]), the (d=6)-operator turns out to be powerful enough: not only can it accommodate for all data and bounds, but it actually leaves us with a potentially testable allowed window. We therefore show that, beyond the ingredients needed for DM production and (of course) a candidate DM particle, no complicated new physics is needed to ensure both consistency and testability.

This paper is structured as follows. We start by introducing the basic underlying setup in Sec. 2, before giving a general discussion on the necessary characteristics of decaying DM in Sec. 3. DM production with the different operators is discussed in detail in Sec. 4, before our numerical results are presented and discussed in Sec. 5. We finally conclude in Sec. 6. Technical details are given in App. A, which lists the explicit expressions for all matrix elements used in the computation of DM production.

2 The basic idea

Our basic idea is to explicitly compute DM production for two operators that have been used to explain the IceCube high energy signals, namely $\overline{L_L}H\chi$ [36] and $(\overline{L_L}\ell_R)(\overline{L_L}\chi)$ [37], which both feature a DM particle χ transforming as $\chi \sim (\mathbf{1}, \mathbf{1}, 0)$ under the Standard Model (SM) gauge group $SU(3)_C \times SU(2)_L \times U(1)_Y$. Note that χ is basically a right-handed neutrino; however, we would like to keep the discussion general as there may also be settings in which χ has some further non-trivial charges, and thus there may also be alternative interpretations of χ .

Explicitly, the two different operators are:

1. The 4-dimensional operator [36]:

$$y_{\alpha\chi}\overline{L_{L\alpha}}H\chi. \tag{1}$$

Here, χ is the DM particle introduced above, $H \sim (\mathbf{1}, \mathbf{2}, +1/2)$ is the SM Higgs doublet, and $L_{L\alpha} \sim (\mathbf{1}, \mathbf{2}, -1/2)$ is the left-handed lepton doublet of generation α , with $\alpha = e, \mu, \tau$. Note that the operator in Eq. (1) is allowed as soon as all the necessary particles exist.

2. The **6-dimensional operator** (phenomenologically identical to yet different from the one in Ref. [37]):

$$\frac{\lambda_{\alpha\beta}\lambda_{\gamma}'}{M_S^2} \left(\overline{(L_{L\alpha})^C} i\sigma_2 L_{L\beta} \right) \left(\overline{\ell_{R\gamma}} \chi \right) , \qquad (2)$$

where the superscript C indicates fermionic charge-conjugation, $\Psi^C = \tilde{C} \ \overline{\Psi}^T$ with $\tilde{C} = i\gamma^2\gamma^0$, $i\sigma_2 = \begin{pmatrix} 0 & 1 \\ -1 & 0 \end{pmatrix}$ is a matrix in the $SU(2)_L$ group space, and $\ell_{R\gamma}$ is the right-handed charged lepton field of generation γ .

In order to compute DM production accurately, we need to find a viable ultraviolet completion behind the effective operator given in Eq. (3). We can do this by introducing an electrically charged but $SU(2)_L$ singlet scalar $S^+ \sim (\mathbf{1}, \mathbf{1}, 1)$ (and its antiparticle). This new scalar features a (potentially) lepton number violating coupling just like that used in the Zee-Babu model [41–43]:

$$\lambda_{\alpha\beta} \overline{(L_{L\alpha})^C} i\sigma_2 L_{L\beta} S^+ + h.c. \tag{3}$$

Furthermore, the new particle S^{\pm} can couple to the DM particle χ according to

$$\lambda_{\gamma}' \overline{\ell_{R\gamma}} \chi S^{-} + h.c. \tag{4}$$

Thus, for a very heavy particle S^{\pm} of mass M_S , the effective operator in Eq. (2) is generated if the charged scalar is integrated out.

We are thus in a situation where, depending on the values of the couplings $y_{\alpha\chi}$, $\lambda_{\alpha\beta}$, and λ'_{γ} , as well as on the mass M_S , it could very well be that either the operator in Eq. (1) or the one in Eq. (3) can be dominant.

For example, we could also have obtained an operator similar to that in Eq. (2), namely $(\overline{L_L}\ell_R)(\overline{L_L}\chi)$, had we simply integrated out the SM-Higgs in case it coupled as in Eq. (1) (this was in fact the operator originally discussed in Ref. [37]). However, in that case the two operators in Eqs. (1) and (2) would not be independent – instead, the 6-dimensional operator would be induced by the 4-dimensional one and both would contain the coupling $y_{\alpha\chi}$. In particular, the (d=6)-operator would feature a second small coupling and would be subdominant compared to the 4-dimensional one.

On the other hand, we can also generate a situation in which the (d = 6)-operator can dominate over the (d = 4)-operator, and which contains the simple setting discussed. Let us assume an A_4 symmetry (see, e.g., Refs. [44–47] for details), and let us take the following assignment:

$$L_{L} = (L_{Le}, L_{L\mu}, L_{L\tau}) \sim \mathbf{3}, \quad \ell_{R} = (e_{R}, \mu_{R}, \tau_{R}) \sim \mathbf{3},$$

$$H_{1} \sim \mathbf{1}, \quad H_{2} \sim \mathbf{1}', \quad H_{3} \sim \mathbf{1}'',$$

$$S^{+} = (S_{1}^{+}, S_{2}^{+}, S_{3}^{+}) \sim \mathbf{3}, \quad \chi \sim \mathbf{1},$$
(5)

where we have split both H and S into several components, for the sake of a suitable assignment, which however will not change much (in particular if we set the component masses equal). The three Higgs doublets $H_{1,2,3}$ are required to give different masses to e, μ , and τ . Under these assignments, the operator $\overline{L_L}H_{(1,2,3)}\chi$ is forbidden at tree-level, because it would transform as $\mathbf{3} \otimes (\mathbf{1}, \mathbf{1}', \mathbf{1}'') \otimes \mathbf{1} \not\supset \mathbf{1}$, while $\left(\overline{(L_L)^C}i\sigma_2L_L\right)\left(\overline{\ell_R}\chi\right) \sim (\mathbf{3} \otimes \mathbf{3}) \otimes (\mathbf{3} \otimes \mathbf{1}) \supset \mathbf{3} \otimes \mathbf{3} \supset \mathbf{1}$. However, once the vacuum expectation values $\langle H_{2,3}\rangle$ break the A_4 -symmetry, one can generate the operator $\overline{L_L}H_{(1,2,3)}\chi$ at 1-loop level by gluing together the vertices $\overline{\ell_R}\chi S$, $\overline{L_L}H\ell_R$, and $\overline{(L_L)^C}L_LS$. Then, the resulting (d=4)-operator only arises at one-loop

level and is suppressed by being proportional to the cube of the tiny coupling, whereas the (d = 6)-operator is only suppressed by its square. Thus, indeed, depending on the situation, one or the other operator might be dominant, and it thus makes sense to discuss both cases in some detail.

As a final subtlety we already hinted on, note that the operator in Eq. (2) in fact slightly differs from the one used in Ref. [37], which would rather be of the form $(\overline{L_L}\ell_R)(\overline{L_L}\chi)$. The reason for this is that Ref. [37] relied on the earlier classifications of operators presented in Refs. [48,49]. However, these older references only treated operators which lepton number violation solely originated from the right-handed neutrino sector, while in Eq. (3) it has its origin in a new scalar field which prevents the full Lagrangian from being assigned a lepton number. However, in what concerns the IceCube phenomenology, the two operators $(\overline{L_L}\ell_R)(\overline{L_L}\chi)$ and $((\overline{L_L})^C i\sigma_2 L_L)(\overline{\ell_R}\chi)$ are, in fact, indistinguishable with the present IceCube accuracy [37]. Instead, we focus on whether or not the constraints derived from IceCube can be met by the DM produced in the early Universe with the two operators.

3 General thoughts on decaying DM and IceCube

The next point to discuss is the type of DM we would like to investigate, which is restricted by both its production in the early Universe and the IceCube data. The production mechanism we would like to use is freeze-in production [50], see Sec. 4 for details, in which the DM particles are never in thermal equilibrium but are still feebly coupled to the SM and thus gradually produced from the thermal bath in the early Universe. We should note that, during the final phase of this work, Ref. [40] appeared which was thus the first to discuss freeze-in production in connection to the IceCube high energy events. This reference features a full Left-Right symmetric model, in which DM production and the IceCube events arise from different parts of the theory. This is indeed one way to get things consistent. We do however pursue a different path and investigate whether DM production and the IceCube events could arise from one and the same interaction. Note further that Ref. [40] relied on some couplings being very tiny, which may seem like an unnatural fine tuning at first sight. However, as we will show, a large degree of fine tuning is in fact unavoidable for decaying DM of the type accessible at IceCube, which is simply reflected by the settings of both Ref. [40] and our work.

Decaying DM is in general somewhat unnatural, in the sense that the lifetime of the DM particles has to be at least larger than the age of the Universe [51], which means that the DM decay necessarily has to be a suppressed process. Now the question arises how we can possibly obtain such strong suppressions, keeping in mind that the decay rate of any particle roughly scales with some power of its mass, unless some conservation law keeps it stable (which is intrinsically not possible for decaying DM).

Various reasons for a suppressed decay rate could be thought of:

1. **Small phase space:** This can be achieved by either choosing the mass of the decaying particle to be small or to only allow for final state particles whose sum of masses

is nearly identical to the mass of the parent particle. The former is employed, for example, for keV sterile neutrinos [52,53], while the latter option was e.g. used to explain the 3.5 keV hint [54,55] by decays of excited DM states [56,57].

- \Rightarrow Both these options are not applicable if we want to have very highly energetic final states, as needed to explain the IceCube data.
- 2. Planck-scale suppressed operators: In some cases, processes that are otherwise forbidden may only be induced at very high energies [58], where gravity is expected to break global symmetries [59]. The resulting interaction (or in this case decay) rates are then usually very small.
 - ⇒ This could actually work in the case at hand. However, unless a full UV-complete theory is specified, an introduction of Planck-scale suppressed operators is not much more than a parametrisation of the apparent lack of knowledge.
- 3. Couplings tuned to tiny values: After all, this is the remaining possibility once other ideas are exhausted. However, given that the previous two possibilities either do not work or are just pushing the problem to different scales, tuning seems to be the final generic option. Or, turning round the logic, any setting explaining the IceCube data via decaying DM will necessarily be tuned, unless unknown exotic high-scale physics is assumed, which may alleviate the tension.
 - ⇒ To explain IceCube in terms of decaying DM, tuning actually seems to be the most "natural" option: if the high-energy signals are to be explained by DM decay, there will be hardly any way around fine-tuning certain couplings.

There are in fact no other simple ways to suppress the decay rate, because apart from the initial state mass, from the phase space, and from the size of the squared matrix element, there are simply no other ingredients that could possibly be varied.

The next point is to summarise the constraints arising from the requirement of the correct IceCube phenomenology. As for the mass, given that the maximum energy of the IceCube events has been measured to be about 2 PeV [11, 12], the mass of the DM particle will be constrained to be:

$$m_{\chi} \sim 4 \text{ PeV} = 4 \cdot 10^6 \text{ GeV} \quad [\sim 5 \text{ PeV} = 5 \cdot 10^6 \text{ GeV}],$$
 (6)

as suggested by a 2-body [3-body]¹ decay into two [three] practically massless final states. Assuming the DM lifetime to be 10²⁸ sec, for the two operators under consideration the following rough conditions have to be met:

• for $y_{\alpha\chi}\overline{L_{L\alpha}}H\chi$ & $m_{\chi}=4$ PeV, we obtain

$$|y_{\alpha\chi}| \sim 1.8 \times 10^{-29}$$
, (7)

¹The estimated mass value of 5 PeV instead of the naive expectation of 6 arises from the shape of the 3-body decay spectrum.

in accordance with Eq. (44) from Ref. [32].²

• for $\frac{\lambda_{\alpha\beta}\lambda'_{\gamma}}{M_S^2} \left(\overline{(L_{L\alpha})^C} i\sigma_2 L_{L\beta} \right) \left(\overline{\ell_{R\gamma}} \chi \right) \& m_{\chi} = 5 \text{ PeV}$, we roughly have

$$\sqrt{|\lambda_{\alpha\beta}\lambda_{\gamma}'|} \sim 1.6 \cdot 10^{-21} \times \left(\frac{M_S}{1 \text{ GeV}}\right) ,$$
 (8)

according to the DM decay width, whose general expression will be given later.

These constraints already anticipate the key point which will show up in our analysis: while for the (d=6)-operator from Eq. (3), one can adjust two couplings $(\lambda_{\alpha\beta}$ and $\lambda'_{\gamma})$ and one mass (M_S) to meet the IceCube and DM production constraints at the same time, the (d=4)-operator from Eq. (2) only features one single coupling $y_{\alpha\chi}$ to play with. It can thus be expected that successful DM production should be much harder to achieve in case only this single operator is used. The authors of Ref. [40] have recognised this fact, however, in their case no problem arose because of extended gauge interactions being present in addition to the (d=4)-operator from Eq. (2). We will instead try to stick to the most minimal case possible so that – apart from the DM mass m_{χ} – we only use the minimal set of new quantities available, i.e., $y_{\alpha\chi}$ for the (d=4)-operator and $(\lambda_{\alpha\beta}, \lambda'_{\gamma}, M_S)$ for the (d=6)-operator.

4 Freeze-in production of Dark Matter

Clearly, if we aim to explain the high energy events at IceCube by DM decay, it is not sufficient to just assume some heavy particle which happens to have the correct abundance and lifetime, but it has to be produced in a suitable way in the early Universe. The most generic production mechanism for WIMP-like DM is the so-called thermal freezeout [60–62]. However, this mechanism would not work in the case at hand for two reasons: not only were the interaction strength required to produce the DM be so large that the decay of the DM particles would proceed much too fast, but the mass required to explain the IceCube events would also be so large that the particle would be kinematically not accessible at very early times, too quickly, and thus overclose the Universe.

On the other hand, in particular for very feeble interactions, freeze-in from the thermal bath is a very good alternative. In that case, the interactions of the DM particles are so weak that they never thermalise. However, they can be gradually produced at high temperatures $T\gg m_\chi$ from the primordial plasma and simply remain present in the Universe because the rate of the back-reaction is too small and the decay proceeds too slowly. In this way a sizable DM abundance can be built up, at least until the temperatures in the Universe reach the DM mass, $T\sim m_\chi$, at which point the DM particle becomes kinematically hard to access. The first reference we are aware of discussing such type

²It is worth noticing that there is a typo in the Eq. (4.2) in Ref. [36] concerning the size of the coupling. However it does not affect the results of their analysis, since the neutrino flux is inversely proportional to the DM lifetime that has been considered equal to $\mathcal{O}(10^{28})$ sec.

of mechanism was by Langacker in 1989 [63], where freeze-in type production of sterile neutrinos has been discussed. However, the whole process was systematised and given a catchy name only much later in Ref. [50], where a frozen-in particle is called a FIMP ("Feebly Interacting Massive Particle"). Note that, unfortunately, there is an incorrect information about freeze-in present in the literature, namely that this production from the thermal plasma would actually produce a spectrum of thermal shape (i.e., Bose-Einstein or Fermi-Dirac depending on the spin of the particle), just suppressed by a momentum-independent prefactor. However, as has e.g. been shown in Ref. [64] for the aforementioned case of non-resonant sterile neutrino production, this is in general not true and the resulting spectrum is in fact non-thermal. Alternatively, one can see that easily by inserting a thermal DM distribution into the equations from Ref. [50], which will clearly not be a viable solution. However, for our case the DM particle is very heavy and by that effectively act as cold DM, i.e., with non-relativistic velocities, no matter how the spectrum looks in detail.

The evolution of the number density n_{χ} of DM particles during the history of the Universe is described by the Boltzmann equation. It is useful to cast the Boltzmann equation in terms of the yield $Y_{\chi} \equiv n_{\chi}/\mathfrak{s}$, with \mathfrak{s} being the entropy density whose expression as a function of the temperature T of the thermal bath is

$$\mathfrak{s} = \frac{2\pi^2}{45} g_*^{\mathfrak{s}} (T) T^3. \tag{9}$$

Here, $g_*^{\mathfrak{s}}(T)$ is the sum of the relativistic entropy degrees of freedom weighted by the temperatures of each species in the plasma. The Boltzmann equation reads:

$$\frac{dY_{\chi}}{dT} = -\frac{1}{\mathcal{H}T\mathfrak{s}} \left[\frac{g_{\chi}}{(2\pi)^3} \int \mathcal{C} \frac{d^3 p_{\chi}}{E_{\chi}} \right], \tag{10}$$

where the quantity in brackets contains a general collision term \mathcal{C} and \mathcal{H} is the Hubble parameter defined as

$$\mathcal{H} = 1.66\sqrt{g_*(T)} \frac{T^2}{M_{\text{Planck}}}, \tag{11}$$

where M_{Planck} is the Planck mass and $g_*(T)$ is the sum of the relativistic energy degrees of freedom as a function of the temperature T. Eq. (10) has been obtained by assuming that the relativistic degrees of freedom of the thermal bath do not change with decreasing of the temperature, i.e.,

$$\frac{dg_*}{dT} = \frac{dg_*^{\mathfrak{s}}}{dT} = 0. ag{12}$$

In our framework, this is a very good approximation, since we are interested in DM masses larger than the electroweak scale. In this regime, we can simply assume $g_* = g_*^5 = 106.75$, the value corresponding to the total number of relativistic degrees of freedom in the SM at high temperature.

The Boltzmann equation (10) describes how the yield Y_{χ} changes as a function of the temperature T. By integrating this equation over the temperature, or over the auxiliary

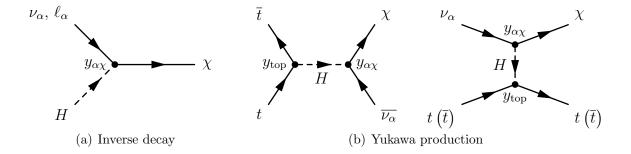


Figure 1: Feynman diagrams providing the dominant contribution to the DM production in case of 4-dimensional operator $\overline{L_L}H\chi$.

variable $x \equiv m_\chi/T$, one obtains the DM relic abundance

$$\Omega_{\rm DM}h^2 = \frac{2m_{\chi}\mathfrak{s}_0}{\rho_{\rm crit}/h^2} \left[m_{\chi} \int_0^\infty dx \frac{1}{x^2} \left(-\left. \frac{dY_{\chi}}{dT} \right|_{T = \frac{m_{\chi}}{x}} \right) \right] , \tag{13}$$

where $\mathfrak{s}_0 = 2891.2 \,\mathrm{cm}^{-3}$ is today's entropy density and $\rho_{\mathrm{crit}}/h^2 = 1.054 \times 10^{-5} \,\mathrm{GeV} \,\mathrm{cm}^{-3}$ is the critical density [65]. Note that the collision term (as we will show) basically switches off for $T \gg M_S$ and $T \ll M_S$, which justifies the integration limits 0 and ∞ , respectively. In the above expression, the factor 2 accounts for the contribution of DM anti-particles to the relic abundance in case of Dirac DM. The result of Eq. (13) has to be compared to the observed value of the DM relic abundance, whose 1σ range obtained by Planck [66] is equal to

$$\Omega_{\rm DM} h^2 \big|_{\rm obs} = 0.1188 \pm 0.0010 \,.$$
 (14)

In the following we will show the processes that are involved in the DM production and report the Boltzmann equation for the settings under consideration.

4.1 The processes behind DM production

4.1.1 The 4-dimensional operator

Let us first show the diagrams responsible for DM production for the case of the (d = 4)operator of Eq. (1). In this scenario, the processes that provide the dominant contributions
to DM production are depicted in Fig. 1. In particular, such processes are:

- inverse decay processes like $\nu_{\alpha} + H^0 \to \chi$ and $\ell_{\alpha} + H^+ \to \chi$, which occur when the DM mass m_{χ} is larger than $m_H + m_{\nu,\ell}$ and which are weighted by $|y_{\alpha\chi}|^2$;
- Yukawa production processes like $t + \overline{t} \to \chi + \overline{\nu_{\alpha}}$, whose squared matrix elements are proportional to $|y_{\alpha\chi} y_{\text{top}}|^2$.

In general, DM particles can be also produced by other Higgs-mediated processes through all the SM Yukawa interactions. However, the dominant contribution is provided by the top quark interactions because the top Yukawa coupling y_{top} is $\mathcal{O}(1)$. Indeed, the other processes are negligible due to the smallness of the corresponding Yukawa couplings. In this case, the Boltzmann equation (10) is given by [50]:

$$\frac{dY_{\chi}^{(d=4)}}{dT} = \frac{dY_{\chi}}{dT} \bigg|_{\text{inv.dec.}} + \frac{dY_{\chi}}{dT} \bigg|_{\text{Yuk.prod.}}, \tag{15}$$

where

$$\frac{dY_{\chi}}{dT}\Big|_{\text{inv.dec.}} = -\frac{m_{\chi}^{2}\Gamma_{\chi}^{(d=4)}}{\pi^{2}\mathcal{H}\mathfrak{s}}K_{1}\left(\frac{m_{\chi}}{T}\right), \tag{16}$$

$$\frac{dY_{\chi}}{dT}\Big|_{\text{Yuk.prod.}} = -\frac{1}{512\pi^6 \mathcal{H}\mathfrak{s}} \int ds \, d\Omega \sum_{\alpha=e,\mu,\tau} \frac{W_{t\bar{t}\to\overline{\nu_{\alpha}}\chi} + 2W_{t\nu_{\alpha}\to t\chi}}{\sqrt{s}} K_1\left(\frac{\sqrt{s}}{T}\right). \quad (17)$$

Here, K_1 is the first modified Bessel function of second kind. The first term on the right-hand side of the Boltzmann equation (15) accounts for the *inverse decay* contribution, diagram (a) in Fig. 1, and it is proportional to the total decay width $\Gamma_{\chi}^{(d=4)}$, given by:

$$\Gamma_{\chi}^{(d=4)} = \sum_{\alpha=e,\mu,\tau} \frac{|y_{\alpha\chi}|^2}{8\pi} m_{\chi}. \tag{18}$$

The second term, instead, is related to the Yukawa production, cf. diagrams (b) in Fig. 1. In particular, the integral of Eq. (17) is performed on the centre-of-mass energy s and the solid angle Ω , and the quantities $W_{ij\to kl}$ (where i,j,k,l label the particles involved in the respective reaction) are related to the squared matrix elements of the corresponding processes. Their expressions are reported in App. A.

It is important to note that, in the Boltzmann equation (15), the processes destroying DM particles are negligible and need not be taken into account. This is the main characteristic of the FIMP production mechanism, where a vanishing number density (i.e., $n_{\chi}=0$) is generally assumed as initial condition of the Universe and where the interaction rates are suppressed by the feebleness of the SM-DM coupling. The decay rate of χ particles is also negligible, since their lifetime $\tau_{\chi}=\Gamma_{\chi}^{-1}$ has to be at least larger than the age of the Universe in order to have a DM-related signal in the IceCube detector today.

All the previous quantities have been obtained for the case of Dirac DM particles. However, it is worth observing that, for Majorana DM particles, the final results effectively do not change, since such the factor of 2 in Eq. (13) is absorbed by the counting of processes that contribute to the relic abundance. For instance, in the case of the inverse decay processes the factor of 2 is absorbed by the decay width $\Gamma_{\chi}^{(d=4)}$ that doubles for Majorana DM particles.

In general, the integral in Eq. (13) has to be evaluated by means of a numerical approach. However, it can be easily computed in case of the inverse decay process being the dominant

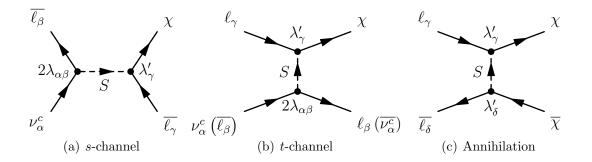


Figure 2: Feynman diagrams responsible the DM production in a setting containing the 6-dimensional operator $(\overline{(L_{L\alpha})^C}i\sigma_2L_{L\beta})$ $(\overline{\ell_{R\gamma}}\chi)$.

contribution. In this instance, one obtains:

$$\Omega_{\rm DM} h^2 \big|_{\rm inv.dec.} = 0.1188 \left(\frac{106.75}{g_*} \right)^{3/2} \left(\frac{\sum_{\alpha=e,\mu,\tau} |y_{\alpha\chi}|^2}{7.50 \times 10^{-25}} \right),$$
(19)

which is conveniently normalised to the observed value of DM relic abundance reported in Eq. (14).

4.1.2 The 6-dimensional operator

Let us now discuss the case of the leptophilic (d = 6)-operator $(\overline{(L_{L\alpha})^C}i\sigma_2L_{L\beta})$ $(\overline{\ell_{R\gamma}}\chi)$, which is phenomenologically equivalent to the one proposed in Ref. [37] to explain the IceCube observations. In this case, there exist three different classes of processes (see Fig. 2):

- s-channel processes like $\nu_{\alpha}^{c} + \overline{\ell_{\beta}} \to \overline{\ell_{\gamma}} + \chi$, whose squared matrix elements are proportional to $4 \left| \lambda_{\alpha\beta} \lambda_{\gamma}' \right|^{2}$;
- t-channel processes like $\nu_{\alpha}^{c} + \ell_{\gamma} \to \ell_{\beta} + \chi$ and $\overline{\ell_{\beta}} + \ell_{\gamma} \to \overline{\nu_{\alpha}^{c}} + \chi$, whose squared matrix elements are again proportional to $4 \left| \lambda_{\alpha\beta} \lambda_{\gamma}' \right|^{2}$;
- annihilation processes like $\ell_{\gamma} + \overline{\ell_{\delta}} \to \chi + \overline{\chi}$, whose squared amplitudes are weighted by $\left|\lambda'_{\gamma}\lambda'_{\delta}\right|^{2}$.

It is worth noticing that the coupling $\lambda_{\alpha\beta}$ is anti-symmetric in α and β , due to the structure of the operator in Eq. (2), while a factor of 2 arises from the singlet combination of two SU(2) doublets. This implies that there exist 18 different flavour combinations for the s-channel processes, as well as the t-channel ones. On the other hand, the number of different flavour annihilation processes is 9. In this case, the Boltzmann equation for the

DM particles reads

$$\frac{dY_{\chi}^{(d=6)}}{dT} = \left. \frac{dY_{\chi}}{dT} \right|_{s-\text{ch.}} + \left. \frac{dY_{\chi}}{dT} \right|_{t-\text{ch.}} + \left. \frac{dY_{\chi}}{dT} \right|_{\text{annih.}}, \tag{20}$$

where the three contributions are related to the different processes in Fig. 2. Each term takes the form

$$\frac{dY_{\chi}}{dT}\Big|_{i} = -\frac{1}{512\pi^{6}\mathcal{H}\mathfrak{s}} \int ds \, d\Omega \, \frac{W_{i}}{\sqrt{s}} K_{1}\left(\frac{\sqrt{s}}{T}\right) \,, \tag{21}$$

where for each process the quantities W_i are equal to

$$W_{s-\text{ch.}} = \sum_{\alpha, \gamma = e, \mu, \tau} \sum_{\beta \neq \alpha} W_{\nu_{\alpha}^{c} \overline{\ell_{\beta}} \to \overline{\ell_{\gamma}} \chi}, \qquad (22)$$

$$W_{t\text{-ch.}} = \sum_{\alpha, \gamma = e, \mu, \tau} \sum_{\beta \neq \alpha} \left[W_{\nu_{\alpha}^{c} \ell_{\gamma} \to \ell_{\beta} \chi} + W_{\overline{\ell_{\beta}} \ell_{\gamma} \to \overline{\nu_{\alpha}^{c}} \chi} \right], \qquad (23)$$

$$W_{\text{annih.}} = \sum_{\gamma, \delta = e, \mu, \tau} W_{\ell_{\gamma} \overline{\ell_{\delta}} \to \chi \overline{\chi}}. \tag{24}$$

The DM relic abundance is then obtained by plugging Eq. (20) into Eq. (13) and numerically performing the integral over x. However, it is of interest to obtain an analytical approximation of this integral in the case of s-channel processes being dominant. As will be shown later, these processes by far provide the main contribution to the DM relic abundance in the region where the mass of scalar S is larger than the DM mass, $M_S > m_\chi$. This happens due to the presence of a resonance at $T \approx M_S$. By using the narrow width approximation for the s-channel processes, one gets:

$$\frac{\Omega_{\rm DM} h^2|_{s-{\rm ch.}}}{0.1188} = \begin{cases}
\left(\frac{106.75}{g_*}\right)^{3/2} \left(\frac{\sum_{\alpha,\gamma=e,\mu,\tau} \sum_{\beta\neq\alpha} \left|\lambda_{\alpha\beta} \lambda_{\gamma}'\right|^2}{1.10 \times 10^{-21}}\right) & \text{for } M_S < m_{\chi}, \\
\left(\frac{106.75}{g_*}\right)^{3/2} \left(\frac{\sum_{\alpha,\gamma=e,\mu,\tau} \sum_{\beta\neq\alpha} \left|\lambda_{\alpha\beta} \lambda_{\gamma}'\right|^2}{3.72 \times 10^{-23}}\right) \frac{\left(M_S^2 - m_{\chi}^2\right)^2}{M_S^4} \frac{m_{\chi}}{\Gamma_S} & \text{for } M_S > m_{\chi},
\end{cases}$$
(25)

where the quantity Γ_S is the total decay width of the S particles. For $M_S > m_{\chi}$, It is explicitly given by

$$\Gamma_{S} = \frac{1}{8\pi} \frac{1}{\text{Br}(S \to \ell\nu, \ell\chi)} \left[4 \sum_{\alpha, \gamma = e, \mu, \tau} \sum_{\beta \neq \alpha} \left| \lambda_{\alpha\beta} \lambda_{\gamma}' \right| + \sum_{\gamma = e, \mu, \tau} \left| \lambda_{\gamma}' \right|^{2} \frac{\left(M_{S}^{2} - m_{\chi}^{2} \right)^{2}}{M_{S}^{2} \left(M_{S}^{2} + m_{\chi}^{2} \right)} \right] M_{S}, \quad (26)$$

where Br $(S \to \ell \nu, \ell \chi)$ is the branching ratio of S decaying into relevant particles due to the operators related to DM production. The quantity Br $(S \to \ell \nu, \ell \chi)$ needs some explanation. According to Eqs. (2), (3) and (4), and the discussion in between, it is evident that the scalar S^{\pm} has at least two decay channels,

$$S^{\pm} \to \ell_{\alpha}^{\pm} + \nu_{\beta} (\overline{\nu}_{\beta})$$
 and $S^{\pm} \to \ell_{\gamma}^{\pm} + \chi (\overline{\chi})$ [if $M_S > \chi$], (27)

where the second channel is of course only accessible if the mass of S^+ is larger than those of all its decay products together. However, after all it may be that S^+ also decays into further (e.g. non-SM) particles, depending on the exact model under consideration. While the most minimal setting we could study would have S^+ only coupling to Eq. (27), which would imply Br $(S \to \ell \nu, \ell \chi) \equiv 1$ and which is the case we will mainly study, we will in addition allow for a non-zero decay width Γ_{other} of S^{\pm} into other particles, such that the branching ratio is defined as

$$Br(S \to \ell\nu, \ell\chi) = \frac{\Gamma_{S \to \ell\nu} + \Gamma_{S \to \ell\chi}}{\Gamma_{S \to \ell\nu} + \Gamma_{S \to \ell\chi} + \Gamma_{\text{other}}} \le 1.$$
 (28)

As we will see, putting all information together, we can in fact derive a *lower* bound on Br $(S \to \ell \nu, \ell \chi)$ (and thus on Γ_{other}). Note that Br $(S \to \ell \nu, \ell \chi) < 1$ implies that the couplings have to be increased in order to get the same amount of DM particles.

It is worth noticing that, in the region $M_S > m_{\chi}$, the quantity $\Omega_{\rm DM} h^2|_{s\text{-ch.}}$ is proportional to the second power of an effective coupling and not to the fourth power as in the case of $M_S < m_{\chi}$. This can be shown easily by assuming that all the couplings involved in the DM production are of the same order of magnitude, i.e.,

$$\lambda_{\alpha\beta} = \lambda_{\gamma}' \equiv \lambda \,. \tag{29}$$

It is worth observing that, if this relation is only approximately fulfilled, each process with a different flavour structure would provide a different contribution (weighted by $|\lambda_{\alpha\beta}\lambda'_{\gamma}|^2$) to the DM relic abundance. In particular, in the case of large hierarchies among the couplings $\lambda_{\alpha\beta}$, only the processes proportional to larger couplings would be significant for DM production, implying that one has to take into account a smaller number of processes. Moreover, the annihilation processes could provide the dominant contribution to the DM relic abundance only in the extreme case where the couplings λ'_{γ} are larger than the couplings $\lambda_{\alpha\beta}$ of many orders of magnitude. On the other hand, the IceCube observations are, due to neutrino oscillations, not very sensitive to different flavour structures occuring in DM decay, except for the case where $\chi \to e^+e^-\nu_e$ is the only allowed decay channel, cf. Fig. 3 in Ref. [37].

Under the rather reasonable assumption given by Eq. (29), which we will adopt in our numerical analysis, the quantity $\Omega_{\rm DM} h^2|_{s-{\rm ch.}}$ becomes equal to:

$$\frac{\Omega_{\rm DM} h^2|_{s-{\rm ch.}}}{0.1188} = \text{Br}\left(S \to \ell\nu, \ell\chi\right) \left(\frac{106.75}{g_*}\right)^{3/2} \left(\frac{|\lambda|}{1.49 \times 10^{-12}}\right)^2 \frac{m_\chi}{M_S} \quad \text{for} \quad M_S \gg m_\chi \,. \tag{30}$$

Another quantity required in the present analysis is the total decay width of DM particles, due to the Zee-Babu-inspired coupling introduced above. In this framework, the χ decay processes are depicted in Fig. 3 for both cases, $M_S < m_\chi$ and $M_S > m_\chi$. The total decay

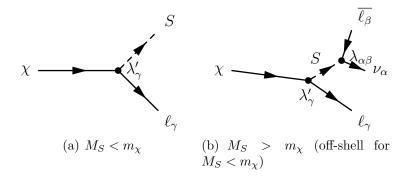


Figure 3: DM decay channels due to the coupling leading to the effective (d = 6)-operator.

width of χ particles is therefore given by

$$\Gamma_{\chi}^{(d=6)} = \begin{cases} \sum_{\gamma=e,\mu,\tau} \frac{\left|\lambda_{\gamma}'\right|^{2}}{16\pi} m_{\chi} & \text{for } M_{S} \ll m_{\chi}, \\ \sum_{\alpha,\gamma=e,\mu,\tau} \sum_{\beta\neq\alpha} \frac{\left|\lambda_{\alpha\beta}\lambda_{\gamma}'\right|^{2}}{1536\pi^{3}} \frac{m_{\chi}^{5}}{M_{S}^{4}} & \text{for } M_{S} \gg m_{\chi}. \end{cases}$$
(31)

As before, the previous expressions have been evaluated in case of Dirac DM particles, but the final results does not change in case of Majorana DM.

5 Numerical results and comparison to IceCube

In the present analysis, the parameter spaces of both models have to be constrained by comparing the DM relic abundance to its observed value, Eq. (14). Moreover, two constraints on the DM lifetime τ_{χ} (i.e., the inverse of total decay width) have to be taken into account: i) τ_{χ} has to be larger than the age of the Universe [51] ($t_{\text{Universe}} \simeq 4.35 \times 10^{17} \text{ sec}$) and ii) it has to be compatible with the IceCube observations. In particular, the IceCube constraints on decaying DM are model-dependent, since the neutrino spectrum depends on the DM decay channels (see Refs. [31,36]). However, the IceCube spectrum sets a lower bound on the DM lifetime of the order of 10^{28} sec, which is approximately model-independent.

5.1 Results for the 4-dimensional operator

The freeze-in DM production through the (d=4)-operator only, which provides a neutrino signal in IceCube at the same time, is already ruled out by the requirement of $\tau_{\chi} > t_{\text{Universe}}$ [51]. To see this, it is worth noticing that the inverse decay processes provide the dominant contribution to the DM relic abundance, as shown in Fig 4.

In this plot we report the ratio between the Yukawa production contribution and the inverse decay one as a functions of the top quark Yukawa coupling y_{top} , for three different DM masses. Here, the coupling y_{top} has been considered as a free parameter since its value

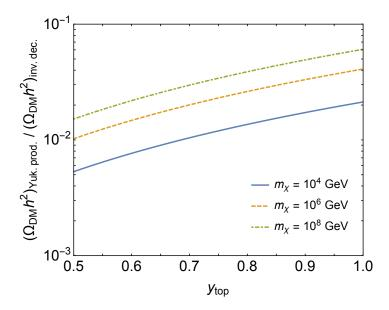


Figure 4: Contributions to the DM relic abundance for the (d = 4)-operator. The ratio between the two processes (*inverse decay* and *Yukawa production*) responsible for DM production is displayed.

runs with the energy and the running depends on the high energy physics. The range considered, namely [0.5, 1.0], covers all the possible values obtained by SM renormalisation group equations [67]. Therefore, Fig. 4 shows that $\Omega_{\rm DM}h^2 \simeq \Omega_{\rm DM}h^2|_{\rm inv.dec.}$ for a large region of the parameter space, implying that the DM relic abundance only depends on the couplings $y_{\alpha\chi}$ as reported in Eq. (19). For any value of DM mass, the correct relic abundance is therefore obtained for

$$\sum_{\alpha=e,\mu,\tau} |y_{\alpha\chi}|^2 \simeq 7.50 \times 10^{-25} \quad \text{(correct relic abundance)}. \tag{32}$$

However, plugging this coupling into Eq. (18) implies that $\tau_{\chi}^{(d=4)} = \left(\Gamma_{\chi}^{(d=4)}\right)^{-1} \ll t_{\text{Universe}}$ for $m_{\chi} = \mathcal{O}(1)$ PeV. Moreover, we would like to stress that, for $m_{\chi} \sim 1$ PeV, the squared coupling has to be

$$\sum_{\alpha=e,\mu,\tau} |y_{\alpha\chi}|^2 \sim 10^{-58} \quad \text{(correct IceCube phenomenology)}, \tag{33}$$

in order to be compatible with the IceCube data [32]. Thus, indeed, DM production and the IceCube high energy events cannot be brought into agreement if only the 4-dimensional operator $\overline{L_L}H\chi$ is at work.

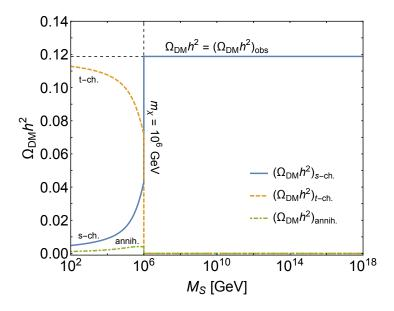


Figure 5: Contributions to the DM relic abundance for the (d = 6)-operator. The contributions of the different processes involved in DM production are shown for $m_{\chi} = 1$ PeV.

5.2 Results for the 6-dimensional operator

Let us now discuss the analysis in the case of the 6-dimensional operator. Fig. 5 shows the contributions of the different processes involved in the DM production as a function of the charged scalar mass, M_S , once the DM mass is fixed to 1 PeV. For each value of M_S , the coupling is chosen to yield the observed DM relic abundance, while Br $(S \to \ell \nu, \ell \chi) = 1$ is kept fixed. Moreover, the sum of all the contributions (lines) corresponds to $\Omega_{\rm DM} h^2|_{\rm obs}$. There exist two different regimes:

- for $M_S < m_{\chi}$, the t-channel processes dominate;
- for $M_S > m_{\chi}$, the main contribution is related to s-channel processes.

The dominance of the s-channel processes holds independently of the DM mass, as long as we are in the regime $M_S > m_\chi$. This is because, when the scalar mediator mass is larger than the DM mass, DM production is entirely driven by the resonance occurring at $T \sim M_S$ (provided that the reheating temperature is above M_S) just before the yield Y_χ freezes in. Therefore, in this region, the DM relic abundance is simply given by Eq. (30). In the left panel of Fig. 6 the DM relic abundance is reported as a function of the variable $x = m_\chi/T$ for $m_\chi = 5.0$ PeV, i.e., the value of DM mass proposed to explain the IceCube PeV data in Ref. [37], and for three different values of the scalar mass. The effective coupling λ defined in Eq. (29) has been fixed to 3.9×10^{-10} , in order to obtain the correct DM relic abundance for $M_S = 3.4 \times 10^{11}$ GeV and Br $(S \to \ell \nu, \ell \chi) = 1$, according to Eq. (30). We will show in the next figure that such a value represents a lower bound on

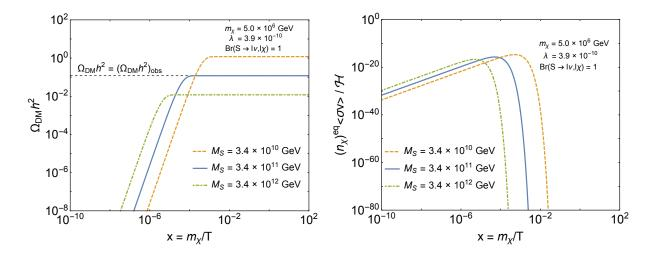


Figure 6: In the left panel, we present the DM relic abundance as a function of the auxiliary variable $x = m_{\chi}/T$. The right panel shows the ratio between the production rate $n_{\chi}^{\text{eq}} \langle \sigma v \rangle$ and the Hubble parameter \mathcal{H} . In both panels, the three lines correspond to different values for the mediator mass M_S , while the other parameters are $m_{\chi} = 5 \text{ PeV}$, $\lambda = 3.9 \times 10^{-10}$, and Br $(S \to \ell \nu, \ell \chi) = 1$.

 M_S , once the constraints on the DM lifetime are taken into account. As one can see, the DM relic abundance increases as the temperature of the bath decreases until it freezes in at $T \sim M_S$. The right panel of Fig. 6 shows the ratio between the DM production rate, i.e. the quantity $n_\chi^{\rm eq} \langle \sigma v \rangle$ over the Hubble parameter \mathcal{H} as given by Eq. (11), as a function of x. This ratio never reaches unity before the freeze-in, implying that the DM particles indeed never reach the thermal equilibrium with the thermal bath – as to be expected for FIMPs. Moreover, it first increases as T decreases for $T > M_S$ and then rapidly falls off, because of the resonance not being met anymore for $T < M_S$.

The main result of the present analysis is reported in Fig. 7. Here, the coupling λ is plotted versus the scalar mediator mass for $m_{\chi}=5$ PeV. The three lines shown explicitly are related to different values of the quantity Br $(S \to \ell \nu, \ell \chi)$, which cannot be larger than one by definition. As visible in Fig. 7, the smaller the branching ratio Br $(S \to \ell \nu, \ell \chi)$, the larger the effective coupling λ needs to be. This behavior is due to the fact that the DM relic abundance is proportional to the product of Br $(S \to \ell \nu, \ell \chi)$ and λ^2 , as can be seen from Eq. (30). Put more intuitively, if Br $(S \to \ell \nu, \ell \chi) < 1$, DM production will be less efficient, which has to be compensated by a larger value of λ . Moreover, the blue region is excluded since the DM lifetime would be smaller than the age of the Universe $t_{\rm Universe}$ [51], whereas the red one is excluded by the requirement $\tau_{\chi} \gtrsim 10^{28}$ sec, according to the bounds from the neutrino spectrum observed in IceCube. This exclusion region is delimited in the plot by the solid red line, corresponding to the relation given by Eq. (8), where equality between the two couplings $(\lambda_{\alpha\beta})$ and λ_{γ} was assumed. It is worth noting that IceCube data provide the most stringent constraint on such a model of heavy DM particles. The

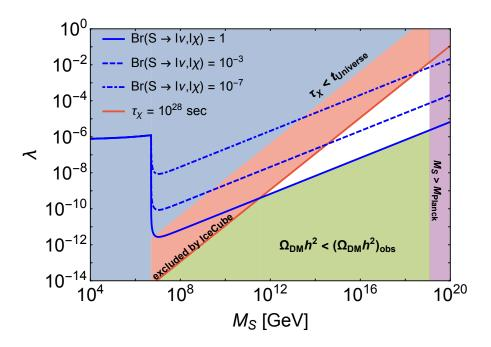


Figure 7: This figure illustrates the allowed region of the parameter space for the (d = 6)operator, once the DM mass has been set to 5 PeV. The excluded regions are related to
the constraints coming from the age of the Universe (blue), the IceCube data (red), and
the Planck mass (purple). The green region represents the part of parameter space where
DM would always be underproduced. The solid red line corresponds to a DM lifetime of 10^{28} sec, according to Eq. (8).

green region, instead, is excluded because of DM being underproduced in that part of the parameter space. At this level, the 1σ uncertainty affecting $\Omega_{\rm DM}h^2|_{\rm obs}$, see Eq. (14), is negligible in practice. The purple region displays the bound related to the Planck mass, which simply arises from our whole treatment only being valid for sub-Planckian scales. Thus, only the white region in the plot is allowed: it accounts for viable DM production and it is compatible with the IceCube observations and with the requirement of $M_S \leq M_{\rm Planck}$. In particular, the IceCube constraint limits the parameter space from the bottom, whereas an upper bound for the parameters considered is obtained by the Planck mass constraint. However, only the values of M_S and λ corresponding to the intersection of the blue lines with the solid red line ($\tau_{\chi} = 10^{28} \, {\rm sec}$) are compatible with both fitting the PeV neutrinos and the DM production. In particular, a lower bound for the scalar mass M_S , as well as for the effective coupling λ , is obtained in correspondence of Br ($S \to \ell \nu, \ell \chi$) = 1. On the other hand, an upper bound for M_S is given by the Planck mass, implying an upper bound for the effective coupling λ and a lower bound for the branching ratio Br ($S \to \ell \nu, \ell \chi$).

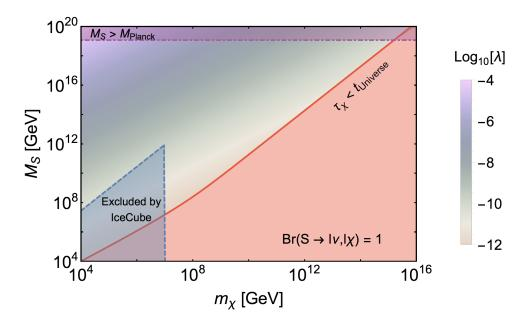


Figure 8: Value of the effective coupling λ defined in Eq. (29) in relation to the two masses, m_{χ} and M_S . The red region is excluded because of $\tau_{\chi} < t_{\text{Universe}}$, whereas the blue one represents the part of the parameter space excluded because of $\tau_{\chi} < 10^{28}$ sec.

Thus, for $m_{\chi} = 5$ PeV, these bounds result to be:

$$3.4 \times 10^{11} \le M_S \le M_{\text{Planck}},$$

 $3.9 \times 10^{-10} \le \lambda \le 0.012,$ (34)
 $3.7 \times 10^{-8} \le \text{Br}(S \to \ell\nu, \ell\chi) \le 1.$

Finally, in Fig. 8, we report the effective coupling λ as a function of the masses m_{χ} and M_S , while the quantity $\text{Br}\left(S \to \ell\nu, \ell\chi\right)$ is set to unity. In this plot, the red region (delimited from above by the solid red line) represents the parameter space excluded due to the constraint related to the age of the Universe. The blue region in the lower left corner corresponds to the part of the parameter space where the DM lifetime is smaller than 10^{28} sec. This value can be considered as the lower bound for the DM lifetime coming from IceCube data. It is worth observing that there exist further constraints coming from cosmological arguments like reionisation [68], which however are strongly model-dependent. Thus, for $\left(\overline{(L_L)^C}i\sigma_2L_L\right)\left(\overline{\ell_R}\chi\right)$, all constraints can be met and IceCube cuts into the allowed regions, implying that future observations may probe further parameter space.

6 Conclusions

In this work, we have made an attempt to answer the question whether the same operator that allows decaying Dark Matter to explain the IceCube result can also lead to successful Dark Matter production in the early Universe. We have used the two probably most generic operators describing the high energy events observed, a fundamental one with mass dimension four and an effective one with mass dimension six. We have argued that, in order to reproduce the correct lifetime needed for decaying Dark Matter, in both cases (and even more generically) some of the couplings involved in the operators need to be really small. Since the Dark Matter mass in this setting needs to be huge, this naturally seems to point towards freeze-in production in the very early Universe.

We have computed the production of Dark Matter for both operators in detail. We found that, since the 4-dimensional operator alone is not sufficient to explain both IceCube and Dark Matter production, the minimal setting has to be departed from. When using the 6-dimensional operator instead, IceCube and Dark Matter production can be explained simultaneously and the allowed parameter space left is even sufficiently small that parts of it could possibly be probed in the future.

Our results indicate that, interpreting the IceCube high energy events as stemming from Dark Matter decay, no complicated new physics is required. Instead, a few simple additions to the Standard Model suffice to not only bring all bounds in agreement but to also provide a potentially testable parameter space left to explore. This work can be taken as motivation for future investigations of minimalistic settings, which may even be more beneficial and predictive than fully fletched models that can trivially accommodate for everything.

Acknowledgements

We would like to thank S. Morisi and E. Vitagliano for useful discussions. MC acknowledges partial support by the Instituto Nazionale di Fisica Nucleare, and he thanks Georg Raffelt and the Theoretical Astroparticle Physics Group of the Max-Planck-Institut für Physik for the hospitality during the final stage of this work. AM acknowledges partial support by the European Union's Horizon 2020 research and innovation programme under the Marie Sklodowska-Curie grant agreements No. 690575 (InvisiblesPlus RISE) and No. 674896 (Elusives ITN), as well as by the Micron Technology Foundation, Inc.

A Appendix: Explicit expressions for $W_{ij\rightarrow kl}$

In this appendix we report the expressions of the quantities $W_{ij\to kl}$ for all the processes that are responsible for the DM production. In particular, they take the form

$$W_{ij\to kl} = g_i g_j P_{ij} P_{kl} \left| \mathcal{M} \right|_{ij\to kl}^2 , \tag{A-1}$$

where the squared matrix element $|\mathcal{M}|^2$ is summed over initial and final spin degrees of freedom g_i and averaged over initial ones, and

$$P_{ij} = \frac{\left[s - (m_i + m_j)^2\right]^{1/2} \left[s - (m_i - m_j)^2\right]^{1/2}}{2\sqrt{s}},$$
 (A-2)

where s is the centre-of-mass energy and m_i is the mass of particle i. In the following, the squared matrix elements of all the processes providing a contribution to the DM production are reported. Their expressions have been obtained by considering massless in- and outgoing SM particles.

For the (d=4)-operator, one has to take into account the Yukawa production processes that involve the top quark, see Eq. (17). The squared matrix elements of the two processes $t + \bar{t} \to \overline{\nu_{\alpha}} + \chi$ and $t + \nu_{\alpha} \to t + \chi$ are, respectively, given by:

$$\left|\mathcal{M}\right|_{t\bar{t}\to\overline{\nu_{\alpha}}\chi}^{2} = \frac{\left|y_{\alpha\chi}y_{\text{top}}\right|^{2}}{4} \frac{s\left(s-m_{\chi}^{2}\right)}{\left(s-M_{H}^{2}\right)^{2}},\tag{A-3}$$

$$\left| \mathcal{M} \right|_{t\nu_{\alpha} \to t\chi}^{2} = \frac{\left| y_{\alpha\chi} y_{\text{top}} \right|^{2}}{4} \frac{\left(s - m_{\chi}^{2} \right) \left[s \left(1 - \cos \theta \right) + m_{\chi}^{2} \left(1 + \cos \theta \right) \right] \left(1 - \cos \theta \right)}{\left[\left(s - m_{\chi}^{2} \right) \left(1 - \cos \theta \right) + 2M_{H}^{2} \right]^{2}}, (A-4)$$

where θ is the scattering angle and M_H is the mass of the SM Higgs.

For the (d=6)-operator, the squared amplitudes of the s-channel processes $(\nu_{\alpha}^{c} + \overline{\ell_{\beta}} \to \overline{\ell_{\gamma}} + \chi)$, of the the t-channel processes $(\nu_{\alpha}^{c} + \ell_{\gamma} \to \ell_{\beta} + \chi)$ and $\overline{\ell_{\beta}} + \ell_{\gamma} \to \overline{\nu_{\alpha}^{c}} + \chi)$, and of the annihilation process $(\ell_{\gamma} + \overline{\ell_{\delta}} \to \chi + \overline{\chi})$ take the following forms:

$$\left|\mathcal{M}\right|_{\nu_{\alpha}^{c}\overline{\ell_{\beta}}\to\overline{\ell_{\gamma}}\chi}^{2} = \frac{\left|\lambda_{\alpha\beta}\lambda_{\gamma}^{\prime}\right|^{2}s\left(s-m_{\chi}^{2}\right)}{4\left(s-M_{S}^{2}\right)^{2}},\tag{A-5}$$

$$\left|\mathcal{M}\right|_{\nu_{\alpha}^{c}\ell_{\gamma}\to\ell_{\beta}\chi}^{2} = \frac{\left|\lambda_{\alpha\beta}\lambda_{\gamma}'\right|^{2}}{4} \frac{\left(s-m_{\chi}^{2}\right)\left[s\left(1-\cos\theta\right)+m_{\chi}^{2}\left(1+\cos\theta\right)\right]\left(1-\cos\theta\right)}{\left[\left(s-m_{\chi}^{2}\right)\left(1-\cos\theta\right)+2M_{S}^{2}\right]^{2}}, (A-6)$$

$$|\mathcal{M}|_{\ell_{\beta}\ell_{\gamma}\to\overline{\nu_{\alpha}^{c}}\chi}^{2} = |\mathcal{M}|_{\nu_{\alpha}^{c}\ell_{\gamma}\to\ell_{\beta}\chi}^{2}, \tag{A-7}$$

$$\left|\mathcal{M}\right|_{\ell_{\gamma}\overline{\ell_{\delta}}\to\chi\overline{\chi}}^{2} = \frac{\left|\lambda_{\gamma}^{\prime}\lambda_{\delta}^{\prime}\right|^{2}}{4} \frac{s\left[s\left(1+\cos^{2}\theta\right)-4m_{\chi}^{2}\cos^{2}\theta-2\sqrt{s\left(s-m_{\chi}^{2}\right)}\cos\theta\right]}{\left[s-\sqrt{s\left(s-m_{\chi}^{2}\right)}\cos\theta+2\left(M_{S}^{2}-m_{\chi}^{2}\right)\right]^{2}} . (A-8)$$

References

- [1] E. Waxman, APS Physics 7, 88 (2014).
- [2] M. G. Aartsen et al. (IceCube), Phys. Rev. Lett. 115(8), 081102 (2015), arXiv: 1507.04005.
- [3] M. G. Aartsen et~al. (IceCube), Phys. Rev. $\mathbf{D91}(7),\,072004$ (2015), arXiv: $\mathbf{1410.7227}$

- [4] M. G. Aartsen *et al.* (IceCube) (2016), arXiv: 1605.01990.
- [5] D. J. Boersma et al. (IceCube) (2010), arXiv: 1002.4900.
- [6] M. G. Aartsen et al. (IceCube), Astrophys. J. 824(2), L28 (2016), arXiv: 1605.00163
- [7] M. G. Aartsen et al. (IceCube) (2016), arXiv: 1606.00209.
- [8] M. G. Aartsen *et al.* (IceCube, Pan-STARRS1 Science Consortium, Swift, PTF), Astrophys. J. **811**(1), 52 (2015), arXiv: 1506.03115.
- [9] M. G. Aartsen *et al.* (IceCube), Eur. Phys. J. **C76**(3), 133 (2016), arXiv: 1511.01350
- [10] M. G. Aartsen et al. (IceCube), Phys. Rev. Lett. 111, 021103 (2013), arXiv: 1304.5356.
- [11] M. G. Aartsen et al. (IceCube), Science **342**, 1242856 (2013), arXiv: **1311.5238**.
- [12] M. G. Aartsen et al. (IceCube), Phys. Rev. Lett. 113, 101101 (2014), arXiv: 1405.5303.
- [13] C. Moskowitz, Exotic space particles slam into buried South Pole detector (2014), Nature News, 10 April 2014, doi:10.1038/nature.2014.15036; available online at: http://www.nature.com/news/exotic-space-particles-slam-into-buried-south-pole-detections.
- [14] I. Cholis and D. Hooper, JCAP **1306**, 030 (2013), arXiv: 1211.1974.
- [15] L. A. Anchordoqui et al., JHEAp 1-2, 1 (2014), arXiv: 1312.6587.
- [16] K. Murase, AIP Conf. Proc. **1666**, 040006 (2015), arXiv: **1410.3680**.
- [17] Y. Bai, R. Lu, and J. Salvado, JHEP **01**, 161 (2016), arXiv: **1311.5864**.
- [18] K. Griest and M. Kamionkowski, Phys. Rev. Lett. **64**, 615 (1990).
- [19] L. Hui, Phys. Rev. Lett. **86**, 3467 (2001), arXiv: astro-ph/0102349.
- [20] J. Zavala, Phys. Rev. **D89**(12), 123516 (2014), arXiv: 1404.2932.
- [21] B. Feldstein, A. Kusenko, S. Matsumoto, and T. T. Yanagida, Phys. Rev. D88(1), 015004 (2013), arXiv: 1303.7320.
- [22] A. Esmaili and P. D. Serpico, JCAP 1311, 054 (2013), arXiv: 1308.1105.
- [23] Y. Ema, R. Jinno, and T. Moroi, Phys. Lett. **B733**, 120 (2014), arXiv: 1312.3501.

- [24] A. Bhattacharya, M. H. Reno, and I. Sarcevic, JHEP **06**, 110 (2014), arXiv: 1403.1862.
- [25] C. S. Fong, H. Minakata, B. Panes, and R. Zukanovich Funchal, JHEP 02, 189 (2015), arXiv: 1411.5318.
- [26] C. Rott, K. Kohri, and S. C. Park, Phys. Rev. D92(2), 023529 (2015), arXiv: 1408.4575.
- [27] E. Dudas, Y. Mambrini, and K. A. Olive, Phys. Rev. D91, 075001 (2015), arXiv: 1412.3459.
- [28] K. Murase, R. Laha, S. Ando, and M. Ahlers, Phys. Rev. Lett. 115(7), 071301 (2015), arXiv: 1503.04663.
- [29] L. A. Anchordoqui, V. Barger, H. Goldberg, X. Huang, D. Marfatia, L. H. M. da Silva, and T. J. Weiler, Phys. Rev. D92(6), 061301 (2015), arXiv: 1506.08788.
- [30] P. Ko and Y. Tang, Phys. Lett. **B751**, 81 (2015), arXiv: 1508.02500.
- [31] C. El Aisati, M. Gustafsson, and T. Hambye, Phys. Rev. D92(12), 123515 (2015), arXiv: 1506.02657.
- [32] T. Higaki, R. Kitano, and R. Sato, JHEP 07, 044 (2014), arXiv: 1405.0013.
- [33] A. Bhattacharya, R. Gandhi, and A. Gupta, JCAP **1503**(03), 027 (2015), arXiv: 1407.3280.
- [34] J. Kopp, J. Liu, and X.-P. Wang, JHEP **04**, 105 (2015), arXiv: 1503.02669.
- [35] M. Chianese, G. Miele, S. Morisi, and E. Vitagliano, Phys. Lett. B757, 251 (2016), arXiv: 1601.02934.
- [36] A. Esmaili, S. K. Kang, and P. D. Serpico, JCAP 1412(12), 054 (2014), arXiv: 1410.5979.
- [37] S. M. Boucenna, M. Chianese, G. Mangano, G. Miele, S. Morisi, O. Pisanti, and E. Vitagliano, JCAP **1512**(12), 055 (2015), arXiv: **1507.01000**.
- [38] P. S. B. Dev, D. Kazanas, R. N. Mohapatra, V. L. Teplitz, and Y. Zhang (2016), arXiv: 1606.04517.
- [39] P. Di Bari, P. O. Ludl, and S. Palomares-Ruiz (2016), arXiv: 1606.06238.
- [40] M. R. Fiorentin, V. Niro, and N. Fornengo (2016), arXiv: 1606.04445.
- [41] A. Zee, Phys. Lett. **B161**, 141 (1985).
- [42] A. Zee, Nucl. Phys. **B264**, 99 (1986).

- [43] K. S. Babu, Phys. Lett. **B203**, 132 (1988).
- [44] G. Altarelli and F. Feruglio, Rev. Mod. Phys. 82, 2701 (2010), arXiv: 1002.0211.
- [45] H. Ishimori, T. Kobayashi, H. Ohki, Y. Shimizu, H. Okada, and M. Tanimoto, Prog. Theor. Phys. Suppl. 183, 1 (2010), arXiv: 1003.3552.
- [46] S. F. King and C. Luhn, Rept. Prog. Phys. **76**, 056201 (2013), arXiv: 1301.1340.
- [47] S. F. King, A. Merle, S. Morisi, Y. Shimizu, and M. Tanimoto, New J. Phys. 16, 045018 (2014), arXiv: 1402.4271.
- [48] N. Haba, Y. Kajiyama, S. Matsumoto, H. Okada, and K. Yoshioka, Phys. Lett. B695, 476 (2011), arXiv: 1008.4777.
- [49] F. del Aguila, S. Bar-Shalom, A. Soni, and J. Wudka, Phys. Lett. B670, 399 (2009), arXiv: 0806.0876.
- [50] L. J. Hall, K. Jedamzik, J. March-Russell, and S. M. West, JHEP 03, 080 (2010), arXiv: 0911.1120.
- [51] B. Audren, J. Lesgourgues, G. Mangano, P. D. Serpico, and T. Tram, JCAP 1412(12), 028 (2014), arXiv: 1407.2418.
- [52] K. Abazajian, G. M. Fuller, and W. H. Tucker, Astrophys. J. 562, 593 (2001), arXiv: astro-ph/0106002.
- [53] R. Adhikari et al. (2016), arXiv: 1602.04816.
- [54] E. Bulbul, M. Markevitch, A. Foster, R. K. Smith, M. Loewenstein, and S. W. Randall, Astrophys. J. 789, 13 (2014), arXiv: 1402.2301.
- [55] A. Boyarsky, O. Ruchayskiy, D. Iakubovskyi, and J. Franse, Phys. Rev. Lett. 113, 251301 (2014), arXiv: 1402.4119.
- [56] D. P. Finkbeiner and N. Weiner (2014), arXiv: 1402.6671.
- [57] M. T. Frandsen, F. Sannino, I. M. Shoemaker, and O. Svendsen, JCAP 1405, 033 (2014), arXiv: 1403.1570.
- [58] H. Lew and A. Riotto, Phys. Lett. B309, 258 (1993), arXiv: hep-ph/9304203.
- [59] B. Rai and G. Senjanovic, Phys. Rev. **D49**, 2729 (1994), arXiv: hep-ph/9301240.
- [60] B. W. Lee and S. Weinberg, Phys. Rev. Lett. 39, 165 (1977).
- [61] J. Bernstein, L. S. Brown, and G. Feinberg, Phys. Rev. **D32**, 3261 (1985).
- [62] P. Gondolo and G. Gelmini, Nucl. Phys. **B360**, 145 (1991).

- [63] P. Langacker (1989).
- [64] A. Merle, A. Schneider, and M. Totzauer, JCAP $\mathbf{1604}(04)$, 003 (2016), arXiv: $\mathbf{1512.05369}$.
- [65] K. A. Olive et al. (Particle Data Group), Chin. Phys. C38, 090001 (2014).
- [66] P. A. R. Ade et al. (Planck) (2015), arXiv: 1502.01589.
- [67] G. Degrassi, S. Di Vita, J. Elias-Miro, J. R. Espinosa, G. F. Giudice, G. Isidori, and A. Strumia, JHEP **08**, 098 (2012), arXiv: 1205.6497.
- [68] I. M. Oldengott, D. Boriero, and D. J. Schwarz (2016), arXiv: 1605.03928.