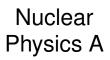


Available online at www.sciencedirect.com



Nuclear Physics A 00 (2021) 1-5



www.elsevier.com/locate/procedia

In search of chiral magnetic effect: separating flow-driven background effects and quantifying anomaly-induced charge separations

Xu-Guang Huang^{1a}, Yi Yin^b, Jinfeng Liao^{c,d}

^aPhysics Department and Center for Particle Physics and Field Theory, Fudan University, Shanghai 200433, China.

^bPhysics Department, Brookhaven National Laboratory, Upton, NY 11973, USA

^cPhysics Department and Center for Exploration of Energy and Matter, Indiana University, 2401 N Milo B. Sampson Lane,
Bloomington, IN 47408, USA.

^dRIKEN BNL Research Center, Bldg. 510A, Brookhaven National Laboratory, Upton, NY 11973, USA

Abstract

We report our recent progress on the search of Chiral Magnetic Effect (CME) by developing new measurements as well as by hydrodynamic simulations of CME and background effects, with both approaches addressing the pressing issue of separating flow-driven background contributions and possible CME signal in current heavy ion collision measurements.

Keywords:

Chiral magnetic effect, Charge separation, Anomalous hydrodynamics, Cu + Au collisions

1. Introduction

Magnetic field **B** of extreme strength is created in non-central heavy-ion collisions by fast moving nuclei. Its magnitude is on the order of $eB \sim m_\pi^2$ and points approximately in the out-of-plane direction. The phenomenological consequences of such unprecedented magnetic field have attracted much recent interest (see e.g. [1, 2, 3] for recent reviews). One particularly important example is the chiral magnetic effect (CME) – the generation of charge current **J** along magnetic field **B** for a chiral medium in the presence of axial charge imbalance: $\mathbf{J} = C_A \mu_A \mathbf{B}$ where μ_A characterizes chirality imbalance. The possible occurrence of axial charge imbalance is related to a salient feature of QCD as non-Abelian gauge theory, in which topologically nontrivial gauge field configurations such as instantons and sphalerons are known to exist and play curial roles for nonperturbative dynamics. When coupled to massless fermions (e.g. light quarks in QCD), the fluctuations of topological charges carried by those configurations will translate into fluctuations of chirality imbalance via chiral anomaly. Remarkably, the coefficient C_A in the above CME relation is completely fixed from anomaly relation. Therefore CME opens a unique possibility of observable effects that may manifest nontrivial topology and chiral anomaly of QCD in heavy-ion collisions.

¹Presenter

The CME will contribute to the reaction-plane dependent azimuthal correlation observables:

$$\gamma_{\alpha\beta} = \langle \cos(\phi_i + \phi_j - 2\Psi_{\text{RP}}) \rangle_{\alpha\beta}, \qquad \delta_{\alpha\beta} = \langle \cos(\phi_i - \phi_j) \rangle_{\alpha\beta},$$
 (1)

with $\alpha, \beta = \pm$ labeling the species and $\phi_{i,j}$ the azimuthal angles of two final state charged hadrons. The Ψ_{RP} denotes reaction plane angle and we set $\Psi_{RP} = 0$. However, these observables also suffer from elliptic flow driven background contributions and can not be entirely attributed to CME. An outstanding challenge at present is to quantitatively decipher possible CME signals from the measured correlation observables. In this contribution we will first discuss a recent proposal of using the Cu + Au collisions to test the relative importance between electromagnetic-field contributions and the flow-driven contributions. We will then report our recent efforts to quantify the influence of the key theoretical uncertainties (like initial axial charge fluctuations and magnetic field lifetime) on CME signals and to further separate a major background effect (transverse momentum conservation effects) in measured correlations along with predictions for future measurements, by using an anomalous and viscous hydrodynamic simulation framework.

2. CME in Cu + Au collisions and charge-dependent correlations

One of the difficulties in separating the CME and the elliptic-flow driven contributions in Au + Au collisions or Pb + Pb collisions is that in such collisions the strength of the magnetic fields have a similar dependence on centrality as the elliptic flow. It was proposed to use the U + U collisions to overcome this difficulty because in the most central U + U collisions the magnetic fields almost die away while the elliptic flow is still sizable [4, 5, 6]. We here report another proposal that the Cu + Au collisions may also provide insight to disentangling the CME and the elliptic-flow-driven contributions.

Here, the main ingredient of Cu + Au collisions is the in-plane electric fields pointing from the Au to Cu nuclei; see Fig. 1 (Left) for the numerical result [7]. Suppose $\gamma_{\alpha\beta}$ is dominated by CME rather than the elliptic-flow driven effects. Then in non-central Cu + Au collisions, the in-plane electric fields will induce an in-plane charge separation in addition to the out-of-plane charge separation due to CME; see Fig. 1 (Right) for illustration. The presence of the in-plane dipole will suppress the strength of $\gamma_{\alpha\beta}$; and if the electric fields are strong enough, or somehow equivalently, if the lifetime of the electric fields is long enough, the total charge dipole will be mainly along the in-plane direction and the signs of the same-sign and opposite-sign correlations will be reversed. On the other hand, if $\gamma_{\alpha\beta}$ is dominated by the elliptic-flow driven effects, we expect that $\gamma_{\alpha\beta}$ (more precisely, $\Delta\gamma \equiv \gamma_{OS} - \gamma_{SS}$ with $\gamma_{OS/SS}$ the opposite-sign/same-sign correlation, because the directed flow in Cu + Au collisions may contribute to both γ_{SS} and γ_{OS} .) would not change too much from Au + Au collisions to Cu + Au collisions. Plausibly, $\Delta\gamma$ as a function of centrality in Cu + Au collisions would lie between that in Cu + Cu and Au + Au collisions. Thus the Cu + Au collisions may provide a way to test the relative importance of the electromagnetic fields and the elliptic flow in the correlations $\gamma_{\alpha\beta}$. More information is given in [7].

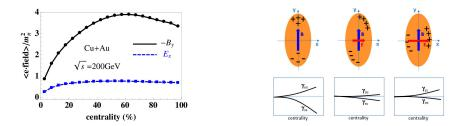


Fig. 1. (Left) The electric and magnetic fields in Cu + Au collisions. (Right) Illustration of the charge dipole induced by CME and electric field in Cu + Au collisions.

3. Toward quantitative understanding of the same-charge correlation

We now turn to discuss our recent progress on separating background contributions from the data and quantitatively computing CME signal [8]. Charge separation along magnetic field induced by the CME

would contribute to the azimuthal distribution of charged hadrons as follows:

$$\left[dN^H/d\phi\right]_{\rm CME} \propto \left[1 + 2Q^H a_1^H \sin(\phi) + \dots\right]. \tag{2}$$

Here, "H" labels the species of the hadron, e.g. $H = \pi^{\pm}, K^{\pm}, \dots$ Our first task is to *quantitatively* relate the magnetic field eB and initial axial charge density μ_A in the early stage of heavy-ion collisions to the a_1^H in the late stage hadron distribution. To that end, we have solved anomalous hydrodynamics for axial and vector charge density evolution on top of background hydrodynamic profile from data-validated VISH code [9].

The computed results for a_1^H depend on two inputs, a) initial axial charge density n_A and b) the magnetic field strength and lifetime. We take initial axial charge density n_A to be proportional to initial entropy s_I . We also take B to be homogeneous in the transverse plane and introduce τ_B that controls its lifetime:

$$\lambda_A \equiv n_A/(N_f s_I) \approx Q_A/(N_f S), \qquad eB(\tau) = (eB_0)/[1 + (\tau/\tau_B)^2].$$
 (3)

Here Q_A is the total initial axial charge and S the total entropy. The peak value eB_0 is taken from Ref. [10].

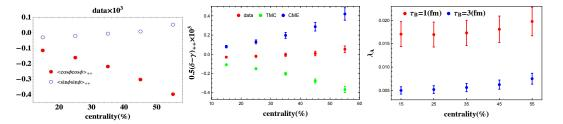


Fig. 2. (Color online) (Left) STAR data for same sign charge correlations. (Middle) Same sign $(\delta - \gamma)/2$ data and its decomposition into CME and TMC contributions for different centrality. (Right) Centrality dependence of extracted initial axial charge parameter λ_A for different values of τ_B . All error bars originate from the uncertainty in the STAR data.

How would a_1 depend on λ_A , eB_0 and τ_B ? We have found from our numerical computations that a_1 is approximately proportional to λ and eB. This may not be surprising given the CME relation $\mathbf{J} \propto \mu_A \mathbf{B}$. Furthermore, our results suggest that a_1 grows linearly when τ_B is small and becomes saturated when τ_B gets comparable to the life time of the fireball. See Ref. [8] for more details.

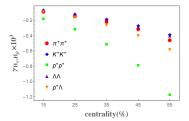
Next let us examine the background contributions to the measured correlations. This is an essential step towards extracting CME signal from the data. We focus on the reaction-plane-projected same-charge pair correlations, obtained via $(\gamma + \delta) = \langle \cos \phi \cos \phi \rangle$ and $(\gamma - \delta) = \langle \sin \phi \sin \phi \rangle$. Those data measured by STAR are shown in Fig. 2 (left). The CME is expected to mainly contribute to $\langle \sin \phi \sin \phi \rangle_{\text{CME}} \simeq a_1^2$ and hence $\langle \cos \phi \cos \phi \rangle_{\text{CME}} \simeq 0$. In other words, without any background effect, $\langle \sin \phi \sin \phi \rangle > 0$, $\langle \cos \phi \cos \phi \rangle \approx 0$. In contrast, $\langle \cos \phi \cos \phi \rangle$ is negative and $\langle \sin \phi \sin \phi \rangle$ is around 0 from the data. This implies the existence of a negative background contribution to same-charge correlation. and motivates a possible interpretation of the data: $\langle \cos \phi \cos \phi \rangle \approx [\text{negative background}]$, $\langle \sin \phi \sin \phi \rangle \approx [\text{negative background} + \text{positive CME}]$.

Past studies have suggested that a major background contribution to the same sign correlation is the transverse momentum conservation (TMC) effect [12]. We generalize analytic formula for single-component TMC in [12] to the case of multiple types of hadrons. The results depend on the elliptic flow of the hadrons which can be directly computed from the *same* hydrodynamic background we use for CME computation. It further depends on an overall parameter $N_{\rm TMC}$ (the total number of *all produced*, rather than just measured, particles) which we take as an input parameter that controls the magnitude of TMC effect. By fitting $\langle \cos \phi \cos \phi \rangle$ from the data, we fix $N_{\rm TMC}$. We next compute TMC contribution to $\langle \sin \phi \sin \phi \rangle$ with already fixed $N_{\rm TMC}$ as inputs. Subtracting them from the data, we finally obtain CME signals. Those two contributions are summarized in Fig. 2 (middle). The above procedure is also schematically sketched below:

$$\gamma_{\text{data}} + \delta_{\text{data}} \approx \gamma_{\text{TMC}} + \delta_{\text{TMC}} \stackrel{\text{fitting}}{\Longrightarrow} \text{TMC parameters} \implies \gamma_{\text{TMC}} - \delta_{\text{TMC}}$$
subtraction from data
$$\Longrightarrow \gamma_{\text{CME}} - \delta_{\text{CME}} \propto a_1^2, \qquad (4)$$

With the exacted CME signal from data we now could quantify the initial axial charge parameter λ_A by comparing the signal with anomalous hydrodynamics results. In Fig. 2 (right), we plot λ_A at different centralities with two representative $\tau_B = 1,3$ fm. They correspond to two different scenarios: the lifetime of magnetic field is very short and the life time of magnetic field is comparable to the fireball, respectively. Few remarks are in order. First, a shorter lifetime of magnetic field can be compensated by a larger initial axial charge density. Second, the order of magnitude of $\langle Q_A^2 \rangle$ is inline with the theoretical estimates based on Chern-Simons diffusion rate for gluonic topological fluctuations. Finally, Q_A^2 increases mildly from central toward peripheral collisions: a smaller system typically has a larger fluctuations. Our results also suggest that CME signal indeed can be used to extract the information on topological fluctuations.

It may be interesting to compare the two recent anomalous hydrodynamic studies for CME: [11] (HHK) and [8] (YL). While HHK solves full evolution for charge densities (albeit with not-so-realistic bulk evolution and EoS), YL solves the linearized evolution (albeit on top of a data-validated bulk evolution). While HHK emphasizes event-by-event simulations with glasma initial conditions, YL emphasizes simultaneous computation of backgrounds which allows extraction of CME signal and constraints on initial conditions. Both studies, together in a complementary way, have made crucial steps for quantitative CME simulations.






Fig. 3. (Color online) Predictions for correlation $\gamma_{H_{\alpha},H_{\beta}}$ vs centrality. (Left) Two flavor (Rigt)Three flavor. See text for details.

Finally, we propose to use the same-charge azimuthal correlations for various identified hadron species as a nontrivial further test. With our model parameters already fixed above, we can make quantitative predictions to be confronted by future measurements. We have done computations for both the two-flavor case and the three-flavor case (where the strange quarks also contribute to CME), with the results summarized in Fig. 3. We note that certain observables (like $\gamma_{K^+K^+}$) are very sensitive to potential strangeness contributions.

4. Summary

In summary, the most pressing issue in current search of the Chiral Magnetic Effect in heavy ion collisions, is the separation of flow-driven background contributions and possible CME signal in the measured azimuthal correlations. We have reported our recent progress on addressing this issue by proposing new measurements that would be sensitive to flow-driven versus magnetic-field-driven effects as well as by quantitatively computing both types of contributions for comparison with data.

Acknowledgements

This work was supported by in part by DOE Grant No. DE- AC02-98CH10886 (YY), by NSF Grant No. PHY-1352368 as well as RIKEN BNL Research Center (JL), and by Shanghai Natural Science Foundation Grant No. 14ZR1403000 as well as the Young 1000 Talents Program of China (XGH).

References

- [1] D. E. Kharzeev, J. Liao, S. A. Voloshin and G. Wang, arXiv:1511.04050 [hep-ph].
- [2] X. G. Huang, arXiv:1509.04073 [nucl-th].
- [3] J. Liao, Pramana 84, no. 5, 901 (2015) [arXiv:1401.2500 [hep-ph]].
- [4] S. A. Voloshin, Phys. Rev. Lett. 105 (2010) 172301.

- [5] G. Wang [STAR Collaboration], Nucl. Phys. A 904-905 (2013) 248c.
 [6] J. Bloczynski, X. G. Huang, X. Zhang and J. Liao, Nucl. Phys. A 939, 85 (2015).
- [7] W. T. Deng and X. G. Huang, Phys. Lett. B 742, 296 (2015).
- [8] Y. Yin and J. Liao, arXiv:1504.06906 [nucl-th].
 [9] H. Song and U. W. Heinz, Phys.Rev. C77, 064901 (2008), arXiv:0712.3715 [nucl-th].
- [10] J. Bloczynski, X. G. Huang, X. Zhang and J. Liao, Phys. Lett. B **718**, 1529 (2013). [11] Y. Hirono, T. Hirano and D. E. Kharzeev, arXiv:1412.0311 [hep-ph].
- [12] A. Bzdak, V. Koch and J. Liao, Phys. Rev. C 83, 014905 (2011).