Quantum breaking of ergodicity in semi-classical charge transfer dynamics

Igor Govchuk*

Institute for Physics and Astronomy, University of Potsdam, Karl-Liebknecht-Str. 24/25, 14476 Potsdam-Golm, Germany (Dated: January 24, 2020)

Does electron transfer (ET) kinetics within a single-electron trajectory description always coincide with the ensemble description? This fundamental question of ergodic behavior is scrutinized within a very basic semi-classical curve-crossing problem of quantum Landau-Zener tunneling between two electronic states with overdamped classical reaction coordinate. It is shown that in the limit of non-adiabatic electron transfer (weak tunneling) well-described by the Marcus-Levich-Dogonadze (MLD) rate the answer is yes. However, in the limit of the so-called solvent-controlled adiabatic electron transfer a profound breaking of ergodicity occurs. The ensemble survival probability remains nearly exponential with the inverse rate given by the sum of the adiabatic curve crossing (Kramers) time and inverse MLD rate. However, near to adiabatic regime, the single-electron survival probability is clearly non-exponential but possesses an exponential tail which agrees well with the ensemble description. Paradoxically, the mean transfer time in this classical on the ensemble level regime is well described by the inverse of nonadiabatic quantum tunneling rate on a single particle level.

PACS numbers: 05.40.-a,82.20.Ln,82.20.Uv,82.20.Xr,82.20.Wt

Discovery of ergodicity breaking on the level of single molecular stochastic dynamics [1] calls for reexamination of the basic models of stochastic transport in
condensed matter. Even some standard models like diffusion in Gaussian disordered potentials with short-range
correlations [2, 3] can be mesoscopically non-ergodic [4].
This work discovers ergodicity breaking in another very
popular and basic transport model based on a curvecrossing tunneling problem [5]. It is fundamental for
quantum transport in condensed matter with a famous
Landau-Zener-Stückelberg (LZS) result for the probability of quantum transitions [5, 6]

$$P_{\rm LZ}(v) = 1 - \exp\left[-f(v)\right] \tag{1}$$

between two diabatic quantum states $|1\rangle$ and $|2\rangle$, presenting a milestone. Here,

$$f(v) = \frac{2\pi}{\hbar} \frac{|V_{\text{tun}}|^2}{|(\partial \Delta E(x))/\partial x)v|_{x=x_*}},$$
 (2)

 $v=\dot{x}$, is the result of the lowest second order quantum perturbation theory in the tunnel coupling $V_{\rm tun}$. It follows from the Fermi Golden Rule quantum transition rate

$$\Gamma(x) = \frac{2\pi}{\hbar} |V_{\text{tun}}|^2 \delta(\Delta E(x))$$
 (3)

applied at the level crossing point x^* , $\Delta E(x^*) = 0$. $\Delta E(x) = E_1(x) - E_2(x)$ is the difference of the diabatic energy levels, which depends on time via a modulation parameter x(t), $\delta(x)$ is the Dirac's delta-function. Quantum system is characterized by the Hamiltonian $\hat{H}(x) = E_1(x)|1\rangle\langle 1| + E_2(x)|2\rangle\langle 2| + V_{\text{tun}}(|1\rangle\langle 2| + |2\rangle\langle 1|)$, and the parameter x(t) here is the nuclear coordinate, see in Fig. 1, which is treated classically (a mixed quantum-classical description), and $|i\rangle$, i=1,2 are two localized electronic states between which electron can

tunnel. Within the Born-Oppenheimer approximation, $E_{1,2}(x)$ present diabatic energy potentials for x(t). Furthermore, within the harmonic approximation and assuming that no nuclear frequency change occurs at electronic transitions, $E_i(x) = \kappa(x - x_0 \delta_{2,i})^2 / 2 - \epsilon_0 \delta_{2,i}$. Then, $\Delta E(x) = \epsilon_0 - \lambda + 2\lambda x/x_0$, where ϵ_0 is the difference of electron energy levels for equilibrium nuclei, x_0 is the reaction coordinate shift, and $\lambda = \kappa x_0^2/2$ is nuclear reorganization energy. Notice that electron tunnel distance has anything in common with x_0 . Electron tunnels in space once the transition $|1\rangle \rightarrow |2\rangle$, or $|2\rangle \rightarrow |1\rangle$ takes place. Likewise, blinking of a quantum dot occurs once it is in the light emitting quantum state. Depending on the coupling strength V_{tun} and the velocity $v = \dot{x}$ at the the crossing point $P_{\rm LZ}(v)$ can vary from $P_{\rm LZ}(v) \approx f(v) \propto |V_{\rm tun}|^2/|v|$ (nonadiabatic transition) to one (adiabatic transition).

Within a classical treatment of the reaction coordinate x, one considers it as a particle of mass M subjected to viscous frictional force ηv , with a friction coefficient η , and zero-mean white Gaussian thermal noise of the environment $\xi(t)$ at temperature T. The friction and noise are related by the fluctuation-dissipation relation $\langle \xi(t)\xi(t')\rangle = 2k_BT\eta\delta(t-t')$, where $\langle ... \rangle$ denotes ensemble averaging. Stochastic dynamics of x follows Langevin equation

$$M\ddot{x} + \eta \dot{x} + \frac{\partial E_i(x)}{\partial x} = \xi(t),$$
 (4)

which depends on the quantum state $|i\rangle$. The electronreaction coordinate dynamics can be described in a semiclassical approximation by a mixed quantum-classical dynamics of the reduced density matrix $\rho_{ij}(x, v, t)$, where the quantum degree follows quantum dynamics while the dynamics in (x, v) phase space for a fixed quantum state i is classical. Generally, it is described by the Kramers-

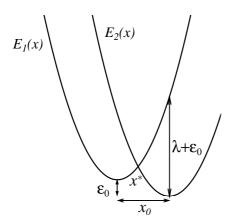


FIG. 1. Curve crossing problem in the case of two equal potential curvatures κ (i.e. no nuclear frequency change occurs at electronic transitions). Diabatic electron energy levels $E_{1,2}(x)$ provide harmonic potentials for the nuclear or molecular reaction coordinate x. x_0 is the nuclear equilibrium shift for different electron energies, and ϵ_0 is the corresponding electron energy difference. $\lambda = \kappa x_0^2/2$ is nuclear (molecular) reorganization energy.

Fokker-Planck equation (KFPE). In the overdamped case, $\eta \gg \sqrt{M\kappa}$, the reaction coordinate velocity is thermally distributed, $P_M(v) = \exp[-v^2/(2v_T^2)]/\sqrt{2\pi v_T^2}$, $v_T = \sqrt{k_BT/M}$, all the time. In a singular limit of $M \to 0$, KFPE for a fixed state i reduces to Smoluchowski-Fokker-Planck dynamics, $\dot{p}_i(x,t) = \hat{L}_i p_i(x,t)$ characterized by the Smoluchowski operator $\hat{L}_i = D(\partial/\partial x) \{ \exp[-\beta E_i(x)](\partial/\partial x) \exp[\beta E_i(x)] \}$. Here, $\beta = 1/k_BT$ is inverse temperature, and $D = k_BT/\eta$ is diffusion coefficient. The corresponding semi-classical description is well known under the label of Zusman-Alexandrov equations [7, 8]. Within it, the dynamics of populations $p_i(x,t) := \int \rho_{ii}(x,v,t) dv$ is described by

$$\dot{p}_1(x,t) = -K(x)[p_1(x,t) - p_2(x,t)] + \hat{L}_1 p_1(x,t),$$

$$\dot{p}_2(x,t) = K(x)[p_1(x,t) - p_2(x,t)] + \hat{L}_2 p_2(x,t), \quad (5)$$

after excluding (projecting out) the dynamics of quantum coherences. Here, K(x) is a complicated expression [9] which in the so-called contact approximation is simply $K(x) \approx \Gamma(x)$ [7], where $\Gamma(x)$ is the Golden Rule expression in (3). Indeed, for a strong electron-nuclear coupling ($\lambda \gg V_{\rm tun}$) and in the limit where the quantum effects in the reaction coordinate dynamics are entirely neglected, this approximation is well justified [7, 8]. It presents a very important reference point, which allows also for further generalizations toward anomalous subdiffusive dynamics of the reaction coordinate [10]. Indeed, within this approximation one obtains very elegant and important analytical results. Consider first very small $V_{\rm tun}$, with the reaction coordinated being thermally equi-

librated, $P_i^{(eq)}(x) = \exp[-(x-x_0\delta_{2,i})^2/(2x_T^2)]/\sqrt{2\pi x_T^2}$, where $x_T = \sqrt{k_BT/\kappa} = x_0\sqrt{k_BT/(2\lambda)}$ is thermal width, before each and every quantum transition occurs. Then, the nonadiabatic quantum transition rate is

$$k_i^{\text{(nad)}} = \int_{-\infty}^{\infty} P_i^{(eq)}(x) \Gamma(x) dx = \frac{2\pi V_{\text{tun}}^2}{\hbar \sqrt{\pi \lambda k_B T}} e^{-\frac{E_i^{(a)}}{k_B T}} (6)$$

with activation energies $E_{1,2}^{(a)}=(\epsilon_0\mp\lambda)^2/(4\lambda)$. This is celebrated Marcus-Levich-Dogonadze formula [5, 11, 12]. Parabolic dependence of $E_i^{(a)}$ on ϵ_0 is famously known as Marcus parabola. Notice in this respect that the so-called inverted regime of electron transfer for $\epsilon_0>\lambda$ is entirely quantum-mechanical feature which is physically impossible within an adiabatic classical treatment.

With the increase of V_{tun} the reaction coordinate dynamics becomes ever more important and it can limit the overall rate. The following expression has been derived [9] from Eq. (5)

$$k_i = \frac{k_i^{\text{(nad)}}}{1 + \tau_1^{\text{(ad)}} k_1^{\text{(nad)}} + \tau_2^{\text{(ad)}} k_2^{\text{(nad)}}},\tag{7}$$

where

$$\tau_i^{(ad)} = \tau \left(\ln(2) + 2 \left(\frac{E_i^{(a)}}{k_B T} \right) {}_2F_2 \left(1, 1; \frac{3}{2}, 2; \frac{E_i^{(a)}}{k_B T} \right) \right) (8)$$

is the mean escape time in the parabolic potential with cusp, and $\tau = \eta/\kappa$ is the reaction coordinate relaxation time. Here, ${}_2F_2(a,b;c,d;z)$ is a generalized hypergeometric series [13]. For $E_i^{(a)} \gg k_B T$, $\tau_i^{(\mathrm{ad})} \approx \tau \sqrt{\frac{\pi k_B T}{E_a^{\pm}}} \exp\left(\frac{E_i^{(a)}}{k_B T}\right)$ [7]. Hence for large activation barriers and $\tau_i^{(\mathrm{ad})} k_i^{(\mathrm{nad})} \gg 1$,

$$k_i \approx k_i^{\text{(ad)}} = \frac{1}{\tau} \sqrt{\frac{E_1^{(a)} E_2^{(a)}}{\pi \lambda k_B T}} e^{-\frac{E_i^{(a)}}{k_B T}},$$
 (9)

which is adiabatic Marcus rate. For a particular case $\epsilon_0 = 0$, $k_{1,2}^{(\mathrm{ad})}$ coincides with the Kramers rate for the adiabatic transitions in the cusp potential consisting of two pieces of diabatic curves in Fig. 1 [3]. Hence, for a sufficiently large V_{tun} ET becomes classical and adiabatic within this ensemble description. This is the so-called solvent-controlled adiabatic ET which requires $V_{\mathrm{tun}} \ll k_B T$, λ . The relaxation of populations is approximately single-exponential for activation barriers exceeding several $k_B T$,

$$p_{1,2}(t) = p_{1,2}(\infty) + [p_{1,2}(0) - p_{1,2}(\infty)]e^{-kt}$$
 (10)

with $p_{1,2}(\infty) = 1/[1 + \exp(\pm \epsilon_0/k_B T)]$, and $k = k_1 + k_2$. In this Letter we focus on the trajectory counterpart of this well-known ensemble theory. It can be obtained as follows. We propagate overdamped (with M = 0) Langevin dynamics (4) on one potential surface. Once

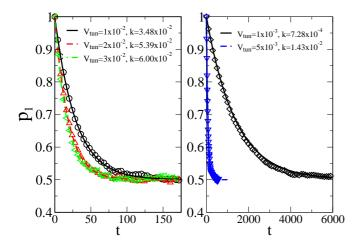


FIG. 2. (Color online) Numerical relaxation of $p_1(t)$ (symbols) vs. the analytical results in Eqs. (7), (8), (10) (lines) for $\epsilon_0 = 0$, $\lambda = 800$, T = 0.1 and various values of V_{tun} shown in the plot [14]. For $V_{\text{tun}} = 0.001$, ET is nearly non-adiabatic, while for $V_{\text{tun}} = 0.03$ already close to adiabatic ET with $k^{(\text{ad})} = 0.066$, from the ensemble perspective. The numerically fitted values of k_{num} (not shown) agree with the theoretical results shown in the plot with the accuracy better than 0.5% except for $V_{\text{tun}} = 0.001$ (about 4%). $N = 10^4$ particles are used in simulations.

the threshold x^* is reached the quantum hop on another surface occurs with the LZS probability (1), where $v = \delta x/\delta t$, δt is the time integration step, and δx is the x displacement by crossing the threshold. After a quantum jump, Langevin dynamics is continuously propagated on the other surface, on so on. Notice that even if for $\delta t \to 0$ the formal limit of $\delta x/\delta t$ does not exist in a mean-square sense for the strictly overdamped dynamics, at any finite δt , v is finite. The overdamped dynamics of the reaction coordinate leads, however, to an effective linearization of Eq. (1) in f(v), $P_{LZ}(v) \approx f(v)$, i.e. the results do not depend on whether we use Eq. (1), or (2) in simulations. This is our first remarkable result which is completely confirmed by numerics and agrees with the Zusman equations theory. We consider the symmetric case $\epsilon_0=0$ in this work. By propagating many particles simultaneously starting from the quantum state "1" and distributing initial x(0) in accordance with $P_1^{(eq)}(x)$, we can keep track of the state populations. The corresponding results in Fig. 2 [14] agree remarkably well with the theoretical result in Eqs. (6)-(10). In other words, the ensemble averaged trajectory result nicely agrees with the analytical solution of Zusman equations. For a very small V_{tun} , ET occurs non-adiabatically with the MLD rate. Upon increase of V_{tun} , adiabatic transport regime is gradually approaching. It is almost reached for $V_{\text{tun}} = 0.03$ in Fig.

Trajectory simulations contain, however, much more

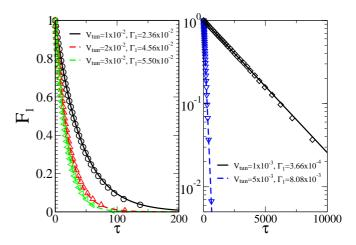


FIG. 3. (Color online) Survival probability in one electronic state on the ensemble level. Parameters are the same as in Fig. 2. Numerical results are depicted by symbols, whereas an exponential decay with the rate in Eq. (11) is shown by lines.

information than Zusman equations can deliver. We can study also the residence time distributions (RTDs) in the electronic states. The RTD distribution on the ensemble level can be obtained by preparing all the particles in one state, with the reaction coordinate initially thermally equilibrated and taking out particles once they jumped to another state until no particles remained in the initial state. The corresponding survival probability $F_1(\tau)$ decays single-exponentially, see in Fig. 3, however, with the rate Γ_1 , which is different from the above k_1 . Indeed, on theoretical grounds one can maintain that

$$\frac{1}{\Gamma_{1,2}} = \frac{1}{k_{1,2}^{(\text{nad})}} + \tau_{1,2}^{(\text{ad})},\tag{11}$$

i.e. the average time to make a transition is the sum of the average time to reach the threshold x^* and of the inverse of the nonadiabatic tunneling rate. Indeed, numerics remarkably agree with this statement, see in Fig. 3. Furthermore, for a Markovian dynamics it must be $\Gamma_{1,2} = k_{1,2}$. This is indeed the case in the nonadiabatic ET regime characterized by MLD rate. However, dynamics of electronic transitions becomes increasingly non-Markovian upon taking adiabatic corrections into account with the increase of V_{tun} . This is in spite of a single-exponential character of the ET kinetics on the ensemble level! Ref. [15] already pointed out on a similar very paradoxical situation: a highly non-Markovian bursting process can have a nearly exponentially decaying autocorrelation function. Indeed, a short inspection of a single trajectory realization of electronic transitions in such a non-Markovian regime depicted in Fig. 4 reveals immediately its non-Markovian character. Bursting

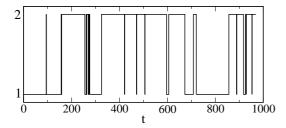


FIG. 4. Quantum state trajectory realization in non-Markovian regime with broken ergodicity. $\epsilon_0 = 0$, $\lambda = 800$, T = 0.1, and $V_{\text{tun}} = 0.01$.

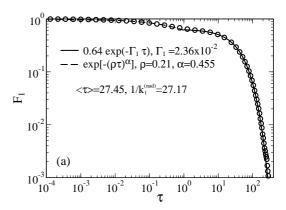
provides a visual proof [15]. Notice that a popular statement that in adiabatic ET regime electrons just follow to nuclear transitions is in fact very misleading on the level of single electron trajectories. This is so because electron jumps only at the level crossings (in the contact approximation) and the ensemble description on the level of populations relaxation completely misses this very essential quantum mechanical feature. ET remains quantum even within this adiabatic seemingly fully classical regime! And namely this causes a quantum breaking of ergodicity discovered next.

Indeed, the study of survival probabilities based on single very long trajectories reveals a real surprise indicating breaking of ergodicity in this profoundly non-Markovian regime. The corresponding survival probability in a state is depicted in Fig. 5, (a). It is profoundly non-exponential, very differently from the corresponding ensemble result in Fig. 3. The rate Γ_1 describes only the tail of distribution, which is initially stretched exponential. It can possess also an intermediate power law regime for a larger V_{tun} , see part (b) in Fig. 5, where the exponential tail has weight less than 10%. Very surprisingly, the mean residence time is well described by the inverse of the Marcus-Levich-Dogonadze rate, $\langle \tau_i \rangle = 1/k_i^{\text{(nad)}}$. This can be explained within a modification of the classical level-crossing theory [16]. Let us take formally into account small inertial effects (keeping first M finite). Then, the process v(t) is not singular. Consider dynamics in the state i. Assuming stationarity of x(t), the averaged number of level crossings $n_i(\mathcal{T})$ within a very long time interval \mathcal{T} is [16] $n_i(\mathcal{T}) = \mathcal{T}P_i^{(eq)}(x^*)\langle |v(t)|\rangle_{x(t)=x^*}$, and hence $\langle \tau_i \rangle^{-1} = \lim_{\mathcal{T} \to \infty} n_i(\mathcal{T}) / \mathcal{T} = P_i^{(eq)}(x^*) \langle |v(t)| \rangle_{x(t) = x^*}.$ By the same token and taking into account the probability (1) to make a quantum jump to another state at each level crossing we obtain

$$\langle \tau_i \rangle^{-1} = P_i^{(eq)}(x^*) \langle |v| P_{LZ}(v) \rangle_{x(t) = x^*} . \tag{12}$$

Averaging in (12) with Maxwellian equilibrium $P_M(v)$ yields a very important result

$$\langle \tau_i \rangle^{-1} = k_i^{\text{(nad)}} R(z = v_0 / v_T) ,$$
 (13)



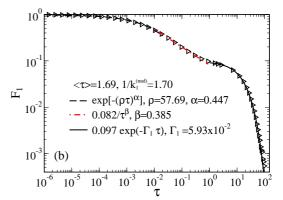


FIG. 5. (Color online) Survival probability in one electronic state on a single trajectory level. Parameters are the same as in Fig. 2, and (a) $V_{\rm tun}=0.01$ (as in Fig. 4), (b) $V_{\rm tun}=0.04$. Numerical results are depicted by symbols and their fits by lines detailed in the plots.

where

$$R(z) = \sqrt{\frac{2}{\pi z^2}} - \frac{1}{2\pi} G_{0,3}^{3,0} \begin{pmatrix} - \\ \frac{1}{2}, 0, -\frac{1}{2} \end{pmatrix} \frac{z^2}{8}$$
 (14)

is a renormalization function taking inertial effects into account. It is expressed via a Meijer G-function [13], and $v_0 = \pi |V_{\rm tun}|^2 x_0/(\hbar \lambda)$ is a characteristic tunnel velocity. Numerically, $R(z) \approx \exp(-1.57z^{0.9})$ for 0 < z < 0.1 with the accuracy of about 10%. In the formal overdamped limit, $\lim_{M\to 0} R(v_0/v_T) = 1$, and we obtain $\langle \tau_1 \rangle^{-1} = k_1^{\rm (nad)}$, in agreement with numerics. Moreover, we did also numerics which include inertial effects in Eq. (4) and confirm the analytical result in (13), (14) [17]. The observed ergodicity breaking is thus not an artifact of the overdamped singular approximation. It expresses quantum nature of electron transfer even in adiabatic regime as manifested on the level of single molecule dynamics.

As a major result of this work, equations like Zusman equations and other quantum ensemble descriptions

simply cannot be used to describe properties of profoundly non-Markovian single electron trajectories. This can be relevant e.g. for blinking quantum dots in non-exponential regimes, whenever the reaction coordinate dynamics is very essential [10]. This is especially true for anomalously slow subdiffusive dynamics which is the subject of a separate follow-up work. The discovered ergodicity breaking in a simple and well-known model of charge transport dynamics is expected to influence a large body of current research.

Acknowledgment. Support of this research by the Deutsche Forschungsgemeinschaft (German Research Foundation), Grant GO 2052/1-2 is gratefully acknowledged.

- * igoychuk@uni-potsdam.de
- F. D. Stefani, J. P. Hoogenboom, and E. Barkai, Phys. Today **62**(2), 34 (2009); E. Barkai, Y. Garini, and R. Metzler, Phys. Today **65**(8), 29 (2012).
- [2] R. Zwanzig, Proc. Natl. Acad. Sci. (USA) 85, 2029 (1988); H. Bässler, Phys. Rev. Lett. 58, 767(1987).
- [3] P. Hänggi, P. Talkner, and M. Borkovec, Rev. Mod. Phys. 62, 251 (1990).
- [4] I. Goychuk and V. O. Kharchenko, Phys. Rev. Lett. 113, 100601 (2014).

- [5] A. Nitzan, Chemical Dynamics in Condensed Phases: Relaxation, Transfer and Reactions in Condensed Molecular Systems (Oxford University Press, Oxford, 2006)
- [6] L. D. Landau, Phys. Z. Sowjetunion 2, 46(1932); C. Zener, Proc. R. Soc. London A 137, 696 (1932); E. C. G. Stueckelberg, Helv. Phys. Acta 5, 369 (1932).
- [7] L. D. Zusman, Chem. Phys. 49, 295 (1980); I. V. Alexandrov, Chem. Phys. 51, 449 (1980).
- [8] A. Garg, J. N. Onuchic, and V. Ambegaokar, J. Chem. Phys. 83, 4491 (1985).
- [9] L. Hartmann, I. Goychuk, and P. Hänggi, J. Chem. Phys. 113, 11159 (2000); J. Chem. Phys. 115, 3969 (2001).
- [10] J. Tang and R. A. Marcus, Phys. Rev. Lett. 95, 107401 (2005).
- [11] R. A. Marcus, J. Chem. Phys. 24, 966 (1956); 26, 867 (1957); Discuss. Faraday Soc. 29, 21 (1960).
- [12] V. G. Levich and R. R. Dogonadze, Dokl. Akad. Nauk SSSR 124, 123 (1959) (in Russian) [Proc. Acad. Sci. Phys. Chem. Sect. 124, 9 (1959)].
- [13] I. S. Gradstein and I. M. Ryzhik, Table of Integrals, Series, and Products (Academic, New York, 1965).
- [14] Time is scaled in units of $\tau = \eta/\kappa$, λ in units of $\lambda \tau/\hbar$, $k_B T$ and other energy parameters in units of λ . For a typical $\tau \sim 2$ ps, $\hbar/\tau \sim 2.5$ cm⁻¹ (in spectroscopic units), and $\lambda = 800$ corresponds to 2000 cm⁻¹, whereas T = 0.1 to 200 cm⁻¹ or room temperatures.
- [15] I. Goychuk, J. Chem. Phys. **112**, 164506 (2005).
- [16] A. Papoulis, Probability, Random Variables, and Stochastic Processes, 3d ed. (McGraw-Hill Book Company, New York, 1991), Ch. 16.
- [17] A detailed treatment will be presented elsewhere.