Higgs-Portal Scalar Dark Matter: Scattering Cross Section and Observable Limits

Huayong Han and Sibo Zheng

Department of Physics, Chongqing University, Chongqing 401331, P.R. China

Abstract

The simplest Higgs-portal dark matter model is studied in the light of dark matter self-interacting effects on the formation of large scale structures. We show the direct detection limits in both the resonant and large mass region. Finally, we also compare these limits with those at the LHC and Xenon 1T experiments.

1 Introduction

The observed dark matter (DM) from galaxy rotation curves requires extension beyond the Standard Model (SM), in which there is no viable candidate. Among other things, one of the simplest DM models corresponds to coupling the DM sector to SM sector, with the SM Higgs scalar as the interaction mediator. This scenario is known as the Higgs-portal DM. The direct detection limits at the LUX experiment have excluded a fermion-like but still allow a scalar-like DM within mass range between 1 GeV and 10 TeV.

In the minimal version of Higgs-portal scalar DM [1, 2, 3, 4] there are only three model parameters, which include the DM mass m_s , the Yukawa coupling constant κ_s between DM and the SM Higgs, and the DM self-interaction coupling constant λ_s . The signals of direct or indirect detection in this model are very predictive.

- Indirect detection mainly includes limits on DM annihilation into e^+e^- at PAMELA [5, 6, 7], into γ rays at Fermi-LAT [8, 9, 10], neutrinos in the sun [11, 12, 13], and Higgs invisible decay for the DM mass below half of the Higgs mass m_h .
- Direct detection mainly includes limits on the DM-nucleon spinindependent scattering at Xenon 100 [14] and LUX [15, 16], and the direct production at hadron [17, 18, 19, 20] and lepton [21] colliders.

Summarizing experimental limits above, the scalar DM mass is tightly constrained to two regions ¹,

resonant mass region :
$$62.5 \text{ GeV} \le m_s \le 66 \text{ GeV}$$
,
large mass region : $m_s \ge 185 \text{ GeV}$. (1.1)

In this paper we explore direct detection on this model via DM self-interacting effects on the formation of large scale structures (LSS) [23], which is less studied in comparison with the DM-nucleon spin-independent scattering. As firstly described by Spergel and Steinhardt [24], self-interacting DM may be used to explain the constant core problem [25, 26, 27, 28, 29] and missing satellites in DM halos at the dwarf scale ². In the former one, kinetic energy is transmitted from the hot outer halo inward because of DM self-interaction, with suitable strength (as described by σ/m_s , here σ denotes the scattering cross section for $ss \to ss$). In the later case, DM self-interaction

¹If the Hubble parameter H during inflation is above 10^{16} GeV, the resonant mass region is totally excluded [22]. In contrast, these two regions are both consistent with present experimental limits if H is small enough. In this letter, we take the later assumption.

²The number of DM halos at this scale is roughly about ~ 1000 as inferred either from simulation [30] or analytic theory [31], but less than ~ 100 galaxies are observed [32].

Galactic Scale	limit (cm^2/g)	velocity (km/s)	Refs.
Milky Way	$\sigma/m_s \le 1.0$	$\sim 10^2$	[33]
Cluster	$\sigma/m_s \le 1.25$	$\sim 10^3$	[34]

Table 1: Upper bounds on σ/m_s at different galactic scales inferred from DM self-interacting effects on the formation of LSS. In comparison with [34], recent observations of cluster collisions [35] give rise to a slightly stronger upper bound $\sigma/m_s \leq 0.47$.

could lead to satellite evaporation due to the DM particles within the satellites being kicked out by high-velocity encounters with DM particles from the surrounding dark halo of the parent galaxy.

Table 1 shows present limits on σ/m_s based on astrophysical observations at different galactic scales. The studies of DM self-interacting effects on the formation of LSS will shed light on two aspects. At first, the DM self-interaction coupling constant λ_s is constrained more efficiently, in compared with constraints arising from the DM relic density, direct detection limits at the LUX or LHC, which have little relevance to λ_s . Also, it provides the limits for discovery of DM in terms of astrophysical observations.

The rest of this paper is organized as follows. In Sec. 2, we calculate the tree-level value for DM scattering cross section σ_0 in terms of Madgraph5 [36] and Feynman rules generator [37]. We eliminate parameter κ_s via the constraint from DM relic abundance, therefore σ_0 only depends on the remaining parameters m_s and λ_s . In Sec. 3, we consider the Sommerfeld effect [38] on DM scattering cross section due to the DM self-interaction [39, 40, 41]. In comparison with a massless or light-mass mediator, the Higgs mass upper bounds the enhancement factor significantly. The enhancement on the DM scattering cross section is verified to be mild in the resonant mass region, and less than $\sim 10^4 - 10^5$ in the large mass region for m_s above ~ 2 TeV. In Sec. 4 we compare the experimental limits with those at the LHC and Xenon experiments. Finally, we conclude in Sec. 5.

2 Tree-Level Scattering cross section

The relevant Lagrangian for our model is given by,

$$\mathcal{L} = -\frac{1}{2} (\partial s)^2 + \frac{\mu_s^2}{2} s^2 + \frac{\lambda_s}{2} s^4 + \frac{\kappa_s}{2} s^2 \mid H \mid^2.$$
 (2.1)

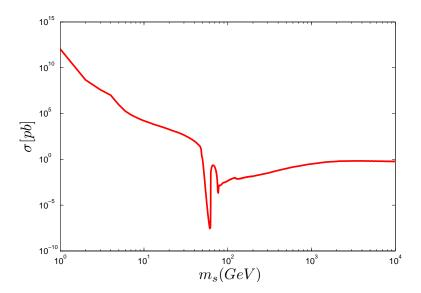


Figure 1: The dependence of tree-level scattering cross section σ_0 on DM mass without DM self-interaction ($\lambda_s = 0$). Note that the dependence on κ_s is eliminated via the measured DM relic abundance [42], which is numerically calculated via MicrOMEGAs [43].

Expand DM field s and Higgs field h along their vacuum expectation value $\langle s \rangle = 0$ and $\langle H \rangle = (v_{\rm EW} + h)/\sqrt{2}$, respectively, we obtain

$$\mathcal{L} = -\frac{1}{2} (\partial s)^2 + \frac{1}{2} m_s^2 s^2 + \frac{\lambda_s}{2} s^4 + \frac{\kappa_s v_{\text{EW}}}{2} s^2 h + \frac{\kappa_s}{4} s^2 h^2, \tag{2.2}$$

where $m_s^2 = \mu_s^2 + \kappa_s v_{\rm EW}^2/2$, and the electroweak scale $v_{\rm EW} = 246$ GeV.

The contributions to DM scattering cross section include two types of Feynman diagrams - one with intermediate Higgs scalar field and the other with contact interaction. The tree-level value for σ_0 without and with quartic interaction is shown in Fig.1 and Fig.2, respectively, by using Madgraph5 [36]. In Fig.1 the dependence of σ_0 on κ_s is eliminated in terms of the measured DM relic abundance. Consequently, the total contribution to σ_0 , as shown in Fig.2, can be presented in the parameter space of m_s and λ_s . These numerical values are compatible with analytic approximations in different mass limits [44],

$$\frac{\sigma}{10^4} [\text{pb}] \sim \begin{cases}
1.4 \cdot \lambda_s^2 \cdot \left(\frac{100 \text{ GeV}}{m_s}\right)^2, & m_s >> m_h, \\
5.6 \cdot \left(\frac{\lambda_s}{2} - \frac{\kappa_s^2 v^2}{8m_h^2}\right)^2 \cdot \left(\frac{100 \text{ GeV}}{m_s}\right)^2, & m_s << m_h.
\end{cases} (2.3)$$

Fig.2 indicates that σ_0 is upper bounded as $\sigma \leq 10^{12}$ pb in the whole

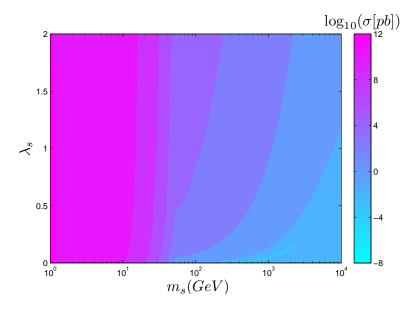


Figure 2: Similar to Fig.1 but with DM self-interaction included. Comparison with Fig.1 indicates that large λ_s dominates the contribution to σ_0 in the large mass region.

range $0 \le \lambda_s \le 2$, which implies ³ that $\sigma/m_s \le 1$ cm²/g for m_s above 1 GeV. Although small σ is compatible with the limits shown in Table 1, relative larger σ is more favored in the light of direct detection at further astrophysical observations. As we will show in the next section, the Sommerfeld effect enhaces the magnitude of σ_0 , which is as large as of order $\sim 10^4 - 10^5$ in the large mass region. It seems that the discovery potential for large mass region can be improved. This issue will be discussed in detail in Sec. 4.

3 Sommerfeld Effects

The S-wave annihilation cross section for two DM particles moving at small relative velocities, is enhanced by a factor (S) depending on the inverse velocity $v \sim 10^{-3}$, in compared with $v \sim 0.3$ at the freeze-out time. This enhancement is known as the Sommerfeld effect, which corresponds to the summation of a series of ladder diagrams with the mediator repeatedly exchanged. Since firstly applied to the wino dark matter [45], it has been clear that the DM annihilation cross section may be significantly differs from the DM scattering cross section when these two cross sections are both S-wave

 $^{^3 \}rm There$ is a useful relation among different units: $1~\rm cm^2/{\it g}{=}1.8\times10^{12} \rm pb/GeV=4.62\times10^3 GeV^{-3}$.

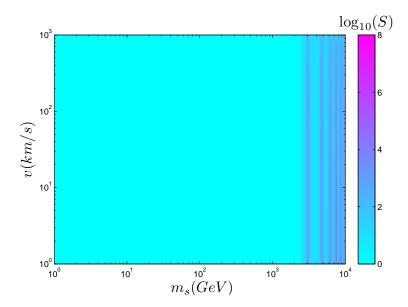


Figure 3: Sommerfeld enhancement factor in the parameter space of m_s and v. Note that the dependence of S factor on parameter κ_s is eliminated by the requirement of DM relic abundance similar to previous treatments.

dominated.

This mediator is the Higgs scalar in our model. By following the works in [39, 40, 41], one obtains the enhancement factor in terms of solving the non-relativistic schrodinger equation,

$$-\frac{1}{m_s}\frac{d^2\chi}{dr^2} + V(r)\chi = m_s v^2\chi$$
 (3.1)

where in our case the Yukawa potential ⁴,

$$V(r) = -\frac{\kappa_s^2}{4\pi r} \exp\left(-m_h r\right) \tag{3.2}$$

The boundary conditions are given by

$$\chi'(r) = im_s v \chi(r),$$

 $\chi(r) \mid_{r \to \infty} \to \exp(im_s v r).$ (3.3)

Under such notation, the Sommerfeld enhancement factor S reads as,

$$S = \frac{|\chi(\infty)|^2}{|\chi(0)|^2} \tag{3.4}$$

⁴Ref. [46] has considered a similar model. The Yukawa potential therein differs from ours due to different conventions.

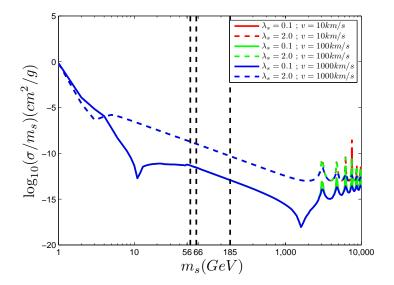


Figure 4: σ/m_s as function of m_s for λ_s between 0.1 and 2 and $v = \{10, 10^2, 10^3\}$ km/s. Similar to Fig.3 the dependence on parameter κ_s is eliminated. Note that both the red and green lines overlap with the blue ones for DM mass below ~ 3 TeV.

S depends only on parameters v and m_s , as its dependence on κ_s can be eliminated by the requirement of DM relic abundance. Fig.3 shows our numerical solution to the Sommerfeld enhancement factor S in the parameter space of m_s and v. S is around unity for DM mass below 2 TeV, and its maximal value is about $\sim 10^5 - 10^7$ for $m_s \geq 3$ TeV. These numerical results agree with the analytic approximation [40, 41, 7],

$$S = \frac{\pi}{\epsilon_v} \frac{\sinh\left(\frac{2\epsilon_v}{\pi^2 \epsilon_s/6}\right)}{\cosh\left(\frac{2\epsilon_v}{\pi \epsilon_s/6}\right) - \cos\left(2\pi\sqrt{\frac{1}{\pi^2 \epsilon_s/6} - \frac{\epsilon_v^2}{(\pi^2 \epsilon_s/6)^2}}\right)},$$

where $\epsilon_v = v/\alpha_{\kappa_s}$ and $\epsilon_s = m_h/(\alpha_{\kappa_s} m_s)$. Although it is not obvious in Fig.3, we have also verified that S decreases as the velocity v increases.

4 Comparison with LHC and Xenon 1T

Combining the Sommerfeld effect in the previous section gives rise to our final result on the DM scattering cross section,

$$\sigma = S(v, m_s)\sigma_0(\lambda, m_s). \tag{4.1}$$

In terms of Fig.3 we plot σ/m_s as function of m_s for different λ_s and velocity v in the range of $10-10^3$ km/s in Fig.4. It is shown that the resonant mass

DM Mass (GeV)	LHC	Xenon 1T	LSS
Resonant mass region		×	$\sqrt{}$
Large mass region (185 $\leq m_s < 3000$)	×	$\sqrt{}$	×
Large mass region $(m_s \ge 3000)$	×	×	×

Table 2: Prospect for the discovery of DM at different experimental facilities. We have assumed that the limit on σ/m_s of order $\sim 10^{-7}$ cm²/g can be reached in the further astrophysical observations on LSS. In comparison with the required integrated luminosity \mathcal{L} at least of order 10^3 fb⁻¹ at the 14-TeV LHC, LSS provides a complementary way to detect the resonant mass region.

region for large $\lambda_s \sim 2$ can be probed for σ/m_s of order $\sim 10^{-7}$ cm²/g; and σ/m_s of order $\sim 10^{-11}$ cm²/g is required for small $\lambda_s \sim 0.1$. Smaller limits on σ/m_s are required for the detection for either smaller λ_s or larger DM mass.

Obviously, the value of σ/m_s is consistent with present astrophysical limits shown in Table 1 in the whole mass region. It is also obvious that the simplest Higgs-portal DM model can not provide σ large enough to explain the puzzles at the dwarf scale as mentioned in the introduction.

The required limits on σ/m_s for detection seems too small in compared with present limits (of order $\sim 10^{-1}~{\rm cm}^2/g$). Does it imply that the astrophysical observations on LSS are less efficient in compared with other direct detection facilities? Let us compare these limits with those at the future LHC and Xenon 1T experiments as required for discovery. The main observations are summarized in Table 2. See what follows for explanation.

- (i) As shown in Fig.5, the production cross section for DM at the 13-TeV LHC is less than $\sim 10^{-1}$ fb and 10^{-4} fb in the resonant mass region and the large mass region respectively. Therefore the later case is beyond the reach of LHC, and the former case can be detected only for extremely large integrated luminosity \mathcal{L} at least of order $\sim 10^3$ fb⁻¹ if one takes care of the SM background [20].
- (ii) The DM-nucleon spin-independent scattering cross section are less than $\sim 10^{-13}$ pb and $\sim 10^{-8}$ pb in the resonant mass region and large mass region with $m_s \geq 3$ TeV, respectively, which are both beyond the reach of Xenon 1T experiment [22].
- (iii) With the assumption that the limit on σ/m_s of order $\sim 10^{-7} \text{ cm}^2/g$ can be reached in the further astrophysical observations on LSS, the reso-

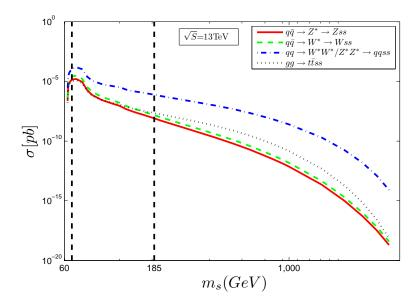


Figure 5: Contributions to the production cross section for DM at the 13-TeV LHC, which are dominated by the vector boson fusion processes. The dependence on κ_s is eliminated similar to Fig. 1.

nant mass region with large $\lambda \sim 2$ can be totally detected. Therefore, in comparison with the required integrated luminosity \mathcal{L} of order 10^3 fb⁻¹ at the 14-TeV LHC, LSS provides a complementary way to detect the resonant mass region.

5 Conclusions

In this letter we have studied the DM scattering cross section in the simplest Higgs-portal DM model. We have also discussed the limits required for direct detection in terms of the astrophysical observations on LSS. We observe that (a) in compared with the future LHC with extremely large integrated luminosity \mathcal{L} (at least of order 10^3 fb⁻¹) astrophysical observations on LSS provides a complementary way to detect the resonant mass region, which is beyond the reach of Xenon 1T experiment; (b) the large mass region with m_s above 3 TeV is beyond the reaches of all direct detections from the LSS, LHC and Xenon 1T.

Acknowledgments

We would like to thank the referee for comments. This work is supported in part by Natural Science Foundation of China under Grant No.11247031 and 11405015.

References

- [1] V. Silveira and A. Zee, Phys. Lett. B **161**, 136 (1985).
- [2] J. McDonald, Phys. Rev. D **50**, 3637 (1994), [hep-ph/0702143].
- [3] M. C. Bento, O. Bertolami, R. Rosenfeld and L. Teodoro, Phys. Rev. D **62**, 041302 (2000), [astro-ph/0003350].
- [4] C. P. Burgess, M. Pospelov and T. ter Veldhuis, Nucl. Phys. B 619, 709 (2001), [hep-ph/0011335].
- [5] N. Arkani-Hamed, D. P. Finkbeiner, T. R. Slatyer and N. Weiner, Phys. Rev. D 79, 015014 (2009), arXiv:0810.0713 [hep-ph].
- [6] M. R. Buckley and P. J. Fox, Phys. Rev. D 81, 083522 (2010), arXiv:0911.3898 [hep-ph].
- [7] J. L. Feng, M. Kaplinghat and H. B. Yu, Phys. Rev. D 82, 083525 (2010), arXiv:1005.4678 [hep-ph].
- [8] M. Kaplinghat, T. Linden and H. B. Yu, Phys. Rev. Lett. 114, no. 21, 211303 (2015), arXiv:1501.03507 [hep-ph].
- [9] M. Duerr, P. Fileviez Perez and J. Smirnov, Phys. Lett. B 751, 119 (2015), arXiv:1508.04418 [hep-ph].
- [10] M. Duerr, P. Fileviez Prez and J. Smirnov, JHEP 1606, 008 (2016), arXiv:1510.07562 [hep-ph].
- [11] C. S. Chen, G. L. Lin and Y. H. Lin, JCAP 1601, 013 (2016), arXiv:1505.03781 [hep-ph].
- [12] J. Chen, Z. L. Liang, Y. L. Wu and Y. F. Zhou, JCAP 1512, no. 12, 021 (2015), arXiv:1505.04031 [hep-ph].
- [13] I. F. M. Albuquerque, C. Prez de Los Heros and D. S. Robertson, JCAP 1402, 047 (2014), arXiv:1312.0797 [astro-ph.CO].
- [14] E. Aprile et al. [XENON100 Collaboration], "Dark Matter Results from 225 Live Days of XENON100 Data," Phys. Rev. Lett. 109, 181301 (2012), arXiv:1207.5988 [astro-ph.CO].
- [15] D. S. Akerib *et al.* [LUX Collaboration], "First results from the LUX dark matter experiment at the Sanford Underground Research Facility," Phys. Rev. Lett. **112**, 091303 (2014), arXiv:1310.8214 [astro-ph.CO].
- [16] E. Del Nobile, M. Kaplinghat and H. B. Yu, JCAP 1510, no. 10, 055 (2015), arXiv:1507.04007 [hep-ph].

- [17] A. Djouadi, O. Lebedev, Y. Mambrini and J. Quevillon, Phys. Lett. B **709**, 65 (2014), arXiv:1112.3299 [hep-ph].
- [18] N. Craig, H. K. Lou, M. McCullough and A. Thalapillil, JHEP 1602, 127 (2016), arXiv:1412.0258 [hep-ph].
- [19] M. Endo and Y. Takaesu, Phys. Lett. B 743, 228 (2015), arXiv:1407.6882 [hep-ph].
- [20] H. Han, J. M. Yang, Y. Zhang and S. Zheng, Phys. Lett. B 756, 109 (2016), arXiv:1601.06232 [hep-ph].
- [21] Z. Chacko, Y. Cui and S. Hong, Phys. Lett. B 732, 75 (2014), arXiv:1311.3306 [hep-ph].
- [22] H. Han and S. Zheng, JHEP 1512, 044 (2015), arXiv:1509.01765 [hep-ph].
- [23] M. Kaplinghat, S. Tulin and H. B. Yu, Phys. Rev. D 89, no. 3, 035009 (2014), arXiv:1310.7945 [hep-ph].
- [24] D. N. Spergel and P. J. Steinhardt, Phys. Rev. Lett. 84, 3760 (2000), [astro-ph/9909386].
- [25] A. Burkert, Astrophys. J. **534**, L143 (2000), [astro-ph/0002409].
- [26] V. Springel et al., Mon. Not. Roy. Astron. Soc. 391, 1685 (2008), arXiv:0809.0898 [astro-ph].
- [27] M. Vogelsberger, J. Zavala and A. Loeb, Mon. Not. Roy. Astron. Soc. 423, 3740 (2012), arXiv:1201.5892 [astro-ph.CO].
- [28] M. Rocha et al., Mon. Not. Roy. Astron. Soc. 430, 81 (2013), arXiv:1208.3025 [astro-ph.CO].
- [29] O. D. Elbert, J. S. Bullock, S. Garrison-Kimmel, M. Rocha, J. Oorbe and A. H. G. Peter, Mon. Not. Roy. Astron. Soc. 453, 29 (2015), arXiv:1412.1477 [astro-ph.GA].
- [30] A. A. Klypin, A. V. Kravtsov, O. Valenzuela and F. Prada, Astrophys. J. 522, 82 (1999); B. Moore, S. Ghigna, F. Governato, G. Lake, G. T. Quinn, J. Stadel and P. Tozzi, Astrophys. J. 524, L19 (1999).
- [31] W. Press, and P. Schechter, Astrophys. J. 187, 425 (1974); G. Kauffmann, S. D. M. White, and B. Guiderdoni, Mon. Not. Roy. Astron. Soc. 264, 201 (1993).
- [32] M. Mateo, Ann. Rev. Astron. Astrophys. 36, 435 (1998).

- [33] M. Kaplinghat, R. E. Keeley, T. Linden and H. B. Yu, Phys. Rev. Lett. 113, 021302 (2014), arXiv:1311.6524 [astro-ph.CO].
- [34] A. H. G. Peter, M. Rocha, J. S. Bullock and M. Kaplinghat, Mon. Not. Roy. Astron. Soc. 430, 105 (2013), arXiv:1208.3026 [astro-ph.CO].
- [35] D. Harvey, R. Massey, T. Kitching, A. Taylor, and E. Tittley, Science 347 (2015), no. 6229, 1462.
- [36] J. Alwall et al., JHEP **1407**, 079 (2014), arXiv:1405.0301 [hep-ph].
- [37] A. Alloul *et al.*, Comput. Phys. Commun. **185**, 2250 (2014), arXiv:1310.1921 [hep-ph].
- [38] A. Sommerfeld, Annalen der Physik **403**, 257 (1931).
- [39] R. Iengo, JHEP **0905**, 024 (2009), arXiv:0902.0688 [hep-ph].
- [40] S. Cassel, J. Phys. G 37, 105009 (2010), arXiv:0903.5307 [hep-ph].
- [41] T. R. Slatyer, JCAP **1002**, 028 (2010), arXiv:0910.5713 [hep-ph].
- [42] P. A. R. Ade et al. [Planck Collaboration], "Planck 2013 results. XVI. Cosmological parameters," Astron. Astrophys. 571, A16 (2014), arXiv:1303.5076 [astro-ph.CO].
- [43] G. Belanger, F. Boudjema, A. Pukhov and A. Semenov, "mi-crOMEGAs4.1: two dark matter candidates," Comput. Phys. Commun. 192, 322 (2015), arXiv:1407.6129 [hep-ph].
- [44] R. Campbell, S. Godfrey, H. E. Logan, A. D. Peterson and A. Poulin, Phys. Rev. D 92, no. 5, 055031 (2015), arXiv:1505.01793 [hep-ph].
- [45] J. Hisano, S. Matsumoto, M. Nagai, O. Saito and M. Senami, Phys. Lett. B 646, 34 (2007) [hep-ph/0610249].
- [46] J. March-Russell, S. M. West, D. Cumberbatch and D. Hooper, JHEP 0807, 058 (2008), arXiv:0801.3440 [hep-ph].