THE WRONG SIGN LIMIT IN THE 2HDM

P.M. FERREIRA

Instituto Superior de Engenharia de Lisboa - ISEL, 1959-007 Lisboa, Portugal

Centro de Física Teórica e Computacional, Faculdade de Ciências, Universidade de Lisboa, Av. Prof. Gama Pinto 2, 1649-003 Lisboa, Portugal

Renato Guedes

Centro de Física Teórica e Computacional, Faculdade de Ciências, Universidade de Lisboa, Av. Prof. Gama Pinto 2, 1649-003 Lisboa, Portugal

JOHN F. GUNION

Davis Institute for High Energy Physics, University of California, Davis, California 95616, USA

HOWARD E. HABER

Santa Cruz Institute for Particle Physics, University of California and Ernest Orlando Lawrence Berkeley National Laboratory, University of California, Berkeley, California 94720, USA

MARCO O.P. SAMPAIO

Departamento de Física da Universidade de Aveiro and I3N Campus de Santiago, 3810-183 Aveiro, Portugal

RUI SANTOS

Instituto Superior de Engenharia de Lisboa - ISEL, 1959-007 Lisboa, Portugal

Centro de Física Teórica e Computacional, Faculdade de Ciências, Universidade de Lisboa, Av. Prof. Gama Pinto 2, 1649-003 Lisboa, Portugal

ABSTRACT

A sign change in the Higgs couplings to fermions and massive gauge bosons is still allowed in the framework of two-Higgs doublet models (2HDM). In this work we discuss the possible sign changes in the Higgs couplings to fermions and gauge bosons, while reviewing the status of the 8-parameter CP-conserving 2HDM after the Large Hadron Collider 8 TeV run.

PRESENTED AT

The Second Annual Conference on Large Hadron Collider Physics Columbia University, New York, U.S.A June 2-7, 2014

1 Introduction

The ATLAS [1] and CMS [2] collaborations at the Large Hadron Collider (LHC) have finally confirmed the existence of a Higgs boson. The measurements of the couplings to the fermions and gauge bosons have shown no major deviations from the Standard Model (SM) predictions. Also, because no other scalars were found, the parameter space of most extensions of the SM is becoming heavily constrained. Such is the case of the model where an extra doublet is added to the SM content, known as the two-Higgs doublet model (2HDM).

We will show that the parameter space of the 2HDM is indeed constrained to be close to the SM predictions as to reproduce the experimental results obtained at the LHC at the end of the 8 TeV run. There are however some interesting regions of parameter space where the Higgs couplings to fermions or gauge bosons change sign relative to the SM Higgs couplings. Whenever this sign change is measurable, given enough experimental precision, we call it wrong sign scenario [3]. This scenario was first studied in [4] and more recently in [5, 6].

2 The model

The 2HDM is built by simply adding a complex scalar doublet to the SM field content. In its most general form, the 2HDM Yukawa Lagrangian gives rise to tree-level Higgs-mediated flavour-changing neutral currents (FCNCs), in disagreement with experimental data. There is however a simple way to avoid these tree-level FCNCs which is to impose a Z_2 symmetry on the two scalar doublets, $\Phi_1 \rightarrow \Phi_1$, $\Phi_2 \rightarrow -\Phi_2$. By imposing a corresponding discrete symmetry on the fermion fields one is able to construct four independent Yukawa models types I, II, Flipped (F) (or Y) and Lepton Specific (LS) (or X). In type I only Φ_2 couples to all fermions; in type II Φ_2 couples to up-type quarks and Φ_1 couples to down-type quarks and leptons; in type IS (X) Φ_2 couples to all quarks and Φ_1 couples to leptons. See [7] for a comprehensive review on the 2HDM.

We will work with a softly broken Z_2 symmetric scalar potential that can be written as

$$V(\Phi_1, \Phi_2) = m_{11}^2 \Phi_1^{\dagger} \Phi_1 + m_{22}^2 \Phi_2^{\dagger} \Phi_2 - (m_{12}^2 \Phi_1^{\dagger} \Phi_2 + \text{h.c.}) + \frac{1}{2} \lambda_1 (\Phi_1^{\dagger} \Phi_1)^2 + \frac{1}{2} \lambda_2 (\Phi_2^{\dagger} \Phi_2)^2 + \lambda_3 (\Phi_1^{\dagger} \Phi_1) (\Phi_2^{\dagger} \Phi_2) + \lambda_4 (\Phi_1^{\dagger} \Phi_2) (\Phi_2^{\dagger} \Phi_1) + \frac{1}{2} \lambda_5 [(\Phi_1^{\dagger} \Phi_2)^2 + \text{h.c.}] , \qquad (1)$$

where Φ_i , i = 1, 2 are complex SU(2) doublets. We focus on a specific realisation of the 2HDM, the usual 8-parameter CP-conserving potential where both the potential parameters and the VEVs are real. We choose as free parameters the four masses m_h , m_H , m_A and $m_{H^{\pm}}$, the rotation angle in the CP-even sector, α , the ratio of the vacuum expectation values, $\tan \beta = v_2/v_1$, and the soft breaking parameter m_{12}^2 . We choose as a convention for the angles, without loss of generality, $0 \le \beta \le \pi/2$ and $-\pi/2 \le \alpha \le \pi/2$.

The addition of an extra doublet could lead to the breaking of $U(1)_{em}$ and the consequent non-conservation of electric charge. However, it was shown that the existence of a tree-level scalar potential minimum that breaks the electroweak symmetry but preserves both the electric charge and CP symmetries, ensures that no additional tree-level potential minimum that spontaneously breaks the electric charge and/or CP symmetry can exist [8]. Finally, we force the CP-conserving minimum to be the global one [9].

3 Results and discussion

In this section we present the parameter space of the 2HDM that is still allowed after the 8 TeV run for the different Yukawa types. A scan in this space was performed with ScannerS [10] with the parameters in the following ranges: $m_h = 125.9 \text{ GeV}$, $m_h + 5 \text{ GeV} < m_H$, $m_A < 1 \text{ TeV}$, 100 GeV $< m_{H^{\pm}} < 1 \text{ TeV}$, $1 < \tan \beta < 50$, $|\alpha| < \pi/2$ and $-(900 \text{ GeV})^2 < m_{12}^2 < (900 \text{ GeV})^2$. ScannerS is interfaced with SusHi [11] and HDECAY [12, 13] for Higgs production and decays, cross-checked with HIGLU [14] and 2HDMC [15]. The remaining Higgs production cross sections were taken from [16]. Collider data was taken into account with HiggsBounds [17] and HiggsSignals [18]. The remaining constraints (see [19]), theoretical, electroweak precision and B-physics constraints are coded in ScannerS.

We define

$$\kappa_i^2 = \frac{\Gamma^{\text{2HDM}}(h \to i)}{\Gamma^{\text{SM}}(h \to i)} \tag{2}$$

which at tree-level is just the ratio of the couplings $\kappa_i = g_i^{2\text{HDM}}/g_i^{\text{SM}}$. We will also use the standard definition of signal strength

$$\mu_f = \frac{\sigma \operatorname{BR}(h \to f)}{\sigma^{\operatorname{SM}} \operatorname{BR}^{\operatorname{SM}}(h \to f)}$$
(3)

where σ is the Higgs production cross section and $BR(h \to f)$ is the branching ratio of the decay into some given final state f; σ^{SM} and $BR^{\text{SM}}(h \to f)$ are the expected values for the same quantities in the SM. We will not separate different LHC initial state production mechanisms and instead sum over all production mechanisms in computing the cross section.

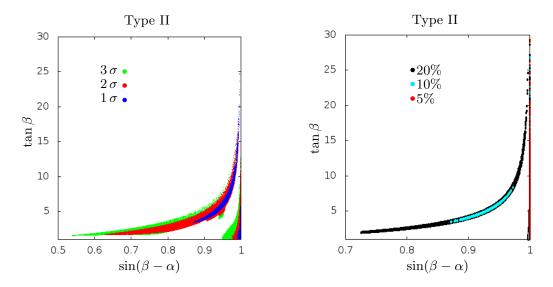


Figure 1: $\tan \beta$ as a function of $\kappa_V = \sin(\beta - \alpha)$ for the type II model. Left panel: allowed parameter space taking into account all theoretical constraints and all experimental data including all data from the LHC's 8 TeV run analysed so far at 1 (blue), 2 (red) and 3σ (green); right panel: same as left panel except for the LHC constraints, where instead we ask that all measured rates (μ_{VV} , $\mu_{\gamma\gamma}$ and $\mu_{\tau\tau}$) are within 5 (red), 10 (blue) and 20% (black) of the SM predictions.

In the left panel of figure 1 we present the allowed parameter space of the type II CP-conserving 2HDM after the 8 TeV run at 1, 2 and 3σ with all experimental and theoretical constraints taken into account. The most striking feature in the plot is that there are two distinct regions that come together for tan β close to ≈ 17 . The region on the the right corresponds to the the SM-like or alignment limit, that is, $\sin(\beta - \alpha) = 1$. In this limit, the lightest Higgs couplings to gauge bosons and to fermions are the SM ones. The region on the left is centred around the line $\sin(\beta + \alpha) = 1$. In type II and with our conventions, it corresponds to the limit where the Higgs coupling to down-type quarks changes sign relative to the SM while couplings to up-type quarks and massive gauge bosons remain the same. In fact, when $\sin(\beta + \alpha) = 1$, one obtains $\kappa_D = -1$ in type II, $\kappa_V \kappa_D < 0$, which was called the wrong sign limit in [3] (a limit imposed at tree-level). The most important point to note here is that the two limits can be distinguished experimentally. In fact, the alignment limit is already squeezed into values of $\sin(\beta - \alpha)$ extremely close to 1 even at 3σ . On the contrary, the wrong sign limit spans a much larger region of $\sin(\beta - \alpha)$, which at 3σ goes from about 0.52 to 1. The reason for the two regions meeting at large tan β is that because $\sin(\beta - \alpha) - \sin(\beta + \alpha) = (\tan^2 \beta - 1)/(\tan^2 \beta + 1)$, $\sin(\beta - \alpha) \approx \sin(\beta + \alpha)$ for large tan β . The shape of these lines is primarily determined by the LHC constraints on μ_{VV} .

In the right panel we present $\tan \beta$ as a function of $\kappa_V = \sin(\beta - \alpha)$ with the same theoretical and experimental constraints except that the LHC present constraints on the measured Higgs rates are replaced by asking that all measured rates for the final states f = WW, ZZ, $\gamma\gamma$ and $\tau^+\tau^-$, are within 5 (red), 10 (blue) and 20% (black) of the SM predictions. Both the alignment limit and the wrong sign limit are still present. As expected, the two regions shrink and the alignment limit is now almost a straight line for $\sin(\beta - \alpha) = 1$. However, two interesting features emerge. First, a measurement of the rates at 5% will exclude the wrong sign scenario as discussed in [3]. Second, large $\tan \beta$ values are excluded for the wrong sign scenario at 10% in type II. This is due to the bound imposed on $\mu_{\tau+\tau^-}$ and it is ultimately a consequence of the large values of the $(gg + bb) \rightarrow h$ production cross section in the wrong sign limit as compared to the SM (there is no significant change in the $h \rightarrow \tau^+ \tau^-$ branching ratios).

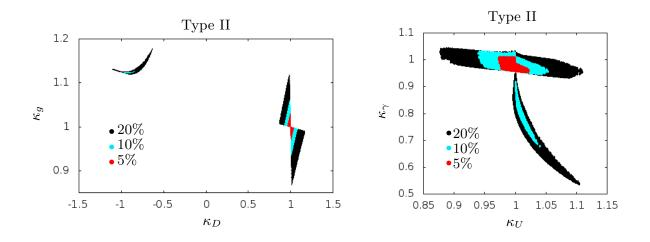


Figure 2: Left panel: κ_g as a function of κ_D . Right panel: κ_γ as a function of κ_U where the upper region corresponds to the alignment limit while the lower one corresponds to the wrong sign limit.

When $\kappa_V = \sin(\beta - \alpha) = 1$, $\kappa_U = \kappa_D = \kappa_L = 1$, that is, the lightest Higgs couplings to up-type quarks (U), down-type quarks (D) and leptons (L), are the SM ones. The particular wrong sign scenario we are discussing, which occurs for $\tan \beta > 1$, is defined as $\kappa_D \kappa_V < 0$ and $\kappa_D \kappa_U < 0$.

In the wrong sign limit, the Higgs production cross section via gluon fusion is enhanced due to the sign change in κ_D . The other modes that are different in the two limits (at LO) are the ones involving κ_V , that is VBF and associated Vh production. As previously discussed, this difference vanishes for large tan β . Concerning the Higgs decays, there is no difference between the two scenarios in the decay to fermions. Again, because $\sin(\beta - \alpha) \approx \sin(\beta + \alpha)$ for tan $\beta \gg 1$, taking tan $\beta = 8$ the ratio of the wrong sign $\Gamma(h \to WW(ZZ))$ decay width to the respective SM width is 0.94, which corresponds to a small effect in μ_{VV} . A difference could however appear for small values of tan β . Finally, the decays $h \to \gamma\gamma$ and $h \to gg$ could present a meaningful difference between the two limits due to the interference between the different loop contributions.

In figure 2 we present κ_g as a function of κ_D (left) and κ_γ as a function of κ_U in type II with all rates within 20% (blue), 10% (green) and 5% (red) of the SM values. As a change in sign in κ_D leads to $\kappa_g \approx 1.13$, it is expected that a precise measurement of κ_g could exclude in the future the wrong sign scenario (κ_g is extracted indirectly since there is no direct measurement of $h \to gg$). Regarding κ_γ , shown on the right plot, one can see two distinct regions: the upper region is the alignment limit and the lower region is the wrong sign limit where $\kappa_D = -1$. The change of the κ_D sign in the SM amplitude amounts to only a 1% difference in $\Gamma(h \to \gamma \gamma)$ relative to the respective SM width. Therefore the larger difference seen in the left panel of figure 2 has to come from the charged Higgs contribution. As was shown in [3] this contribution to $\Gamma(h \to \gamma \gamma)$ in the $\kappa_D < 0$ case is approximately constant and always sufficiently significant as to eventually be observable at the LHC. One should note however that the constraints coming from tree-level unitarity imply that the result is only perturbatively reliable for $m_{H^{\pm}} \leq 650$ GeV.

In order to understand if these differences can indeed be measured at the LHC we refer to table 1-20 of Ref. [20]. It is shown that the expected errors for κ_g based on fittings are 6–8% for L = 300 fb⁻¹ and 3–5% for L = 3000 fb⁻¹ (for 14 TeV). The predicted accuracy for κ_{γ} is 5–7% for an integrated luminosity of L = 300 fb⁻¹ and 2–5% for L = 3000 fb⁻¹. In view of the plots in figure 2 it is clear that there are good chances of

probing the wrong-sign scenario in the 14 TeV LHC run. With the predicted accuracy for the International Linear Collider [21, 22] the wrong sign limit could not only be probed by a measurement of κ_g and κ_{γ} but also in the process $e^+e^- \rightarrow Zh(\rightarrow b\bar{b})$. Finally one should note that a thorough study of this scenario has to take into account the 2HDM electroweak corrections, some of which are already available [23, 24].

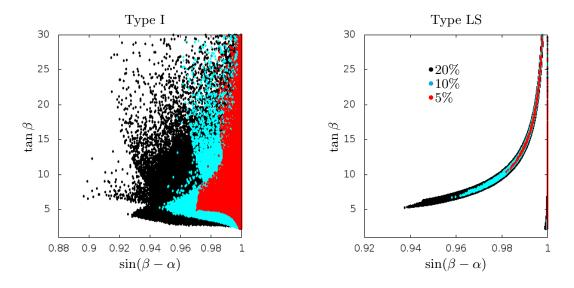


Figure 3: $\tan \beta$ as a function of $\kappa_V = \sin(\beta - \alpha)$ for type I (left) and type LS (right) for the allowed parameter space taking into account all theoretical constraints and all experimental data.

Finally, in figure 3 we present $\tan \beta$ as a function of $\kappa_V = \sin(\beta - \alpha)$ for type I (left) and type LS (right) for the allowed parameter space taking into account all theoretical constraints and all experimental data with all measured rates within 5 (red), 10 (blue) and 20% (black) of the SM predictions. For the type I model we see that the limit on $\sin(\beta - \alpha)$ improves due to the increasing precision on the measurement of μ_{VV} . The bound is almost independent of $\tan \beta$ because the Yukawa couplings are all rescaled by the same factor. Furthermore, for type I and for $\tan \beta \gg 1$, we have $\kappa_V = \kappa_F = 1$. The deviation from a constant behaviour in $\tan \beta$ for type I is due to the remaining theoretical and experimental constraints. In type LS, the $\tan \beta$ dependence comes both from the measurement of μ_{VV} and $\mu_{\tau\tau}$ [25]. Although there is no wrong sign limit for type I and type LS, there is the symmetric limit as described in [26]. This limit can be defined for type I 2HDM, where in the limit $\sin(\beta + \alpha) = 1$, none of the Higgs couplings to the remaining SM particles changes sign relative to the SM one. Nevertheless, the shift $\alpha \to -\alpha$ still changes the value of κ_V , which is given by

$$\kappa_V = \frac{\tan^2 \beta - 1}{\tan^2 \beta + 1} \,. \tag{4}$$

For type LS only the coupling to leptons changes sign and this change plays no role in the analysis. Let us recall that $\sin(\beta - \alpha) \approx \sin(\beta + \alpha)$ only for large $\tan \beta$. Therefore, the two curves on the right plot are close to the lines $\sin(\beta - \alpha) = 1$ (right) and $\sin(\beta + \alpha) = 1$ (left). Clearly the two curves can be distinguished, given enough precision, except for high values of $\tan \beta$. In conclusion, for (some) low values of $\tan \beta$ the *symmetric* limit can be probed at the next LHC run with very high luminosity, at least for type LS. The situation is not as clear for type I because the two regions are superimposed until $\sin(\beta - \alpha)$ is almost 1.

ACKNOWLEDGEMENTS

PMF, RG and RS are supported by FCT under contracts PTDC/FIS /117951/2010 and PEst-OE/FIS/UI0618 /2011. RG is also supported by a FCT Grant SFRH/BPD/47348/2008. MS is supported by a FCT Grant SFRH/BPD/-69971/2010. JFG is supported in part by U.S. DOE grant DE-SC-000999. HEH is support in part by U.S. DOE grant DE-FG02-04ER41286.

References

- [1] G. Aad et al. [ATLAS Collaboration], Phys. Lett. B **716**, 1 (2012) [arXiv:1207.7214 [hep-ex]].
- [2] S. Chatrchyan et al. [CMS Collaboration], Phys. Lett. B 716, 30 (2012) [arXiv:1207.7235 [hep-ex]].
- [3] P. M. Ferreira, J. F. Gunion, H. E. Haber and R. Santos, Phys. Rev. D 89 (2014) 115003.
- [4] I. F. Ginzburg, M. Krawczyk and P. Osland, In *2nd ECFA/DESY Study 1998-2001* 1705-1733 [hep-ph/0101208].
- [5] B. Dumont, J. F. Gunion, Y. Jiang and S. Kraml, arXiv:1405.3584 [hep-ph].
- [6] D. Fontes, J. C. Romão and J. P. Silva, arXiv:1406.6080 [hep-ph].
- J.F. Gunion, H.E. Haber, G.L. Kane and S. Dawson, *The Higgs Hunter's Guide* (Westview Press, Boulder, CO, 2000); G.C. Branco, P.M. Ferreira, L. Lavoura, M.N. Rebelo, M. Sher and J.P. Silva, Phys. Rept. **516**, 1 (2012).
- [8] P.M. Ferreira, R. Santos and A. Barroso, Phys. Lett. B 603 (2004) 219 [Erratum-ibid. B 629 (2005) 114].
- [9] A. Barroso, P. M. Ferreira, I. P. Ivanov and R. Santos, JHEP 1306 (2013) 045.
- [10] R. Coimbra, M. O. P. Sampaio and R. Santos, Eur. Phys. J. C 73 (2013) 2428.
- [11] R. V. Harlander, S. Liebler and H. Mantler, Computer Physics Communications 184 (2013) 1605.
- [12] A. Djouadi, J. Kalinowski and M. Spira, Comput. Phys. Commun. 108 (1998) 56.
- [13] R. Harlander, M. Mühlleitner, J. Rathsman, M. Spira and O. Stål, arXiv:1312.5571 [hep-ph].
- [14] M. Spira, arXiv:hep-ph/9510347.
- [15] D. Eriksson, J. Rathsman and O. Stål, Comput. Phys. Commun. 181 (2010) 189.
- [16] https://twiki.cern.ch/twiki/bin/view/LHCPhysics/CrossSections
- [17] P. Bechtle, O. Brein, S. Heinemeyer, O. Stål, T. Stefaniak, G. Weiglein and K. E. Williams, Eur. Phys. J. C 74 (2014) 2693.
- [18] P. Bechtle, S. Heinemeyer, O. Stål, T. Stefaniak and G. Weiglein, Eur. Phys. J. C 74 (2014) 2711.
- [19] A. Barroso, P. M. Ferreira, R. Santos, M. Sher and J. P. Silva, arXiv:1304.5225 [hep-ph].
- [20] S. Dawson, A. Gritsan, H. Logan, J. Qian, C. Tully, R. Van Kooten et al., arXiv:1310.8361 [hep-ex].
- [21] H. Ono and A. Miyamoto, Eur. Phys. J. C 73 (2013) 2343.
- [22] D.M. Asner, T. Barklow, C. Calancha, K. Fujii, N. Graf, H.E. Haber, A. Ishikawa, S. Kanemura *et al.*, arXiv:1310.0763 [hep-ph].
- [23] D. Lopez-Val and J. Sola, Phys. Rev. D 81 (2010) 033003; D. Lopez-Val, T. Plehn and M. Rauch, JHEP 1310 (2013) 134.
- [24] S. Kanemura, M. Kikuchi and K. Yagyu, Phys. Lett. B **731** (2014) 27.
- [25] A. Arhrib, C. -W. Chiang, D. K. Ghosh and R. Santos, Phys. Rev. D 85 (2012) 115003 [arXiv:1112.5527 [hep-ph]].
- [26] P. M. Ferreira, R. Guedes, M. O. P. Sampaio and R. Santos, arXiv:1409.6723 [hep-ph].