Swift J1357.2–0933: the faintest black hole?

M. Armas Padilla^{1,2*}, R. Wijnands¹, N. Degenaar³, T. Muñoz-Darias², J. Casares^{4,5} and R. P. Fender²

¹Anton Pannekoek Institute, University of Amsterdam, Postbus 94249, 1090 GE Amsterdam, The Netherlands

² University of Oxford, Department of Physics, Astrophysics, Keble Road, Oxford, OX1 3RH, United Kingdom

³Department of Astronomy, University of Michigan, 500 Church Street, Ann Arbor, MI 48109, USA

⁴Instituto de Astrofísica de Canarias (IAC), Vía Láctea s/n, La Laguna 38205, S/C de Tenerife, Spain

⁵Departamento de Astrofísica, Universidad de La Laguna, La Laguna, E-38205, S/C de Tenerife, Spain

DRAFT VERSION

ABSTRACT

Swift J1357.2–0933 is a confirmed very faint black hole X-ray transient and has a short estimated orbital period of 2.8 hr. We observed Swift J1357.2–0933 for ~ 50 ks with XMM-Newton in 2013 July during its quiescent state. The source is clearly detected at a 0.5–10 keV unabsorbed flux of $\sim 3 \times 10^{-15}$ erg cm⁻² s⁻¹. If the source is located at a distance of 1.5 kpc (as suggested in the literature), this would imply a luminosity of $\sim 8 \times 10^{29}$ erg s⁻¹, making it the faintest detected quiescent black hole LMXB. This would also imply that there is no indication of a reversal in the quiescence Xray luminosity versus orbital period diagram down to 2.8 hr, as has been predicted theoretically and recently supported by the detection of the 2.4 hr orbital period black hole MAXI J1659-152 at a 0.5–10 keV X-ray luminosity of $\sim 1.2 \times 10^{31}$ erg s⁻¹. However, there is considerable uncertainty in the distance of Swift J1357.2–0933 and it may be as distant as 6.3 kpc. In this case, its quiescent luminosity would be $L_{\rm X} \sim$ 1.3×10^{31} erg s⁻¹, i.e., similar to MAXI J1659-152 and hence it would support the existence of such a bifurcation period. We also detected the source in optical at $r' \sim 22.3$ mag with the Liverpool telescope, simultaneously to our X-ray observation. The Xray/optical luminosity ratio of Swift J1357.2–0933 agrees with the expected value for a black hole at this range of quiescent X-ray luminosities.

Key words: accretion, accretion discs - stars: individuals (Swift J1357.2–0933) - stars: black hole - X-rays: binaries

1 INTRODUCTION

Transient low-mass X-ray binaries (LMXBs) occasionally experience outburst events, caused by a sudden increase in the mass-accretion onto the compact object, a black hole (BH) or a neutron star (NS), with a resultant large increase in the X-ray luminosity. However, most of the time these sources remain in a dim, quiescent state where little or no accretion takes place. Quiescent BH binaries are systematically fainter than NS binaries, especially when comparing systems with similar orbital periods (Narayan et al. 1997; Kong et al. 2002). While most NS systems in quiescence have 0.5–10 keV luminosities $L_X > 10^{31}$ erg s⁻¹, BH X-ray transients can be as faint as $L_X \sim 10^{30-31}$ erg s⁻¹.

The low quiescent luminosities of BH LMXBs are explained invoking radiation from an advectiondominated accretion flow (ADAF; Narayan et al. 1997; Narayan & McClintock 2008), where most of the accretion energy is eventually advected through the event horizon rather than being radiated away. In NS systems, on the other hand, all the advected energy is expected to be radiated at the neutron star surface, resulting in a much higher radiative efficiency even if the inner accretion flow is an ADAF. An alternative scenario might be the jet-dominated states in quiescence, in which the majority of the accretion power is release in the form of radio jets rather than dissipated in the accretion flow through X-ray emission (Fender et al. 2003). The difference in quiescent X-ray luminosity between NSs and BHs is explained by the considerable reduced jet contribution in quiescent NSs with respect to the 'radio-loud' BHs (Fender et al. 2003; Gallo et al. 2006, 2007; Migliari et al. 2006; Körding et al. 2007)

Menou et al. (1999) predicted a positive correlation between the orbital period and the quiescent X-ray emission based in the ADAF model. This correlation is expected to break (and reverse) at very short periods, when mass transfer switches from being driven by the expansion of the donor star to shrinkage of the orbit due to gravitational wave emis-

^{*} e-mail: montserrat.a.p.w@gmail.com

sion. So far, this regime of very short orbital periods has been very poorly explored (e.g; Homan et al. 2013), since there are only a few BH transients with short orbital periods known.

Swift J1357.2–0933 is a BH LMXB in a estimated 2.8±0.3 hours orbit (Corral-Santana et al. 2013). It was discovered in outburst on 2011 January 28 with Swift's Burst Alert Telescope (BAT; Barthelmy et al. 2005; Krimm et al. 2011). The outburst lasted 7 months and reached a 2–10 keV X-ray peak luminosity of $L_{\rm X}^{\rm peak} \sim 10^{35}$ erg s⁻¹, for an assumed distance of 1.5 kpc (Armas Padilla et al. 2013). This makes Swift J1357.2–0933 a confirmed BH in a very faint X-ray binary; these are X-ray binaries that have $L_{\rm X}^{\rm peak} < 10^{36}$ erg s⁻¹ (Wijnands et al. 2006).

Based on photometry of Archival Sloan Digital Sky Survey (SDSS) data (obtained prior to the outburst), it was suggested that Swift J1357.2–0933 has an M4 companion star and is located at a distance of $D \sim 1.5$ kpc (Rau et al. 2011; Corral-Santana et al. 2013). However, Shahbaz et al. (2013) found that the quiescent optical light is not dominated by the companion star and instead set a distance in the range D=0.5-6.3 kpc.

We present the results of a *XMM-Newton* observation of Swift J1357.2–0933 during quiescence and simultaneous optical data obtained with the Liverpool observatory.

2 OBSERVATION, DATA ANALYSIS AND RESULTS

The XMM-Newton satellite (Jansen et al. 2001) pointed to Swift J1357.2–0933 for 50 ks on 2013 July 10 (Observation ID 0724320101). The European Photon Imaging Camera (EPIC) consist of two MOS cameras (Turner et al. 2001) and one PN camera (Strüder et al. 2001), which were operated in full-frame window imaging mode with the thin optical blocking filter applied. We used the Science Analysis Software (SAS, v.13.0) to carry out the data reduction and obtain the scientific products.

In order to check for possible episodes of background flaring we examined the high-energy count rates (>10 keV)and 10–12 keV for the MOS and PN cameras, respectively). The count rates were consistently very low throughout the observation, and therefore, not affected by any episode of background flaring. Hence, we used all data during our analysis. Swift J1357.2-0933 is clearly detected in the combined 0.3-12 keV image of the three cameras, which is shown in Fig. 1. We extracted events using a circular region with a radius of 15'' centred on the source position (RA = 13:57:16.8, Dec. = -09:32:39, J2000, 0.3'' error radius; Rau et al. 2011), and a circular region with a radius of 45" covering a source-free part of the CCDs to extract background events. The 0.3-12 keV average net source count rate is $(1.39 \pm 0.27) \times 10^{-3}$ counts s⁻¹ for the PN. Very limited number of photons were recorded with the MOS cameras $(< 5 \times 10^{-4} \text{ counts s}^{-1})$, which did not allow us to perform a spectral analysis. Therefore we only report on the spectral analysis of the PN data. The number of detected photons was insufficient to perform any variability study.

We generated the spectrum and the light curve of the PN data, as well as the response files, following the stan-




Figure 1. XMM-Newton X-ray image (0.3–12 keV) of the field around Swift J1357.2–0933To create this image we combined the data obtained with all three detectors (both MOS cameras and the PN camera). Swift J1357.2–0933 is clearly detected as indicated by the red circle.

Table 1. Results from fitting the spectral data.

Model	$\Gamma, kT[\text{keV}]$	$\chi^2(dof)$
POWERLAW	2.1 ± 0.4	1.37(6)
BBODYRAD	0.31 ± 0.07	1.58(6)
DISKBB	0.5 ± 0.2	1.39(6)

dard analysis threads¹. The spectral data were grouped to contain a minimum of 15 photons per bin and fit in the 0.3-10 keV energy range using XSpec (v.12.8; Arnaud 1996). In Armas Padilla et al. (2014) it was shown that the Swift J1357.2–0933 spectra is very little affected by absorption and it was not possible to constrain the interstellar absorption parameter (values as low as $\sim 10^{12} \text{cm}^{-2}$ are found). These $N_{\rm H}$ values are so low that they do not have a measurable influence on our spectral modelling and therefore absorption is not included in our fits. Indeed, we note that fixing the $N_{\rm H}$ to $1.2 \times 10^{20} {\rm cm}^{-2}$, as suggested by Krimm et al. (2011), has no influence in our best fit parameters. The spectrum (see Fig.2) can be modelled with a single component model; a black body, a multi-color disk black body and a power-law model provided equally good fits, with a p-value >0.1 in all cases (see Table 1 for spectral results). In this paper we report on the results obtained using the powerlaw model, since it is the standard model used to fit BH spectra in quiescence (e.g; McClintock & Remillard 2006; Corbel et al. 2006; Plotkin et al. 2013).

The obtained photon index is $\Gamma = 2.1 \pm 0.4$ with a reduced χ^2 of 1.37 for 6 degrees of freedom (p-value 0.22). The unabsorbed 0.5-10 keV flux is $(3.2^{+1.1}_{-0.7}) \times 10^{-15}$ erg s⁻¹ and $(1.6^{+1.1}_{-0.7}) \times 10^{-15}$ erg s⁻¹ in the 2–10 keV band. The errors on the spectral parameters reflect 1σ uncertainties and the flux errors have been calculated following the procedure presented by Wijnands et al. (2004).

¹ http://xmm.esac.esa.int/sas/current/documentation/threads/

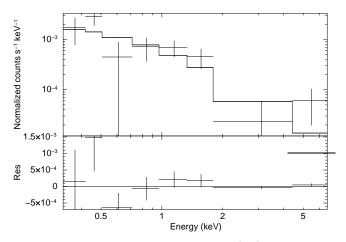


Figure 2. The 0.3–10 keV PN X-ray spectrum (top) and residuals (bottom). The solid line represents the best fit with a simple power-law model.

2.1 Optical observations

We observed Swift J1357.2-0933 with the IO:O camera attached to the 2m Liverpool Telescope in La Palma, Spain (Steele et al. 2004). Our observations were carried out ~ 30 months after the outburst on 2013 Jul 9 (4×300 s), Jul 10 $(4 \times 300s;$ these were simultaneous with our XMM-Newton observation) and Jul 12 (3 \times 300s), using the Sloan r' filter. The data were bias and flat-field corrected and fluxes were subsequently extracted using standard IRAF routines for aperture photometry. Following Shahbaz et al. (2013) we calibrated the field using the Sloan Digital Sky Survey (SDSS) star J135716.43-093140.1 located only $\sim 1'$ away from the object. By combining the exposures obtained each night we measure averaged magnitudes of $r' = 22.18 \pm 0.09$, 22.29 ± 0.08 and $22.24\pm0.10,$ on Jul 9, Jul 10 and Jul 12, respectively. Given the very low extinction in the line-of-sight this values were not corrected from reddening.

The source was detected prior to its 2011 outburst by the SDSS at $r' = 21.99 \pm 0.14$ (Rau et al. 2011). Shahbaz et al. (2013) reported $r' = 21.54 \pm 0.35$ on 2012 Apr, 24 months after the outburst. In this study the large error reflects the variability (rms) of the light-curve, since strong flaring behaviour on time scales of seconds to minutes was present. Our eleven 300s exposures also show significant scatter with magnitudes ranging from 23.00 ± 0.29 to 21.78 ± 0.1 with an average value of 22.16 ± 0.52 (22.29 ± 0.31 for Jul 10), where the latter error reflects the rms variability. Given the very similar night averaged magnitudes, this flaring behaviour seems to be washed out on time scales of \sim 20 min. We conclude that during our XMM-Newton observation the source is fully consistent with the pre-outburst magnitude and, on average, slightly fainter than during the Shahbaz et al. (2013) observations.

3 DISCUSSION

We present the XMM-Newton detection of the very faint BH LMXB Swift J1357.2–0933 in its quiescent state. The X-ray spectrum can be modelled by an power law with a photon index of 2.1 ± 0.4 , similar to what is reported for

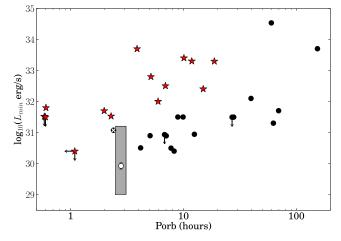


Figure 3. Quiescent 0.5-10 keV luminosities versus the orbital period ($P_{\rm orb}$) for NS (red stars) and BH (circles) Xray binaries. Arrows represent upper limits on luminosity or $P_{\rm orb}$. The luminosity of Swift J1357.2–0933 assuming a distance of 1.5 kpc is plotted with a white circle. The grey area reflects the uncertainty in the distance to the source and $P_{\rm orb}$. The luminosity of MAXI J1659-152 is plotted with a crossed black circle. Based on data presented in Gallo et al. (2008), Rea et al. (2011), Reynolds & Miller (2011), Homan et al. (2013), Yang et al. (2013) and Casares & Jonker (2013). (A color version of this figure is available in the online journal.)

other BH transients in quiescence (e.g; Kong et al. 2002; Corbel et al. 2004; Wijnands et al. 2012; Homan et al. 2013; Plotkin et al. 2013). The 0.5–10 keV unabsorbed flux is $(3.2^{+1.1}_{-0.7}) \times 10^{-15}$ erg cm⁻² s⁻¹, which is ~ 2 orders of magnitude lower than the *Swift*/XRT upper-limit reported by (Armas Padilla et al. 2013).

During the last Swift/XRT detection of Swift J1357.2– 0933 reported by (Armas Padilla et al. 2013), the source spectrum was also described by a power-law with a photon index of $2.1^{+1.8}_{-0.9}$. Despite the large errors on the photon indices, the source spectra are thus consistent with being the same in quiescence and at the end of the outburst when the source was about 100 times brighter. This behavior is very similar to that found by Plotkin et al. (2013) for a sample of BH transients. They reported that below a luminosity of 10^{33-34} erg s⁻¹, the sources did not evolve in spectral shape anymore with the photon index plateauing to an average 2.08. Swift J1357.2–0933 thus fits within this picture.

Assuming a distance of 1.5 kpc (Rau et al. 2011; Corral-Santana et al. 2013) the corresponding X-ray luminosity would be $8.5^{+5.5}_{-2.6} \times 10^{29}$ erg s⁻¹, which would make Swift J1357.2–0933 the faintest BH yet in quiescence (below the ~ 3 × 10³⁰ erg s⁻¹ luminosity of GS 2000+250, XTE J1650-500 and A0620-00; Gallo et al. 2008; Garcia et al. 2001, see Fig. 3). However, this distance estimate is very uncertain and Shahbaz et al. (2013) actually suggested that it could range between 0.5 and 6.3 kpc. If the source were at D = 0.5 kpc, it would even be fainter than what we have stated above. On the other hand, if we assume a distance of 3 kpc, the luminosity would be ~ 3×10^{30} erg s⁻¹, comparable to the faintest BH transients detected in quiescence. Finally, if we adopt the largest proposed distance of 6.3 kpc, the luminosity would be ~ 1.5×10^{31} erg s⁻¹. This value is similar to that of the 2.4 h orbital period system MAXI J1659-152 with $\sim 1.2 \times 10^{31} (d/6 \text{ kpc})^2 \text{ erg s}^{-1}$, where the distance (d) ranges between 4.5 and 8.5 kpc (see crossed black circle in Fig. 3; Kuulkers et al. 2013; Homan et al. 2013).

The uncertainty in the distance towards Swift J1357.2-0933 is indicated by the grey area in Fig. 3. The large uncertainty makes it difficult to draw any conclusion on the behaviour of X-ray luminosity with orbital period. Menou et al. (1999) predicted that the quiescent luminosity of BH transients would decrease when the orbital period decreases, but starts to increase again for orbital periods under 5–10 hours (the bifurcation period). Homan et al. (2013) found that the BH transient MAXI J1659-152 indeed had a rather high quiescent luminosity compared to systems with longer orbital periods, in line with Menou et al's predictions. However, if Swift J1357.2–0933 is not that far away (<3 kpc), it would be (at most) as bright as the faintest detected quiescent BH transients, with orbital periods up to 10 hrs. This would then suggest that the bifurcation period might not exist or is located at a lower value. Also the data point of MAXI J1659-152 would be anomalous, perhaps indicating enhanced emission due to enhanced accretion activity above the true quiescence level (Fig. 3; see also Homan et al. 2013).

On the other hand, if Swift J1357.2–0933 were at D =3-6.3 kpc, it would have a similar quiescent luminosity as MAXI J1659-152 and then it would lend support to the existence of a bifurcation period in the range of a few hours. We stress that we cannot make strong conclusions without a more accurate distance estimate for Swift J1357.2–0933. In addition, Menou et al. (1999) stated that the exact behavior of the quiescent luminosity with orbital period also depends on the mass of the companion star. Since this is not known for Swift J1357.2-0933 (Shahbaz et al. 2013), it adds to the uncertainties. Finally, we note that alternative scenarios (e.g. jet-dominated; see section 1) different from the ADAF might be also able to explain the observed quiescent luminosities, although it is unclear if in those scenarios the quiescent luminosity is correlated with the orbital period as well.

Our simultaneous optical observations detected Swift J1357.2–0933 at a magnitude of $r' \sim 22.3$. This is the faintest optical level observed in this source and it is consistent with its pre-outburst brightness. It corresponds to an optical luminosity density of $\sim 1 \times 10^{16-17}$ erg s⁻¹Hz⁻¹, in agreement with the expected value for a BH with an X-ray luminosity in the range $\sim 1 \times 10^{29-31}$ erg s⁻¹ (Russell et al. 2006). Nevertheless, the uncertainty in the distance does not allow us to distinguish between the optical light being dominated by jet emission (as proposed by Shahbaz et al. 2013) or by the accretion disc (Fig.4 in Russell et al. 2006).

With our detected X-ray luminosity, we can calculate what the expected radio luminosity would be if the source follows the standard universal X-ray - radio correlation found for BH transients (Corbel et al. 2003; Gallo et al. 2003). Using the relation reported by Gallo et al. (2012) for the upper-track correlation, we find that the source should have radio luminosities of 1, 2.5, or 6.3×10^{26} erg s⁻¹ for a distance of 1.5, 3 and 6.3 kpc, respectively. These luminosities correspond to radio flux densities of 4.3, 2.7 and 1.55 μ Jy at 8.46 GHz, respectively. These predicted radio fluxes

are very low, making the source difficult to detect in radio during its quiescent state.

ACKNOWLEDGMENTS

MAP acknowledges the hospitality of the Instituto de Astrofísica de Canarias, where part of this work was carried out. We acknowledge the XMM-Newton team for making this observation possible. RW and MAP are supported by an European Research Counsil starting grant awarded to RW. ND is supported by NASA through Hubble Postdoctoral Fellowship grant number HST-HF-51287.01-A from the Space Telescope Science Institute (STScI). TMD acknowledges funding via an EU Marie Curie Intra-European Fellowship under contract no. 2011-301355. JC acknowledges support by the Spanish MINECO under grant AYA2010-18080, and also from the Spanish Ministry of Economy and Competitiveness (MINECO) under the 2011 Severo Ochoa Program MINECO SEV-2011-0187. This project was funded in part by European Research Council Advanced Grant 267697 4π -sky: Extreme Astrophysics with Revolutionary Radio Telescopes

REFERENCES

- Armas Padilla M., Degenaar N., Russell D. M. M., Wijnands R., 2013, MNRAS, 428, 3083
- Armas Padilla M., Wijnands R., Altamirano D., Mendez M., Miller J. M., Degenaar N., 2014, Monthly Notices of the Royal Astronomical Society
- Arnaud K. A., 1996, in Jacoby G. H., Barnes J., eds, Astronomical Data Analysis Software and Systems V Vol. 101 of Astronomical Society of the Pacific Conference Series, XSPEC: The First Ten Years. p. 17
- Barthelmy S. D., Barbier L. M., Cummings J. R., Fenimore E. E., Gehrels N., Hullinger D., Krimm H. A., Markwardt C. B., Palmer D. M., Parsons A., Sato G., Suzuki M., Takahashi T., Tashiro M., Tueller J., 2005, Space Sci. Rev., 120, 143
- Casares J., Jonker P. G., 2013, p. 28
- Corbel S., Fender R. P., Tomsick J. A., Tzioumis A. K., Tingay S., 2004, The Astrophysical Journal, 617, 1272
- Corbel S., Nowak M. A., Fender R. P., Tzioumis A. K., Markoff S., 2003, Astronomy and Astrophysics, 400, 1007 Corbel S., Tomsick J. A., Kaaret P., 2006, ApJ, 636, 971
- Corral-Santana J. M., Casares J., Muñoz Darias T.,
- Rodríguez-Gil P., Shahbaz T., Torres M. A. P., Zurita C., Tyndall A. A., 2013, Science, 339, 1048
- Fender R. P., Gallo E., Jonker P. G., 2003, Monthly Notices of the Royal Astronomical Society, 343, L99
- Gallo E., Fender R. P., Miller-Jones J. C. A., Merloni A., Jonker P. G., Heinz S., Maccarone T. J., Van Der Klis M., 2006, Monthly Notices of the Royal Astronomical Society, 370, 1351
- Gallo E., Fender R. P., Pooley G. G., 2003, Monthly Notices of the Royal Astronomical Society, 344, 60
- Gallo E., Homan J., Jonker P. G., Tomsick J. A., 2008, The Astrophysical Journal, 683, L51
- Gallo E., Migliari S., Markoff S., Tomsick J. A., Bailyn

- C. D., Berta S., Fender R., MillerJones J. C. A., 2007, The Astrophysical Journal, 670, 600
- Gallo E., Miller B., Fender R., 2012, p. 10
- Garcia M. R., McClintock J. E., Narayan R., Callanan P., Barret D., Murray S. S., 2001, The Astrophysical Journal, 553, L47
- Homan J., Fridriksson J. K., Jonker P. G., Russell D. M., Gallo E., Kuulkers E., Rea N., Altamirano D., 2013, The Astrophysical Journal, 775, 9
- Jansen F., Lumb D., Altieri B., Clavel J., Ehle M., Erd C., Gabriel C., Guainazzi M., Gondoin P., Much R., Munoz R., Santos M., Schartel N., Texier D., Vacanti G., 2001, A&A, 365, L1
- Kong A. K. H., McClintock J. E., Garcia M. R., Murray S. S., Barret D., 2002, The Astrophysical Journal, 570, 277
- Körding E. G., Migliari S., Fender R., Belloni T., Knigge C., McHardy I., 2007, Monthly Notices of the Royal Astronomical Society, 380, 301
- Krimm H. A., Barthelmy S. D., Baumgartner W., Cummings J., Fenimore E., Gehrels N., Markwardt C. B., Palmer D., Sakamoto T., Skinner G., Stamatikos M., Tueller J., Ukwatta T., 2011, ATel, 3138, 1
- Krimm H. A., Kennea J. A., Holland S. T., 2011, ATel, 3142, 1
- Kuulkers E., Kouveliotou C., Belloni T., Cadolle Bel M., Chenevez J., Díaz Trigo M., Homan J., Ibarra A., Kennea J. A., Muñoz Darias T., Ness J.-U., Parmar A. N., Pollock A. M. T., van den Heuvel E. P. J., van der Horst A. J., 2013, Astronomy & Astrophysics, 552, A32
- McClintock J. E., Remillard R. A., 2006, In: Compact stellar X-ray sources. Edited by Walter Lewin & amp; Michiel van der Klis. Cambridge Astrophysics Series
- Menou K., Esin A. A. A., Narayan R., Garcia M. R. M. R., Lasota J. J.-P., McClintock J. E. J. E., 1999, The Astrophysical Journal, 520, 276
- Migliari S., Tomsick J. A., Maccarone T. J., Gallo E., Fender R. P., Nelemans G., Russell D. M., 2006, The Astrophysical Journal, 643, L41
- Narayan R., Garcia M. R., McClintock J. E., 1997, ApJL, 478, L79+
- Narayan R., McClintock J. E., 2008, New Astronomy Review, 51, 733
- Plotkin R. M., Gallo E., Jonker P. G., 2013, The Astrophysical Journal, 773, 59
- Rau A., Greiner J., Filgas R., 2011, ATel, 3140, 1
- Rea N., Jonker P. G., Nelemans G., Pons J. A., Kasliwal M. M., Kulkarni S. R., Wijnands R., 2011, The Astrophysical Journal, 729, L21
- Reynolds M. T. M. T., Miller J. M. J. M., 2011, ApJL, 734, L17
- Russell D. M., Fender R. P., Hynes R. I., Brocksopp C., Homan J., Jonker P. G., Buxton M. M., 2006, Monthly Notices of the Royal Astronomical Society, 371, 1334
- Shahbaz T., Russell D. M., Zurita C., Casares J., Corral-Santana J. M., Dhillon V. S., Marsh T. R., 2013, arXiv:1307.0659, p. 12
- Steele I. A., Smith R. J., Rees P. C., Baker I. P., Bates S. D., Bode M. F., Bowman M. K., Carter D., Etherton J., Ford M. J., Fraser S. N., Gomboc A., Lett R. D. J., Mansfield A. G., Marchant J. M., Medrano-Cerda G. A., Mottram C. J., Raback D., Scott A. B., Tomlinson M. D.,

Zamanov R., 2004, in Oschmann, Jr. J. M., ed., Astronomical Telescopes and Instrumentation <code>;title¿The Liverpool Telescope: performance and first results;/title¿. International Society for Optics and Photonics, pp 679–692</code>

- Strüder L., Briel U., Dennerl K., Hartmann R., Kendziorra E., Meidinger N., Pfeffermann E., Reppin C., al. E., 2001, A&A, 365, L18
- Turner M. J. L., Abbey A., Arnaud M., Balasini M., Barbera M., Belsole E., Bennie P. J., Bernard J. P., al. E., 2001, A&A, 365, L27
- Wijnands R., Homan J., Miller J. M., Lewin W. H. G., 2004, ApJL, 606, L61
- Wijnands R., in 't Zand J. J. M., Rupen M., Maccarone T., Homan J., Cornelisse R., Fender R., Grindlay J., van der Klis M., Kuulkers E., Markwardt C. B., Miller-Jones J. C. A., Wang Q. D., 2006, A&A, 449, 1117
- Wijnands R., Yang Y. J., Altamirano D., 2012, MNRAS, 422, L91
- Yang Y. J., Kong A. K. H., Russell D. M., Lewis F., Wijnands R., 2013, Monthly Notices of the Royal Astronomical Society, 427, 2876