## Jet-quenching parameter $\hat{q}$ in the nonperturbative region

Seung-il Nam\*

Department of Physics, Pukyong National University (PKNU), Busan 608-737, Republic of Korea (Dated: September 19, 2018)

We investigate the jet-quenching parameter  $\hat{q}$  for the quark-gluon plasma (QGP) for  $N_c=3$ , defined nonperturbatively with the Wilson loop in the light-cone (LC) coordinate, at finite temperature (T). Considering the effective static (heavy) quark-antiquark potential  $V_{\bar{Q}Q} = \sigma L + C - A/L$ , where L indicates the LC transverse separation between the quarks, we obtain  $\hat{q} \approx 8V_{\bar{Q}Q}/L^2$ . The T dependences for L and other relevant parameters are extracted from the T-dependent instanton (trivial-holonomy caloron) length parameters and the lattice QCD data. By choosing  $L \approx a \approx \bar{\rho}_T$ , in which a and  $\bar{\rho}_T$  denote the lattice spacing and the T-dependent average (anti)instanton size, respectively, we acquire numerically that  $\hat{q} = (5 \sim 25) \text{ GeV/fm}$  for  $T = (0 \sim 0.6) \text{ GeV}$ , and these values are well consistent with other estimations from AdS/CFT and experimental analyses. It turns out that  $\hat{q}$  is produced almost by the Coulomb and constant potentials of  $V_{\bar{Q}Q}$ . We also observe that the ratio  $T^3/\hat{q}$  turns into being saturated to  $\sim 4.45 \times 10^{-2}$  for  $T \gtrsim 0.4 \text{ GeV}$ , indicating the strongly-coupled QGP, and  $\hat{q}$  behaves proportionally to  $T^3$  for high T.

PACS numbers: 11.10.Wx, 11.30.Rd, 12.38.-t, 12.38.Mh.

Keywords: Jet-quenching parameter  $\hat{q}$ , nonperturbative region, Wilson loop, effective static quark-antiquark potential, liquid instanton model, finite temperature, caloron solution.

The heavy-ion collision experiments, which have been carried out in the Relativistic Heavy-Ion Collider (RHIC) at the Brookhaven National Laboratory (BNL) and the Large Hadron Collider (LHC) of the European Organization for Nuclear Research (CERN) for instance, are a unique place to explore the various nontrivial phenomena of Quantum ChromoDynamics (QCD). It has been reported that a highly hot and dense matter is produced during the very short time after the collision: The quarkgluon plasma (QGP). From the comparison between theory of the relativistic hydrodynamic calculation and experiments [1] for the Fourier coefficient of the elliptic flow, the QGP is now believed as an almost perfect fluid, being indicated by the small shear viscosity-to-entropy density ratio  $\eta/s \ge 1/(4\pi)$ , known as the Kovtun-Son-Starinets (KSS) bound [2]. In Ref. [3], a significant charge separation was observed in the presence of the strong magnetic field, and this was interpreted theoretically in terms of the Chiral Magnetic Effect (CME) [4]. In addition, it is worth mentioning that there appears a suppression of the hadrons in the high- $p_T$ , i.e. medium modification of the parton fragmentation, and this phenomenon can be understood by the so-called jet quenching, which amounts the radiative energy loss of the multiple scattering of the partons [5–8]. Hence, the strength of the jet quenching in the medium can be quantified by defining the Jet-Quenching Parameter (JQP)  $\hat{q}$ . This physical quantity is also employed as a physical parameter in the hydrodynamic simulations for the heavy-ion collisions. We take notice of that  $\hat{q}$  has been investigated theoretically and phenomenologically from various points of view so far. A perturbative definition for  $\hat{q}$  was suggested in Ref. [5] in terms of the light-cone correlation of the gluon field strength tensors. In that work, the ratio of  $T^3/\hat{q}$  was taken into consideration as a more broadly-valid measure

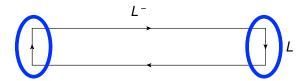


FIG. 1: Light-cone Wilson loop with the light-cone (LC) distance  $L^-$  and LC transverse  $\bar{Q}Q$  separation L [6]. The ellipse indicates the spatial distribution of the instanton with its size  $\bar{\rho} \approx 1/3$  fm.

than  $\eta/s$ , and gives a criteria that  $\eta/s (\approx, \gg) 1.25 T^3/\hat{q}$ for the (weakly, strongly) coupled medium. In Ref. [9], the three-dimensional fluid dynamics was performed for the most central Au+Au collision at the next-to-leading (NLO) twist, resulting in  $\hat{q} = (1 \sim 2) \,\text{GeV}^2/\text{fm}$  with the initial time  $\sim 1$  fm and  $T\approx 400$  MeV. A nonperturbative definition for  $\hat{q}$  was developed by employing the vacuum expectation value (VEV) of the closed contour Wilson loop in the light-cone frame in terms of the dipole approximation [6]. With the nonperturbative definition for  $\hat{q}$ , several works in the context of the gauge/string duality, also known as the AdS/CFT, computed  $\hat{q}$ : The hot  $\mathcal{N}=4$  supersymmetric QCD [6], medium with chemical potential [10], and bulk geometry with the hyperscaling violation [11]. All of these AdS/CFT approaches showed that  $\hat{q} = (3 \sim 20) \,\text{GeV}^2/\text{fm}$  for  $T = (250 \sim 500) \,\text{MeV}$ , showing the tendency that  $\hat{q}$  is proportional to  $T^3$ . In the present work, we investigate  $\hat{q}$  for the quark-gluon plasma (QGP) for  $N_c = 3$ , defined nonperturbatively with the Wilson loop in the light-cone (LC) coordinate, at finite temperature (T). To this end, we will utilize the effective static (heavy) quark-antiquark potential with help of the lattice QCD (LQCD) information and T-dependent instanton model.

Firstly, we start by introducing the present theoretical framework for computing  $\hat{q}$  in brief. The Wilson loop in a closed contour  $\mathcal{C}$  can be described with the number of color  $N_c$  as follows:

$$W(\mathcal{C}) = \frac{1}{N_c} \Big\langle \text{Tr} \left[ \mathcal{P} \exp \left[ i \oint_{\mathcal{C}} g_s A_{\mu}(x) dx^{\mu} \right] \right] \Big\rangle, \quad (1)$$

where  $\mathcal{P}$ ,  $g_s$  and  $A_{\mu}$  indicate the path-ordering operator, the gauge coupling and field for the  $SU(N_c)$  gauge group. In Ref. [6],  $\hat{q}$  was defined nonperturbatively in the static medium, in terms of the VEV of the LC Wilson loop in the *adjoint* (A) representation, which is closed by the LC contour, i.e.  $\mathcal{C} = LC$ , as shown in Fig. 1:

$$\langle W_A(LC) \rangle = \exp \left[ -\frac{1}{4\sqrt{2}} \hat{q} L^- L^2 \right] + \mathcal{O}\left(\frac{1}{N_c^2}\right).$$
 (2)

Here, L and  $L^-$  represent the transverse separation between the (heavy) quarks and the LC distance, respectively, satisfying the hierarchy  $L \ll L^-$ . Note that L also corresponds to the size of the color dipole. They are related to transverse (r) and longitudinal  $(\Delta z)$  distances in the following way [6]:

$$L = \sqrt{\Delta x^2 + \Delta y^2} \equiv r, \ L^- = \sqrt{2}\Delta z. \tag{3}$$

Being together with this setup, the closed area for the LC Wilson loop can be taken into account as one of the  $\frac{\pi}{4}$ -tilted Wilson loops in Euclidean space [12], resulting in

$$s_{\rm LC} = \frac{1}{\sqrt{2}} L L^{-}. \tag{4}$$

Secondly, the VEV of an effective LC wilson loop can be constructed from the LQCD and operator product expansion (OPE) information. It is well-known that the static (heavy) quark-antiquark potential can be approximated as the sum of Coulomb, linear, and constant potentials:

$$V_{Q\bar{Q}}(r) = -\frac{A}{r} + \sigma r + C. \tag{5}$$

The values for  $\sigma$ , A, and C were estimated using the quenched LQCD as follows [13]:

$$\sigma a^2 = 0.1629, \quad A = 0.2793, \quad Ca = 0.6203.$$
 (6)

Here, a and  $\sigma$  stand for the lattice spacing and string tension. In Ref. [14], it was also studied that the Wilson loop can be interpreted with the gluon condensate, which is an important order parameters for the nonperturbative QCD, in terms of the OPE:

$$\langle W(\mathcal{C}) \rangle = \frac{2}{zs_{\mathcal{C}}} J_1(zs_{\mathcal{C}}) = 1 - \frac{z^2 s_{\mathcal{C}}^2}{8} + \cdots, \qquad (7)$$

where  $z^2 \equiv \frac{2\pi^2}{3N_c} \mathcal{G}$ , in which  $\mathcal{G} \equiv \langle \frac{\alpha_s}{\pi} G^2 \rangle$  stands for the gluon condensate. In the vacuum, we have  $\mathcal{G}_0 \approx (0.33 \pm$ 

 $0.04)^4 \,\mathrm{GeV}^4$  [15]. Although the expression for the Wilson loop in Eq. (7) does not satisfy the positivity of VEV in the large  $z^2s_C^2$  region, we speculate that the effective Wilson loop follows the asymptotic behavior of Eq. (7) for  $s_C \to 0$ . Taking into account the above discussions, from a phenomenological point of view, we suggest an effective Wilson loop as follows in the fundamental (F) representation up to  $\mathcal{O}(s_C^2)$  in Euclidean space:

$$\langle W_F(\mathcal{C}) \rangle = \exp\left[-C\tau - \left(\sigma - \frac{A}{r^2}\right)s_{\mathcal{C}} - \frac{z^2 s_{\mathcal{C}}^2}{8}\right], \quad (8)$$

where  $\tau r = s_{\mathcal{C}}$ . Eq. (8) satisfies that  $\langle W_F(\mathcal{C}) \rangle$  becomes unity  $\tau \to 0$ , and  $-\lim_{\tau \to \infty} \frac{1}{\tau} \ln[\langle W_F(\mathcal{C}) \rangle] = V_{\bar{Q}Q}$  for the small  $s_{\mathcal{C}}$ . Using Eqs. (3) and (4), and considering that  $\ln \langle W_A(\mathcal{C}) \rangle = 2 \ln \langle W_F(\mathcal{C}) \rangle$  [6], we can rewrite Eq. (8) in the LC coordinate as follows:

$$\langle W_A(LC) \rangle = \exp \left[ -\sqrt{2}CL^- - \sqrt{2}\left(\sigma - \frac{A}{L^2}\right)L^-L - \frac{z^2}{8}(L^-L)^2 \right].$$
 (9)

Then, by equating Eqs. (2) and (9) up to leading large- $N_c$  contributions and  $\mathcal{O}(s_{\mathrm{LC}}^2)$ , one is led to

$$\hat{q} = \sum_{n=0}^{3} \hat{q}_n \left(\frac{1}{L^n}\right) = \frac{1}{\sqrt{2}} z^2 L^- + \frac{8\sigma}{L} + \frac{8C}{L^2} - \frac{8A}{L^3}. \quad (10)$$

As will be shown later, since the contribution from the first term  $\hat{q}_0 \propto L^-$  is relatively negligible, by comparing Eq. (5) with Eq. (10), we obtain a simple and useful relation between  $\hat{q}$  and  $V_{\bar{Q}Q}$ :

$$\hat{q} \approx \frac{8V_{\bar{Q}Q}}{L^2}.\tag{11}$$

Since we are interested in computing  $\hat{q}$  at finite T, it is necessary to modify all the relevant variables, z,  $L^-$ ,  $L, \sigma$ , and so on in Eq. (10) as functions of T. For this purpose, we want to employ the LQCD data and the modified liquid-instanton model (mLIM). In this model, which is properly defined in Euclidean space, all the relevant instanton parameters, such as the average inter-(anti)instanton distance  $\bar{R}$  and average (anti)instanton size  $(\bar{\rho})$ , are given as functions of T, using the trivial caloron solution, i.e. Harrington-Shepard caloron, as the compactified instanton solution through the Euclidean temporal direction [16–18]. An instanton distribution function for arbitrary  $N_c$  can be written with a Gaussian suppression factor as a function of T and an arbitrary instanton size  $\rho$  for the pure-glue QCD, i.e. Yang-Mills equation in Euclidean space [17]:

$$d(\rho, T) = C \rho^{b-5} \exp \left[ -\mathcal{F}(T)\rho^2 \right],$$

$$\mathcal{F}(T) = \frac{1}{2} A_{N_c} T^2 + \left[ \frac{1}{4} A_{N_c}^2 T^4 + \frac{\nu \bar{\beta} \gamma}{\bar{R}^4} \right]^{\frac{1}{2}}. \quad (12)$$

Note that the CP-invariant vacuum was taken into account in Eq. (12), and we assumed the same analytical form of the distribution function for the (anti)instanton. The instanton packing fraction  $1/\bar{R}^4$  and  $\bar{\rho}$  are functions of T implicitly here. The notations read for  $N_c=3$  as follows:

$$A_{N_c} = \frac{3}{2}\pi^2, \ \gamma = \frac{81}{32}\pi^2, \ b = 11, \ \nu = \frac{7}{2}.$$
 (13)

Using the instanton distribution function in Eq. (12), we can compute the average value of the instanton size  $\bar{\rho}^2$  straightforwardly as a function of T as follows [19]:

$$\bar{\rho}_T^2 \equiv \bar{\rho}^2(T) = \frac{\left[A_{N_c}^2 T^4 + 4\nu\bar{\beta}\gamma n\right]^{\frac{1}{2}} - A_{N_c} T^2}{2\bar{\beta}\gamma n}.$$
 (14)

It is clear that Eq. (14) satisfies the following asymptotic behavior [19]:

$$\lim_{T \to \infty} \bar{\rho}_T^2 = \frac{\nu}{A_{N_c} T^2},\tag{15}$$

which shows a correct scale-temperature behavior at high T, i.e.,  $1/\bar{\rho} \propto T$ , since  $1/\bar{\rho}$  is characterized as the renormalization scale of mLIM:  $\Lambda_{\rm mLIM} \approx 600$  MeV in the vacuum [17]. We can also compute the instanton packing fraction  $1/\bar{R}^4$  or the instanton number density n by solving the following equation:

$$n^{\frac{1}{\nu}}\mathcal{F}(T) = \left[\mathcal{C}\,\Gamma(\nu)\right]^{\frac{1}{\nu}},\tag{16}$$

where  $\Gamma(\nu)$  stands for the Gamma function with the argument  $\nu$ . Note that  $1/\bar{R}^4 = n$  is a function of T implicitly:  $\bar{R}_T \equiv \bar{R}(T)$  and  $n_T \equiv n(T)$ . By equating Eqs. (12) and (16), we have  $\bar{\beta} = \nu/(\gamma \bar{\rho}^4 n)$ . For simplicity, we determine the value of  $\bar{\beta}$  at T=0:  $\bar{\beta}=\nu/(\gamma\bar{\rho}_0^4n_0)$ . Similarly, the coefficient  $\mathcal{C}$  becomes  $n_0(\nu\bar{\beta}\gamma n_0)^{\nu/2}/\Gamma(\nu)$ . It is worth mentioning that n corresponds to the gluon condensate in a convenient form:  $\frac{1}{\bar{R}^4} = n = \frac{1}{8}\mathcal{G}$ . Considering all the ingredients above, we can obtain the T dependences of the relevant parameters, i.e.  $\bar{\rho}_T$ ,  $n_T$ , and  $\bar{R}_T$ , numerically, as shown in the left panel of Fig. 2. At T=0, we have  $\bar{\rho}_0 = 0.345 \text{ fm}, n_0 = 1.625 \times 10^{-3} \text{ GeV}^4, \text{ and } \bar{R}_0 \approx 1.020$ fm, giving the gluon condensate  $\mathcal{G}_0 = 0.013 \, \mathrm{GeV}^4$ , which is well consistent with the phenomenological value [15]. Note that here is a *hierarchy* in the length parameters  $\bar{\rho}_T \ll \bar{R}_T$ , and their discrepancy becomes more obvious as T increases as shown in the figure. The curve for  $\bar{\rho}_T$ indicates that the average (anti)instanton size smoothly decreases with respect to T, and inversely for  $\bar{R}_T$ . This tendency shows that the instanton ensemble becomes diluted and the nonperturbative effects from the quarkinstanton interactions are diminished. Taking into account that the instanton size corresponds to the renormalization scale of the present model, i.e. UV cutoff mass,  $\bar{\rho} \approx 1/\Lambda_{\rm mLIM}$ , the T-dependent cutoff mass is a clearly distinctive feature in comparison to other lowenergy effective models, such as the NJL model. We also

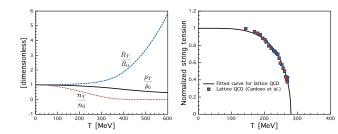


FIG. 2: (Color online) Left:  $\bar{\rho}_T/\bar{\rho}_0$  (solid),  $\mathcal{G}_T/\mathcal{G}_0$  (dot), and  $\bar{R}_T/\bar{R}_0$  as functions of T. Right: Normalized string tension from the LQCD simulation [20] (square), its parameterization (solid).

show  $n_T/n_0 = \mathcal{G}_T/\mathcal{G}_0$  there. As observed, the gluon condensate,  $\mathcal{G}_T = 8n_T$  decreases with respect to T, indicating the partial chiral restoration, being similar to that of  $\bar{\rho}_T$ . We also note that the gluon condensate small but remains finite beyond  $T \approx 300$  MeV. Considering that the nonperturbative effects are generated by the instanton contributions and their hierarchies in the length parameters, the LC lengths, L and  $L^-$ , are assumed to be in the relations that  $\bar{\rho}_T \approx L$  and  $\bar{R}_T \approx L^-/\sqrt{2}$ , using Eq. (3), as shown in Fig. 1. As for the T dependence of the string tension  $\sigma_T$ , we used it from the LQCD data [20] as shown by the square in the right panel of Fig 2, and parameterize it with  $(\sigma/\sigma_0)^2 = 1 - [(T - T_0)/T_C]^4$  for  $(T_0, T_c) = (10, 280) \,\mathrm{MeV}$ , given by the solid line. Since  $\bar{\rho}_T$  relates to the cutoff scale  $\sim \Lambda_{\rm mLIM}$ , it is natural to choose the lattice spacing as  $a \approx \bar{\rho}_T$ . Due to this choice, the value for  $\sigma_0$  is chosen to be 0.27 GeV/fm with Eq. (6) and  $a \approx \bar{\rho}_0 = 0.345$  fm. Note that this value is smaller than the phenomenological one  $\sigma_0 = 0.89 \,\mathrm{GeV/fm}$  for a = 0.19 fm [13]. It is also interesting to see the asymptotic behavior of  $\hat{q}$  as  $T \to \infty$ . Using Eqs. (10) and (15), and ignoring  $\hat{q}_0$ , then we have a simple expression as fol-

$$\hat{q}_{\infty} \approx 8V_{\bar{Q}Q}\pi^3 \left(\frac{11N_c - 6}{33N_c - 36}\right)^{\frac{3}{2}} T^3,$$
 (17)

which gives  $\hat{q}_{\infty} \approx 177.743 \times T^3$  [GeV/fm] for  $N_c = 3$  with Eq. (6).

Now, we are in a position to present the numerical results for  $\hat{q}$  with relevant discussions. In the left panel of Fig. 3, we present the numerical results separately for each  $\hat{q}_n$  in Eq. (10), in addition to the total result. We note that  $\hat{q}_0$  with the gluon condensate (dot) is almost negligible in comparison to others. Similarly,  $\hat{q}_1$  corresponding to the string tension (long-dash) gives only small contribution and is terminated at  $T \approx 280$  MeV by construction from the LQCD data, as depicted in the left panel of Fig. 2. In contrast,  $\hat{q}_2$  (short-dash) and  $\hat{q}_3$  (dot-dash), which are proportional to the Coulomb and constant potentials in Eq. (5), respectively, present dominant contributions in the opposite way, and their delicate com-

petition makes difference, being led to the total  $\hat{q}$  (thicksolid). We notice an increasing curve for  $\hat{q}$  with respect to T and come by numerically that  $\hat{q} = (5 \sim 25) \,\text{GeV/fm}$  for  $T=(0\sim0.6)$  GeV. The parameterization of  $\hat{q}$  for  $T\to$  $\infty$  in Eq. (17) is also drawn in the thin-solid line. We also demonstrate other theoretical results: The narrow diamond, inverted-triangle, square, diamond, circle, and triangle symbols designate the theoretical results from the NLO three-dimensional fluid dynamics [9], stochastic QCD [21], SU(2<sub>c</sub>) LQCD simulation [22], AdS/CFT with the case-II hyperscaling violation [11], AdS/CFT for  $\mathcal{N} = 4$  supersymmetric QCD [23], and AdS/CFT with chemical potential [10]. The shaded area stands for the time-averaged  $\hat{q}$ , extracted from the RHIC experiment [24, 25]. By comparing ours with other results, it turns out that our numerical results are well consistent with those from the AdS/CFT results, whereas the LQCD and other theoretical results are relatively smaller than ours. This observation tells us that our numerical result for  $\hat{q}$  becomes proportional to  $T^3$  as T increases, as explicitly shown in Eq. (17), being similar to that all the AdS/CFT estimations do as  $\hat{q}_{\text{SYM}} = \frac{\pi^2 \sqrt{\lambda}}{a} T^3$  [23]. For  $T = (300 \sim 500)$  MeV, our result agrees with the time-averaged  $\hat{q}$  of RHIC [24, 25]. In Ref. [5], it was discussed that the relation between the ratio  $T^3/\hat{q}$  defines the strong- or weak-coupling region with the shear viscosity-to-entropy density ratio  $\eta/s$  as follows:

$$\frac{\eta}{s} (\approx, \gg) 1.25 \frac{T^3}{\hat{q}}$$
: (weak, strong) coupling. (18)

Note that there appeared the Kovtun-Son-Starinets (KSS) bound, signaling the QGP as an almost perfect fluid [2]:  $\frac{\eta}{s} \geq \frac{1}{4\pi}$ . We evaluate  $T^3/\hat{q}$  and show the results in the right panel of Fig. 3. We also depict the KSS bound/1.25 in the figure (thin-solid). It turns out that the curve (thick-solid) increases up to  $T \approx 400$  MeV, then gets saturated to  $\sim 4.45 \times 10^{-2}$  beyond it. Again, this tendency indicates that  $\hat{q} \propto T^3$  at the high-T region. In comparison to the KSS bound, our values are about  $(30 \sim 50)\%$  smaller, so that the T region, which we are interested in with the instanton framework, denotes possibly the strongly-coupled QGP as expected.

We make a brief summary: The jet-quenching parameter  $\hat{q}$  has been scrutinized for  $N_c=3$  in the nonperturbative region, employing the effective static (heavy) quark-antiquark potential with the help of the LQCD data and T-dependent instanton length parameters, providing a neat expression  $\hat{q}\approx 8V_{\bar{Q}Q}/L^3$  and showing the tendency  $\hat{q}\propto T^3$  for high T. We arrived at an approximated expression for it, i.e.  $\hat{q}\approx 177.743\,T^3\,[{\rm GeV/fm}]$  as T goes infinity. The numerical results are well consistent with other theoretical and experimental analyses, especially from those from AdS/CFT. It also turned out that the Coulomb and constant potentials of  $V_{\bar{Q}Q}$  play a most important role to produce  $\hat{q}$ . Now, we are planing to derive the relation between  $\eta/s$  and  $T^3/\hat{q}$  in a consistent

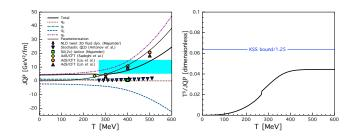


FIG. 3: (Color online) Right: Jet-quenching parameter (JQP)  $\hat{q}$  in Eq. (10) as a function of T. Left:  $T^3/\hat{q}$  as a function of T. See the text for details.

way to see whether the system is indeed characterized by the strongly-coupled QGP. Related works are under progress and will appear elsewhere.

- \* E-mail: sinam@pknu.ac.kr
- H. Song et al, Phys. Rev. Lett. 106, 192301 (2011)
   [Erratum-ibid. 109, 139904 (2012)].
- [2] P. Kovtun, D. T. Son and A. O. Starinets, Phys. Rev. Lett. 94, 111601 (2005).
- [3] B. I. Abelev *et al.* [STAR Collaboration], Phys. Rev. Lett. 103, 251601 (2009).
- [4] K. Fukushima, D. E. Kharzeev and H. J. Warringa, Phys. Rev. D 78, 074033 (2008).
- [5] A. Majumder, B. Muller and X. N. Wang, Phys. Rev. Lett. 99, 192301 (2007).
- [6] H. Liu, K. Rajagopal and U. A. Wiedemann, JHEP 0703, 066 (2007).
- [7] M. Benzke, N. Brambilla, M. A. Escobedo and A. Vairo, JHEP 1302, 129 (2013).
- [8] A. Buchel, Phys. Rev. D 74, 046006 (2006).
- [9] A. Majumder, C. Nonaka and S. A. Bass, Phys. Rev. C 76, 041902 (2007).
- [10] F. L. Lin and T. Matsuo, Phys. Lett. B 641, 45 (2006).
- [11] J. Sadeghi and S. Heshmatian, arXiv:1308.5991 [hep-th].
- [12] H. J. Pirner and N. Nurpeissov, Phys. Lett. B 595, 379 (2004).
- [13] T. T. Takahashi, H. Matsufuru, Y. Nemoto and H. Suganuma, Phys. Rev. Lett. 86, 18 (2001).
- [14] M. A. Shifman, Nucl. Phys. B 173, 13 (1980).
- [15] R. J. Furnstahl, D. K. Griegel and T. D. Cohen, Phys. Rev. C 46, 1507 (1992).
- [16] B. J. Harrington and H. K. Shepard, Nucl. Phys. B 124, 409 (1977).
- [17] D. Diakonov and A. D. Mirlin, Phys. Lett. B 203, 299 (1988).
- [18] S. i. Nam, J. Phys. G 37, 075002 (2010).
- [19] T. Schafer and E. V. Shuryak, Rev. Mod. Phys. 70, 323 (1998).
- [20] N. Cardoso and P. Bicudo, Phys. Rev. D 85, 077501 (2012).
- [21] D. Antonov and H. J. Pirner, Eur. Phys. J. C 55, 439 (2008).
- [22] A. Majumder, Phys. Rev. C 87, 034905 (2013).
- [23] H. Liu, K. Rajagopal and U. A. Wiedemann, Phys. Rev. Lett. 97, 182301 (2006).

[24] K. J. Eskola, H. Honkanen, C. A. Salgado and U. A. Wiedemann, Nucl. Phys. A 747, 511 (2005).
[25] A. Dainese, C. Loizides and G. Paic, Eur. Phys. J. C 38, 461 (2005).