Nonlocal Gravity and Structure in the Universe

Scott Dodelson^{1, 2, 3} and Sohyun Park⁴

¹Fermilab Center for Particle Astrophysics, Fermi National Accelerator Laboratory, Batavia, IL 60510-0500 ²Kavli Institute for Cosmological Physics, Enrico Fermi Institute, University of Chicago, Chicago, IL 60637 ³Department of Astronomy & Astrophysics, University of Chicago, Chicago, IL 60637 ⁴Institute for Gravitation and the Cosmos, The Pennsylvania State University, University Park, PA 16802, USA

The observed acceleration of the Universe can be explained by modifying general relativity. One such attempt is the nonlocal model of Deser and Woodard. Here we fix the background cosmology using results from the Planck satellite and examine the predictions of nonlocal gravity for the evolution of structure in the universe, confronting the model with three tests: gravitational lensing, redshift space distortions, and the estimator of gravity E_G . Current data favor general relativity (GR) over nonlocal gravity: fixing primordial cosmology with the best fit parameters from Planck leads to weak lensing results favoring GR by 5.9 sigma; redshift space distortions measurements of the growth rate preferring GR by 7.8 sigma; and the single measurement of E_G favoring GR, but by less than 1-sigma. The significance holds up even after the parameters are allowed to vary within Planck limits. The larger lesson is that a successful modified gravity model will likely have to suppress the growth of structure compared to general relativity.

INTRODUCTION

The physics driving the observed acceleration of the Universe remains a mystery. Two big competing ideas for the cause are a new substance that contributes to the energy density relatively recently (dark energy) vs. a new formulation of gravity that enables acceleration even in the presence of ordinary matter [1–4]. Models in both camps can reproduce the observed redshift-distance relation, so an emerging method to distinguish these models, to answer the (age-old) question "Is the anomaly due to new stuff or to modified gravity?", is to study the evolution of structure over time for a fixed expansion history [5, 6]. An important realization (see, e.g., [7–9]) is that dark energy models based on general relativity tend to predict evolution different than modified gravity models.

Here we apply this technique to a modified gravity model proposed by Deser and Woodard [10, 11], designed to fit the expansion history [12, 13], and recently analyzed for its effect on the growth of perturbations [14]. In the last of these papers, we concluded that two measures of perturbations – the effective Newton's constant and the gravitational slip – differ from that in general relativity at the ten percent level. Here we study the observational implications of these deviations and confront them with current data.

We fix the redshift-distance relation and the amplitude of fluctuations, σ_8 , using temperature data from the Planck satellite and polarization data from WMAP [15, 16] as applied to the 5-parameter flat Λ CDM model. A given parameter set fixes the redshift-distance relation and also the initial amplitude of fluctuations but not the growth of these fluctuations. In particular, we set

$$\sigma_8(z_{\text{init}}) = \sigma_8(z=0) \frac{D^{\text{GR}}(z_{\text{init}})}{D^{\text{GR}}(0)}, \tag{1}$$

where D is the growth function and the GR superscript indicates growth in general relativity. We set $z_{\rm init}=9$, long before any substantial difference between GR and nonlocal gravity arise. Once these parameters are fixed, both GR and nonlocal gravity are zero-parameter theories that make unambiguous predictions for the three tests we consider. The comparisons are for the Planck best-fit values of the parameters: $\Omega_m=0.318, \sigma_8=0.83, h=0.67$. In the conclusion we consider the full range of allowed Planck parameters to gauge the statistical significance.

The backdrop to this test is the realization that the amplitude of the observed fluctuations in the Universe today is a bit lower than expected in the simplest Λ CDM model [17, 18] given the measurement of this amplitude in the early Universe by Planck [16]. Modified gravity models then will fit the data better if they suppress growth compared to that found in a general relativity model. Nonlocal gravity does the opposite – it enhances growth – so is statistically disfavored.

DEVIATIONS FROM GENERAL RELATIVITY

The perturbed Friedman-Robertson-Walker metric is written as

$$ds^2 = -\left(1 + 2\Psi(t,\vec{x})\right)dt^2 + a^2(t)dx^2\left(1 + 2\Phi(t,\vec{x})\right). \eqno(2)$$

Non-relativistic particles respond to the time component of the metric, to the potential Ψ . In cosmology this manifests itself as a force term in the Jeans equation proportional to Ψ . Relativistic particles respond to both potentials, so gravitational lensing for example is governed by $\Psi - \Phi$. In general relativity, at late times, typically $\Phi = -\Psi$.

There are several ways to parameterize deviations from general relativity. In Ref. [14], we chose the convention

of presenting

$$\eta \equiv \frac{\Phi + \Psi}{\Phi}
\frac{G_{\text{eff}}}{G} \equiv \frac{k^2 \Phi}{4\pi G \bar{\rho} a^2 \delta}$$
(3)

where G is Newton's constant; $\bar{\rho}$ the mean matter density; and δ the fractional over-density in matter. Both of these functions were shown to be scale-independent in nonlocal gravity (on scales smaller than the horizon). We plotted these functions using a perturbative solution, where the new source terms were evaluated using their GR values. For this work we also solved the full integro-differential equation, obtaining a more exact solution for η and $G_{\rm eff}$. The solutions are similar apart from an incorrect sign in Fig. 5 of Ref. [14]: η is actually negative not positive. The upshot is that, for a fixed over-density δ , the potential $|\Psi|$ is larger than in GR. That is, the forcing term for the growth of structure is larger in the nonlocal model. This leads directly to the conclusion that growth is enhanced in this model.

One way to quantify this is to follow the parameterization of Ref. [19] and more recently [9]. They defined¹

$$\Psi \equiv [1 + \mu(k, a)] \Psi_{GR}
\Psi - \Phi = [1 + \Sigma(k, a)] [\Psi_{GR} - \Phi_{GR}].$$
(4)

So changes in growth of structure are determined by μ and in lensing by Σ . The relation to the first set of parameters is $1 + \mu = (1 - \eta) \times G_{\text{eff}}/G$. The first factor is significantly larger than unity, overwhelming the fact that G_{eff} is slightly less than G, so μ is positive, and a similar conclusion hold for Σ . Fig. 1 shows μ and Σ as a function of redshift. Since both are positive, structure will grow faster than in general relativity and lensing will be more pronounced.

GROWTH OF PERTURBATIONS

The equations governing the growth of perturbations are altered in the presence of modified gravity models by the factor of $1 + \mu$ [9, 20, 21]

$$\frac{d^2\delta}{da^2} + \left[\frac{d\ln(H)}{da} + \frac{3}{a}\right] \frac{d\delta}{da} - \frac{3}{2} \left[1 + \mu\right] \frac{\Omega_m}{E^2(a)a^5} \delta = 0 \tag{5}$$

where $E \equiv H/H_0$.

The growth function, D(a), is the solution to Eq. (5) with initial conditions: D(a) = a as is appropriate at early times $(z \sim 10)$ when matter dominates and overdensities simply increase with the scale factor. Fig. 2

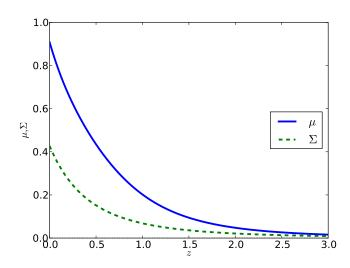


FIG. 1: Two functions that quantify deviations from general relativity as defined in Eq. (4). The growth of structure is sensitive to μ while gravitational lensing, which is determined by photon geodesics, is sensitive to Σ .

shows the growth function in the nonlocal model and in Λ CDM. Starting with the same initial conditions, as measured for example by Planck, a universe governed by nonlocal gravity would become more inhomogeneous than one governed by GR. We will now see that this is not a good thing.

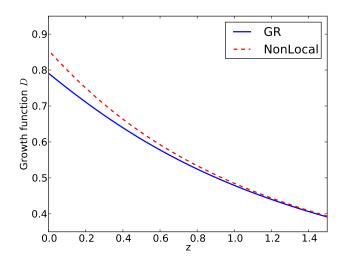


FIG. 2: The growth function D(z) in both nonlocal gravity and general relativity with a cosmological constant.

¹ Note that their definition of Φ differs from ours by a minus sign.

WEAK LENSING

Lensing spectra are sensitive to both the redshift-distance relation and to the gravitational potentials. Here we fix the redshift-distance relation and the initial amplitude of fluctuations and examine the predictions for the spectrum in the presence of the modifications to gravity. With these parameters fixed, the two models – GR and nonlocal gravity – have no freedom left so make unambiguous predictions. The power spectrum of the convergence of galaxies in two redshift bins is [9, 20]

$$C_l^{ij} = \left(\frac{3\Omega_m H_0^2}{2}\right)^2 \int_0^\infty d\chi \frac{g_i(\chi)g_j(\chi)}{a^2(\chi)} P(l/\chi;\chi) \times \left[1 + \Sigma(\chi)\right]^2, \tag{6}$$

where the weighting function in each redshift bin is defined as

$$g_i(\chi) \equiv \int_{\chi}^{\infty} d\chi' \frac{dn_i}{d\chi'} \left(1 - \frac{\chi}{\chi'} \right) \tag{7}$$

and $dn_i/d\chi$ is the redshift distribution of source galaxies in bin i. The "relativistic" correction factor Σ explicitly affects the spectrum, but μ also enters implicitly because of its effect on the growth and therefore on the 3D power spectrum P. CFHTLenS reported measurements of the angular correlation function, ξ_+ , which can be expressed as an integral of the spectrum C_l weighted by the Bessel function $J_0(l\theta)$.

Here we use the two-bin data set also used for example in Ref. [9], as the high redshift bins are least contaminated by intrinsic alignments [22]. Fig. 3 shows the auto-spectra in these two bins and the cross-spectrum along with the predictions for the nonlocal model and for standard Λ CDM.

The points in Fig. 3 are highly correlated, especially the different spectra in the same angular bin, with correlation coefficients exceeding 0.5 at the largest angles. This reduces the statistical significance of the difference between the nonlocal model and GR. Although the chiby-eye in Fig. 3 overwhelmingly prefers GR, including the full covariance matrix leads to a $\Delta\chi^2=34.3$ or a 5.9- σ preference for general relativity over the nonlocal model.

REDSHIFT SPACE DISTORTIONS

Redshift space distortions are sensitive to the rate at which the over-densities grow. Fig. 4 shows the logarithmic derivative of the growth function as a function of redshift in the nonlocal model and in Λ CDM. The measurements probe the product of the growth rate $\beta \equiv d \ln D/d \ln a$ and $\sigma_8(z)$, a measure of the clustering amplitude.

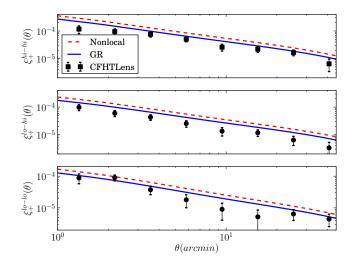


FIG. 3: ξ_+ in three different redshift bins as measured in CFHTLenS [23] (black points with error bars). Top and bottom panels show the correlation function in the high and low redshift bins respectively, while the middle panel shows the cross spectrum. Both model have the redshift-distance relation corresponding to Planck parameters.

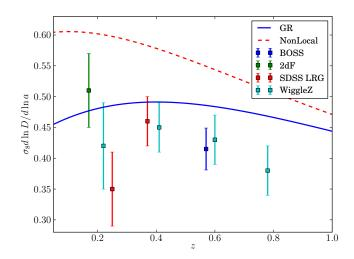


FIG. 4: The logarithmic derivative of the growth function as a function of redshift; this is directly measured in spectroscopic surveys capable of probing redshift space distortions. Data points come from the WiggleZ survey [24], 2dF [25], BOSS [26] and SDSS LRG's [27].

A number of surveys have made measurements of $\beta\sigma_8$. Fig 4 shows the compilation from Ref. [28] that includes various incarnations of the Sloan Survey [26, 27], the 2dF galaxy survey [25], and Wiggle-Z [24]. These measurements are plotted against the predictions of GR and

nonlocal gravity and show a 7.8-sigma preference for GR (with the parameters fixed at their best-fit values from Planck).

ESTIMATOR OF GRAVITY, E_G

Gravitational lensing is sensitive to the combination $\Psi - \Phi$, while spectroscopic surveys are sensitive to the velocity field, which via the continuity equation is related to the time derivative of the over-density. Combining the two, therefore, enables [29] a test of modified gravity models. In particular, an estimator of the large scale properties of gravity is

$$E_G \equiv \frac{k^2 a(\Phi - \Psi)}{3H_0^2 \beta \delta} \tag{8}$$

where $\beta \equiv d \ln D/d \ln a$ relates the velocity field to the density field. Using Eq. (4) and the fact that $\Psi_{GR} - \Phi_{GR} = -8\pi G a^2 \bar{\rho} \delta/k^2$, we see that [9]

$$E_G = \frac{\Omega_m \left[1 + \Sigma \right]}{\beta}.$$
 (9)

The growth rate β is larger in nonlocal gravity, but Σ is positive so there is an interesting interplay between the two effects. On balance, the Σ enhancement wins, leading to larger values of E_G in the nonlocal model. Fig. 5 shows this behavior as a function of redshift along with the measurement of Ref. [30]. The current measurement slightly favors GR, but upcoming measurements will do significantly better at differentiating these two models.

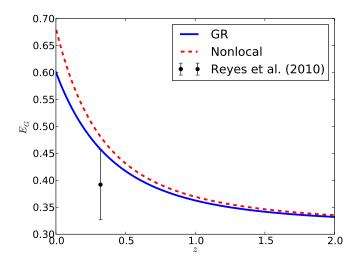


FIG. 5: Estimator of gravity, E_G , as a function of redshift in standard and modified gravity models. The data point is from Ref. [30].

CONCLUSIONS

Weak lensing data from CFHTLenS and measurements of the growth rate from a variety of galaxy surveys favor general relativity over nonlocal gravity with very high statistical significance. The extent to which the nonlocal model is dis-favored can be quantified in several ways. Once the redshift-distance relationship and primordial fluctuation amplitude are fixed, both models have no freedom remaining. Above we quoted the significance assuming these parameters were fixed at their best fit values as measured by Planck. This is clearly too restrictive, and relaxing this requirement lowers the statistical significance. A simple way to account for the uncertainty in the parameters is to compute the $\Delta \chi^2$ over the full region in parameter space allowed by Planck. When we do this, the mean $\Delta \chi^2$ for RSD is 58, while for lensing it is 38. A more Bayesian approach is to marginalize each likelihood (GR and nonlocal) over all parameters and compute the ratio of the marginalized likelihoods. This likelihood ratio is 8.8×10^7 : 1, corresponding to a 6-sigma preference for general relativity.

Two other measurements of interest are the abundance of massive clusters and the Integrated Sachs-Wolfe (ISW) effect. The former likely would add to the statistical significance of the preference for GR [17], while the latter has limited statistical power but might favor the nonlocal model, given the positive value of Σ [31]. We have included neither since our calculation of the deviations breaks down on the large scales probed by the ISW effect and because we have not run simulations needed to calibrate cluster abundances.

The larger point is that the recent Universe, as measured by galaxy surveys, is relatively smooth compared to the early Universe, as measured by Planck. Many theories of modified gravity, and the nonlocal model is one of them, enhance the growth of perturbations, thereby exacerbating the conflict between the early and late Universe data. Simply put, models in which structure grows more *slowly* than in general relativity are currently favored. Given how difficult it has been to find a compelling alternative to general relativity, this simple clue might help guide future model building.

Acknowledgments We thank Sarah Bridle, Catherine Heymans, Beth Reid, Fabian Schmidt, Sarah Shandera, Fergus Simpson, Constantinos Skordis, Masahiro Takada, and Richard Woodard for useful suggestions and conversations. SD is supported by the U.S. Department of Energy, including grant DE-FG02-95ER40896. SP is supported by the Eberly Research Funds of The Pennsylvania State University.

- S. M. Carroll, A. De Felice, V. Duvvuri, D. A. Easson, M. Trodden, et al., Phys.Rev. **D71**, 063513 (2005), astroph/0410031.
- [2] R. R. Caldwell and M. Kamionkowski, Ann.Rev.Nucl.Part.Sci. 59, 397 (2009), 0903.0866.
- [3] S. Nojiri and S. D. Odintsov, Phys.Rept. 505, 59 (2011), 1011.0544.
- [4] M. Trodden, Gen.Rel.Grav. 43, 3367 (2011), 1105.0721.
- [5] T. Baker, P. G. Ferreira, and C. Skordis, Phys.Rev. D87, 024015 (2013), 1209.2117.
- [6] D. Huterer, D. Kirkby, R. Bean, A. Connolly, K. Dawson, et al. (2013), 1309.5385.
- [7] E. Bertschinger, Astrophys.J. 648, 797 (2006), astroph/0604485.
- [8] W. Hu and I. Sawicki, Phys.Rev. D76, 104043 (2007), 0708.1190.
- [9] F. Simpson, C. Heymans, D. Parkinson, C. Blake, M. Kilbinger, et al. (2012), 1212.3339.
- [10] S. Deser and R. Woodard, Phys.Rev.Lett. 99, 111301 (2007), 0706.2151.
- [11] S. Deser and R. Woodard (2013), 1307.6639.
- [12] T. Koivisto, Phys.Rev. D77, 123513 (2008), 0803.3399.
- [13] C. Deffayet and R. Woodard, JCAP 0908, 023 (2009), 0904.0961.
- [14] S. Park and S. Dodelson, Phys.Rev. D87, 024003 (2013), 1209.0836.
- [15] C. Bennett et al. (WMAP), Astrophys.J.Suppl. 208, 20 (2013), 1212.5225.
- [16] P. Ade et al. (Planck Collaboration) (2013), 1303.5076.
- [17] P. Ade et al. (Planck Collaboration) (2013), 1303.5080.

- [18] M. Wyman, D. H. Rudd, R. A. Vanderveld, and W. Hu (2013), 1307.7715.
- [19] L. Amendola, M. Kunz, and D. Sapone, JCAP 0804, 013 (2008), 0704.2421.
- [20] S. Dodelson, <u>Modern Cosmology</u> (Academic Press, San Diego, 2003).
- [21] E. Bertschinger, Phil.Trans.Roy.Soc.Lond. A369, 4947 (2011), 1111.4659.
- [22] C. Heymans, E. Grocutt, A. Heavens, M. Kilbinger, T. D. Kitching, F. Simpson, J. Benjamin, T. Erben, H. Hildebrandt, H. Hoekstra, et al., MNRAS 432, 2433 (2013), 1303.1808.
- [23] J. Benjamin, L. Van Waerbeke, C. Heymans, M. Kilbinger, T. Erben, et al. (2012), 1212.3327.
- [24] C. Contreras et al. (WiggleZ Collaboration) (2013), 1302.5178.
- [25] W. J. Percival, D. Burkey, A. Heavens, A. Taylor, S. Cole, J. A. Peacock, C. M. Baugh, J. Bland-Hawthorn, T. Bridges, R. Cannon, et al., MNRAS 353, 1201 (2004), arXiv:astro-ph/0406513.
- [26] B. A. Reid, L. Samushia, M. White, W. J. Percival, M. Manera, et al. (2012), 1203.6641.
- [27] L. Samushia, W. J. Percival, and A. Raccanelli, Mon.Not.Roy.Astron.Soc. 420, 2102 (2012), 1102.1014.
- [28] L. Samushia, B. A. Reid, M. White, W. J. Percival, A. J. Cuesta, et al., Mon.Not.Roy.Astron.Soc. 429, 1514 (2013), 1206.5309.
- [29] P. Zhang, M. Liguori, R. Bean, and S. Dodelson, Phys.Rev.Lett. 99, 141302 (2007), 0704.1932.
- [30] R. Reyes, R. Mandelbaum, U. Seljak, T. Baldauf, J. E. Gunn, et al., Nature 464, 256 (2010), 1003.2185.
- [31] F. Simpson, Private communication (2013).