Timeline Generation: Tracking individuals on Twitter

Jiwei Li School of Computer Science Carnegie Mellon University Pittsburgh, PA 15213 bdlijiwei@gmail.com Claire Cardie Department of Computer Science Cornell University Ithaca, NY 14850 cardie@cs.cornell.edu

ABSTRACT

In this paper, we preliminarily learn the problem of reconstructing users' life history based on the their Twitter stream and proposed an unsupervised framework that create a chronological list for personal important events (PIE) of individuals. By analyzing individual tweet collections, we find that what are suitable for inclusion in the personal timeline should be tweets talking about personal (as opposed to public) and time-specific (as opposed to time-general) topics. To further extract these types of topics, we introduce a non-parametric multi-level Dirichlet Process model to recognize four types of tweets: personal time-specific (PersonTS), personal time-general (PersonTG), public time-specific (PublicTS) and public time-general (PublicTG) topics, which, in turn, are used for further personal event extraction and timeline generation. To the best of our knowledge, this is the first work focused on the generation of timeline for individuals from Twitter data. For evaluation, we have built gold standard timelines that contain PIE related events from 20 ordinary twitter users and 20 celebrities. Experimental results demonstrate that it is feasible to automatically extract chronological timelines for Twitter users from their tweet collection¹.

Categories and Subject Descriptors

H.0 [Information Systems]: General

Keywords

Individual Timeline Generation, Dirichlet Process, Twitter

1. INTRODUCTION

We have always been eager to keep track of people we are interested in. Entrepreneurs want to know about their competitors' past. Employees wish to get access to information about their boss. More generally, fans, especially young people, are always crazy about getting the first-time news about their favorite movie stars or athletes. To date, however, building a detailed chronological list or

Copyright is held by the International World Wide Web Conference Committee (IW3C2). IW3C2 reserves the right to provide a hyperlink to the author's site if the Material is used in electronic media. *WWW'14*, April 7–11, 2014, Seoul, Korea. ACM 978-1-4503-2744-2/14/04. table of key events in the lives of individual remains largely a manual task. Existing automatic techniques for personal event identification mostly rely on documents produced via a web search on the person's name [1, 4, 10, 26], and therefore are narrowed to celebrities, the lives of whom are concerned about by the online press. While it is relatively easy to find biographical information about celebrities, as their lives are usually well documented in web, it is far more difficult to keep track of events in the lives of non-famous individuals.

Twitter², a popular social network, serves as an alternative, and potentially very rich, source of information for this task: people usually publish tweets describing their lives in detail or chat with friends on Twitter as shown in Figures 1 and 2, corresponding to a NBA basketball star, Dwight Howard³ tweeting about being signed by the basketball franchise Houston Rockets and an ordinary user, recording admission to Harvard University. Twitter provides a rich repository personal information making it amenable to automatic processing. Can one exploit indirect clues from a relatively information-poor medium like Twitter, sort out important events from entirely trivial details and assemble them into an accurate life history ?

Reconstructing a person's life history from Twitter stream is an untrivial task, not only because of the extremely noisy structure that Twitter data displays, but important individual events always mixing up with entirely trivial details of little significance. We have to answer the following question: what types of events reported should be regarded as personal, important events (PIE) and therefore be suitable for inclusion in the event timeline of an individual? In the current work, we specify the following three criteria for PIE extraction. First, a PIE should be an *important* event, an event that is referred to many times by an individual and his or her followers. Second, each PIE should be a time-specific event - a unique (rather than a general, recurring and regularly tweeted about over a long period of time) event that is delineated by specific start and end points. Consider, for instance, the twitter user in Figure 2, she frequently published tweets about being accepted by Harvard University only after receiving admission notice, referring to a time-specific PIE. In contrast, her exercise regime, about which she tweets regularly (e.g. "11.5 km bike ride, 15 mins Yoga stretch"), is not considered a PIE — it is more of a general interest.

Third, the PIEs identified for an individual should be *personal* events (i.e. an event of interest to himself or to his followers) rather than events of interest to the general public. For instance, most people pay attention to and discuss about the U.S. election, and we do not want it to be included in an ordinary person's timeline, no matter how frequently he or she tweets about it; it remains a public

¹Data available by request at bdlijiwei@gmail.com.

²https://twitter.com/

³https://twitter.com/Dwight_Howard

Dwight Howard @DwightHoward Want to know what I focus on during a game? Find out on the r episode of #HealthyVision with @drval bit.ly/16Gtyof D View summary	12 Aug new
Dwight Howard @DwightHoward See my ACUVUE® 1-DAY mentorship. I taught Anthony some s on the court & about what it takes to make it as a pro bit.ly/1ax View media	
Dwight Howard @DwightHoward Red nation instagram.com/p/bt3Bxlqi4Z/ Expand	13 Jul
Dwight Howard @DwightHoward Houston we have liftoff instagram.com/p/bajffHKixn/ Expand	6 Jul
Dwight Howard ©DwightHoward I've decided to become a member of the Houston Rockets. I fet the best place for me and I am excited (cont) tl.gd/n_1rl6tmt Expand	5 Jul el its
Dwight Howard @DwightHoward Ya'll gotta see me speak CHINESE with @John_Wall and Yi! Se you soon China! @relativitysport bit.ly/1620tS2	2 Jul ee

Figure 1: Example of PIE for for basketball star Dwight Howard. Tweet labeled in red: PIE about joining Houston Rocket.

R	LIIDoo52 @nathanseged I hate waiting for my bus because theres no one to talk to Expand	26 Aug
	LiIDoo52 @nathanseged Why would you not stand up and say the pledge Expand	26 Aug
	LiIDoo52 @nathanseged My timeline is filled with VMA tweets! Expand	25 Aug
	Kody Timmons @kodyrynetimmons When @MrHurd18 stiff armed that kid at the end a a a a a a a a a a a a a a a a a a a	25 Aug t dirt
	LiDoo52 @nathanseged I could get into Harvard if I wanted to @ @ @ #JustKidding Expand	25 Aug
2	LiIDoo52 @nathanseged Just got accepted by Harvard #blessed pic.twitter.com/jua2Ay/ view photo	25 Aug WwnP

Figure 2: Example of PIE for an ordinary twitter user. Tweet labeled in red: PIE about getting accepted by Harvard University.

event, not a personal one. However, things become a bit trickier because of the public nature of stardom: sometimes an otherwise public event can constitute PIE for a celebrity — e.g. "the U.S. election" should not be treated as a PIE for ordinary individuals, but be treated as a PIE for Barack Obama and Mitt Romney.

Given the above criteria, we aim to characterize tweets into one of the following four categories: public time-specific (PublicTS), public time-general (PublicTG), personal time-specific (PersonTS) and personal time-general (PersonTG), as shown in Table 1. In doing so, we can then identify PIEs related events according to the following criteria:

1. For an ordinary twitter user, the PIEs would the PersonTS events from correspondent user.

	time-specific	time-general
public	PublicTS	PublicTG
personal	PersonTS	PersonTG

Table 1: Types of tweets on Twitter

2. For a celerity, the PIEs would be PersonTS events along with his or her celebrity-related PublicTS events.

In this paper, we demonstrate that it is feasible to to automatically extract chronological timelines directly from users' tweets. In particular, in an attempt to identify the four aforementioned types of events, we adapted Dirichlet Process to a multi-level representation, as we call Dirichlet Process Mixture Model (DPM), to capture the combination of temporal information (to distinguish timespecific from time-general events) and user-specific information (to distinguish public from private events) in the joint Twitter feed. The point of DP mixture model is to allow topics shared across the data corpus while the specific level (i.e user and time) information could be emphasized. Further based on topic distribution from DPM model, we characterize events (topics) according to criterion mentioned above and select the tweets that best represent PIE topics into timeline.

For evaluation, we manually generate gold-standard PIE timelines. As criteria for ordinary twitter users and celerities are different considering whether related PublicTS to be considered, we generate timelines for ordinary Twitter users denoted as TwitSet - Oand celebrities as TwitSet - C for celebrity Twitter users respectively, both of which include 20 users. In summary, this research makes the following main contributions:

- We create golden-standard timelines for both famous Twitter users and ordinary Twitter users based on Twitter stream.
- We adapted non-parametric topic models tailored for history reconstruction for Twitter users.

The remainder of this paper is organized as follows: We describe related work in Section 2 and briefly go over Dirichlet Processes and Hierarchical Dirichlet Processes in Section 3. Topic modeling technique is described in detail in Section 4 and tweet selection strategy in Section 5. The creation of our dataset and goldstandards are illustrated in Section 6. We show experimental results in Section 7. We conclude with a discussion of the implications of this task to generalize and proposals for future work in Section 8.

2. RELATED WORK

Personal Event Extraction and Timeline Generation.

Individual tracking problem can be traced back to 1996, when Plaisant et al. [19] provided a general visualization for personal histories that can be applied to medical and court records. Previous personal event detection mainly focus on clustering and sorting information of a specific person from web search [1, 4, 10, 26]. Existing approaches suffer from the inability of extending to average people. The increasing popularity of social media (e.g. twitter, Facebook⁴), where users regularly talk about their lives, chat with friends, gives rise to a novel source for tracking individuals. A very similar approach is the famous Facebook Timeline⁵, which integrates users' status, stories and images for a concise timeline construction⁶.

⁴https://www.facebook.com/

⁵https://www.facebook.com/about/timeline

⁶The algorithm for Facebook Timeline generation remains private.

Topic Extraction from Twitter.

Topic extraction (both local and global) on twitter is not new. Among existing approaches, Bayesian topic models, either parametric (LDA [2], labeled-LDA [21]) or non-parametric (HDP [25]) have widely been widely applied due to the ability of mining latent topics hidden in tweet dataset [5, 8, 11, 14, 16, 18, 20, 22, 28]. Topic models provide a principled way to discover the topics hidden in a text collection and seems well suited for our individual analysis task. One related work is the approach developed by Diao et al [5], that tried to separate personal topics from public bursty topics. Our model is inspired by earlier work that uses LDA-based topic models to separate background (generall) information from document-specific information [3] and Rosen-zvi et al's work [23] that to extract user-specific information to capture the interest of different users.

3. DP AND HDP

In this section, we briefly introduce DP and HDP. Dirichlet Process(DP) can be considered as a distribution over distributions [6]. A DP denoted by $DP(\alpha, G_0)$ is parameterized by a base measure G_0 and a concentration parameter α . We write $G \sim DP(\alpha, G_0)$ for a draw of distribution G from the Dirichlet process. Sethuraman [24] showed that a measure G drawn from a DP is discrete by the following *stick-breaking construction*.

$$\{\phi_k\}_{k=1}^{\infty} \sim G_0, \quad \pi \sim GEM(\alpha), \quad G = \sum_{k=1}^{\infty} \pi_k \delta_{\phi_k} \qquad (1)$$

The discrete set of atoms $\{\phi_k\}_{k=1}^{\infty}$ are drawn from the base measure G_0 , where δ_{ϕ_k} is the probability measure concentrated at ϕ_k . GEM(α) refers to the following process:

$$\hat{\pi}_k \sim Beta(1, \alpha), \quad \pi_k = \hat{\pi}_k \prod_{i=1}^{k-1} (1 - \hat{\pi}_i)$$
 (2)

We successively draw $\theta_1, \theta_2, ...$ from measure G. Let m_k denotes the number of draws that takes the value ϕ_k . After observing draws $\theta_1, ..., \theta_{n-1}$ from G, the posterior of G is still a DP shown as follows:

$$G|\theta_1, \dots, \theta_{n-1} \sim DP(\alpha_0 + n - 1, \frac{m_k \delta_{\phi_k + \alpha_0 G_0}}{\alpha_0 + n - 1})$$
(3)

HDP uses multiple DP s to model multiple correlated corpora. In HDP, a global measure is drawn from base measure H. Each document d is associated with a document-specific measure G_d which is drawn from global measure G_0 . Such process can be summarized as follows:

$$G_0 \sim DP(\alpha, H) \quad G_d | G_0, \gamma \sim DP(\gamma, G_0)$$
(4)

Given G_j , words w within document d are drawn from the following mixture model:

$$\{\theta_w\} \sim G_d, \quad w \sim Multi(w|\theta_w)$$
 (5)

Eq.(4) and Eq.(5) together define the HDP. According to Eq.(1), G_0 has the form $G_0 = \sum_{k=1}^{\infty} \beta_k \delta_{\phi_k}$, where $\phi_k \sim H$, $\beta \sim GEM(\alpha)$. Then G_d can be constructed as

$$G_d \sim \sum_{k=1}^{\infty} \pi_{dk} \delta_{\phi_k}, \quad \phi_j | \beta, \gamma \sim DP(\gamma, \beta)$$
 (6)

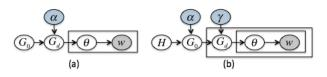


Figure 3: Graphical model of (a) DP and (b) HDP

4. DPM MODEL

In this section, we get down to the details of DPM model. Suppose that we collect tweets from I users. Each user's tweet stream is segmented into T time periods where each time period denotes a week. $S_i^t = \{v_{ij}^t\}_{j=1}^{j=n_i^t}$ denotes the collection of tweets that user i published, retweeted or iswas @ed during epoch t. Each tweet v is comprised of a series of tokens $v = \{w_i\}_{i=1}^{n_v}$ where n_v denotes the number of words in current tweet. $S_i = \sum_t S_i^t$ denotes the tweet collection published by user i and $S_t = \sum_i S_i^t$ denotes the tweet collection published at time epoch t. V is the vocabulary size.

4.1 DPM Model

In DPM, each tweet v is associated with parameter $x_v y_v, z_v$, respectively denoting whether it is Public or Personal, whether it is time-general or time-specific and the corresponding topic. We use 4 types of measures, each of which represents to one of PublicTG, PublicTS, PersonTG or PersonTS topics, according to different combinations of x and y value.

Suppose that v is published by user i at time t. x_v and y_v conform to the binomial distribution characterized by parameter π_x^i and π_y^i , intended to encode users' preference for publishing personal or public topic, time-general or time-specific topic. We give a Beta prior for π_x^i and π_y^i , characterized as $\pi_x^i \sim Beta(\eta_x)$, $\pi_y^t \sim Beta(\eta_y)$.

	y=0	y=1
x=0	PublicTG	PublicTS
x=1	PersonTG	PersonTS

 Table 2: Tweet type according to x (public or personal) and y (time-general or time-specific)

In DPM, there is a global (or PublicTG) measure G_0 , denoting topics generally talked about. A PublicTG topic (x=0, y=0) is directly drawn from G_0 (also denoted as $G_{(0,0)}$). G_0 is drawn from the base measure H. For each time t, there is a time-specific measure G_t (also denoted as $G_{(0,1)}$), which is used to characterize topics discussed specifically at time t (publicTS topics). G_t is drawn from the global measure G_0 . Similarly, for each user *i*, a user-specific G_i measure (also written as $G_{(1,0)}$) is drawn from G_0 to characterize personTG topics that are specific to user *i*. Finally, PersonTS topic G_i^t ($G_{(1,1)}$) is drawn from personal topic G_i by putting a time-specific regulation. As we can see, all tweets from all users across all time epics share the same infinite set of mixing components (or topics). The difference lies in the mixing weights in the four types of measure G_0, G_t, G_i and G_i^t . The whole point of DP mixture model is to allow sharing components across corpus while the specific levels (i.e., user and time) of information can be emphasized. The plate diagram and generative story are illustrated in Figures 4 and 5. α, γ, μ and κ denote hyper-parameters for Dirichlet Processes.

4.2 Stick-breaking Construction

According to the stick-breaking construction of DP, the explicit

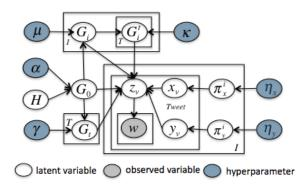


Figure 4: Graphical illustration of DPM model.

- Draw PublicTG measure $G_0 \sim DP(\alpha, H)$. For each time t •
- draw PublicTS measure $G_t \sim DP(\gamma, G_0)$.
- For each user i
 - draw $\pi_x^i \sim Beta(\eta_x)$
 - draw $\pi_y^i \sim Beta(\eta_y)$
 - draw PersonTG measure $G_i \sim DP(\mu, G_0)$.
 - for each time t: * draw PersonTS measure $G_i^t \sim DP(\kappa, G_i)$
- for each tweet v, from user i, at time t
 - draw $x_v \sim Multi(\pi_x^i), y_v \sim Multi(\pi_y^i)$ if x=0, y=0: draw $z_v \sim G_0$ if x=1, y=0: draw $z_v \sim G_t$

 - if x=0, y=1: draw $z_v \sim G_i$
 - if x=1, y=1: draw $z_v \sim G_i^t$
 - for each word $w \in v$
 - * draw $w \sim Multi(z_v)$

Figure 5: Generative Story of DPM model

form of G_0, G_i, G_t, G_i^t are given by:

$$G_0 = \sum_{k=1}^{\infty} r_k \delta_{\phi_k}, \quad r \sim GEM(\alpha) \tag{7}$$

$$G_{t} = \sum_{k=1}^{\infty} \psi_{t}^{k} \delta_{\phi_{k}}, \quad \psi_{t} \sim DP(\gamma, r)$$

$$G_{i} = \sum_{k=1}^{\infty} \beta_{i}^{k} \delta_{\phi_{k}}, \quad \beta_{i} \sim DP(\mu, r)$$
(8)

$$\int_{k=1}^{\infty} k s \qquad \text{DP}(-s) \qquad (3)$$

$$G_i^{\iota} = \sum_{k=1}^{l} \pi_{it}^{\kappa} \delta_{\phi_k}, \quad \pi_{it} \sim DP(\kappa, \beta_i) \tag{9}$$

In this way, we obtain the stick-breaking construction for DPM, which provides a prior where G_0, G_i, G_t and G_i^t of all corpora at all times from all users share the same infinite topic mixture $\{\phi_k\}_{k=1}^{\infty}$.

4.3 Inference

In this subsection, we use Gibbs Sampling for inference. We exclude mathematical derivation for brevity, the details of which can be found in [25] and [27].

We first briefly go over Chinese restaurant metaphor for multilevel DP. A document is compared to a restaurant and the topic is compared to a dish. Each restaurant is comprised of a series of tables and each table is associated with a dish. The interpretation for measure G in the metaphor is the dish menu denoting the list of dishes served at specific restaurant. Each tweet is compared to a

customer and when he comes into a restaurant, he would choose a table and shares the dish served at that table.

Sampling r: What are drawn from global measure $G = \sum_{k=1}^{\infty} r_k \delta_{\phi_k}$ are the dishes for customers (tweets) labeled with (x=0, y=0) for any user across all time epoches. We denote the number of tables with dish k as M_k and the total number of tables as $M_{\bullet} = \sum_k M_k$. Assume we already know $\{M_k\}$. Then according to Eq. (3), the posterior of G_0 is given by:

$$G_0|\alpha, H, \{M_k\} \sim DP(\alpha + M_{\bullet}, \frac{H + \sum_{k=1}^{\infty} M_k \delta_{\phi_k}}{\alpha + M_{\bullet}}) \quad (10)$$

K is the number of distinct dishes appeared. Let Dir() denote Dirichlet distribution. G_0 can be further represented as

$$G_0 = \sum_{k=1}^{K} r_k \delta_{\phi_k} + r_u G_u, \quad r_u \sim DP(\alpha, H)$$
(11)

$$r = (r_1, r_2, ..., r_K, r_u) \sim Dir(M_1, M_2, ..., M_K, \alpha)$$
(12)

This *augmented* representation reformulates original infinite vector r to an equivalent vector with finite-length of K + 1 vector. r is sampled from the Dirichlet distribution shown in Eq.(12).

Sampling $\psi_t, \beta_i, \pi_{it}$: Fraction parameters can be sampled in the similar way as r. Notably due to the specific regulatory framework for each user and time, the posterior distribution for G_t , G_i and G_i^t are calculated by only counting the number of tables in correspondent user, or time, or user and time. Take β_i for example: as $\beta_i \sim DP(\gamma, r)$, and assume we have count variable $\{T_i^k\}$, where T_i^k denotes the number of tables with topic k in user i's tweet corpus, the posterior for β_t is given by:

$$(\beta_i^1, \dots, \beta_i^K, \beta_i^u) \sim Dir(T_i^1 + \gamma \cdot r_1, \dots, T_i^K + \gamma \cdot r_K, \gamma \cdot r_u)$$
(13)

Sample z_v : Given the value of x_v and y_v , we sample topic assignment z_v according to the correspondent G_{x_v, y_v} given by:

$$Pr(z_v = k | x_v, y_v, w) \propto Pr(v | x_v, y_v, z_v = k, w) \cdot Pr(z = k | G_{x,y})$$
(14)

The first part $Pr(v|x_v, y_v, z_v, w)$ denotes the probability of current tweet v generated by topic z, described in Appendix and the second part denotes the probability of dish z selected from G_{x_y,y_y} :

$$Pr(z_v = k | G_{x_v, y_v}) = \begin{cases} r_k & (if \ x = 0, y = 0) \\ \psi_t^k & (if \ x = 0, y = 1) \\ \beta_i^k & (if \ x = 1, y = 0) \\ \pi_{i,t}^k & (if \ x = 1, y = 1) \end{cases}$$
(15)

Sampling M_k , T_i^k : Table number M_k , T_i^k at different levels (global, user or time) of restaurants are sampled from Chinese Restaurant Process (CRP) in Teh et al.'s work [25].

Sampling x_v and y_v : For each tweet v, we determine whether it is public or personal (x_v) , time-general or time-specific (y_v) as follows:

$$Pr(x_{v} = x | X_{-v}, v, y) \propto \frac{E_{i}^{(x,y)} + \eta_{x}}{E_{i}^{(\cdot,y)} + 2\eta_{x}} \times \sum_{z \in G_{x,y}} P(v | x_{v}, y_{v}, z_{v} = k) \cdot P(z = k | G_{x,y})$$
(16)

$$Pr(y_{v} = y|Y_{-v}, v, x) \propto \frac{E_{i}^{(x,y)} + \eta_{y}}{E_{i}^{(x,\cdot)} + 2\eta_{y}} \times \sum_{z \in G_{x,y}} P(v|x_{v}, y_{v}, z_{v} = k, w) \cdot P(z = k|G_{x,y})$$
(17)

where $E_i^{(x,y)}$ denotes the number of tweets published by user *i* with label (x,y) while $M_i^{(\cdot,y)}$ denotes number of tweets labeled as y by summing over x. The first part for Eqns (16) and (17) can be interpreted as the user's preference for publishing one of the four types of tweets while the second part as the probability of current tweet generated by the correspondent type by integrating out its containing topic z.

In our experiments, we set hyperparameters $\eta_x = \eta_y = 20$. The sampling for hyperparameters α , γ , μ and κ are decided as in Teh et al's work [25] by putting a vague gamma function prior. We run 200 burn-in iterations through all tweets to stabilize the distribution of different parameters before collecting samples.

5. TIMELINE GENERATION

In this section, we describe how the individual timeline is generated based on DPM model.

5.1 Topic Merging

Topics mined from topic models can be highly correlated [12] which will lead to timeline redundancy in our task. To address this issue, we employ the hierarchical *agglomerative clustering* algorithm, merging mutually closest topics into a new one step by step until the stopping conditions are met.

The key point here is the determination of stopping conditions for the agglomerating procedure. We take strategy introduced by Jung et al.[9] that seeks the global minimum of *clustering balance* ε given by:

$$\varepsilon(\chi) = \Lambda(\chi) + \Omega(\chi)$$
 (18)

where Λ and Ω respectively denote intra-cluster and inter-cluster error sums for a specific clustering configuration χ . We use P_i to denote the subset of topics for user *i*. As we can not represent each part in Equ.18 as Euclidean Distance as in the case of standard clustering algorithms, we adopt the following probability based distance metrics: we use entropy to represent intra-cluster error given by:

$$\Lambda(P_i) = \sum_{L \in P_i} \sum_{v \in L} -p(v|C_l) \log p(v|C_l)$$
(19)

The inter-cluster error Ω is measured by the KL divergence between each topic and the topic center C_{P_i} :

$$\Omega(C_i) = \sum_{L \in P_i} KL(L||C_{P_i})$$
(20)

Stopping condition is achieved when the minimum value of *clustering balance* is obtained.

5.2 Selecting Celerity related PublicTS

In an attempt to identify celebrity related PublicTS topics, we employ rules based on (1) user name co-appearance (2) p-value for topic *shape comparison* and (3) *clustering balance*. For a celebrity user *i*, a PublicTS topic L_j would be considered as a celebrity related if it satisfies:

- 1. user *i*'s name or twitter *id* appears in at least 10% of tweets belonging to L_j .
- 2. The P value for χ^2 shape comparison between G_i and L_j is larger than 0.5.

3.
$$\varepsilon \{D \bigcup L_j, L_1, L_2, ..., L_{j-1}, L_{j+1}, ...\} \le \varepsilon \{D, L_1, L_2, ..., L_j, ...\}.$$

5.3 Tweet Selection

The tweet that best represents the PIE topic L is selected into timeline:

$$v_{select} = \operatorname*{argmax}_{v' \in L} Pr(v'|L) \tag{21}$$

6. DATA SET CREATION

We describe the creation of our Twitter data set and gold-standard PIE timelines used to train and evaluate our models in this Section.

6.1 Twitter Data Set Creation

Construction of the DPM model (as well as the baselines) requires the tweets of both famous and non-famous people. We crawled about 400 million tweets from 500,000 users from Jun 7th, 2011 through Mar 4th, 2013, from Twitter API⁷. The time span totals 637 days, which we split into 91 time periods (weeks).

From this set, we identify 20 ordinary users with the number of followers between 500 and 2000 and publishing more than 1000 tweets within the designated time period and crawled 36, 520 from their Twitter user accounts. We further identify 20 celebrities (details see Section 6.2) as Twitter users with more than 1,000,000 followers. Due to Twitter API limit⁸, we also harness data from CMU Gardenhose/Decahose which contains roughly 10% of all Twitter postings. We fetch tweets containing @ specific user⁹ from Gardenhose. The resulting data set contains 132,423 tweets for the 20 celebrities.

For simplicity, instead of pulling all tweet-containing tokens into DPM model, we represent each tweet with its containing nouns and verbs. Part of Speech tags are assigned based on Owoputi et al's tweet POS system [17]. Stop-words are removed.

6.2 Gold-Standard Dataset Creation

For evaluation purposes, we respectively generate gold-standard PIE dataset for ordinary twitter users and celebrities separately based on one's Twitter stream.

Twitter Timeline for Ordinary Users (*TwitSet – O*).

To generate golden-standard timeline for ordinary users, we chose 20 different Twitter users. In a sense that no one understands your true self better than you do, we asked them to identify each of his or her tweets as either PIE related according to their own experience. In addition, each PIE-tweet is labeled with a short string designating a name for the associated PIE. Note that multiple tweets can be labeled with the same event name. For ordinary user gold-standard generation, we only ask the user himself for labeling and no interannotator agreement is measured. This is reasonable considering the reliability of user labeling his own tweets.

Twitter Timeline for CelebritY Users (*TwitSet – C*).

We first employed workers from Amazon's Mechanical Turk¹⁰ to label each tweet in TwitSet - O as PIE-related or not PIE-related (shown in Table 3). We assigned each tweet to 2 different workers. *Cohen* κ is used to measure inter-agreement. Unfortunately, the average value for κ is 0.653 with standard deviation 0.075 in the evaluation, not showing substantial agreement. To address this issue, we further turned to the crowdsourcing service $oDesk^{11}$, which

⁷http://dev.twitter.com/docs/streaming-api

⁸one can crawl at most 3200 tweets for each user

 $^{^{9}}$ For celebrities, the number tweets with @ are much greater than their published tweets.

¹⁰https://www.mturk.com/mturkE/welcome

¹¹https://www.odesk.com/

Name	TwitterID	Name	TwitterID	
Lebron James	KingJames	Ashton Kutcher	aplusk	
Dwight Howard	DwightHoward	Russell Crowe	russellcrowe	
Serena Williams	serenawilliams	Barack Obama	BarackObama	
Rupert Grint	rupertgrintnet	Novak Djokovi	DjokerNole	
Katy Perry	katyperry	Taylor Swift	taylorswift13	
Dwight Howard	DwightHoward	Jennifer Lopez	JLo	
Wiz Khalifa	wizkhalifa	Chris Brown	chrisbrown	
Mariah Carey	MariahCarey	Kobe Bryant	kobebryant	
Harry Styles	Harry-Styles	Bruno Mars	BrunoMars	
Alicia Keys	aliciakeys	Ryan Seacrest	RyanSeacrest	

Table 3: List of Celebrities in TwitSet - C**.**

allows requesters to recruit individual workers with specific skills. We recruited two workers for each celebrity based on their ability to answer certain questions on related fields, say "who is the MVP for NBA regular season 2011" when labeling NBA basketball stars (i.e. Dwight Howard, Lebron James) or "at which year Russell Crowe's movie *Gladiator* won him Oscar best actor" when labeling Russell Crowe. More specialized and experienced workers would generate better gold-standards. These experts in *oDesk* agree with a κ score of 0.901, showing substantial agreement. For the small amount of labels on which the judges disagree, we recruited an extra judge and to serve as a tie breaker. Illustration for the generation of TwitSet - C is shown in Figure 6.



Figure 6: Example of Golden-Standard timeline TwitSet - C for basketball star Dwight Howard. Colorful rectangles denote PIEs given by annotators. Labels are manually given.

	TwitSet-O	TwitSet-C
# of PIEs	112	221
avg # PIEs per person	6.1	11.7
max # PIEs per person	14	20
min # PIEs per person	2	3

Table 4: Statistics for Gold-standard timelines

PublicTG	PublicTS	PersonTG	PersonTS
39.7%	20.3%	21.2%	18.8%

Table 5: Percentage of different types of Tweets.

7. EXPERIMENTS

In this section, we evaluate our approach to PIE timeline construction for both ordinary users and famous users by comparing the results of DPM with baselines.

7.1 Baselines

We implement the following baselines for comparison. We use identical processing techniques for each approach for fairness.

Multi-level LDA: Multi-level LDA is similar to HDM but uses LDA based topic approach (shown in Figure 7(a)) for topic mining. Latent parameter x_v and y_v are used to denote whether the correspondent tweet is personal or public, time-general or time-specific. Different combinations of x and y is characterized by different distributions over vocabularies: a background topic ϕ_B for (x=0,y=0), time-specific topic for ϕ_t for (x=0, y=1), user-specific topic ϕ_i for (x=1,y=0) and time-user-specific topic ϕ_t^i for (x=1,y=1).

Person-DP: A simple version of DPM model that takes only as input tweet stream published by one specific user, as shown in Figure 7(b). Consider one particular Twitter user *i*, *Person-DP* aims at separating his time-specific topic G_i^t , from background topic G_i .

Public-DP: A simple version of DPM that separates personal topics G_i from public events/topics G_0 as shown in Figure 7(c).

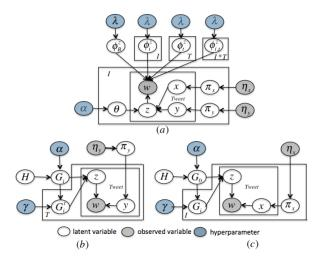


Figure 7: Graphical illustration for baselines: (a) Multi-level LDA (b) Person-DP (c) Public-DP.

7.2 **Results for PIE Timeline Construction**

Performance on the central task of identifying the personal important events of celebrities is the **Event-level Recall**, as shown in Table 6, which shows the percentage of PIEs from the Twitterbased gold-standard timeline that each model can retrieve. One PIE is regarded as retrieved if at least one of the event-related tweets is correctly identified.

As we can see from Table 6, the recall rate for Twit - C is much higher than Twit - O. As celebrities tend to have more followers, their PIE related tweets are usually followed, retweeted and replied by great number of followers. Even for those PIEs that can not be evidently discovered from user's own Twitter collection, postings from followers can provide strong evidence. For baseline comparison, DPM is a little bit better than Multi - level LDA due to its non-parametric nature and ability in modeling topics shared across the corpus. Notably, *Public-DP* obtains the best recall rate for *Twit-O*. The reason is that *Public-DP* includes all personal information into the timeline, regardless of whether it is time-general or timespecific. The high recall rate of *Public-DP* is sacrificed extremely by low precision rate as we will talk about below.

	Event-level Recall		
Approach	Twit - O	Twit - C	
DPM	0.752	0.927	
Multi-level LDA	0.736	0.882	
Person-DP	0.683	0.786	
Public-DP	0.764	0.889	

Table 6: Evaluation for different systems.

7.3 Results for Tweet-Level Prediction

Although our main concern is the percentage of PIEs each model can retrieve, the precision for tweet-level predictions of each model is also potentially of interest. There is a TRADE-OFF between the event-level recall and the tweet-level precision as more tweets means more topics being covered, but more likely non-PIE-related tweets included as well. We report Precision, Recall and F-1 scores regarding whether a PIE tweet is identified in Table 7.

As we can observe from Table 7, *DPM* and *Multi–level LDA* outperform other baselines by a large margin with respect to Tweet-Level precision rate. As *Personal-DP* takes as input tweet collection from single user and does not distinguish between personal and public topics, events such as American Presidential Election concerned by individual users will be mis-classified, leading to low precision score. *Public-DP* does not distinguish between PersonTG and PersonTS topics and therefore includes reoccurring topics into timeline, and therefore gets low precision score as well.

7.4 Sample Results and Discussion

In this subsection, we present part of sample results outputted. Table 5 presents percentage of different types of tweets according to DPM model. PublicTG takes up the largest portion, up to about 38%. PublicTG is followed by PublicTS and PersonTG topics and then PersonTS.

Next, we present PIE related topics extracted from an 22-yearold female Twitter user who is a senior undergraduate from Cornell University and a famous NBA basketball player, Lebron James. Correspondent top words within the topics are presented in Tables 9 and 10. As we can see from Table 9, for the ordinary user, the 4 topics mined respectively correspond to (1) her internship at Roland Beger in Germany (2) The role in played in the drama "A Midsummer Night's Dream" (3) Graduation (4) Starting a new job at BCG, New York City. For Labron James, the topics correspond to (1) NBA finals (2) Ray Allen joined basketball franchise Heat (3) 2012 Olympics and (4) NBA All-Star game. Topic labels are manually given. One interesting direction for future work is automatic labeling PIE events detected and generating a much conciser timeline based on automatic labels [13]. Table 8 shows the timeline generated by our system for Lebron James. We can clearly observe PIE related events such as NBA all-Star, NBA finals or being engaged can be well detected. The tweet in italic font is a wrongly detected PIE. This tweet talks about the DallasCowboys, a football team which James is interested in. It should be regarded as an interest rather than a PIE. James published a lot of tweets about DallasCowboys during a very short period of time and they are wrongly treated as PIE related.

	manual label	top word
Topic 1	summer intern	intern, Roland
		Berger, berlin
Topic 2	play a role in drama	Midsummer, Hall, act
		cheers, Hippolyta
Topic 3	graduation	farewell,Cornell
		ceremony,prom
Topic 4	begin working	York, BCG
	_	NYC,office

Table 9: Top words of topics from the ordinary twitter user

	manual label	top word
Topic 1	NBA 2012 finals	finals, champion, Heat
-		Lebron, OKC
Topic 2	Ray Allen join Heat	Allan, Miami, sign
-		Heat, welcome
Topic 3	2012 Olympic	Basketball, Olympic
-		Kobe, London, win
Topic 4	NBA All-Star Game	All-star, Houston

Table 10: Top words of topics from Lebron James

8. CONCLUSION, DISCUSSION AND FU-TURE WORK

In this paper, we preliminarily study the problem of individual timeline generation problem for Twitter users and propose a tailored algorithm for *personal-important-event* (PIE) identification by distinguishing four types of tweets, namely PublicTS, PublicTG, PersonPS and PersonPG. Our algorithm is predicated on the assumption that PIE related topics should be both personal (opposite to public) and time-specific (opposite to time-specific). While our approach enjoys good performance on the tested data, it suffers from the following disadvantages:

First, there are both gains and losses with the unsupervised nature of our model. The gains are that it frees us from the great difficulties in obtaining gold-standard labeled data in this task. However, topic models harness word frequency as features for topic modeling, which means a topic must be adequately talked about to ensure it to be discovered. Results in Section 7 also demonstrate this point where performance on celebrity dataset outperforms ordinary user dataset, as topics for celebrities are usually adequately discussed. Many average users in real life maintain a low profile on Twitter: they do not regularly update their status or do not have great number of followers to enable personal topics substantially discussed. In that case, topic models would fail to work. For example, if no one replies one's posting about admission to some univeristy, it would be hard for topic model based approach to retrieve such PIE topic and include it in the timeline.

Second, the time-specific assumption is not permanent-perfect. For example, after one gets into Harvard University for undergraduate study, he tends to frequently tweet about the college he is affiliated with. In that case, the keyword "Harvard" changes from

Approach	Twit - O		Twit - C			
Approach	Precision	Recall	F1	Precision	Recall	F1
DPM	0.798	0.700	0.742	0.841	0.820	0.830
Multi-level LDA	0.770	0.685	0.725	0.835	0.819	0.827
Person-DP	0.562	0.636	0.597	0.510	0.740	0.604
Public-DP	0.536	0.730	0.618	0.547	0.823	0.657

Time Periods	Tweets selected by DPM	Manually Label
Jun.13 2011	Enough of the @KingJames hating. He's a great player. And great players don't play to	2011 NBA Finals
	lose, or enjoy losing, even it is final game.	
Jan.01 2012	AWww @kingjames is finally engaged!! Now he can say hey kobe I have ring too :P.	Engaged
Feb.20 2012	We rolling in deep to All-Star weekend, let's go	2012 NBA All-Star.
Jun.19 2012	OMFG I think it just hit me, I'm a champion!! I am a champion!	2012 NBA Finals
Jul.01 2012	#HeatNation please welcome our newest teammate Ray Allen.Wow	Welcome Ray Allen
Jul.15 2012	@KingJames won the award for best male athlete.	Best Athlete award
Aug.05 2012	What a great pic from tonight @usabasketball win in Olypmic!	Win Olympics
Sep.02 2012	Big time win for @dallascowboys in a tough environment tonight! Great start to season.	Wrongly detected
	Game ball goes to Kevin Ogletree	

Table 8: Chronological table for Lebron James from DPM.

a time-specific word to a time-general one. The time-specific assumption may confuse the two situations and fail to list the acceptance in the timeline. Additionally, the time-specific concept can not distinguish between short-term interests and PIE topics, as shown in Lebron James's example in Section 7.2.

Our future work constitutes combining both supervised and unsupervised algorithms that promises better timeline generation. One direction would be using weak (or distant) supervision (e.g., [7, 15]) where training data can be retrieved by matching tweets to ground truths from external sources, such as Facebook or Wikipedia. Notably, Facebook supports individual timeline application and seems as a good fit for this task. Another promising perspective is either manually or automatically constructing a comprehensive list of categories about individual PIEs in the first place, such as education, job, marriage, travel, and then use the list as guidelines for later timeline construction. Additionally, our system is inherently more of a tweet selection approach than a timeline GENERATION algorithm. An individual history comprised of raw tweet data is poorly readable. Integrating summarization techniques for a better PIE representation also constitutes our future work.

It is also worth noting that automatic individual history extraction may raise privacy concerns. Although Twitter feeds are public by design, the idea of a person's personal history being easily retrieved or analyzed by others may not be the one that is welcomed by every Twitter user.

9. ACKNOWLEDGEMENT

We thank Myle Ott, Sujian Li, Alan Ritter, Wenjie Li and Chris Dyer for their insightful discussions and suggestions. Katia Sycara, Xun Wang and Tao Ge helped with the original version. This work was supported in part by the Language Technology Institute of Carnegie Mellon University, National Science Foundation Grant BCS-0904822, a DARPA Deft grant, as well as a gift from Google.

10. REFERENCES

[1] R. Al-Kamha and D. W. Embley. Grouping search-engine returned citations for person-name queries. In *Proceedings of the 6th annual ACM international workshop on Web information and data management*, pages 96–103. ACM, 2004.

- [2] D. M. Blei, A. Y. Ng, and M. I. Jordan. Latent dirichlet allocation. *the Journal of machine Learning research*, 3:993–1022, 2003.
- [3] C. Chemudugunta and P. S. M. Steyvers. Modeling general and specific aspects of documents with a probabilistic topic model. In *Advances in Neural Information Processing Systems: Proceedings of the 2006 Conference*, volume 19, page 241. The MIT Press, 2007.
- [4] H. L. Chieu and Y. K. Lee. Query based event extraction along a timeline. In Proceedings of the 27th annual international ACM SIGIR conference on Research and development in information retrieval, pages 425–432. ACM, 2004.
- [5] Q. Diao, J. Jiang, F. Zhu, and E.-P. Lim. Finding bursty topics from microblogs. In *Proceedings of the 50th Annual Meeting of the Association for Computational Linguistics: Long Papers-Volume 1*, pages 536–544. Association for Computational Linguistics, 2012.
- [6] T. S. Ferguson. A bayesian analysis of some nonparametric problems. *The annals of statistics*, pages 209–230, 1973.
- [7] R. Hoffmann, C. Zhang, X. Ling, L. S. Zettlemoyer, and D. S. Weld. Knowledge-based weak supervision for information extraction of overlapping relations. In ACL, pages 541–550, 2011.
- [8] L. Hong and B. D. Davison. Empirical study of topic modeling in twitter. In *Proceedings of the First Workshop on Social Media Analytics*, pages 80–88. ACM, 2010.
- [9] Y. Jung, H. Park, D.-Z. Du, and B. L. Drake. A decision criterion for the optimal number of clusters in hierarchical clustering. *Journal of Global Optimization*, 25(1):91–111, 2003.
- [10] R. Kimura, S. Oyama, H. Toda, and K. Tanaka. Creating personal histories from the web using namesake disambiguation and event extraction. In *Web Engineering*, pages 400–414. Springer, 2007.
- [11] K. Kireyev, L. Palen, and K. Anderson. Applications of topics models to analysis of disaster-related twitter data. In *NIPS Workshop on Applications for Topic Models: Text and Beyond*, volume 1, 2009.
- [12] J. D. Lafferty and D. M. Blei. Correlated topic models. In NIPS, pages 147–154, 2005.

- [13] J. H. Lau, K. Grieser, D. Newman, and T. Baldwin. Automatic labelling of topic models. In ACL, volume 2011, pages 1536–1545, 2011.
- [14] J. Li and S. Li. Evolutionary hierarchical dirichlet process for timeline summarization. 2013.
- [15] M. Mintz, S. Bills, R. Snow, and D. Jurafsky. Distant supervision for relation extraction without labeled data. In Proceedings of the Joint Conference of the 47th Annual Meeting of the ACL and the 4th International Joint Conference on Natural Language Processing of the AFNLP: Volume 2-Volume 2, pages 1003–1011. Association for Computational Linguistics, 2009.
- [16] E. Momeni, C. Cardie, and M. Ott. Properties, prediction, and prevalence of useful user-generated comments for descriptive annotation of social media objects. In Seventh International AAAI Conference on Weblogs and Social Media, 2013.
- [17] O. Owoputi, B. OâĂŹConnor, C. Dyer, K. Gimpel, N. Schneider, and N. A. Smith. Improved part-of-speech tagging for online conversational text with word clusters. In *Proceedings of NAACL-HLT*, pages 380–390, 2013.
- [18] M. J. Paul and M. Dredze. You are what you tweet: Analyzing twitter for public health. In *ICWSM*, 2011.
- [19] C. Plaisant, B. Milash, A. Rose, S. Widoff, and B. Shneiderman. Lifelines: visualizing personal histories. In *Proceedings of the SIGCHI conference on Human factors in computing systems*, pages 221–227. ACM, 1996.
- [20] D. Ramage, S. T. Dumais, and D. J. Liebling. Characterizing microblogs with topic models. In *ICWSM*, 2010.
- [21] D. Ramage, D. Hall, R. Nallapati, and C. D. Manning. Labeled Ida: A supervised topic model for credit attribution in multi-labeled corpora. In *Proceedings of the 2009 Conference on Empirical Methods in Natural Language Processing: Volume 1-Volume 1*, pages 248–256. Association for Computational Linguistics, 2009.
- [22] A. Ritter, O. Etzioni, S. Clark, et al. Open domain event extraction from twitter. In *Proceedings of the 18th ACM SIGKDD international conference on Knowledge discovery* and data mining, pages 1104–1112. ACM, 2012.
- [23] M. Rosen-Zvi, T. Griffiths, M. Steyvers, and P. Smyth. The

author-topic model for authors and documents. In *Proceedings of the 20th conference on Uncertainty in artificial intelligence*, pages 487–494. AUAI Press, 2004.

- [24] J. Sethuraman. A constructive definition of dirichlet priors. Technical report, DTIC Document, 1991.
- [25] Y. W. Teh, M. I. Jordan, M. J. Beal, and D. M. Blei. Hierarchical dirichlet processes. *Journal of the american statistical association*, 101(476), 2006.
- [26] X. Wan, J. Gao, M. Li, and B. Ding. Person resolution in person search results: Webhawk. In *Proceedings of the 14th* ACM international conference on Information and knowledge management, pages 163–170. ACM, 2005.
- [27] J. Zhang, Y. Song, C. Zhang, and S. Liu. Evolutionary hierarchical dirichlet processes for multiple correlated time-varying corpora. In *Proceedings of the 16th ACM SIGKDD international conference on Knowledge discovery* and data mining, pages 1079–1088. ACM, 2010.
- [28] W. X. Zhao, J. Jiang, J. Weng, J. He, E.-P. Lim, H. Yan, and X. Li. Comparing twitter and traditional media using topic models. In *Advances in Information Retrieval*, pages 338–349. Springer, 2011.

APPENDIX

A. CALCULATION OF F(V|X,Y,Z)

Pr(v|x, y, x, z, w) denotes the probability that current tweet is generated by an existing topic z and $Pr(v|x, y, z_{new}, w)$ denotes the probability current tweet is generated by the new topic. Let $E_{(z)}^{(\cdot)}$ denote the number of words assigned to topic z in tweet type x, y and $E_{(z)}^{(w)}$ denote the number of replicates of word w in topic z. N_v is the number of words in current tweet and N_v^w denotes of replicates of word w in current tweet. We have:

$$Pr(v|x, y, z, w) = \frac{\Gamma(E_{(z)}^{(\cdot)} + V\lambda)}{\Gamma(E_{(z)}^{(\cdot)} + N_v + V\lambda)} \cdot \prod_{w \in v} \frac{\Gamma(E_{(z)}^{(w)} + N_v^w + \lambda)}{\Gamma(E_{(z)}^{(w)} + \lambda)}$$
$$Pr(v|x, y, z^{new}, w) = \frac{\Gamma(V\lambda)}{\Gamma(N_v + V\lambda)} \cdot \prod_{w \in v} \frac{\Gamma(N_v^w + \lambda)}{\Gamma(\lambda)}$$

 $\Gamma()$ denotes gamma function and λ is the Dirichlet prior, set to 0.1.