```
**FULL TITLE**
ASP Conference Series, Vol. **VOLUME**, **YEAR OF PUBLICATION**
**NAMES OF EDITORS**
```

Properties and origin of the old, metal rich, star cluster, NGC 6791

Giovanni Carraro

ESO, Alonso de Cordova 3109, 19001, Santiago de Chile, Chile

Abstract. In this contribution I summarize the unique properties of the old, metal rich, star cluster NGC 6791, with particular emphasis on its population of extreme blue horizontal branch stars. I then conclude providing my personal view on the origin of this fascinating star cluster.

1. NGC 6791 properties

NGC 6791 is a star cluster traditionally considered an open cluster following the pioneering study of Kinman (1965). With its unique combination of age and metallicity ($\tau \approx 8$ Gyrs and [Fe/H] $\approx +0.4$, Carraro et al. 2006) NGC 6791 has been challenging us for several decades. It is located within the solar ring, at a Galacto-centric distance of ≈ 7 kpc, and 1 kpc above the Galactic plane. Being located inside the solar ring and having such a high metallicity, this cluster obviously plays a crucial role in shaping the old disk radial abundance gradient (Carraro et al. 2006, Magrini et al. 2009). Its metallicity have been measured several times. Independent estimates (Carraro et al. 2006; Origlia et al. 2006; Gratton et al. 2006; Geisler et al. 2013) nicely converge to a super solar metallicity, around [Fe/H]+0.4. The $[\alpha/Fe]$ ratio, however, is slightly super-solar.

Over the years this cluster posed several challenges.

- Bedin et al (2008a) obtained very deep HST photometry of NGC 6791 down to white dwarf (WD) cooling sequence, and firstly pointed out that the age derived fitting the WD LF was half the age estimate from the turn off (TO) of single stars. This puzzle was then solved by the very same authors (Bedin et al. 2008b) by realizing that up to 30% of the stars in NGC 6791 are most probably binaries.
- The red giant branch (RGB) of NGC 6791 (see Fig. 1) is broad in colors (Janes 1984), yet no study detected abundance variation in Fe, which would be the most obvious explanation. A spread in age has been on the other hand claimed for by Twarog et al. (2011) based on the width of the main sequence (MS) close to the cluster TO, which was interpreted as an evidence of extended star formation. Variable reddening, while significantly reducing this width, is not able to account for it completely (Brogaard et al. 2012).

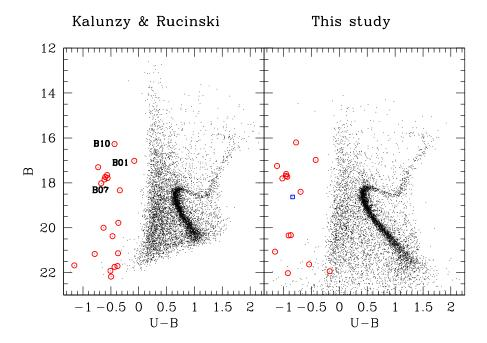


Figure 1. UB Color Magnitude Diagram of NGC 6791 from Kaluzny & Rucinski (1995, left panel) and Carraro et al. 2013 (right panel). Red circles indicate Extreme Blue Horizontal Branch stars from Kaluzny and Udalski (1992), while the blue square is a new discovered candidate.

• The most striking result is surely the one recently presented by Geisler et al. (2012), who performed a detailed abundance analysis of a sample of RGB stars in the cluster. They found that NGC 6791 does host two distinct stellar populations in Na, and, most intriguingly, the same Na-O anti-correlation as routinely found in virtually all globulars (see Fig. 2).

This way NGC 6791 becomes the first open cluster to show an intrinsic dispersion in any element and the first presumed open cluster discovered with multiple populations and/or extended star formation. It is also the first cluster of any kind to show Na-poor stars with a homogeneous Na content, along with an Na-rich group showing an intrinsic Na scatter. The Na-poor group falls near the field star O/Na content, while the Na-rich population follows the NaO anti-correlation typical of globulars NGC 6791 defies the traditional definition of either an open or a globular cluster.

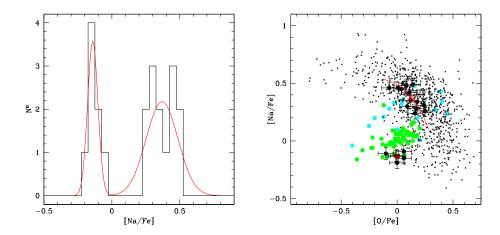


Figure 2. Left: histogram of the [Na/Fe] abundance ratio distribution (lines) with a two-Gaussian fit (curves). Right: [Na/Fe] vs. [O/Fe] for stars in NGC 6791 (filled circles with error bars), GC stars (crosses), metal-rich ([Fe/H] >-0.2) field stars (green filled circles), and the means for OCs from De Silva et al. (2009) (blue filled circles). The mean GC anti-correlation is shown by the red curve.

2. The population of extreme blue Horizontal branch stars in NGC 6791

It is known since more than 20 years that NGC 6791 harbors a population of extremely blue stars in the magnitude range 16-18 in B (see Fig. 1). Kaluzny & Udalski(1992) firstly provided a compilation of photometric candidates, which have then been followed up spectroscopically by Liebert et al. (1994). This beautiful work already contains almost all the relevant information on this population.

NGC 6791 appears to host a double horizontal branch (HB) phase. Most Heburning stars position in the red clump, where they have settled in after removing core degeneracy via the He-flash. This is the expected position from theory for such a high metallicity environment. However, about 20% of He-burning stars are located in a second clump (see Fig 1) blue-ward the TO. These stars are burning He in degenerate cores and are surrounded by a thin envelope of masses as low as of $0.01~M_{\odot}$. The narrow range in colors of these stars suggest that they could not loose their envelope via classical mass loss along the RGB. Empirically, this is confirmed by the absence of dust features in RGB stars envelope (van Loon et al. 2008) and by astro-seismology in the NGC 6791 Kepler field (Miglio et al. 2012).

From a theoretical point of view, mass loss is also ruled out, since standard Reimers ($\eta \sim 0.3$) values are enough to explain the star distribution (counts) in the color magnitude diagram (Carraro et al. 1996). This has been confirmed by the recent study of Buzzoni et al.(2012).

As earlier suggested by Liebert et al. (1994) and Carraro et al. (1996), a possi-

bility for their origin is that they are or were in close binary systems, and they lost most of their envelope via mass transfer. This scenario is supported by the high binary fraction detected in NGC 6791 (Bedin et al. 2008b) and by the fact that a few BHB are still in binary systems (Liebert et al. 1994). While very appealing, this possibility needs further investigation, since, again, it is very hard also in this case to reconcile the extremely narrow color range of BHB stars, which would have been the result of an extremely fine-tuned mass loss process.

Recently, one more candidate has been detected photometrically by Carraro et al. (2013., see Fig. 1). This study (together with Buzzoni et al. 2012) lends support to the early suggestions by Liebert et al. (1994) that these stars are the responsible for the UV upturn observed in nearby elliptical galaxies. In particular, Buzzoni et al. (2012) performed a details stellar population synthesis study of NGC 6791 and derived its spectral energy distribution. In the blue regimes, short-wards 2200 Å, the flux is demonstrated to be entirely produced by BHB stars.

3. The origin of NGC 6791

Elliptical galaxies in the local volume with the same metallicity as NGC 6791 have masses around $10^{11} - 10^{12} M_{\odot}$ (Gallazzi et al. 2006). It is therefore difficult to conceive a scenario where NGC 6791 had lost almost all its mass while engulfing in the Milky Way to get nowadays a mass around $5 \times 10^3 M_{\odot}$ (Kinman 1965).

A different scenario has to be looked for.

In Jilkova et al. (2012) we investigated the possibility that NGC 6791 formed close to the bulge, where, supposedly, star formation has been strong and chemical enrichment fast. Having formed there, a plausible migration mechanism has to be searched for to explain the actual cluster location.

I would like to argue here that a formation close to the bulge is really an appealing and reasonable scenario. In Fig. 3 we show the age metallicity relationship from a sample of micro-lensed dwarfs studied by Bensby et al (2013). The age (8 Gyr) and metallicity ([F/H]=+0.4) of NGC 6791 is totally compatible with the trend defined by micro-lensed stars in the bulge.

Jilkova et al. (2013) investigated the orbital parameters of test particles moving close to the Galactic bulge under the influence of a Galactic potential which includes perturbations from the Galactic bar and spiral arms. The underlying motivation was to look for orbits similar to the actual one for NGC 6791. The orbital parameter for NGC 6791 were previously determined integrating back in time its orbit for a short time of about 1 Gyr. In Fig. 4 we show a successful orbit, namely an orbit which brings a test particle from the inner disk to the actual position of NGC 6791. The orbital parameters are amazingly similar to the ones of NGC 6791.

A statitical analysis performed on over 1,000 orbits shows, however, that this particular orbit has, under the adopted potential, less than 10% probability to

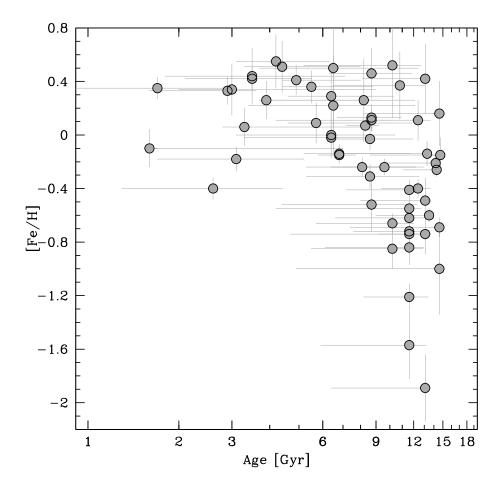


Figure 3. Age metallicity relation for micro-lensed dwarf from Bensby et al. (2013). Notice how NGC 6791 nicely fit into this relationship with an age of 8 Gyr and a metallicity [Fe/H]=+0.4

occur. This has been previously interpreted as an indication that the formation of NGC 6791 close to the bulge and its later displacement outwards is highly improbable.

I argue here, instead, that this is a plausible scenario, since we do not know any other star cluster with the same properties as NGC 6791.

While surely further studies are, as usual, needed, I am keen to consider NGC 6791 as a prototype of the Galactic bulge population, and not a genuine disk star cluster. It is so unique that considering it as an open cluster is not anymore possible. Deriving global properties of the Galactic disk including NGC 6791 is therefore not recommended.

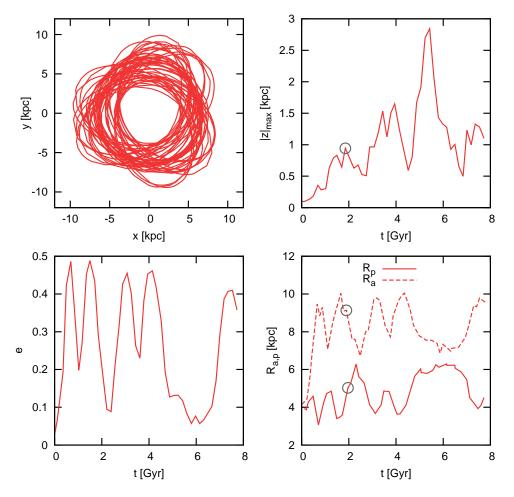


Figure 4. Example of a galactic orbit that reproduces the actual orbital parameters for NGC 6791. This orbit has been calculated under the influence of a time independent galactic potential which, however, includes perturbations from the bar and spiral arms..

I would like to acknowledge the many colleagues I worked with over the years in this project, in particular Alberto Buzzoni, Lucie Jilkova, Sandro Villanova, and Doug Geisler.

References

Bedin L.R., King, I.R., Anderson, J., Piotto, G., et al., 2008a, ApJ, 678, 1279

Bedin L.R., Salaris M., Piotto, G., Cassisi S., et al., 2008b, ApJ, 678, 1279

Bensby T., Yee J.C., Feltzing S., Johson J.A., et al., 2013, A&A, 459, 147

Brogaard J., Vandenberg D.A., Bruntt H., Grundahl F., et al., 2012, A&A, 543, 106

Buzzoni A., Bertone E., Carraro G., & Buson, L.M., 2012, ApJ, 749, 35

Carraro G., Villanova S., Demarque P., McSwain M.V., Piotto G., & Bedin L.R. 2006, ApJ, 643, 1151

Carraro G., Buzzoni A., Bertone E., & Buson L.M., 2013, AJ, in press

Gallazzi A., Charlot S., Brinchmann J., White S.D.M., & Tremonti C.A., 2005, MNRAS, 362, 41

Geisler D., Villanova S., Carraro G., Pilachowski C., Cummings J., Johnosn C.I., & Bresolin F., 2012, ApJ, 756, L40

Gratton R., Bragaglia A., Carretta E., & Tosi M., 2006, ApJ 642, 462

Janes, K.A., 1984, PASP, 96, 977

Jilkova L., Carraro, G., Jungwiert B., & Minchev I., 2012, A&A, 541, 64

Kaluzny, J., & Rucinski S.M. 1995, A&AS, 114, 1

Kaluzny, J., & Udalski, A. 1992, AcA, 42, 29

Kinman, T.D. 1965, ApJ, 142, 655

Liebert, J., Saffer, R.A., & Green, E.M. 1994, ApJ, 107, 1408

Magrini L., Sestito P., Randich S., Galli, D., 2009, A&A, 494, 95

Miglio A., Brogaard, K., Stello, D., Chaplin, W.J., D'Antona, F., et al., 2012, MNRAS, 419, 2077

Origlia L., Valenti E., Rich R.M., & Ferraro F.R. 2006, ApJ, 646, 499

Twarog B. A., Carraro G., & Anthony-Twarog B. J., 2011, ApJ, 727, L7

van Loom J. Th., Boyer, M.L., McDonald, I., 2008, ApJ, 680, L49