PROCEEDINGS OF SCIENCE



Charm production in association with an electroweak gauge boson at the LHC

Eleni Vryonidou*

Cambridge University (UK) E-mail: hv222@hep.phy.cam.ac.uk

The production of charm quark jets in association with electroweak gauge bosons at the LHC can be used as a tool to constrain quark parton distribution functions. Motivated by recent measurements at the Tevatron and LHC, we calculate cross sections for W/Z + c, comparing these to W/Z + jet, for various PDF sets. The cross-section differences can be understood in terms of the different underlying PDFs, with the strange quark distribution being particularly important for W + c production. We discuss appropriately defined ratios and comment on how the measurements at the LHC can be used to extract information on the strange and charm content of the proton at high Q^2 scales.

XXI International Workshop on Deep-Inelastic Scattering and Related Subject -DIS2013, 22-26 April 2013 Marseilles, France

*Speaker.

[†]In collaboration with James Stirling.

1. Introduction

Electroweak measurements at the LHC can be used to extract information on the strange and charm content of the proton, particularly at high Q^2 scales. A first determination of the strange quark distribution from LHC data has been performed by ATLAS in [1], where information is extracted by studying the total W^{\pm} , Z cross sections. In addition to the total W^{\pm} , Z cross sections, a more direct way of extracting information on the strange quark distribution is by studying the associated production of W bosons and charm quark jets [2]. Charm tagging in production of electroweak gauge bosons at hadron colliders can provide important information on strange and charm quark PDFs, complementary to that obtained by tagging charm quarks in the final state in deep inelastic scattering experiments [3]. In particular, CDF and D0 have measured the cross section for charm quarks produced in association with W bosons [4, 5, 6], with an accuracy of ~30%. The LHC can provide a more precise measurement, and indeed the CMS collaboration has recently performed a similar study [7, 8], using long-lifetime tagging to identify the charm jets. ATLAS has very recently released the first results for the same process in [9].

At leading order (LO), the *t*-channel Feynman diagrams for W + c production are shown in Fig. 1. The dominant contribution comes from strange quark – gluon scattering, as the corresponding down-quark contribution is strongly Cabibbo suppressed.



Figure 1: Feynman diagrams for $W^{\pm} + c(\bar{c})$ production at LO.

Charm production in association with Z bosons can be used to extract information on the charm quark PDF. For both W + c and Z + c production at hadron colliders, the strange and charm quark PDFs are probed at much higher factorisation scales Q^2 ($\sim 10^4 \text{ GeV}^2$) than in the traditional determinations from DIS, i.e. $v_S \rightarrow \mu^- c(\rightarrow \mu^+)$ and $ec \rightarrow ec(\rightarrow \mu^+)$ where typically $Q^2 \sim 10^{0-2} \text{ GeV}^2$. Taken together, the measurements therefore also test DGLAP evolution for these quark flavours.

We study W + c-jet production in the context of the CMS analysis [7], analysing the different quark contributions and comparing the predictions of various widely-used PDF sets. We also discuss Z + c-jet production, which should be measurable at the LHC.

2. W + c at the LHC

In order to facilitate the comparison with the CMS analysis we use two cross-section ratios introduced by CMS [7]:

$$R_c^{\pm} = \frac{\sigma(W^+ + \bar{c})}{\sigma(W^- + c)} \text{ and } R_c = \frac{\sigma(W + c)}{\sigma(W + \text{jet})}.$$
(2.1)

The advantage of using ratios is that many of the theoretical and experimental uncertainties cancel. Note that the charm charge asymmetry ratio $R_c^{\pm} \equiv 1$ at the Tevatron. We calculate the cross

sections at NLO pQCD using MCFM [10], applying the CMS cuts [7] to the final-state: $p_T^{\text{jet}} > 20$ GeV, $|\eta^{\text{jet}}| < 2.1$, $p_T^{\text{lepton}} > 25$ GeV, $|\eta^{\text{lepton}}| < 2.1$, $R^{jj} = 0.5$, $R^{lj} = 0.3$, where R^{jj} and R^{lj} are respectively the jet-jet and lepton-jet minimum separation parameters. Five different NLO PDF sets are used: CT10 [11], MSTW2008 [12], NNPDF2.1 [13], GJR08 [14] and ABKM09 [15], as implemented in LHAPDF [16]. The renormalisation and factorisation scales are set to M_W , i.e. $\mu_R = \mu_F = M_W$, although the cross-section ratios are rather insensitive to this choice.

The results are summarised in Table 1 where we also include:

$$R^{\pm} = \frac{\sigma(W^+ + \text{jet})}{\sigma(W^- + \text{jet})}.$$
(2.2)

Ratio	R_c^{\pm}	R_c	R^{\pm}
CT10	$0.953\substack{+0.009\\-0.007}$	$0.124\substack{+0.021\\-0.012}$	$1.39\substack{+0.03\\+0.03}$
MSTW2008NLO	$0.921\substack{+0.022\\-0.033}$	$0.116\substack{+0.002\\-0.002}$	$1.34\substack{+0.01 \\ -0.01}$
NNPDF2.1NLO	$0.944{\pm}0.008$	$0.104{\pm}0.005$	1.39±0.02
GJR08	$0.933 {\pm} 0.003$	$0.099 {\pm} 0.002$	1.37±0.02
ABKM09	$0.933 {\pm} 0.002$	0.116±0.003	$1.39{\pm}0.01$

Table 1: Comparison of results at NLO using different PDF sets, including 68%cl (asymmetric, where available) PDF errors.

For reference, we note the values of R_c^{\pm} and R_c measured by CMS [7]:

$$R_c^{\pm} = 0.92 \pm 0.19 \,(\text{stat.}) \pm 0.04 \,(\text{syst.}) \tag{2.3}$$

$$R_c = 0.143 \pm 0.015 \,(\text{stat.}) \pm 0.024 \,(\text{syst.}) \tag{2.4}$$

CMS has updated the W + c analysis with the 2011 data set in [8]. The analysis involves a different set of selection cuts. The result they obtained is $R_c^{\pm} = 0.954 \pm 0.025 \,(\text{stat.}) \pm 0.001 \,(\text{syst.})$ for $p_T^{\text{lepton}} > 25 \,\text{GeV}$. Both systematic and statistical errors have significantly decreased.

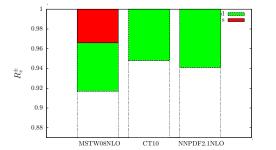
If only the strange quark contributed to W + c production, then any deviation of R_c^{\pm} from 1 would imply an asymmetry between *s* and \bar{s} . However even if $s = \bar{s}$, the fact that $\bar{d} < d$ will automatically give $R_c^{\pm} < 1$ through the Cabibbo suppressed *d*-quark contribution. Schematically, at LO we expect

$$R_c^{\pm} \sim \frac{\bar{s} + |V_{dc}|^2 \bar{d}}{s + |V_{dc}|^2 d},\tag{2.5}$$

with V_{dc} =0.225. This leads to a suppression by a factor of 20 of the *d*-quark contribution to the cross section.

The relative contributions of initial-state *s* and *d* quarks to R_c^{\pm} and R_c are illustrated in Figs. 2 and 3. Note that these results are obtained using LO expressions for the subprocesses, but with NLO PDFs. The additional NLO subprocesses, i.e. involving different combinations of initial partons

(e.g. qq,gg) compared to those in Fig. 1, are of course included in the full NLO calculation, but beyond LO there is no unambiguous separation of the cross section into s- or d-quark flavour contributions because of gluon splittings. These results are therefore to be used only as a schematic guide in determining the relative importance of s- and d-quarks in W + c production.



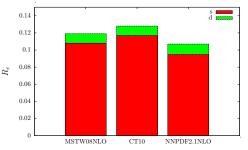
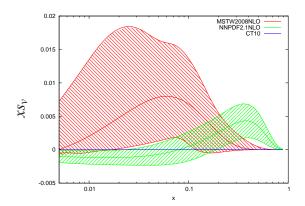


Figure 2: Effect of initial-state *s* and *d* quarks on R_c^{\pm} using NLO PDFs (LO processes).

Figure 3: Effect of *s* and *d* quarks on R_c using NLO PDFs (LO processes).

For CT10 $s = \bar{s}$ and therefore the fact that $R_c^{\pm} < 1$ is due entirely to the difference between d and \bar{d} . NNPDF2.1 does have an asymmetric strange sea, $s - \bar{s} \neq 0$, but the asymmetry is very small in the x, Q^2 region of interest for this process and therefore $R_c^{\pm} \neq 1$ is again determined mainly by the d, \bar{d} asymmetry. Finally, for MSTW2008 the strange asymmetry is larger contributing significantly to R_c^{\pm} .

The strange asymmetry $s - \bar{s}$ for $Q = M_W$, the relevant scale for this process, is shown in Fig. 4, including the 68% cl uncertainty band in the case of MSTW2008NLO and NNPDF2.1. The strange asymmetry in both of these sets is constrained by the CCFR and NuTeV dimuon vN and $\bar{v}N$ DIS data [17] in the global fit. These data slightly prefer an asymmetric strange sea in the *x* range 0.03 - 0.3, although the CT10 symmetric choice of $s = \bar{s}$ is also consistent with the data within errors. In the MSTW2008NLO fit, the choice of parametrisation drives the relatively large positive asymmetry in the range $x \sim 0.01 - 0.1$. There is no such strong parameterisation dependence in the NNPDF2.1 fit. A precise measurement of the ratio R_c^{\pm} , combined with an improved knowledge of the d, \bar{d} difference, could therefore provide important new information on s_V at small x.



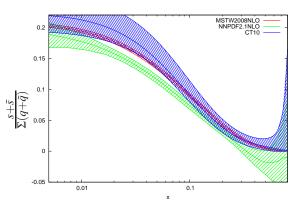


Figure 4: Strange valence distribution for NLO PDFs at $Q = M_W$.

Figure 5: NLO PDF ratio of $s + \bar{s}$ to $\Sigma(q + \bar{q})$ at $Q = M_W$.

The ratio R_c can be used as a measure of the *total* strangeness of the proton, and to the extent that these W+jet cross sections are dominated by qg scattering we can expect $R_c \sim \frac{s+\bar{s}}{\Sigma(q+\bar{q})}$. For our three sets of NLO PDFs this ratio at scale $Q = M_W$ is shown in Fig. 5. The ordering of the R_c values and the relative size of the PDF uncertainties for the different PDF sets agrees qualitatively with the corresponding values of the quark ratio at $x \sim 0.06$, the average value of the incoming quark xfor this collider energy and choice of cuts. The MSTW2008NLO strange-quark error band is much narrower than that of the other sets because of the implicit assumption in the MSTW global fit that all sea quarks have the same universal $q_i(x, Q_0^2) \sim x^{\delta}$ behaviour as $x \to 0$, with δ determined quite precisely by the fit to the HERA small-x structure function data.

The ratios R_c^{\pm} and R_c can also be considered as distributions of kinematic observables, e.g. the *W* transverse momentum as shown at LO (using NLO PDFs) in Fig. 6 for R_c^{\pm} . In contrast to R^{\pm} , which is related to the u/d ratio at high *x* and therefore *increases* with p_T^W , R_c^{\pm} is a *decreasing* function of p_T^W driven by the dominance of the valence d-quark at high *x* over the other parton distributions involved, see Eq. (2.5). The rapid drop for NNPDF is a result of both d/d at large *x* and also the increasing value of s_V at large *x* as shown in Fig. 4. The large differences between the predictions of the various PDF sets in the region of high p_T^W clearly illustrate the potential of using R_c^{\pm} as a PDF discriminator. Similar conclusions can be drawn by considering R_c^{\pm} as a function of the *W* rapidity as shown in Fig. 7. The differential distribution of the lepton rapidity is measured by CMS in [8].

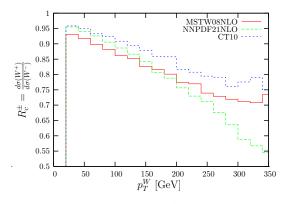


Figure 6: Dependence of R_c^{\pm} on p_T^W using NLO PDFs.

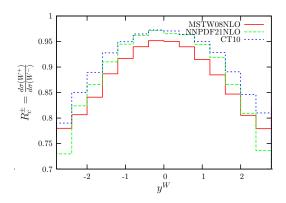


Figure 7: Dependence of R_c^{\pm} on y^W using NLO PDFs.

3. Predictions for $\sigma(\mathbf{Z} + \mathbf{c})$

Even though the corresponding cross sections with the W boson replaced by a Z boson are significantly smaller, especially when account is taken of the difference in the leptonic branching ratios, with a sufficiently large data sample a similar analysis can be performed.

We first consider the ratio

$$R_c^Z = \frac{\sigma(Z+c)}{\sigma(Z+\text{jet})},\tag{3.1}$$

where the *c* in the numerator here refers to either a *c* or a \bar{c} jet. Defining a similar set of experimental cuts: $p_T^{\text{jet}} > 20 \text{ GeV}, |\eta^{\text{jet}}| < 2.1, p_T^{\text{lepton}} > 25 \text{ GeV}, |\eta^{\text{lepton}}| < 2.1, R^{jj} = 0.5, R^{lj} = 0.3 \text{ and } 60 < 0.5$

PDF set	R_c^Z	
CT10	$0.0619\substack{+0.0032\\-0.0032}$	
MSTW2008NLO	$0.0640^{+0.0014}_{-0.0016}$	
NNPDF2.1NLO	0.0660±0.0013	
GJR08	0.0611±0.0011	
ABKM09	$0.0605 {\pm} 0.0019$	

Table 2: Comparison of R_c^Z NLO predictions for the different PDF sets, with 68% cl PDF uncertainties.

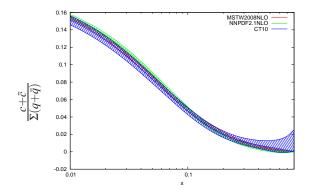


Figure 8: Charm quark fraction $(c + \bar{c})/\Sigma(q + \bar{q})$ at $Q = M_Z$ for NLO PDFs.

 m_{ll} < 120 GeV (to suppress the photon contribution), gives the NLO ratio predictions shown in Table 2, now with the QCD scales set to M_Z .

In principle R_c^Z provides direct information on the charm content of the proton, complementary to that obtained from DIS experiments via F_2^c [12]. We note that the differences between the predictions of different PDF sets are much smaller than for the strange quark distributions, presumably because in all these global fits the charm distributions arise perturbatively from $g \rightarrow c\bar{c}$ splitting, with the small-*x* gluon well determined from the HERA structure function data. This can be seen in Fig. 8, which compares the ratio of charm quarks to all quarks for the three PDF sets. By analogy with R_c , we expect $R_c^Z \sim \frac{c+\bar{c}}{\Sigma(q+\bar{q})}$. With PDF errors taken into account, the use of R_c^Z as a PDF discriminator will require a very precise measurement.

We can also consider the (charm) charge asymmetry ratio:

$$R_c^{\pm}(Z) = \frac{\sigma(Z + \bar{c})}{\sigma(Z + c)}.$$
(3.2)

 $R_c^{\pm}(Z)$ is automatically equal to 1 if $c = \bar{c}$ in the initial state, which is the case for all the PDF sets considered here. However this symmetry does not necessarily hold if we allow for an *intrinsic* charm component [18]. PDF studies incorporating intrinsic charm, see for example [19, 12], suggest that it is probably a small effect compared to perturbatively generated charm, particularly at the small *x* values relevant to the LHC. Recently the prospects of searching for intrinsic charm at the LHC using the prompt photon plus charm cross section have been presented in [20].

We can also study the ratios:

$$R_c^{WZ} = \frac{\sigma(Z+c)}{\sigma(W+c)} \text{ and } R^{WZ} = \frac{\sigma(Z+\text{jet})}{\sigma(W+\text{jet})}, \tag{3.3}$$

with R^{WZ} measured by ATLAS in [21]. The NLO predictions for MSTW2008NLO are 0.045 and 0.082 respectively, for the selection cuts described above for *W* and *Z* including leptonic decays.

4. Conclusions

We have investigated charm production in association with W and Z bosons at the LHC. and

showed predictions relevant to the recent CMS analysis for *W* bosons. Precise measurements of the ratios R_c and R_c^{\pm} can provide useful information on the strange content of the proton, and in particular the asymmetry between *s* and \bar{s} at small *x* and high Q^2 . We have also shown results for differential distributions that provide additional information on the *x* dependence of the strange and anti-strange quark distributions. We also propose a measurement of the corresponding ratio for Z bosons, R_c^Z , which can be used as a measure of the charm content of the proton.

References

- [1] G. Aad *et al.* [ATLAS Collaboration], Phys. Rev. Lett. **109**, 012001 (2012) [arXiv:1203.4051 [hep-ex]].
- [2] W. J. Stirling and E. Vryonidou, Phys. Rev. Lett. 109, 082002 (2012) [arXiv:1203.6781 [hep-ph]].
- [3] H. L. Lai, P. M. Nadolsky, J. Pumplin, D. Stump, W. K. Tung and C. P. Yuan, JHEP 0704 (2007) 089 [arXiv:hep-ph/0702268].
- [4] T. Aaltonen *et al.* [CDF Collaboration], Phys. Rev. Lett. **100**, 091803 (2008) [arXiv:0711.2901 [hep-ex]].
- [5] V. M. Abazov et al. [D0 Collaboration], Phys. Lett. B 666, 23 (2008) [arXiv:0803.2259 [hep-ex]].
- [6] T. Aaltonen *et al.* [CDF Collaboration], Phys. Rev. Lett. **110**, 071801 (2013) [arXiv:1209.1921 [hep-ex]].
- [7] CMS Collaboration, CMS-PAS-EWK-11-013.
- [8] CMS Collaboration, CMS-PAS-SMP-12-002.
- [9] ATLAS Collaboration, ATLAS-CONF-2013-045.
- [10] J. M. Campbell and R. K. Ellis, http://mcfm.fnal.gov/.
- [11] H. L. Lai, M. Guzzi, J. Huston, Z. Li, P. M. Nadolsky, J. Pumplin and C. P. Yuan, Phys. Rev. D 82, 074024 (2010) [arXiv:1007.2241 [hep-ph]].
- [12] A. D. Martin, W. J. Stirling, R. S. Thorne and G. Watt, Eur. Phys. J. C 63, 189 (2009) [arXiv:0901.0002 [hep-ph]].
- [13] R. D. Ball *et al.* [The NNPDF Collaboration], Nucl. Phys. B 855, 153 (2012) [arXiv:1107.2652 [hep-ph]].
- [14] M. Gluck, P. Jimenez-Delgado and E. Reya, Eur. Phys. J. C 53, 355 (2008) [arXiv:0709.0614 [hep-ph]].
- [15] S. Alekhin, J. Blumlein, S. Klein and S. Moch, Phys. Rev. D 81, 014032 (2010) [arXiv:0908.2766 [hep-ph]].
- [16] http://hepforge.cedar.ac.uk/lhapdf/
- [17] M. Goncharov et al. [NuTeV Collaboration], Phys. Rev. D 64 (2001) 112006 [arXiv:hep-ex/0102049].
- [18] S. J. Brodsky, P. Hoyer, C. Peterson and N. Sakai, Phys. Lett. B 93 (1980) 451.
- [19] J. Pumplin, H. L. Lai and W. K. Tung, Phys. Rev. D 75 (2007) 054029 [arXiv:hep-ph/0701220].
- [20] V. A. Bednyakov, M. A. Demichev, G. I. Lykasov, T. Stavreva and M. Stockton, arXiv:1305.3548 [hep-ph].
- [21] G. Aad et al. [ATLAS Collaboration], Phys. Lett. B 708, 221 (2012) [arXiv:1108.4908 [hep-ex]].